Style Definition: TOC 2: Indent: Left: 0.17"



Department of Justice Federal Bureau of Investigation

CRIMINAL JUSTICE INFORMATION SERVICES (CJIS)

ELECTRONIC BIOMETRIC TRANSMISSION SPECIFICATION (EBTS)

July 8 September 12 May 1327, 2011

Prepared By:

Federal Bureau of Investigation Criminal Justice Information Services Division 1000 Custer Hollow Road Clarksburg, WV 26306

IAFIS-DOC-01078-9.23 Draft

CHANGE HISTORY SECTION

Version/ Revision	Revision Date	Description Of Change	QA Approved	Date	
<u>9.3</u>	<u>5/27/2011</u>	General: • Removed Latent functionality that will not be carried forward in NGI: CFS, ELR, NAR, LSMQ, & LSMR, ULAC. • Reworded Section 3.4.2 Latent Print Investigation for the added NGI functionality and changes being made. • Added more wording to new functionality being offered by NGI • Updating certain places to be conformant with ANSI/NIST-ITL 2011. • Updated functionality being offered in NGI Increment 3 by changing 'Future Capability' to 'NGI Increment 3' for those items.		*	Formatted: Bulleted + Level: 1 + Aligned at: 0.25" + Indent at: 0.5", Widow/Orphan control, Tab stops: Not at -0.75" + -0.5" + 1" + 2" + 2.5" + 3" + 3.5" + 4" + 4.5" + 5" + 5.5" + 6" + 6.5" + 7" + 7.5" + 8" + 8.5"
		Section 3.1.1: • NGI will be enrolling palmprints and supplemental fingerprint and palmprints included on Tenprint Identification Submissions Section 3.1.2: • NGI will be allowing additional record types on the Latent Identification Submissions, taking over functionality of CFS & ELR • Including 'inconclusive' result to also be returned		•	Formatted: Bulleted + Level: 1 + Aligned at: 0.25" + Indent at: 0.5", Widow/Orphan control, Tab stops: Not at -0.75" + -0.5" + 1" + 2" + 2.5" + 3" + 3.5" + 4" + 4.5" + 5" + 5.5" + 6" + 6.5" + 7" + 7.5" + 8" + 8.5" Formatted: Bulleted + Level: 1 + Aligned at: 0.25" + Indent at: 0.5", Widow/Orphan control, Tab stops: Not at -0.75" + -0.5" + 1" + 2" + 2.5" + 3" + 3.5" + 4" + 4.5" + 5" + 5.5" + 6" + 6.5" + 7" + 7.5" + 8" + 8.5" Formatted: Bulleted + Level: 1 + Aligned at:
		Section 3.1.3: • Expanding RPIS to be used by CBP for rapid searching of the criminal repository. Section 3.1.3: • Including in the response to CBP rapid search only 'Red' or 'Green' Section 3.3.1: • Updated IRQ/IRR/ISR to include the			0.25" + Indent at: 0.5", Widow/Orphan control, Tab stops: Not at $-0.75" + -0.5" + 1"$ + 2" + 2.5" + 3" + 3.5" + 4" + 4.5" + 5" + 5.5" + 6" + 6.5" + 7" + 7.5" + 8" + 8.5" Formatted: Bulleted + Level: 1 + Aligned at: 0.25" + Indent at: 0.5", Widow/Orphan control, Tab stops: Not at $-0.75" + -0.5" + 1"$ + 2" + 2.5" + 3" + 3.5" + 4" + 4.5" + 5" + 5.5" + 6" + 6.5" + 7" + 7.5" + 8" + 8.5" Formatted: Bulleted + Level: 1 + Aligned at: 0.25" + Indent at: 0.5", Widow/Orphan control, Tab stops: Not at $-0.75" + -0.5" + 1"$ + 2" + 2.5" + 3" + 3.5" + 4" + 4.5" + 5" + 5.5" + 1ndent at: 0.5", Widow/Orphan control, Tab stops: Not at $-0.75" + -0.5" + 1"+ 2" + 2.5" + 3" + 3.5" + 4" + 4.5" + 5"+ 5.5" + 6" + 6.5" + 7" + 7.5" + 8" + 8.5"$

IAFIS-DOC-01078-9.23 Draft

i <u>July 8Sep. 12May 1327</u>, 2011

Version/	Revision Date	Description Of Change	QA Approved	Date	
Revision		new image sets being made available: Palmprint and Supplemental image sets.			
		Section 3.3.2: Adding new TOT BATQ/BATR for Audit Trail Retrieval of the new image sets.		4	Formatted: Bulleted + Level: 1 + Aligned at: 0.25" + Indent at: 0.5", Widow/Orphan control, Tab stops: Not at -0.75" + -0.5" + 1" + 2" + 2.5" + 3" + 3.5" + 4" + 4.5" + 5" + 5.5" + 6" + 6.5" + 7" + 7.5" + 8" +
		 Section 3.4.2: Added the repository selection, NDR, of criminal and/or civil for Penetration Query (LPNQ). Expanding LFIS/LFFS/SRL with the new functionality being offered by NGI. Major change is searching each event print to give more accurate results. Including this additional 		•	8.5" Formatted: Bulleted + Level: 1 + Aligned at: 0.25" + Indent at: 0.5", Widow/Orphan control, Tab stops: Not at -0.75" + -0.5" + 1" + 2" + 2.5" + 3" + 3.5" + 4" + 4.5" + 5" + 5.5" + 6" + 6.5" + 7" + 7.5" + 8" + 8.5"
		information in the search results. Section 3.4.3: Included the option to select the repository (NDR) for the statistics query (LRSQ). Section 3.5.1:		•	Formatted: Bulleted + Level: 1 + Aligned at: 0.25" + Indent at: $0.5"$, Widow/Orphan control, Tab stops: Not at $-0.75"$ + $-0.5"$ + $1"$ + $2"$ + $2.5"$ + $3"$ + $3.5"$ + $4"$ + $4.5"$ + $5"$ + $5.5"$ + $6"$ + $6.5"$ + $7"$ + $7.5"$ + $8"$ + 8.5"
		Expanding the ULM to include when a biometric decision of an IDENT from a contributor that is not the owner of the unsolved latent print along with additional matched image sets being returned.		•	Formatted: Bulleted + Level: 1 + Aligned at: 0.25" + Indent at: 0.5", Widow/Orphan control, Tab stops: Not at -0.75" + -0.5" + 1" + 2" + 2.5" + 3" + 3.5" + 4" + 4.5" + 5" + 5.5" + 6" + 6.5" + 7" + 7.5" + 8" + 8.5"
		 Section 3.6.3: Adding new BDEL/BDELR TOT for deletion of palmprint and supplemental image sets previously enrolled by owner. Adding new BDEC/BDECR TOT for biometric decision request which will aid in turning the NGI matcher accuracy. Expanding the FIS TOT to support enrollment of palmprint and supplemental image sets. 		•	Formatted: Bulleted + Level: 1 + Aligned at: 0.25" + Indent at: 0.5", Widow/Orphan control, Tab stops: Not at -0.75" + -0.5" + 1" + 2" + 2.5" + 3" + 3.5" + 4" + 4.5" + 5" + 5.5" + 6" + 6.5" + 7" + 7.5" + 8" + 8.5"
IAFIS-DO	C-01078-9. <u>23 D</u>	Appendix C:	<u>Sep. 12<mark>May 132</mark>7</u>	<u>, 2011</u>	Formatted: Font: Bold

Version/ Revision	Revision Date	Description Of Change	QA Approved	Date	
		<u>Redefined FBI Number to use UCN</u> <u>Increase maximum occurrences of the NDR field</u> <u>Added 'inconclusive' to the SRF field.</u> Added new values to IMT		4	Formatted: Bulleted + Level: 1 + Aligned at: 0.25" + Indent at: 0.5", Widow/Orphan control, Tab stops: Not at -0.75" + -0.5" + 1" + 2" + 2.5" + 3" + 3.5" + 4" + 4.5" + 5" + 5.5" + 6" + 6.5" + 7" + 7.5" + 8" + 8.5"
		Added new fields: <u> Added new fields: </u> <u> ATR – Audit Trail Record </u> <u> BIA – Biometric Available </u> <u> O BID – Biometric Image </u> <u> Descriptor </u>			
		 BSI – Biometric Set Identifier CNL – Candidate Investigative List EVI – Event Identifier NIR – Number Images Requested 		*	Formatted: Bulleted + Level: 2 + Aligned at: 0.75" + Indent at: 1", Widow/Orphan control, Tab stops: Not at -0.75" + -0.5" + 1" + 2" + 2.5" + 3" + 3.5" + 4" + 4.5" + 5" + 5.5" + 6" + 6.5" + 7" + 7.5" + 8" + 8.5"
		<u>o PPD – Print Position</u> <u>Descriptor</u> <u>o ULR – Unsolved Latent</u> <u>Retain</u> Appendix J:		4	Formatted: Bulleted + Level: 2 + Aligned at: 0.75" + Indent at: 1", Widow/Orphan control, Tab stops: Not at $-0.75" + -0.5" + 1" + 2" + 2.5" + 3" + 3.5" + 4" + 4.5" + 5" + 5.5" + 6" + 6.5" + 7" + 7.5" + 8" + 8.5"$
		Including complete definition of the <u>'public' template NGI will be using for</u> <u>the Extended Feature Set.</u> Appendix M:		*	Formatted: Bulleted + Level: 1 + Aligned at: 0.25" + Indent at: 0.5", Widow/Orphan control, Tab stops: Not at $-0.75"$ + $-0.5"$ + 1 + $2"$ + $2.5"$ + $3"$ + $3.5"$ + $4"$ + $4.5"$ + $5"$ + $5.5"$ + $6"$ + $6.5"$ + $7"$ + $7.5"$ + $8"$ + 8.5"
		<u>Removed messages that will not be</u> <u>returned by CJIS.</u> <u>Appendix N:</u>		4	Formatted: Bulleted + Level: 1 + Aligned at: 0.25" + Indent at: 0.5", Widow/Orphan control, Tab stops: Not at -0.75" + -0.5" + 1 + 2" + 2.5" + 3" + 3.5" + 4" + 4.5" + 5" + 5.5" + 6" + 6.5" + 7" + 7.5" + 8" + 8.5"
		<u>Added user defined field for</u> <u>describing source of image</u> <u>o ISC</u> <u>Appendix P:</u>		*	Formatted: Bulleted + Level: 1 + Aligned at: 0.25" + Indent at: 0.5", Widow/Orphan control, Tab stops: Not at -0.75" + -0.5" + 1' + 2" + 2.5" + 3" + 3.5" + 4" + 4.5" + 5" + 5.5" + 6" + 6.5" + 7" + 7.5" + 8" + 8.5"
		Adding complete definition of Fingerprint Image Set, Palmprint Image Set, and Supplemental Image Set Including examples of transactions, updating figures		*	Formatted: Bulleted + Level: 1 + Aligned at: 0.25" + Indent at: 0.5", Widow/Orphan control, Tab stops: Not at $-0.75" + -0.5" + 1'$ + 2" + 2.5" + 3" + 3.5" + 4" + 4.5" + 5" + 5.5" + 6" + 6.5" + 7" + 7.5" + 8" + 8.5"
		Appendix Q (new):			Formatted: Font: Bold

Version/ Revision	Revision Date	Description Of Change	QA Approved	Date	
		Adding new-Type-15 Definitions		*	Formatted: Bulleted + Level: 1 + Aligned a 0.25" + Indent at: 0.5", Widow/Orphan
		Appendix R (new):			control, Tab stops: Not at -0.75" + -0.5" + + 2" + 2.5" + 3" + 3.5" + 4" + 4.5" +
		Adding complete Type-13 Definitions		•	+ 5.5" + 6" + 6.5" + 7" + 7.5" + 8" + 8.5"
		Appendix AC:			Formatted: Bulleted + Level: 1 + Aligned a 0.25" + Indent at: 0.5", Widow/Orphan
		 Adding/removing acronyms as necessary 		•	control, Tab stops: Not at -0.75" + -0.5" + + 2" + 2.5" + 3" + 3.5" + 4" + 4.5" + + 5.5" + 6" + 6.5" + 7" + 7.5" + 8" +
9.2	1/14/2011	General:		×.	8.5"
		• Removed all references to the document versions and added a separate listing of all the documents referenced in the standard.			Formatted: Bulleted + Level: 1 + Aligned a 0.25" + Indent at: 0.5", Widow/Orphan control, Tab stops: Not at -0.75" + -0.5" + + 2" + 2.5" + 3" + 3.5" + 4" + 4.5" + + 5.5" + 6" + 6.5" + 7" + 7.5" + 8" + 8.5"
		Fixing clerical errors.Adding new services now offered by			
		CJIS/ĬAFIS.			
		 Expanding definitions for new services to be offered by NGI. 			
		Table of Contents:			
		Corrected figure numbers and page numbers for figures in Appendix P			
		Section 3:			
		Removed references to Palmprint Search and Supplemental Fingerprint and Palmprint Search as those will be covered under the enhance Friction Ridge Search.			
		 Moved section on Palmprint and Supplemental Fingerprint and Palmprint submission to newly created Appendix P along with expanding on CJIS expectations of how to submit those image sets. 			
		 Expanded several sections with more detail of what NGI will be offering as design moves forward. 			
		Adding wording to the following TOTs that they will not be carried over into NGI: CFS, ELR, NAR, LSMQ, & LSMR, ULAC.			
		Appendix B:			
		Clarified wording on the DAT 1.005			

Version/ Revision Revision	Date Description Of Change	QA Approved	Date
	field as date transaction was		
	submitted.		
	 Added XML encoding namespace for Type-1 fields. 	25	
	Corrected sample column entries Table B-1	in	
	Appendix C:		
	 Added XML encoding namespace for Type-2 fields. 	es	
	Removed the 'Max Byte Count' column from Table C-1		
	Corrected sample column entries Table C-1	in	
	Appendix D:		
	Added rows for GEO Locator field	ls	
	Added column for the new service	es:	
	o FVR		
	Appendix E:		
	Added rows for GEO Locator field	ls	
	 Ensure that all tables in appendix have the same fields listed 		
	Added column for the new service	es:	
	o ERRR		
	 Removed the following TOTs due duplication: 	to	
	∘ ERRI		
	Appendix F:		
	Corrected wording for the addition the new section for Mobile ID.	n of	
	 Added language concerning grandfathering of SAP level 10 ar acquisition devices procured for F pilot 		
	 New devices procured after Janu 1, 2012 will be subjected to minin SAP level 30 requirement 		
	Appendix J:		
	 Added XML encoding namespace for Type-9 fields. 	es	

Version/ Revision	Revision Date	Description Of Change	QA Approved	Date
		Appendix L:		
		Correct number of records expected for different transactions.		
		 Reorganized Tables L-3 & L-4 to allow for more modalities along with breaking them into more tables for easy of reading. 		
		Added Table L-5 Transaction/Response/Error TOT Correspondence		
		Appendix P (NEW)		
		 Added more detail about how to submit Palmprint Image Sets and Supplemental Fingerprint and Palmprint Image sets. 		
9.1	1/29/2010	General:		
		 Changed all references to the ANSI/NIST standard to the ITL-2007 version. 		
		 Ensure all wording, definitions, and descriptions are consistent with ANSI/NIST-ITL 2007. 		
		Removed Future Capability TOTs where design has not started for those messages.		
		Section 3:		
		 Changed RISC Notification to Unsolicited Hit Notification and assigned it TOT UHN. 		
		 Reworded text for RPIS, RPISR, and UHN TOTs to align with NGI Increment 2 design. 		
		Renamed LFIS & LFFS to Latent Friction Ridge Image Search & Latent Friction Ridge Feature Search.		
		Appendix C:		
		Added new elements:		
		 SII, 2.2023 – Supplementary Identity Information initially used for RPISR TOT 		
		 HTI, 2.2024 – Hit Type 		

Version/ Revision Revision	n Date	Description Of Change	QA Approved	Date	
		Indicator initially used for UHN TOT			
	• In ela • Uț	UHN TOT odated element descriptions to flect NGI Increment 2 design: ACN, 2.071 - Action to be Taken CRI, 2.073 - Controlling Agency Identifier ERS, 2.075 - Electronic Rap Sheet NOT, 2.088 - Note Field RAP, 2.070 - Request for Electronic Rap Sheet SRF, 2.059 - Search Results Findings cluded definition for missing ement: SLE, 2.055 – Custody or Supervisory Literal ITD. 2.058 – Image Record Type Desired odated definitions: TSR, 2.043 – Type of Search Requested dded DoD's definition of GeoLocator			
	Appendix Ac Ac Ac TC Co ex inc Appendix Appendix Ac	dded row for new SII element dded/Changed elements to existing DTs:			

Version/ Revision	Revision Date	Description Of Change	QA Approved	Date
		Appendix I: • Corrected values for elements of existing TOTs that were represented incorrectly		
		Appendix J: • Corrected definitions to line up with how IAFIS processes Type-9 records		
		 Appendix L: Added data to tables for NGI Increment 2 design Adjusted number of record types for TOTs as necessary Added new fields to Tables L-1, L-2 Appendix O (NEW) Added NCIC POB Code Table Appendix AC Added acronyms for NGI Increment 2 design Corrected acronyms that had the incorrect description 		
9.0	9/8/2009	Reorganization of document into the NGI Core User Services: Identification Service Verification Service Information Service Investigation Service Notification Service Data Management Service		
		Removed all TOTs from 'Future Capability' sections until such a time as design has been completed and decision on which TOT will be used. 3.1.6: • Added new section for Card Scanning Service (CSS) TOTs.		

Manalant	Devision D. (Description of Observe		Dette
Version/ Revision	Revision Date	Description Of Change	QA Approved	Date
		 3.4.5: Added new section for Biographic Investigation Submissions, includes new TOTs: Electronic Subject Search (EQHR, EHRR, EQER, & EQRR). 		
		Appendix A:		
		Reformatted Table A-1		
		Added new Tables A-2 & A-3		
		Appendix B:		
		Table B-1 for Type 1 record elements was replaced with previous versions table.		
		Appendix C:		
		Added new elements:		
		 CIDN, 2.2022 – Contributor Assigned Identification Number for the EQHR TOT 		
		Updated elements:		
		 NCR, 2.079 – Number of Candidates/Images Returned for EQHR TOT 		
		Appendix D:		
		 Added new columns for EHRR, EQER, EQHR, EQRR, & RPISR 		
		 Added/Changed elements to existing TOTs: 		
		• ULM:–_optional 2.060, MSG		
		Appendix L:		
		Updated Element Name:		
		 NCR, 2.079 – Number of Candidates/Images Returned for EQHR 		
		Added New Element:		
		 CIDN, 2.2022 – Contributor Assigned Identification Number 		
		 Added new Transaction to Recordset Summary Tables: 		
		 External Query History 		

Version/ Revision	Revision Date	Description Of Change	QA Approved	Date
		Request • External Query History Response		
		Appendix M: • Removed Error Codes no longer being used: • L0069, S0006, W0009, & W0010		
		Appendix AC: • Added new acronyms: • CIDN, EHRR, EQER, EQHR, & EQRR • Updated acronym name: • NCR		

IAFIS-DOC-01078-9.2<u>3 Draft</u> x

July 8Sep. 12 May 1327, 2011

Table of Contents	
CHANGE HISTORY SECTION	
Table of Contents	
List of Tables	
List of Figures	
PREFACE	
1 INTRODUCTION	
1.1 Background	
1.2 File Format	
1.3 Change Control	
1.4 Tagged Fields	
1.4.1 Interpretation of Tags1.4.2 Use of Separator Characters	
1.5 Error Handling1.6 Identifying Previous Transactions	
1.7 Data Storage in the CJIS Database	
1.8 Guidance on ORI and CRI Usage	
1.9 Specific Changes to This Version	
1.10 Reference Documents	
2 SCOPE	
2.1 Identification Service	
2.2 Verification Service	
2.3 Information Service	
2.4 Investigation Service	
2.5 Notification Service	
2.6 Data Management Service	
3 OPERATIONAL CONCEPTS	
3.1 Identification Service	
3.1.1 Tenprint Fingerprint Identification Submissions	
3.1.1.1 Criminal Tenprint Submission (Answer Required) (CAR)	
3.1.1.2 Criminal Tenprint Submission (No Answer Necessary) (CNA)	
3.1.1.3 Criminal Fingerprint Direct Route (CPDR)	<u>23232</u> (
3.1.1.4 Criminal Fingerprint Processing Non-Urgent (CPNU)	<u>23232(</u>
3.1.1.5 Departmental Order Channeling Electronic (DOCE)	<u>24242</u> (
3.1.1.6 Electronic In/Manual Out User Fee (EMUF)	<u>24242</u>
3.1.1.7 Federal Applicant (No Charge) (FANC)	
3.1.1.8 Federal Applicant User Fee (FAUF)	
3.1.1.9 Federal No Charge Direct Route (FNDR)	
3.1.1.10 Non-Federal No Charge Direct Route (NNDR)	
3.1.1.11 Non-Federal Advanced Payment (NFAP)	
3.1.1.12 Non-Federal User Fee Expedite (NFUE)	<u>262623</u>
3.1.1.13 Non-Federal Applicant User Fee (NFUF)	
3.1.1.14 Miscellaneous Applicant Civil (MAP)	<u>272723</u>

Formatted: Font: (Default) Times New Roman, 12 pt, Bold

Formatted: Font: Bold

IAFIS-DOC-01078-9.23 Draft

-<u>July-8</u>Sep. <u>12May 1327</u>, 2011

3.1.1.15 Known Deceased (DEK)	<u>272723</u>
3.1.1.16 Unknown Deceased (DEU)	<u>272724</u>
3.1.1.17 Missing Person (MPR)	<u>272724</u>
3.1.1.18 Amnesia Victim (AMN)	<u>28<mark>28</mark>24</u>
3.1.1.19 Rap Back Indirect Enrollment Requests (Future Capability)	<u>282825</u>
3.1.1.20 External Fingerprint Identification Search (Future Capability)	
3.1.1.21 Submission Results — Electronic (SRE)	
3.1.1.22 Tenprint Transaction Error (ERRT)	
3.1.2 Latent Fingerprint Identification Submissions	
3.1.2.1 Latent Fingerprint Image(s) Submission (LFS)	
3.1.2.2 Latent Submission Results (LSR)	
3.1.2.3 Latent Transaction Error (ERRL)	323228
3.1.3 Rapid Fingerprint Identification Search Submissions	<u>323228</u>
3.1.3.1 Rapid Fingerprint Identification Search Submission (RPIS)	33 3329
3.1.3.2 Rapid Fingerprint Identification Search Response (RPISR)	
3.1.4 International Terrorist Identification Submissions (Future Capability)	<u>353531</u>
3.1.4.1 International Terrorist Identification Submission and Response (Future	
Capability)	35 3531
3.1.4.2 International Terrorist Identification Search Request and Response (Fut	ure
Capability)	
3.1.5 Disposition File Maintenance Submissions (DSPE)	
3.1.5.1 Disposition Fingerprint Identification Submission (FDSP) (Future	
Capability)	<u>363632</u>
3.1.5.2 Disposition Response (DSPR) (Future Capability)	36 3632
3.1.6 CJIS Card Scanning Service Submissions	36 3632
3.1.6.1 Criminal Tenprint CSS Submission (Answer Required) (CARC)	
3.1.6.2 Criminal Tenprint CSS Submission (No Answer Required) (CNAC)	
3.1.6.3 Known Deceased CSS Submission (DEKC)	<u>383834</u>
3.1.6.4 Federal Applicant CSS Submission (FNCC)	<u>383834</u>
3.1.6.5 Federal Applicant CSS Submission (FUFC)	
3.1.6.6 Miscellaneous Applicant Civil CSS Submission (No Charge) (MAPC).	
3.1.6.7 Non-Federal Applicant CSS Submission (User Fee) (NFFC)	
3.1.6.8 Non-Federal Applicant CSS Submission (User Fee – direct payment)	
(NFDP)	<u>393935</u>
3.1.6.9 Criminal Fingerprint Processing Non-Urgent CSS Submission (CPNC)	
(Future Capability)	<u>393935</u>
3.2 Verification Service	<u>4040</u> 36
3.2.1 Fingerprint Verification Request (FVR)	404036
3.2.2 Fingerprint Verification Response (SRE)	404036
3.2.3 Fingerprint Verification Error Response - ERRT	
3.3 Information Service	
3.3.1 Biometric Image Retrieval Submission	
3.3.1.1 Biometric Image/Feature Retrieval Submission (IRQ)	
3.3.1.2 Subject Photo Request (CPR)	<u>464642</u>
3.3.1.3 External System Photo Image Retrieval and Response (Future Capability	
3.3.1.4 Image Request Response (IRR)	<u>4747</u> 43
IAFIS-DOC-01078-9.23 Draft xii July 8Sep. 12May 13	<mark>27</mark> , 2011

3.3.1.5 Image Summary Response (ISR)	<u>474743</u>
3.3.1.6 Photo Request Response (PRR) and Photo Delete Response (PDR)	<u>4747</u> 43
3.3.1.7 Image/Information Transaction Error (ERRI)	<u>484844</u>
3.3.2 Biometric Audit Trail Retrieval Submissions (NGI Increment 3)	
3.3.2.1 Biometric Audit Trail Retrieval Query Request (BATQ) (NGI Increm	
3.3.2.2 Audit Trail Retrieval Response (BATR) (NGI Increment 3)	
3.3.2.3 Audit Trail Transaction Error (ERRI) (NGI Increment 3)	494945
3.3.3 Rap Back Information Retrieval Submissions (Future Capability)	
3.3.3.1 Rap Back Subscription List (Future Capability)	
3.3.3.2 Rap Back Identity History Summary Request (Future Capability)	
3.4 Investigation Service	
3.4.1 Tenprint Fingerprint Investigation Submissions	
3.4.1.1 Tenprint Fingerprint Investigation Submissions	
3.4.1.3 Tenprint Rap Sheet Search (TPRS) and Responses (TPRR)	<u>535348</u>
3.4.1.4 Search Results — Tenprint (SRT)	
3.4.1.5 Tenprint Transaction Error (ERRT)	
3.4.2 Latent Print Investigation Submissions	
3.4.2.1 Latent Friction Ridge Image(s) Investigation Search (LFIS)	
3.4.2.2 Latent Friction Ridge Features Search (LFFS)	
3.4.2.3 Search Results - Latent (SRL)	
3.4.2.4 Latent Penetration Query (LPNQ)	<u>686755</u>
3.4.2.5 Latent Penetration Query Response (LPNR)	<u>686855</u>
3.4.2.6 Latent Transaction Error (ERRL)	<u>686856</u>
3.4.3 Latent Administrative Queries, Requests, and Responses	71 7056
3.4.3.1 Latent Repository Statistics Query (LRSQ)	
3.4.3.2 Latent Repository Statistics Response (LRSR)	
3.4.3.3 Administrative Transaction Error (ERRA)	737357
3.4.4 Biometric Investigation Submission	
3.4.4.1 Photo Investigation Search Transactions (Future Capability)	
3.4.4.1.1 Text Based Photo Search Request (Future Capability)	
3.4.4.1.2 Text Based SMT Photo Search Request (Future Capability)	
3.4.4.1.3 Facial Recognition Search Request (Future Capability)	
3.4.4.2 Iris Investigation Search Request (Future Capability)	
3.4.5 Biographic Investigation Submissions	
3.4.5.1 External Query History Request (EQHR)	
3.4.5.2 External Query Request Response (EQRR)	
3.4.5.3 External History Request Response (EHRR)	
3.4.5.4 External Query Error Response (EQER)	
3.4.5.5 Transaction Error (Electronic Response) (ERRR)	
3.5 Notification Service	
3.5.1 Unsolved Biometric Match (ULM)	
3.5.2 Unsolicited Unsolved Latent Delete (UULD)	
3.5.3 Special Population Cognizant (Future Capability)	
3.5.4 Rap Back Activity (Future Capability)	
3.5.5 Rap Back Subscription Renewal Notification (Future Capability)	<u>787761</u>
AFIS-DOC-01078-9.2 <u>3 Draft</u> xiii <u>July-8Sep. 12May-1</u>	327 , 2011

Formatted: Font: Bold

IAFIS-DOC-01078-9.2<u>3 Draft</u>

3.5.6 Unsolicited Hit Notification (UHN)	707862
3.5.7 External Link Record Activity Notification (Future Capability)	707862
3.5.8 External Link Failure Notification (Future Capability)	
3.6 Data Management Service	
3.6.1 Latent Image Maintenance Submissions	<u>807963</u>
3.6.1.1 Unsolved Latent Record Delete Request (ULD)	
3.6.1.2 Unsolved Latent Delete Response (ULDR)	
3.6.1.3 Latent Transaction Error (ERRL).	
3.6.2 Fingerprint Image Submissions	
3.6.2.1 Fingerprint Image Submission (FIS)	
3.6.2.2 Fingerprint Image Submission Response (FISR)	
3.6.2.3 Image Transaction Error (ERRI)	
3.6.3 Biometric File Maintenance Submissions	
3.6.3.1 Biometric Enrollment Transactions	84 8367
3.6.3.1.1 Direct Fingerprint Enrollment Request (Future Capability)	84 8367
3.6.3.1.2 Direct Latent Enrollment Request (Future Capability)	<u>848367</u>
3.6.3.1.3 Direct Supplemental Fingerprint and Palmprint Enrollment Reques	st
(FIS) (NGI Increment 3).	
3.6.3.1.4 Direct Photo Enrollment Request (Future Capability)	
3.6.3.1.5 Direct Palmprint Enrollment (FIS) (NGI Increment 3)	
3.6.3.1.6 Direct Iris Image Enrollment Submissions (Future Capability)	
3.6.3.2 Biometric Deletion Transactions	
3.6.3.2.1 Biometric Delete Request (BDEL) (NGI Increment 3)	
3.6.3.2.2 Biometric Delete Response (BDELR) (NGI Increment 3)	
3.6.3.2.3 Subject Photo Delete Request (CPD) and Response (PDR)	
3.6.3.2.4 Civil Deletion Request (Future Capability)	
3.6.3.3 Biometric Decision Submission (BDEC) (NGI Increment 3)	
3.6.3.4 Biometric Decision Response (BDECR) (NGI Increment 3)	
3.6.4 Identity File Maintenance Submission (Future Capability)	
3.6.4.1 International Terrorist File Maintenance Request (Future Capability)	
3.6.4.2 External File Maintenance Submissions (Future Capability)	
3.6.5 Disposition File Maintenance Submissions (DSPE) (Future Capability)	<u>908972</u>
3.6.6 Rap Back File Maintenance Submissions (Future Capability)	
3.6.6.1 Rap Back Record Enrollment (Future Capability)	
3.6.6.2 Rap Back Maintenance Request (Future Capability)	
3.6.7 External System Link Maintenance Submissions (Future Capability)	
3.7 Error Message Format.	
3.8 Other Special Requirements for Communicating With CJIS	
3.8.1 Electronic Fingerprint Images	
3.8.2 Fingerprint Image Compression/Decompression Algorithm	<u>9394/3</u>
3.8.3 Fingerprint Image Quality Specifications	
3.8.4 Fingerprint Image Size Requirements	<u>7073/0</u>

IAFIS-DOC-01078-9.23 Draft xiv

July 8Sep. 12May 1327, 2011

List of Appendices

APPENDIX A – TRANSACTION RESPONSE TIMES
APPENDIX B – DESCRIPTORS AND FIELD EDIT SPECIFICATIONS FOR TYPE-1 LOGICALB-1
RECORDS
APPENDIX C - DESCRIPTORS AND FIELD EDIT SPECIFICATIONS FOR TYPE-2 LOGICALC-1
RECORDS
APPENDIX D - SUMMARY LOGICAL RECORD LAYOUTS FOR TYPE-2 IDENTIFICATION AND
VERIFICATION TRANSACTIONSD-1
APPENDIX E - SUMMARY LOGICAL RECORD LAYOUTS FOR TYPE-2 INVESTIGATION,
INFORMATION, AND NOTIFICATION TRANSACTIONS
APPENDIX F - CJIS IMAGE QUALITY SPECIFICATIONS
APPENDIX G - RESERVED
APPENDIX H - DESCRIPTORS AND FIELD EDIT SPECIFICATIONS FOR TYPE-7 LOGICAL RECORDSH-1
APPENDIX I - SUMMARY LOGICAL RECORD LAYOUTS FOR TYPE-2 DATA MANAGEMENT
TRANSACTIONS
APPENDIX J - DESCRIPTORS AND FIELD EDIT SPECIFICATIONS FOR TYPE-9 LOGICAL RECORDSJ-1
APPENDIX F - DESCRIPTORS AND FIELD EDIT SPECIFICATIONS FOR TYPE-10 LOGICAL KLEORDS
RECORDS
APPENDIX L - SUMMARY TABLESL-1
APPENDIX L - SUMMART TABLES
APPENDIX M - TRANSACTION ERROR MESSAGES
RECORDS
APPENDIX O - NCIC POB CODE TABLEO-1
APPENDIX P - SPECIFICATIONS FOR TRANSMITTING PALMPRINTS AND SUPPLEMENTAL
FINGERPRINTS
APPENDIX Q – DESCRIPTORS AND FIELD EDIT SPECIFICATIONS FOR TYPE-15 LOGICAL
RECORDSQ-1+
APPENDIX R – DESCRIPTORS AND FIELD EDIT SPECIFICATIONS FOR TYPE-13 LOGICAL
RECORDS
APPENDIX AC - ACRONYMSAC-1

Formatted: Font: (Default) Times New Roman, Bold, No underline, Font color: Auto

Formatted: Tab stops: 0.5", Left + Not at 0.25"

Formatted: Font: Bold, No underline, Font color: Auto

Formatted: Tab stops: 0.5", Left + Not at 0.25"

IAFIS-DOC-01078-9.23 Draft

July 8Sep. 12May 1327, 2011

List of Tables

Table 3-2 Values of NAM, FBI and SID Returned in the SRE	29 2926
Table 3-3 Values of NAM, FBI and SID Returned in the SRE for FVR	
Table 3-5 Compression Algorithm Values	
Table 3-6 Maximum Sizes for Fingerprint	
Table A-1 IAFIS Average Transaction Response Times	A-1
Table A-2 Future NGI Maximum Transaction Response Times	
Table A-3 NGI Type Of Transaction By Service.	
Table B-1 Field List for Type-1 (Transaction) Logical Records	B-7
Table C-1 Field Edit Specifications for Type-2 Elements	
Table D-1 Summary Field Lists for Identification and Verification Transactions (Part 1 of 2)	
Table D-1 Summary Field Lists for Identification and Verification Transactions (Part 2 of 2)	
Table E-1 Summary Field Lists for Investigation, Information, and Notification Transactions (Part 1	of 2) E-2
Table E-1 Summary Field Lists for Investigation, Information, and Notification Transactions (Part 2	of 2) E-7
Table F-1 Preferred Capture Sizes	F-2
Table F-2 MTF Requirement Using Sine Wave Target	F-5
Table F-3 CTF Requirement Using Bar Target (Nominal Test Frequencies)	F-5
Table F-4 Printer Geometric Accuracy Requirements	F-12
Table F-5 Mobile ID IQS Requirements	F-18
Table F-6 Fast Track Certification Procedures (Common Scenarios)	<u>F-22F 22F 21</u>
Table H-1 Field List for Type-7 (Miscellaneous Image) Logical Records	H-3
Table I-1 Summary Field Lists for Data Management Transactions	I-2
Table J-1 Field List for Type-9 (Minutiae) Native-Mode Tenprint Logical Record	<u>J-34</u> J-12
Table J-2 Field List for Type-9 (Minutiae) Native-Mode Latent Logical Record	<u>J-49J-16</u>
Table K-1 Field List for Type-10 (Subject Photo) Logical Records	K-2
Table L-1 Complete Element Cross-Reference List by Element ID	L-2
Table L-2 Complete Element Cross-Reference List by Tag Number	<u>L-24L-13L-12</u>
Table L-3 Record Set Requirements Summary by Type of Transaction	<u>L-46L-24L-22</u>
Table L-4 Record Set Requirements Summary by Type of Response	<u>L-50L-28L-26</u>
Table L-5 Transaction/Response/Error TOT Correspondence	<u>L-54L 32L 28</u>
Table M-1 Transaction Error Messages	
Table N-1 Field List for Type-14 Record	<u>N-10N-10N-9</u>
Table P-1 Print Codes	
Table P-2 Friction Ridge Generalized Position Codes	P-13
Table Q-1 Field List for Type-15 Record	
Table R-1 Field List for Type-13 Record	R-0

IAFIS-DOC-01078-9.23 Draft

1

I

July 8Sep. 12May 1327, 2011

List of Figures

Figure 1 Electronic Fingerprint Identification Submissions	<u>202017</u>
Figure 8 Biometric Image Retrieval Submission	<u>434339</u>
Figure 9 Investigation Fingerprint Submissions	<u>525247</u>
Figure 10 Latent Friction Ridge Investigation Workflow	<u>636352</u>
Figure 11 Electronic Requests to Delete Unsolved Latent Friction Ridge Records	<u>807963</u>
Figure 12 Electronic Requests to Upgrade Fingerprint Images	<u>838265</u>
Figure F-1 Auxiliary Information Printed in Tenprint Card Format Print	F-17
Figure P-1 FBI Standard Fingerprint Card (FD-249)	P-5
Figure P-2 FBI Standard Palmprint Card (FD-884) Front	P-6
Figure P-3 FBI Standard Palmprint Card (FD-884) Reverse	P-7
Figure P-4 New FBI Standard Supplemental Finger/Palmprint Card (FD-884a) - Front	P-8
Figure P-5 New FBI Standard Supplemental Finger/Palmprint Card (FD-884a) - Reverse	
Figure P-6 Distal, Medial and Proximal Joints	P-11
Figure P-7 Finger and Palm Segment Positions	P-12

IAFIS-DOC-01078-9.23 Draft

July 8Sep. 12May 1327, 2011

PREFACE

How to Use This Document

This section briefly describes the parts of this document and shows how the user can utilize the document in an efficient manner.

- Section 1:- Introduction.- This section explains why this document was created, brief descriptions of the specification, and the elements that are commonly used.
- Section 2:- Scope.- This section explains the scope of this document and its purpose.
- Section 3:- Operational Concepts.- This section describes the User Services being offered by Next Generation Identification (NGI).
- Appendix A:- Transaction Response Times.- This appendix briefly presents priorities for each transaction type and response times for the transaction described in this document.
- Appendix B:- Descriptors And Field Edit Specifications For Type-1 Logical Records. This appendix describes the field list for Type-1 records (Header Information).
- Appendix C:- Descriptors And Field Edit Specifications For Type-2 Logical Records. This appendix contains the definitions of fields used for the Type-2 records (Transaction Descriptive, Demographic, and Biographic Information).
- Appendix D:- Summary Logical Record Layouts For Type-2 Identification And <u>Verification Transactions.</u> This appendix contains a summary of Type-2 fields for the Identification and Verification User Services transactions.
- Appendix E:- Summary Logical Record Layouts For Type-2 Investigation, Information, and Notification Transactions.- This appendix contains the summary of Type-2 fields for the Investigation, Information, and Notification User Services transactions.
- Appendix F:- CJIS Image Quality Specifications.- This appendix gives the Integrated Automated Fingerprint Identification System (IAFIS) Image Quality Specifications for fingerprint scanners, both for traditional rolled prints and "Identification Flats," printers, and Fast Track Certification procedures.
- Appendix G:- Reserved.- This appendix is currently Reserved for Future Use.
- Appendix H:- Descriptors And Field Edit Specifications For Type-7 Logical Records. This appendix presents the Type-7 (Tenprint Fingerprint Card Images) logical record field list, including descriptors and edit specifications.
- Appendix I:- Summary Logical Record Layouts For Type-2 Data Management <u>Transactions.</u> This appendix presents a summary of Type-2 record layouts for Data Management User Services transactions.
- Appendix J:- Descriptors And Field Edit Specifications For Type-9 Logical Records. This appendix gives the Type-9 (Fingerprint Minutiae Information) logical record field list, including descriptors and edit specifications.
- Appendix K:- Descriptors And Field Edit Specifications For Type-10 Logical Records. This appendix details the Type-10 (Photo Images) logical record field list and the Type-2 (Photo) transaction field lists.- Appendix K also gives considerable detail concerning photos and Type-2 descriptor information for Scars, Marks, and Tattoos.

IAFIS-DOC-01078-9.2<u>3 Draft</u>

1

<u>July 8Sep. 12May 1327</u>, 2011

- > <u>Appendix L:- Summary Tables.-</u> This appendix provides a complete cross-reference of elements and their tag numbers and lists logical record requirements for each transaction type.
- > Appendix M:- Transaction Error Messages.- This appendix contains error message details.
- > Appendix N:- Field Edit Specifications For Type-14 Logical Records.- This appendix provides definition descriptors and field edits of Type-14 Variable Resolution Fingerprint Image Record.
- Appendix O: NCIC POB Code Table. This appendix contains codes applicable to place \triangleright of birth and citizenship, and displays allowable codes for each.
- Appendix P: Specifications For Transmitting Palmprints And Supplemental Fingerprints. \geq This appendix contains the recommendations for submission of palmprints along with supplemental fingerprint and palmprint images.
- > Appendix Q: Descriptors And Field Edit Specifications For Type-15 Logical Records. This appendix contains the detail of the Type-15, Palmprint, record type elements.
- Appendix R: Descriptors And Field Edit Specifications For Type-13 Logical Records. \triangleright This appendix contains the detail of the Type-13, Friction Ridge, record type elements.

≻ Appendix AC:- Acronyms.

For example, to obtain information for sending a Criminal Tenprint Submission, (Answer Required) (CAR), refer to Section 3 for CAR definition, Appendix B for Type-1 logical record field list, Appendix D for the Type-2 CAR transaction field list, and Appendix C for field definitions.

Formatted: Font: 12 pt, No underline, Font color: Auto

Formatted: Font color: Auto

Formatted: List Paragraph, Bulleted + Level: 1 + Aligned at: 0.25" + Indent at: 0.5"

IAFIS-DOC-01078-9.23 Draft

July 8Sep. 12May 1327, 2011

INTRODUCTION

1.1 Background

For nearly 100 years, fingerprint cards have been accepted as the standard means for recording and storing fingerprint identification data.-_Over that period, the content, format, and quality of fingerprint cards have been revised and refined.-_Fingerprint cards have evolved into an accepted international standard for the exchange of fingerprint, identification, and arrest data between criminal and noncriminal justice agencies.

Historically fingerprint cards were physically transported and processed; therefore, substantial delays occurred in the identification cycle.—The Integrated Automated Fingerprint Identification System (IAFIS) was developed to support the paperless submission of fingerprint information. This improved the speed and accuracy of the fingerprint identification process and has nearly eliminated the need for contributing agencies to create and transport paper fingerprint cards to the FBI.—As Next Generation Identification (NGI) begins to replace parts of IAFIS, contributors will see improved speed and accuracy of the fingerprint identification process along with the addition of other biometric capabilities.

In support of the development of the CJIS/NGI and in accordance with the recommendations of the CJIS Advisory Policy Board (APB) Identification Services Subcommittee, the FBI has developed a standard for electronically encoding and transmitting fingerprint images, identification, and arrest data that extends the ANSI/NIST-ITL standard._ANSI/NIST-ITL was established in conjunction with the National Institute of Standards and Technology (NIST) and the fingerprint identification community.

The original intent of the ANSI/NIST-ITL standard was to define the content, format, and units of measurement for the exchange of information that may be used in the fingerprint identification of a subject.—The ANSI/NIST-ITL standard was intended for use in the interchange between criminal justice administrations or organizations that use an Automated Fingerprint Identification System (AFIS) and to provide a common interface for other AFIS and related systems worldwide.—The most recent update of the ANSI/NIST-ITL standard (ANSI/NIST-ITL 1-2007) includes new record types to facilitate data sharing for additional biometric modalities, and has added information regarding additional biometric modes, such as palm, facial, and iris recognition.

While the aforementioned ANSI/NIST-ITL standard provides the guidelines for the exchange of biometric information between various federal, state, local, tribal, and international systems, the FBI's EBTS defines requirements to which agencies must adhere when electronically communicating with the CJIS Division.—The FBI's EBTS and its future revisions will inherit the basic requirements for logical records set forth in the ANSI/NIST-ITL standard.—However, the FBI-specific requirements for the ANSI/NIST-ITL implementation of logical records Type-1

Formatted: Font: Bold

IAFIS-DOC-01078-9.23 Draft

3

(Header Information), Type-2 (Transaction Descriptive, Demographic and Biographic Information), Type-4 (Fingerprint Image Descriptive Information), Type-7 (Tenprint Fingerprint Card Images), Type-9 (Fingerprint Minutiae Information), Type-10 (Photo Images), Type-13 (Latent Friction Ridge Images), Type-14 (Variable Resolution Fingerprint Images), Type-15 (Palmprint Images), Type-17 (Iris Images), and other record types are contained in this EBTS.

The CJIS Division will be using NGI to move toward a system that will contain biometric and biographic profiles of the subject records in its databases.– NGI will evolve over time as there will be incremental deliveries into the CJIS IAFIS system.– This will allow the FBI to move toward a capability that will facilitate multimodal biometric searching of its databases.– Though fingerprints will continue to be the FBI's primary mode of identification for the near future, the FBI EBTS document describes the technical specifications for the submission of the additional biometric modalities to provide this future multimodal biometric search capability.– As NGI evolves, CJIS will be introducing the use of enhancements to Web Services and the EBTS an XML schema.– The XML schema element names and mapping to legacy elements will be provided briefly introduced in this standard and further expanded in the appendices.

The scope of this EBTS has been expanded over previous versions to include additional biometric modalities (e.g., palmprint, facial, and iris) in recognition of the rapidly developing biometric identification industry. The FBI EBTS will integrate biometric data in accordance with the ANSI/NIST-ITL. Additionally, a logical record Type-99 was created to contain and exchange biometric data that is not supported by other ANSI/NIST-ITL logical record types (e.g., voice records), thus providing a basic level of interoperability and harmonization with the ANSI International Committee for Information Technology Standards (INCITS) biometric image interchange formats. This is accomplished by using a basic record structure that is conformant with INCITS 398-2005, the Common Biometric Exchange Formats Framework (CBEFF) and a biometric data block specification registered with the International Biometrics Industry Association (IBIA).

1.2 Contents of Specification

While the ANSI/NIST ITL standard referenced in Section 1.1 will allow different AFIS systems to communicate, the purpose of this document is to specify certain requirements to which agencies must adhere to communicate electronically with the CJIS IAFIS. Currently IAFIS has six segments:

(1) Identification, Tasking, and Networking (ITN/FBI) provides workflow management of tenprint, document, and latent print processing, as well as the storage and retrieval of fingerprint images,

(2) Automated Fingerprint Identification System (AFIS/FBI) stores the fingerprint feature vector used during the searches of the FBI fingerprint repository for matches to tenprint and latent fingerprint submissions,

Formatted: Font: Bold

IAFIS-DOC-01078-9.23 Draft

4

(3) Interstate Identification Index (III/FBI) - provides subject search, computerized identity history, along with photo storage and retrieval,

(4) Electronic Fingerprint Conversion (EFCON) the interface for the CJIS IAFIS which checks submissions to ensure compliance with the CJIS specifications outlined in this document. (5) IAFIS Data Warehouse (IDWH) - supports CJIS Division management and staff by

collecting maintaining and storing archive data supplied by EFCON. ITN. III. and AFIS along with providing User Fee Billing activity, and

(6) Interim Data Sharing Model (iDSM) - the first significant multi-directional milestone for the interoperability effort, establishing the platform and process necessary to increase the biometric and limited biographic data shared between DOJ and DHS.

As we transition from IAFIS to NGL these segments will be replaced with six core user These user services are explained in detail in Ssection 2.

1.2.11.2_File Format

EBTS defines the composition of the records comprising a transaction that is transmitted to another site or agency. Certain portions of the transaction shall be in accordance with definitions provided by the receiving agency. All records in a transaction shall pertain to a single subject. Biometric data used to identify another individual requires a separate transaction. A transaction 1 is comprised of records. All of the records belonging to a single transaction shall be transmitted together. There may be multiple records in a transaction of each record type other than Type-1. The only required records are Type-1 and Type-2, which are used to describe the transaction and the subject. There shall be at least one data record accompanying a Record Type-1. The maximum number of records in a transaction is restricted to 1000.

In order to ensure that the transaction description information can be read by all systems, data for all fields, Record Type-1 shall always be recorded in all encodings using the 7-bit American National Standard Code for Information Interchange (ASCII). The eighth (leftmost) bit shall contain a zero value. (This is consistent with the specification of UTF-8 for XML encodings, since ASCII is a subset of UTF-8).

The default character encoding for Traditional encoding is 7-bit ASCII. Users are encouraged to choose the option of UTF-8 for 'U' and 'user-defined' character types that does not require the use special control characters in Traditional Encoding.

An ANSI/NIST-ITL transaction is called a file in Traditional Encoding and an Exchange Package in XML encoding.

IAFIS-DOC-01078-9.23 Draft

5

July 8Sep. 12May 1327, 2011

Formatted: Tab stops: 1.13", Left

Formatted: Font: 12 pt, Not Bold, No underline, Font color: Auto

Formatted: Default Paragraph Font, Font: 12 pt, Not Bold

Formatted: Font: 12 pt, Not Bold, Not Superscript/ Subscript

Formatted: Font: 12 pt, Not Bold, Not Superscript/ Subscript

Formatted: Font: 12 pt, Not Bold, Not Superscript/ Subscript

Formatted: Font: 12 pt, Not Bold, Not Superscript/ Subscript

Formatted: Font: 12 pt. Not Bold, Not Superscript/ Subscript

Formatted: Font: 12 pt, Not Bold, Not Superscript/ Subscript

Formatted: Font: 12 pt, Not Bold, Not Superscript/ Subscript

Formatted: Font: 12 pt, Not Bold, Not Superscript/ Subscript

Formatted: Font: Times New Roman, 12 pt, Not Bold, Not Superscript/ Subscript

For XML, UTF-8 shall be used. It is not possible to switch encodings within a transaction using <u>XML</u>.

A file shall contain one or more logical records pertaining to a single subject. The data in the Type 1 record shall always be recorded in variable length fields using the 7 bit American National Standard Code for Information Interchange (ASCII) as described in ANSI X3.4 1986 and Annex A. For purposes of compatibility, the eighth (leftmost) bit shall contain a value of zero.

The text or character data in the Type 2, Type 9, and tagged field records will normally be recorded using the 7 bit ASCII code in variable length fields with specified upper limits on the size of the fields. For data interchange between non English speaking agencies, character sets other than 7-bit ASCII may be used in textual fields contained in the Type 2, Type 9, and tagged field records. UTF 8 is the preferred method of storing textual data that cannot be represented as 7-bit ASCII. This method supports international character sets for all user-defined fields in all record types. By definition, UTF-8 and other international character exchange methods are not applicable to record Type 1 and Type 7. For XML transactions, UTF-8 is generally the preferred format.

The first field in the native tagged-field records shall be labeled as field "1" and contain the length in bytes of the record.— This field is not necessary in the XML schema.— The second field shall be labeled as field "2" in the Type-1 record and contains the version number while in the other records this field contains the image designation character.— The remaining natively-encoded textual fields may occur in any order and contain the information as described for that particular numbered field.—However, the remaining fields in the XML schema do come in a specific order as laid out in the appendices.—For tagged-field image records Type-10 through Type-99, the last and concluding field shall have a tagged ASCII field number identifier "999" followed by the image data.

In the construction and interpretation of the logical record, there is no requirement that the tagged fields be present within the logical record in any given order, with the exception of the Length (LEN) and Image Designation Character (IDC), which must be in the first and second position in the record, respectively.—Thus, for example, a State Identification Bureau (SIB) could add the State Identification Number (SID) to the end of a Type-2 record created at the booking station.—However, for those record types conveying image data (e.g., 13.999: DAT), the data field will always be the last field in the string.—For XML encoding, the order will be defined and laid out in the appendices of this standard.

IAFIS-DOC-01078-9.23 Draft

6

July 8Sep. 12May 1327, 2011

For the binary image Type-4 logical records, the content and order of the recorded fields are specified by this standard.—With the exception of the first two fields, the remaining fields of the Type-7 logical image record are all user-defined (see Appendix H for CJIS EBTS definitions of those fields).—All fields and data in these record types shall be recorded as binary information. For XML encoding, all the fields are laid out as ASCII with the image data being <u>base-64</u> encodedbinary information.

1.3 Change Control

The EBTS defines the interface between IAFIS and the state, tribal, international, and other federal organizations' (OFO) systems.—Any changes to the data fields or formats within the EBTS must honor previously published protocols to ensure that the systems are not adversely affected.—Since CJIS and the states' and OFO's systems were developed independently, a process has been established that provides for coordinated enhancements within the various systems while maintaining reliable interoperability.—This process is based on the tagged field structure defined in the ANSI/NIST-ITL standard and a few "business rules."—The rules simply state that field definitions cannot change over time or from system to system.—Each system, CJIS, state and OFO, are is assigned a range of field tag numbers that they are allowed to define for passing information in their system.—If a change inside that system is needed, the system would create and define the new field within the bounds of their assigned range.—The new field cannot be made mandatory for established functionality, but merely enhances functionality for those systems wishing to incorporate the new definition.—With this process in place, every system on the network has the opportunity to enhance its own system on its own schedule, yet no system is ever forced to make a change in order to maintain current functionality.

1.4 Tagged Fields

1.4.1 Interpretation of Tags

In the construction and interpretation of the native logical record, the tag number should not be taken as having a fixed number of digits.—The format for each field consists of the logical record type number followed by a period ".", a field number followed by a colon ":", followed by the information appropriate to that field.—The tagged-field number can be any one to nine-digit number occurring between the period "." and the colon ":".—It shall be interpreted as an unsigned integer field number.—This implies that a field number of "2.123" is equivalent to and shall be interpreted in the same manner as a field number of "2.000000123".²

For example, in this version of the standard, native Type-2 logical record field tags were always shown as having three digits between the decimal point and colon (2.NNN:data...).–However,

IAFIS-DOC-01078-9.23 Draft

July 8Sep. 12May 1327, 2011

² ANSI/NIST-ITL 2007

now the Type-2 field tag numbers have been expanded to four or more digits (2.NNNN:data...). To accommodate such possibilities, the field numbers should be parsed as all digits between the period and colon.

1.4.2 Use of Separator Characters

Separator characters are used in the native encoding <u>and-but</u> are not necessary in the XML encoding.–Separator characters may best be understood by considering them necessary for what follows them, not what precedes them.–Thus, when a tagged field includes subfields³ (e.g., the ASL field contains subfields DOO and AOL), and another subfield is still to follow, the following one must be separated from the one preceding it by the unit separator character.–If what is to follow is a repetition of a field or group of subfields, a record separator must separate the preceding field or group of subfields from the repetition to follow.–If what is to follow is a new field, then the group separator character is used.–If the record is complete after the previous field, the file separator is used.

As stated in the ANSI/NIST-ITL, successive separator characters now may be used with no intervening blank or other character when a subfield is missing.—In Type-2 records, CJIS recognizes the following sequences as meaning that a subfield is missing:—<US><US>, <US><RS>, <US><GS>, and <US><FS>.—These are needed to obviate the need for CJIS to validate each subfield in a grouped field to see whether it contains valid data or is merely a blank.—This will keep invalid data out of CJIS databases.

1.5 Error Handling

Error processing takes on two primary forms within CJIS: front-end error detection and internal process error detection and correction.—The front-end process examines every incoming transaction from a security and mandatory data perspective.—Potential security violations are rejected and transferred immediately to a system administrator.—Some transactions lacking mandatory data, or that are incomplete in referenced content, are rejected back to the contributor. All mandatory data and all optional data fields are content -validated for length and type of data included.—Optional data failing this validation check are ignored.—The remaining mandatory data that fail this validation check are passed to a Quality Check (QC) Service Provider for resolution.—If the service provider can correct the data, the transaction will be forwarded for further processing.—If the service provider cannot resolve the issue, the transaction can either be rejected or sent forward for attempted resolution later in the process.

Formatted: Font: Bold

IAFIS-DOC-01078-9.23 Draft

³ The EBTS' use of the term *subfield* is synonymous with the term *information item* found in the ANSI standard.

Internal process error detections and corrections are performed any time IAFIS attempts to utilize incoming data to perform a search or update a database.—Any such action will check the field according to length and type as well as content.—Some data values are content-sensitive. That is, they can only be examined with respect to the databases against which they are to be applied.—Errors in submissions detected at that time will generally be forwarded to a logic error resolution service provider.—At that point, appropriate actions can be taken to correct the discrepancy, and an internal resubmission of the transaction can take place.—Alternatively, if the service provider cannot resolve the issue, the transaction can be rejected.

In the interpretation of the logical record, tags that are not defined for the requested transaction are to be ignored; their inclusion is not to be considered an error.—This rule makes it possible to use a single transmission format, for example, to control both intrastate and interstate transmissions.—These fields will <u>be ignored and will</u> not be saved, nor <u>will they be</u> returned to the contributor on responses sent from CJIS.—For XML encoding, the fields that are included in the State Defined Fields element (SDF) will be ignored by CJIS.

Fields should not be transmitted when there is no value present (e.g., 2.033:<GS>).- However, receipt of such an empty field, if the field is not mandatory, should not result in rejection of the record or issuance of an error message.- Rejection will occur when missing or incorrect data is received that would prevent processing of the transaction.--- The following list illustrates these types of errors.

- A mandatory field is missing in a submitted record set (e.g., NAM field 2.018, is missing in the Type-2 record for the TOT of a CAR) and would result in immediate rejection;
- The format of a mandatory field is incorrect (e.g., an alpha character is discovered in the SOC field) and would result in an attempt to correct the data;
- The range of data of a mandatory field is incorrect (e.g., a DOB of 18871332 was submitted—century, month, and day are all out of range) and would result in an attempt to correct the data;
- Incorrect data is discovered that cannot be corrected by a service provider and without which the transaction processing cannot proceed will result in the transaction being rejected.

Appendix M lists the current set of error messages that are pertinent to the EBTS user (i.e., CJIS internal errors are not listed).

1.6 Identifying Previous Transactions

Formatted: Font: Bold

IAFIS-DOC-01078-9.23 Draft

9

The user may wish to refer to previous transactions for the purpose of follow-up or resubmission. The pertinent information is contained in two Type-1 fields, 1.09 Transaction Control Number (TCN) and 1.10 Transaction Control Reference (TCR) (See Appendix B).

Upon submitting a transaction to the IAFIS, the submitter places his control number in the TCN field in the Type-1 record.—For submissions not requiring reference to a prior transaction, the TCR field is omitted.—When the IAFIS has completed processing the transaction and generates the response, it places the submitter's control number (the received TCN) into the TCR field of the response as a reference number the submitter can use to mate the response with the original submission.—The IAFIS also-places its own internal identifier for that transaction (the ICN, for IAFIS Control Number, or the NCN for NGI Control Number, a 20-character alphanumeric field) in the TCN field of the response.

The TCN in the response can be used by the submitter should he have to reopen the transaction for any purpose.—For example, if the IAFIS rejected the first submission of a user-fee transaction, the user would place this number in the TCR field of the resubmitted transaction to enable the IAFIS to verify the user's authorization to resubmit at no-charge.—The submitter is entitled to resubmit a onetime free of charge transaction within one year if the rejection was due to poor quality fingerprint images.

1.7 Data Storage in the CJIS Database

Data submitted in CJIS transactions may or may not be stored in the CJIS database.—Data not stored is considered to be user-defined.—It is carried in transactions as an aid to the submitter in interpreting or routing the FBI's response to the submission and is returned verbatim to the user. Data stored at CJIS are always converted to uppercase prior to storage.—Therefore, if this data is returned as part of the response to a subsequent submission (or a III inquiry), it may differ from the originally submitted data.

1.8 Guidance on ORI and CRI Usage

The following description offers some guidance for the use of the CRI field to provide appropriate authorization to perform file maintenance within CJIS.—We develop this scenario by examining how an electronic submission might be formed by a contributor and passed to CJIS for evaluation.—This is intended as an example since there are many other requirements that might influence the final design.—Ultimately, the contributors manage the use of the CRI field.

Assume a print is obtained by a local agency, passed to a county agency for processing, and subsequently to the CJIS Systems Agency (CSA) for transmission to the FBI.–In such a case, the transmission of ORIs and CRIs might appear as follows:

Formatted: Font: Bold

IAFIS-DOC-01078-9.23 Draft

10

July 8Sep. 12May 1327, 2011

Formatted: Keep with next

		STATE_CSA
	COUNTY_AGENCY	ORI
LOCAL	–_ORI >	CRI2
ORI >	– CRI1	> CRI1

When generated at the local level, no CRI need exist since this ORI is the originator.—On receipt by the county agency and subsequent transmission to the state CSA, the original ORI is entered as the first instance of the CRI and the county ORI replaces the local ORI in the ORI field.—On receipt by the state CSA and for subsequent retransmission to the FBI, the local ORI is retained as CRI1, the county ORI is entered as CRI2, and the ORI of the state CSA is entered in the ORI field.—The transaction is then forwarded to the FBI via the CJIS WAN.—CRI1, the local ORI, is then used as the authority for action and thus retains 'ownership' of the transaction.—Then, only CRI1 can modify, cancel, confirm, or delete a latent transaction.—In the response, the transaction is sent to the ORI from which it was sent, and it is the responsibility of the state CSA to route it properly to the county agency identified in CRI2.—The county agency, in turn, would route the response to the local agency as appropriate.

1.9 Specific Changes to This Version

As IAFIS evolves into NGI, legacy transactions will be enhanced along with the additions toof Web Services for these enhancements new services being offered. – In this version of the EBTS, sections marked with 'NGI Increment 3' will become available when NGI Increment 3 is deployed by the FBI during Spring 2013. Summarized below are Some of the latest improvements for this phase include:

- Allowing Latent Investigation Services increased searching capabilities of <u>fingerprints and palmprints along with supplemental fingerprints and palmprints</u> to be associated with identities in the CJIS database. –<u>Supplemental fingerprints</u> and palmprints are being defined as those different parts of the entire joint images and tips. <u>These definitions are being added to the Type 14 description</u>.
- With the clear definition that the LCN/LCX fields (2.012/2013) are for internal latent lab examiner use only, these fields are being removed from all appropriate messages.
- Additional user defined fields being added to the Type-14 and more complete description of the Type-15 records to allow for images from multiple biometric sets that use the same record type to be distinguishable will be added for clarity.
- Allowing for searching of the palmprints along with supplemental fingerprints and palmprints via the Type 13 using the enhanced TOT of LFIS/LFFS (use of the position code, descriptions and coordinates).
- Include XML schema portion of the EBTS as an annex to this document along with adding the XML tag names where applicable.

- - Formatted: Keep with next

Formatted: Font: Bold

IAFIS-DOC-01078-9.23 Draft

11

- New Type-2 fields are being added to takeing advantage of theAll new services added.— These fields will-allow users to identify for specifying specific biometrics alongin conjunction with the use of with-position indicators for searching, retrieval, and enrollment of biometrics.images and other identity specific fields during the searches will utilize the Type 13, Type 14, and Type 15 record types in place of the traditional Type 4 and Type 7, but CJIS will continue to accept these record types to support legacy functionality...
- Additional functionality has to been added for the use of the Extended Feature Set (EFS) in transactions submitted and responses returned.
- Expanded Appendix P with details for different image sets being defined.
- On the items that will be included when NGI Increment 3 is deployed in Spring 2013, changed the heading 'Future Capability' to 'NGI Increment 3'.

1.10 Reference Documents

American National Standards Institute/National Institute of Standards and Technology (ANSI/NIST) – Information Technology Laboratory (ITL) 1-2007 American National Standard For Information Systems – Data Format for the Interchange of Fingerprint, Facial, & Scar Mark & Tattoo (SMT) Information," dated April 20, 2007

<u>American National Standards Institute/National Institute of Standards and Technology</u> (ANSI/NIST) – Information Technology Laboratory (ITL) 1-2011 American National Standard For Information Systems – Data Format for the Interchange of Fingerprint, Facial, & Other Biometric Information," draft four, dated May 6, 2011

IAFIS-IC-0010(V3), IAFIS Wavelet Scalar Quantization (WSQ) Grayscale Fingerprint Image Compression Specification, dated December 19, 1997

Formatted: Font: Bold

IAFIS-DOC-01078-9.23 Draft

2 SCOPE

The scope of the EBTS has been expanded over previous versions to include additional biometric types/indicators (e.g., face, iris) in recognition of the rapidly developing biometric industry. Significant efforts have been made to note those EBTS sections which do not clearly delineate between the functionality within CJIS that is currently available to the CJIS user community and what is anticipated to be developed in the future. Functionality under development and not yet available to the user community is referred to in this document as "Future Capability". The most recent update to the ANSI/NIST-ITL standard includes new record types to provide for the sharing of data for these new biometric types. The FBI will accept biometric data for these new types of records in accordance with the ANSI/NIST-ITL standard. CJIS will provide identification and/or investigative services for these biometric types in the future as NGI gradually replaces IAFIS. CJIS/IAFIS provides identification and investigation services for fingerprints while CJIS/NGI will expand the identification services using fingerprints along with investigation services using other biometrics types including and expanding upon fingerprints. The scope of the EBTS has been expanded over previous versions to include additional biometric modes of investigation (e.g., facial, iris recognition) in recognition of the rapidly developing biometric identification industry. Significant efforts have been made to note those EBTS specifications which do not clearly delineate between the functionality within CJIS that is currently available to the CJIS user community and what is anticipated to be developed in the future. Functionality under development and not yet available to the user community is referred to in this document as "Future Capability". The most recent update to the ANSI/NIST-ITL standard includes new record types to provide for the sharing of data for these new biometric modalities. The FBI will accept biometric data for these new types of records in accordance with the ANSI/NIST ITL standard. CJIS will provide identification services for these biometric identification modalities in the future as NGI gradually replaces IAFIS. CJIS/IAFIS provides identification services for fingerprints along with investigation services for fingerprints while CJIS/NGI will include investigation services using other biometrics along with others listed below.

The NGI System will also provide Identity Management, which will involve combining records from the civil, criminal and new repositories into an interoperable repository tied by a unique identity reference. Today, several numbers are utilized to identify an individual (e.g., FBI Number (FNU), Civil Record Number (CRN), and Segment Control Number (SCNA)). The NGI System will refer to this new identity as a Universal Control Number (UCN). <u>NGI will place this UCN into the FBI Number, 2.014, and will be retiring the 'Future Capability' UCN field, 2.081.</u> The CJIS Division is working closely with the user community prior to the transition to UCN.

This document specifies in detail the file and record content, format, and data codes necessary for the exchange of fingerprint, palmprint, photo, facial, and iris information between federal, state, and local users and the FBI.– It provides a description of all requests and responses associated with the electronic fingerprint identification service and other services.– As CJIS

Formatted: Font: Bold

IAFIS-DOC-01078-9.23 Draft

13

moves to NGI, this specification is being re-organized into User Services that include the following:

- 1. Identification Service
- 2. Verification Service
- 3. Information Service
- 4. Investigation Service
- 5. Notification Service
- 6. Data Management Service

2.1 Identification Service

This service will provide user support of biometric identification.—It provides searches that result in the positive identification or non-identification of the individual based on a one-to-many biometric search.—In this version of the EBTS, only fingerprints will be used for this purpose, although other biometrics may be submitted in the same transactions (i.e., photo, palmprint, iris, supplemental fingerprint and palmprint).—In future versions of the EBTS, multiple biometrics may be used for identification purposes.

The Identification Service will consist of the original Tenprint service that is accessed through the electronic tenprint submission for the purpose of searching the CJIS repository.-Electronic submissions may involve processing and evaluation judgments by FBI personnel.-Searches are performed by automated equipment without human intervention by FBI personnel.-The results of the search may require FBI personnel to evaluate search results and provide their judgment. Tenprint submissions that update current fingerprint images will be handled under the Data Management Services.

The Latent submissions that fall under the Identification Service are comprised of the electronic latent fingerprint identification submissions handled by FBI latent examiners, along with cascaded searches of the Unsolved Latent Fingerprint_File (ULF) and the Special Population Cognizant (SPC) File for a positive identification.—<u>The remainingAdditional</u> Latent search transactions Investigative submissions fall under the Investigation Service.

The newly added features to the Identification Service are the Rapid Search and International Terrorist Identification Search along with the Disposition Fingerprint Identification Submission. Also included in this section are the TOTs that are used exclusively by the Card Scanning Service.

--- Formatted: Keep with next

```
Formatted: Space After: 0 pt, Keep with next
```

Formatted: Body Text

Formatted: Font: Bold

IAFIS-DOC-01078-9.23 Draft

2.2 Verification Service

This service will provide user support of biometric verification.—It addresses the method that results in the confirmation of an individual's identity based on a one-to-one comparison.—In this version of the EBTS, only fingerprints will be used for this purpose, although other biometric identifiers (i.e., photo, palm, iris, supplemental fingerprint and palmprint) may be used in the future.

2.3 Information Service

This service will provide user support of requests for specific biographic or biometric information on an individual.—It allows a user to submit a request for information on an individual by specifying a unique identifier.—An image request can be used to solicit fingerprints and other types of images stored by the FBI.—All transactions and messages will be compliant with the ANSI/NIST-ITL standard for exchange of fingerprints, palmprints, facial photos along with scars, marks, and tattoo photos, and other biometric information.—Other information retrieved may consist of Rap Back Status and Audit Trail information.

2.4 Investigation Service

This service will provide user support of investigative queries and searches.—The Investigation Service provides a list of candidates based on a one-to-many biometric and/or biographic search. The result set may include an ordered listing of candidates and corresponding information to facilitate the investigative decision process.

This service will also include a search of the subject history database using biographic information, which is represented by the External Query History Request.—The development of the history retrieval subject search provides a means to efficiently screen large numbers of people. This function is available on a limited basis to federal agencies with prior written authorization from the FBI.

2.5 Notification Service

This service will provide event notification to users about their data contained within any of the IAFIS/NGI repositories [e.g., Criminal and Civil Files, <u>Repository for Individuals of Special</u> <u>Concern (RISC)</u>, Special Population Cognizant (SPC) Files, Unsolved Latent File (ULF)].-With this service, a data owner will receive an unsolicited notification from the system based on event criteria (triggers).

Formatted: Font: Bold

IAFIS-DOC-01078-9.23 Draft

2.6 Data Management Service

This service provides users with the ability to manage data within IAFIS.-_It allows the user to add, delete, and modify data contained in IAFIS that is under the contributor's control.

IAFIS-DOC-01078-9.23 Draft

July 8Sep. 12 May 1327, 2011

3 OPERATIONAL CONCEPTS

CJIS will process the following types of transactions for the service areas listed below in its electronic environment:

Identification Service

Tenprint Fingerprint Identification Submissions Latent Fingerprint Identification Submissions Rapid Fingerprint Identification Search Submissions International Terrorist Identification Submissions* Disposition Fingerprint Identification Submissions*

Verification Service

Fingerprint Verification Submissions

Information Service

Biometric Image Retrieval Submissions Biometric Audit Trail Retrieval Submissions<u>*</u> Rap Back Information Retrieval Submissions*

Investigation Service

Tenprint Fingerprint Investigation Submissions Latent Print Investigation Submissions<u>**</u> Latent Administration Submissions Biometric Investigation Submissions* Photo Investigation Submissions* Text-Based Photo Search Request* Text-Based SMT Photo Search Request* Facial Recognition Search Request* Iris Investigation Search Request* Biographic Investigation Search Submissions

Notification Service

Unsolved Biometric Match Unsolicited Unsolved Latent Delete Special Population Cognizant* Rap Back Activity* Rap Back Renewal* Unsolicited Hit Notification[±] External Link Record Activity* External Link Failure*

Formatted: Font: Bold

IAFIS-DOC-01078-9.23 Draft

17

Data Management Service

Latent Image Maintenance Submissions Fingerprint Image Maintenance Submissions Biometric File Maintenance Submissions* Biometric Enrollment <u>Request***</u> Biometric Delete <u>Request***</u> Biometric Decision <u>Request***</u> Identity File Maintenance Submissions* Disposition Submission Maintenance Submissions* Rap Back Services* External Link Updates*

* Indicates Future Capability ** NGI Increment 3

The services that are labeled 'Future Capability' are included in this specification to allow users the opportunity to see what is in the future for the FBI. New TOTs as well as the mandatory and optional fields will be assigned to these services when design is complete.

Formatted: Font: Bold

IAFIS-DOC-01078-9.23 Draft

3.1 Identification Service

These transactions will originate from mobile devices, live-scan booking terminals, FBI Field Offices, or card scanners at either the federal, state, or local level (see Figure 1 "Electronic Fingerprint Identification Submissions").–Local submissions may be processed by a local AFIS and electronically transmitted to a State Identification Bureau (SIB) for processing.–If a positive identification is made at the state level, an Ident response will be transmitted back to the local agency, and if it is a criterion offense, it will be forwarded to the FBI.–Note:–A criterion offense is based on the submitting state's retention policy/legislation.–The processing flow for a civil electronic fingerprint identification submission is similar to the criminal submission flow, except that in the event of state-level Ident response, the submission may still be forwarded to the FBI for processing under Federal and/or state statutory authority.

If no identification is made at the SIB level, the data will be forwarded via the CJIS WAN to the FBI for processing by CJIS.-<u>Transmitted data will be automatically parsed, and a search will be conducted of the FBI's fingerprint files utilizing the subject search function along with the features search capabilities. Transmitted data will be automatically edited, and a search will be conducted of the FBI's fingerprint files utilizing the subject search function along with the features search capabilities._Transmitted data will be automatically edited, and a search will be conducted of the FBI's fingerprint files utilizing the subject search function along with the features search capabilities.__The identification of the submitted fingerprint images againstof any viable file candidates may be verified by an FBI fingerprint examiner.__Electronic responses⁴ from CJIS to the contributor will be electronically routed via the CJIS WAN through the SIB using the ORI.__Subsequent routing to the arresting agency is made by the SIB using the CRI. Additional copies are routed by the SIB using the SCO or other related information (see Appendices B and C for detailed ORI, SCO, and CRI definitions).</u>

Responses to submissions or searches by OFOs, tribal, or international agencies will be transmitted directly to the submitting agencies. When these responses are possible iddentifications, these responses will-by contain an Identity History Summary giving the individual candidate's identification and disseminable arrest history. This information is provided in the Electronic Rap Sheet field of the response being returned to the submitting agency.

These submission types are summarized in Appendix D with edit specifications for the fields used being found in Appendix C.– These requests may include cascading searches of the Unsolved Latent File after a response has been provided to the Authorized Contributor.

⁴ Established procedures for sending unsolicited messages to State Identification Bureaus in response to fingerprint cards from Interstate Identification Index (III) participating states will not be affected.

Formatted: Font: Bold

IAFIS-DOC-01078-9.23 Draft

July 8Sep. 12May 1327, 2011

Formatted: Left

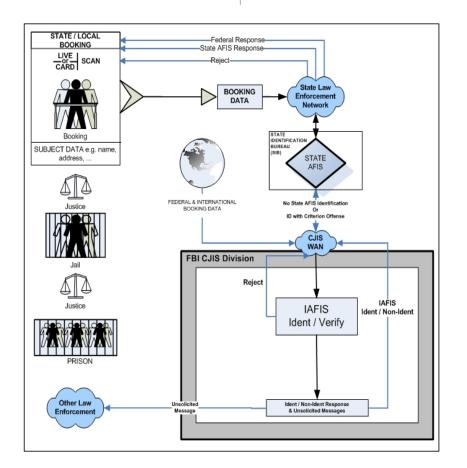


Figure 1 Electronic Fingerprint Identification Submissions

3.1.1 Tenprint Fingerprint Identification Submissions

The Tenprint Fingerprint Identification submissions consist of electronic criminal and civil transactions.—The <u>response time goalsturnaround times</u> for these transactions are specified in Appendix A.—The fingerprint images on these submissions will be used to search against the criminal repository.—Besides the fingerprint images, the submitter may optionally include

Formatted: Font: Bold

IAFIS-DOC-01078-9.23 Draft

20

palmprint and iris images along with a set of up to 4 photos of the subject.—<u>Additionally, the cCIn the future, contributor mays will also be able to optionally include any supplemental fingerprint and palmprint information on-with these submissions. If the contributor would like to add these optional images to the record identified in this Tenprint Identification Submission, they may use the Biometric Enrollment Transactions outlined in Section 3.6.3.1.—The biographical data and fingerprint images are used to determine potential candidates with criminal records at the FBI.—The information within a retained submission will be added to an existing record, if a positive identificationed is made, or will create a new record; if non-_identification was maded. If a non-retain submission is not identifiedNon ident, no information will be retained in the FBI databases.—If a non-retain submission of a positive identificationed is made, then the information on that submission will be added to the existing record and dissemination rules will govern the dissemination of this information.—In the future, contributors will have the option to indicate if the updated record or new record is to be included in the Rap Back Data Management Service.</u>

In the future, cascaded searches of marked Special Population Cognizant (SPC) Files may be <u>launchedissued</u> along with submissions of a simultaneous searches of other external systems, such as Canada's Real-Time ID System or DHS IDENT.—These will be indicated by the appropriate values for the desired destination in the Name of Designated Repository (2.098 NDR) field in the Type-2 record.

There are several types of electronic fingerprint identification submissions that will be accepted by the FBI.–_The particular type of submission is identified in the Type of Transaction (TOT) field in the Type-1 record for each transaction.–_The following are the TOTs for identification submissions:

ТОТ	TRANSACTION
CAR	Criminal Tenprint Submission (Answer Required)
CNA	Criminal Tenprint Submission (No Answer Necessary)
CPDR	Criminal Fingerprint Direct Route
CPNU	Criminal Fingerprint Processing Non-Urgent
DOCE	Departmental Order Channeling Electronic
EMUF	Electronic In/Manual Out User Fee Submissions
FANC	Federal Applicant (No Charge)
FAUF	Federal Applicant User Fee
FNDR	Federal No Charge Direct Route
NNDR	Non-Federal No Charge Direct Route
NFAP	Non-Federal Advanced Payment
NFUE	Non-Federal User_Fee Expedite
NFUF	Non-Federal Applicant User Fee
MAP	Miscellaneous Applicant Civil

IAFIS-DOC-01078-9.2<u>3 Draft</u>

21

July 8Sep. 12May 1327, 2011

- Formatted: Indent: First line: 0"

Formatted: Font: Bold

TOT	TRANSACTION
DEK	Known Deceased
DEU	Unknown Deceased
MPR	Missing Person

AMN Amnesia Victim

The FBI's responses to electronic submissions will provide search results or indicate an error via the following TOTs:

ТОТ	RESPONSE TRANSACTION
SRE	Submission Results - Electronic
ERRT	Tenprint Transaction Error

3.1.1.1 Criminal Tenprint Submission (Answer Required) (CAR)

This transaction is a criminal arrest fingerprint submission for which the requester desires that a response be returned.—It contains ten rolled and four plain impressions of all ten fingers, biographic descriptor data, as well as information relative to an arrest, custody, or supervisory status.—The biographical data and fingerprint images are used to determine potential candidates with criminal records at the FBI.—This TOT is also used for an inquiry on a criminal suspect or informant, in which case arrest, custody, or supervisory data may or may not be present (Retention Code set to <u>"""N""</u>).—Requirements for the use of the Arrest Segment Literal (ASL) and Court Segment Literal (CSL) fields in these cases are discussed in Appendix C.—The fingerprint images of those any candidates generatedeandidates are then compared withagainst those in the submission and a <u>positiven</u> identification or non-identification decision is determined.—When the Retention Code is set to "Y", the identified criminal record is updated and other biometrics included in the submission are added to the file. A response is returned to the contributor.—The response will always contain the <u>positive ildentification/nNon-ildentification</u> decision and may contain the electronic <u>identity historyIdentity History Summary</u>, if requested.

In the future, contributors will be able to request a simultaneous search of other repositories from external systems <u>viawith</u> these submissions. Contributors will enter the appropriate values for the desired destination in the Name of Designated Repository (2.098 NDR) field in the Type-2 record.

3.1.1.2 Criminal Tenprint Submission (No Answer Necessary) (CNA)

This transaction is a criminal arrest fingerprint submission for which the requester desires that no response be transmitted back.—Otherwise, it is identical to the CAR request described above, containing ten rolled and four plain impressions, arrest, custody_a or supervisory status data. Processing is also identical to the CAR request described above except that no response is

Formatted: Font: Bold

IAFIS-DOC-01078-9.23 Draft

22

returned.-_However, a communication protocol acknowledgment will be returned to the contributor to confirm receipt of the transaction.-_The Retention Code for this transaction must be set to "Y."

3.1.1.3 Criminal Fingerprint Direct Route (CPDR)

This transaction <u>consists off</u> a criminal arrest fingerprint submission that will be directly routed to a CJIS internal log application for special processing.—The submission contains ten rolled and four plain impressions and arrest data.—It is identical to the CAR request described above with the inclusion of a mandatory <u>Type of Search Request (TSR)</u> field.—CJIS will ensure the required EBTS fields and a <u>Type of Search Requested (TSR)</u> of "C" are present; otherwise, the submission will be rejected.—If the TSR of "C" is present and the TOT is <u>something</u> other than CPDR, NNDR, or FNDR, the submission will be rejected.—Please see Appendix C for detailed information of the use of the TSR field.

In the future, contributors will <u>be able have the ability</u> to request a simultaneous search of other <u>repositories from</u> external systems <u>viaon</u> these <u>eriminal</u> submissions.—Contributors will enter the appropriate values for the desired destination in the Name of Designated Repository (2.098 NDR) field in the Type-2 record.

Note:-_CPDR is a limited-use TOT that requires coordination with FBI prior to use.

3.1.1.4 Criminal Fingerprint Processing Non-Urgent (CPNU)

This transaction is a criminal arrest fingerprint submission that will differ from urgent criminal transactions in response time and in online (response) notifications.—The submission contains ten rolled and four plain impressions and arrest data.—Processing is identical to the CAR request described above except, instead of receiving a 15-minute response, the response due time is set to 72 hours to prevent prioritization ahead of the urgent criminal or civil submissions.—Internal FBI CPNU submissions may contain the TSR of "H," which will allow the online responses triggered due to the positive identification against a Want or Sex Offender Registry (SOR) entry to be suppressed.—Currently, CPNU submissions from external contributors do not have the option to use a TSR of "H"; however, the use of CPNU for criminal submissions not requiring an immediate response is available.—Please see Appendix C for detailed information of the use of the TSR field.

In the future, contributors will <u>be ablehave the ability</u> to request a simultaneous search of other <u>repositories from</u> external systems <u>viaon</u> these <u>criminal</u>-submissions.—Contributors will enter the appropriate values for the desired destination in the Name of Designated Repository (2.098 NDR) field in the Type-2 record.

Formatted: Indent: First line: 0"

Formatted: Keep with next

Formatted: Not Strikethrough

Formatted: Font: 12 pt

Formatted: Indent: First line: 0"

Formatted: Font: Bold

IAFIS-DOC-01078-9.23 Draft

3.1.1.5 Departmental Order Channeling Electronic (DOCE)

This transaction deals with "Individuals Seeking Their Own Identity History Record Pursuant to DO 556-73."–The Channeling Agencies will be responsible for the verification/-authentication of the individual requesting the identity history informationIdentity History Summary from CJIS. The FBI will only accept the submissions and process these submissions as current electronic, non-retained civil transactions from approved Channeling Agencies.–The submission contains ten rolled and four plain impressions or three identification flat impressions along with biographic descriptor data.–There will be no requester paperwork versus fingerprint card verification/authentication performed via the FBI.–An electronic response should be sent to the Channeling Agency indicating a positive iIdentification, nNon-identification, or rejection.–A rapsheet will be returned if the response is a positive iIdentification.

3.1.1.6 Electronic In/Manual Out User Fee (EMUF)

These submissions are for noncriminal justice purposes in which the contributor is charged a fee. The response for this submission is returned to the contributor manually instead of electronically. The submission contains ten rolled and four plain impressions or three identification flat impressions along with biographic descriptor data.—The data included on the submission will be added to the CJIS repository when if the <u>Rretention Codefield (2.005 RET</u>) is set to "Y."—See Section 1.6 for a discussion of the use of TCN and TCR in no-charge resubmission of user-fee submissions that the FBI has rejected.—Such resubmissions are allowed only when the fingerprint image quality of the original submission was unacceptable.—When the FBI completes processing, it will print a <u>nNon-ildentification</u>, <u>positive ildentification</u>, or Reject response report and mail it to the requestor.

Note:-_EMUF is a limited-use TOT that requires coordination with FBI prior to use.

3.1.1.7 Federal Applicant (No Charge) (FANC)

This transaction pertains to an individual who is fingerprinted in connection with applying for criminal justice employment with the federal government.—The submission contains ten rolled and four plain impressions with the biographic descriptor data. Oor it can contain three identification flat impressions along withand biographic descriptor data.—The biometric data included on the submission will be added to the CJIS repository when if the <u>Rretention Codefield</u> (2.005 RET) is set to "Y."—When this TOT is used, there is no charge assessed to the contributor.—Federal agencies that are considered "User Fee" contributors must not use this TOT, but use "FAUF" instead (see description below).

Formatted: Font: Bold

IAFIS-DOC-01078-9.23 Draft

3.1.1.8 Federal Applicant User Fee (FAUF)

These submissions come from:-_(1) any of the branches of the U. S. military in connection with individuals enlisting or being considered for Officers' Candidate School; and (2) federal agencies in connection with employment, security updates, or contract personnel.-_The submission contains ten rolled and four plain impressions or three identification flat impressions along with biographic descriptor data.-_The biometric data included on the submission will be added to the CJIS repository if when the Rretention Codefield (2.005 RET) is set to "Y."-_See Section 1.6 for a discussion of the use of TCN and TCR in no-charge resubmission of user-fee submissions that the FBI has rejected.-_Such resubmissions are allowed only when the fingerprint image quality of the original submission was unacceptable.

3.1.1.9 Federal No Charge Direct Route (FNDR)

This transaction <u>consists of</u> is an applicant fingerprint <u>eard</u> submission from a federal agency that will be directly routed to a CJIS internal log application for processing.—The submission contains ten rolled and four plain impressions or three identification flat impressions along with biographic descriptor data.—The biometric data included on the submission will be added to the CJIS repository if when the <u>R</u>retention <u>Codefield (2.005 RET)</u> is set to "Y."—The FNDR is similar to the FANC transaction with the addition of a mandatory TSR field.—CJIS will ensure the required EBTS fields and a TSR of "C" are present; otherwise, the submission will be rejected.—If the TSR of "C" is present and the TOT is <u>something</u> other than CPDR, NNDR, or FNDR, the submission will be rejected.

Note:-_FNDR is a limited-use TOT that requires coordination with FBI prior to use.

3.1.1.10 Non-Federal No Charge Direct Route (NNDR)

This transaction is consists of an applicant fingerprint eard submission from a non-federal agency that will be directly routed to a CJIS internal log application for processing.—The submission contains ten rolled and four plain impressions or three identification flat impressions along with biographic descriptor data.—The biometric data included on the submission will be added to the CJIS repository if when the <u>Rretention Codefield (2.005 RET)</u> is set to "Y."—The NNDR is similar to the FANC transaction with the addition of a mandatory TSR field.—CJIS will ensure the required EBTS fields and a TSR of "C" are present; otherwise, the submission will be rejected.—If the TSR of "C" is present and the TOT is <u>something</u> other than NNDR, FNDR, or CPDR, the submission will be rejected.

Note:-_NNDR is a limited-use TOT that requires coordination with FBI prior to use.

Formatted: Tab stops: Not at 2" Formatted: Keep with next

Formatted: Don't keep lines together

Formatted: Font: Bold, Not Strikethrough

Formatted: Font: Bold

IAFIS-DOC-01078-9.23 Draft

25

3.1.1.11 Non-Federal Advanced Payment (NFAP)

These submissions are for noncriminal justice purposes in which the contributor is charged a fee in advance.— The submission contains ten rolled and four plain impressions or three identification flat impressions along with biographic descriptor data.— Examples of the types of contributors for this TOT are federal citizenship and immigration services (such as training candidate check programs).— The purpose for submitting such requests is to ascertain whether individuals who have applied for training through the contributor organizations have any past criminal histories.— See Section 1.6 for a discussion of the use of TCN and TCR in no-charge resubmission of user-fee submissions that the FBI has rejected.— Such resubmissions are allowed only when the fingerprint image quality of the original submission was unacceptable.

Note:-_NFAP is a limited-use TOT that requires coordination with FBI prior to use.

3.1.1.12 Non-Federal User Fee Expedite (NFUE)

These non-federal civil applicant submissions are fee-based, high-priority fingerprint transactions that require an expedited search and response.—The submission contains ten rolled and four plain impressions or three identification flat impressions along with biographic descriptor data.—The biometric data included in the submission will be added to the CJIS repository if-when the <u>R</u>retention <u>Codefield (2.005 RET)</u> is set to "Y."—See Section 1.6 for a discussion of the use of TCN and TCR in no-charge resubmission of user-fee submissions that the FBI has rejected.—Such resubmissions are allowed only when the fingerprint image quality of the original submission was unacceptable.

3.1.1.13 Non-Federal Applicant User Fee (NFUF)

These submissions are for noncriminal justice purposes in which the contributor is charged a fee. The submission contains ten rolled and four plain impressions or three identification flat impressions along with biographic descriptor data.—The biometric data included on the submission will be added to the CJIS repository if-when the <u>R</u>retention <u>Codefield (2.005 RET)</u> is set to "Y."—Examples of the types of contributors of this type of transaction are federal and state banking institutions and regulatory agencies (such as stock exchanges, bankers' associations, securities dealers, Nuclear Regulatory Commission, Securities and Exchange Commission, racing or gaming control boards, etc.).—Their purpose for submitting such requests is to ascertain whether individuals who have applied for employment/volunteer training through the contributor organizations have any past criminal histories.—See Section 1.6 for a discussion of the use of TCN and TCR in no-charge resubmission of user-fee submissions that the FBI has rejected. Such resubmissions are allowed only when the fingerprint image quality of the original submission was unacceptable.

Formatted: Tab stops: Not at 2"

Formatted: Keep with next

Formatted: Don't keep with next, Don't keep lines together

Formatted: Font: Bold

IAFIS-DOC-01078-9.23 Draft

3.1.1.14 Miscellaneous Applicant Civil (MAP)

These no-charge submissions are for non-federal law enforcement and criminal justice employment.– The submission contains either ten rolled and four plain impressions or three identification flat impressions along with biographic descriptor data.– The biometric data included on the submission will be added to the CJIS repository if when the <u>R</u>retention <u>Codefield</u> (2.005 RET) is set to "Y."

3.1.1.15 Known Deceased (DEK)

These transactions are submitted for a deceased individual whose identity is known to the contributor.— The submission contains either ten rolled and four plain impressions or three identification flat impressions along with biographic descriptor data.— If the fingerprints are determined to be identical to those of a subject in the FBI's criminal files, the subject's FBI record will be marked as deceased.— The ICO field in this submission may be filled with the text "DECEASED."

3.1.1.16 Unknown Deceased (DEU)

This transaction is submitted with fingerprints taken obtained from an individual who was deceased at that time but whose identity was not known to the contributor.— The submission contains either ten rolled and four plain impressions or three identification flat impressions along with biographic descriptor data.— If the fingerprints are determined to be identical to those of a subject in the FBI's criminal files, the subject's FBI record will be marked as deceased and the contributor will be notified of the results.— Should no identification result from a search of the criminal file, a search of the civil file will be performed if the Civil Search Requested Indicator (2.048 CSR) contains a "Y."—The subject will be added to the criminal file when no identification results, in order to be identified with missing person's reports.

3.1.1.17 Missing Person (MPR)

These noncriminal submissions pertain to persons reported as missing.—The submission contains either ten rolled and four plain impressions or three identification flat impressions along with biographic descriptor data.—Their submission causes a search of the FBI files and may result in the placement of a "stop" in FBI automated files to alert wheneverereate the possibility of a future fingerprint submission (of any type) hitsting against the original set of fingerprints and establishesing the person's whereabouts.—Should no identification result from a search of the criminal file, a search of the civil file will be performed if the Civil Search Requested Indicator (2.048 CSR) contains a "Y."—These subjects are added to the criminal file when no identification is made to an existing record.—The Action to be Taken (ACN) field of the response will indicate if a "stop" has been established.—The ICO field in this submission may be

Formatted: Don't keep with next, Don't keep lines together

Formatted: Don't keep with next, Don't keep lines together

Formatted: Font: Bold

IAFIS-DOC-01078-9.23 Draft

filled with the text "MISSING PERSON."–_The Retention Code for this transaction must be set to "Y".

3.1.1.18 Amnesia Victim (AMN)

These noncriminal submissions pertain to persons known to have amnesia who are unaware of their own identity.—The submission contains ten rolled and four plain impressions or three identification flat impressions along with biographic descriptor data.—The submission causes a search of the FBI files and may result in the placement of a "stop" in FBI automated files to alert wheneverereate the possibility of a future fingerprint submission (of any type) hitsting against the original set of fingerprints and establishesing the person's identity.—Should no identification result from a search of the criminal file, a search of the civil file will be performed-if the Civil Search Requested Indicator (2.048 CSR) contains a "Y."—These subjects are added to the criminal file when no identification is made to an existing record.—The ACN field of the response will indicate if a "stop" has been established.—The ICO field in this submission may be filled with the text "AMNESIA VICTIM."—The Retention Code for this transaction must be set to "Y".

3.1.1.19 Rap Back Indirect Enrollment Requests (Future Capability)

Requests for Rap Back services will be facilitated through an optional Rap Back request field in *the Type-2 record for electronic Tenprint Fingerprint Identification Submissions regarding individuals the submitting agency desires to enroll.– After completion of the NGI design phase, a detailed list of acceptable TOTs will be added to this section.– If Rap Back Services are requested for a civil submission, the agency must also request retention of the civil fingerprint or the Rap Back enrollment will be rejected.– Rap Back record owners will have several options available, such as:– designating a subscription expiration date; receiving a pre_notification; monitoring criminal activity, disposition activity, civil activity (if authorized), external system activity; designating to not receive within state-intrastate-triggered events; and listing additional ORIs to receive Rap Back Notifications.

3.1.1.20 External Fingerprint Identification Search (Future Capability)

This transaction will be used by CJIS to request a search of the external system as indicated on the fingerprint identification search.–_CJIS will expect an External Submission Results Response from the external system.

3.1.1.21 Submission Results — Electronic (SRE)

This transaction is returned by the FBI in response to tenprint submissions.—The response will always contain <u>athe iIdentification/nNon-iIdentification</u> decision and will contain the electronic <u>identity historyIdentity History Summary</u> if requested.—Table 3-2 describes which NAM, FBI

IAFIS-DOC-01078-9.23 Draft

28

July 8Sep. 12May 1327, 2011

Formatted: Don't keep with next, Don't keep lines together

Formatted: Don't keep with next, Don't keep lines together

Formatted: Font: Bold

number, and SID are returned in the SRE for Criminal, Civil and Humanitarian submissions, for both <u>Nn</u>on-<u>i</u>Ident<u>ification</u> and <u>i</u>Ident<u>ification</u> results.-<u>A</u> non-matching NAME is returned in the electronic rap sheet (ERS) if one was requested.-The following fields, which are not stored at CJIS, are always returned exactly as submitted:- ATN, SCO, EAD, OCP, RES, and TAA.- A single electronic response will be sent to the contributor through the State Identification Bureau via the CJIS WAN .- In the case that circumstances delay processing an EBTS request, the requestor will receive a preliminary electronic response coded as a Non-Ident with an ERS.-The ERS will contain a report explaining results are not available due to a delay.- When the FBI completes processing, it will print a Nnon-lidentification or an il-dentification response report and mail it to the requestor.

In the future, Identification Service transactions may trigger a search to other external systems either via use of multiple values in the Type-2 record field NDR or via business rules setup in NGI.-Responses returned within the specified response times for the CJIS transactions will be combined into a single response.- Contributors may receive multiple SRE transactions when external system responses are not returned within the allotted response time. The TCR field in the Type-1 header record of the subsequent responses will contain the TCN value from the Type-1 header record of the submission to enable correlation of the remaining responses.- The Type-2 record of the subsequent SRE will also contain the unique identifier and biographic data of a subject in the external system if there is a hit.

Type of Submission	Result	Val	ue of Returned	Field	Special Exceptions	-
		Name	FBI	SID		
Criminal, No FBI Submitted	Non-Ident Non- Retain	NAM Submitted	None	SID Submitted		1
Criminal, No FBI Submitted	Non-Ident Retain	NAM Submitted	Master FBI	SID Submitted		
Criminal, No FBI Submitted	Ident Non-Retain	Master NAM	Master FBI	Master SID		
Criminal, No FBI Submitted	Ident Retain	Master NAM	Master FBI	Master SID		
Criminal, FBI Submitted	Non-Ident Non- Retain	NAM Submitted	None	Submitted SID	STD in RAP SHEET	
Criminal, FBI Submitted	Non-Ident Retain	NAM Submitted	Master FBI	Submitted SID	STD in RAP SHEET	
Criminal, FBI Submitted	Ident Non-Retain	Master NAM	Master FBI	Master SID	STD in RAP SHEET	
Criminal, FBI Submitted	Ident Retain	Master NAM	Master FBI	Master SID	STD in RAP SHEET	
Civil, No FBI Submitted	Non-Ident Non- Retain	NAM Submitted	None	None		
Civil, No FBI Submitted	Non-Ident Retain	NAM Submitted	CRN	None		
Civil, No FBI Submitted	Ident Non-Retain	Master NAM	Master FBI	Master SID		
Civil, No FBI Submitted	Ident Retain	Master NAM	Master FBI	Master SID		

Table 3-2 Values of NAM. FBI and SID Returned in the SRE

lines together Formatted Table Formatted: Don't keep with next, Don't keep lines together

Formatted: Don't keep with next, Don't keep

-
Formatted: Indent: Left: 0", First line: 0", Widow/Orphan control, Don't keep with next, Don't keep lines together, Tab stops: Not at -0.75" + -0.5" + 1" + 2" + 2.5" + 3" + 3.5" + 4" + 4.5" + 5" + 5.5" + 6" + 6.5" + 7" + 7.5" + 8" + 8.5"
Formatted: Don't keep with next, Don't keep lines together
Formatted: Don't keep with next, Don't keep lines together
Formatted: Indent: Left: 0", First line: 0", Widow/Orphan control, Don't keep with next, Don't keep lines together, Tab stops: Not at -0.75" + -0.5" + 1" + 2" + 2.5" + 3" + 3.5" + 4" + 4.5" + 5" + 5.5" + 6" + 6.5" + 7" + 7.5" + 8" + 8.5"
Formatted: Don't keep with next, Don't keep lines together

lines together	, Don't keep
Formatted	[1]
Formatted	[2]
Formatted	[[3]
Formatted	[4]
Formatted	[5]
Formatted	[[6]
Formatted	[7]
Formatted	[8]
Formatted	[9]
Formatted	[10]
Formatted	[11]
Formatted	[12]
Formatted	[13]
Formatted	[14]
Formatted	[15]
Formatted	[16]
Formatted	[17]
Formatted	[18]
Formatted: Font: Bold	

IAFIS-DOC-01078-9.23 Draft

<u>July 8Sep. 12May 1327</u>, 2011

Type of Submission	Result	Val	ue of Returned	Field	Special Exceptions
		Name	FBI	SID	
Civil, FBI Submitted	Non-Ident Non- Retain	NAM Submitted	None	None	STD in RAP SHEET
Civil, FBI Submitted	Non-Ident Retain	NAM Submitted	CRN	None	STD in RAP SHEET
Civil, FBI Submitted	Ident Non-Retain	Master NAM	Master FBI	Master SID	STD in RAP SHEET
Civil, FBI Submitted	Ident Retain	Master NAM	Master FBI	Master SID	STD in RAP SHEET
Humanitarian, No FBI Submitted	Non-Ident	NAM Submitted	Master FBI	None	
Humanitarian, No FBI Submitted	Ident	Master NAM	Master FBI	None	
Humanitarian, FBI Submitted	Non-Ident	NAM Submitted	Master FBI	None	STD in RAP SHEET
Humanitarian, FBI Submitted	Ident	Master NAM	Master FBI	None	STD in RAP SHEET

Under certain circumstances, the <u>Electronic Rap Sheet (ERS) field in the SRE will contain</u> Special Table Data (STD) <u>explaining the special circumstance</u>.—For example, this would be included in a Non-Identification Report (NIDR) if a Universal Control Number (UCN) was submitted.—It would be included in an Identification Report (IDRR) if a submitted UCN did not match the UCN in the Master File for subject.—It would be included in an IDRR or NIDR, as appropriate, if the Master File UCN was marked expunged, deleted, or consolidated.

3.1.1.22 Tenprint Transaction Error (ERRT)

These submissions are returned by the FBI to indicate a transaction error.—It includes a message * field (MSG) indicating the type of error detected.—Error responses are described in the Error Message Format Section.—Currently defined <u>external</u> error messages are detailed in Appendix M.

Formatted: Don't keep with next, Don't keep lines together

Formatted Table

Formatted: Don't keep with next, Don't keep lines together

Formatted: Indent: Left: 0", First line: 0", Widow/Orphan control, Don't keep with next, Don't keep lines together, Tab stops: Not at -0.75" + -0.5" + 1" + 2" + 2.5" + 3" + 3.5" + 4" + 4.5" + 5" + 5.5" + 6" + 6.5" + 7" + 7.5" + 8" + 8.5"

Formatted: Don't keep with next, Don't keep lines together

Formatted: Indent: Left: 0", First line: 0", Widow/Orphan control, Don't keep with next, Don't keep lines together, Tab stops: Not at -0.75" + 0.5" + 1" + 2" + 2.5" + 3" + 3.5"+ 4" + 4.5" + 5" + 5.5" + 6" + 6.5" + 7"+ 7.5" + 8" + 8.5"

Formatted: Indent: Left: 0", First line: 0", Widow/Orphan control, Don't keep with next, Don't keep lines together, Tab stops: Not at -0.75" + 0.5" + 1" + 2" + 2.5" + 3" + 3.5"+ 4" + 4.5" + 5" + 5.5" + 6" + 6.5" + 7"+ 7.5" + 8" + 8.5"

Formatted: Indent: Left: 0", First line: 0", Widow/Orphan control, Don't keep with next, Don't keep lines together, Tab stops: Not at -0.75" + -0.5" + 1" + 2" + 2.5" + 3" + 3.5"+ 4" + 4.5" + 5" + 5.5" + 6" + 6.5" + 7"+ 7.5" + 8" + 8.5"

Formatted: Indent: Left: 0", First line: 0", Widow/Orphan control, Don't keep with next, Don't keep lines together, Tab stops: Not at -0.75" + 0.5" + 1" + 2" + 2.5" + 3" + 3.5"+ 4" + 4.5" + 5" + 5.5" + 6" + 6.5" + 7"+ 7.5" + 8" + 8.5"

Formatted	[19]
Formatted: Don't keep with next, l lines together	Don't keep
Formatted	[20]
Formatted: Don't keep with next, l lines together	Don't keep
Formatted	[21]
Formatted	[22]
Formatted: Don't keep with next	

Formatted: Font: Bold

IAFIS-DOC-01078-9.23 Draft

3.1.2 Latent Fingerprint Identification Submissions

The Electronic Latent Fingerprint Identification submission to the FBI will originate from the FBI Field Office having legal jurisdiction of the case.– This submission, as differentiated from latent investigation searches, are strictly for the purpose of submitting crime scene information to the FBI for processing in support of law enforcement identifications.– The crime scene evidence will be processed and the desired latent prints will be electronically captured.– The term "latent prints" includes fingerprints, palmprints, and supplemental fingerprints.– Investigation of latent cases may also generate tenprint used for comparison purposes (e.g., suspect, victim, other personnel with authorized access to the crime scene).– NGI is expanding the use of this submission to allow for a-tenprint fingerprint images eard– to be submitted with this transaction, as Latent Fingerprint Image Submission (LFS) will be taking on the functionality of the discontinued Compare Fingerprint Submission (CFS) and Evaluation Report (ELR) TOTs.– In the future, these submissions will include cascading searches of the Unsolved Latent File and marked Special Population Cognizant (SPC) Files after a response has been provided to the Authorized Contributor.– These submission TOTs are summarized in Appendix D with the field edit specifications found in Appendix C.

There are several types of electronic latent fingerprint identification submissions that will be accepted by the FBI.—The particular type of submission is identified in the Type of Transaction (TOT) field in the Type-1 record for each transaction.—The following are the TOTs for latent submissions:

ТОТ	TRANSACTION
-----	-------------

LFS Latent Fingerprint Image Submission

The FBI's responses to electronic submissions will provide search results or indicate an error via the following TOTs:

ТОТ	RESPONSE TRANSACTION	

LSR	Latent Submission Results - Electronic
LSK	Latent Submission Results - Electronic

ERRL Latent Transaction Error

3.1.2.1 Latent Fingerprint Image(s) Submission (LFS)

A Latent Fingerprint Image Submission is intended primarily for the purpose of executing an AFIS search and is to be used by FBI Field Offices not able to extract CJIS-compatible minutiae. The latent fingerprint images are transmitted along with the search criteria by the originator. FBI CJIS Latent fingerprint specialists will perform comparisons of the search latent fingerprint image(s) against the candidate(s) selected and make the Identification / Non-Identification / Inconclusive decision(s).- The Identification / Non-Identification / Inconclusive decision(s) will be transmitted as a response (i.e., LSR).- The latent search image(s) may be stored in the

IAFIS-DOC-01078-9.23 Draft

31

July 8Sep. 12May 1327, 2011

Formatted: Heading 3, Don't keep lines together

Formatted: Keep with next

Formatted: Tab stops: Not at 2"

Formatted: Font: Bold

Unsolved Latent File if requested in the submission by the originator independent of the results of the search. <u>New fields being added to this submission include tThe NDR field is being added</u> to allow for specifying up to 10 recommended repositories for the latent Service Provider to search when processing the case. The possible repository entries are Criminal, Civil, SPC(s) and ULF; where no entry implies a default of Criminal. The new Print Position Descriptor (PPD) field is being coupled with the existing FGP field (when FGP equals 19) to allow for indication of ato specific segment(s)portion of the supplemental finger (finger joint) or a specific region(s) of the palm position guesses to be searched. In the future, the NDR field will be used to specify recommended repositories for the latent Service Provider to search when processing the case.

3.1.2.2 Latent Submission Results (LSR)

This transaction is in response to a Latent Fingerprint Submission (LFS).- It includes a Search Results Findings (SRF) field indicating an identification inconclusive, or non-identification, or identification decision and, if the LFS results in an identification decision, it returns a name, FBI number or UCN, and an Identity History Summary-full composite set of 14 tenprint images of the identified subject.- In the future, contributors can receive the photo set associated with this identification when requested on the requestin the LFS. Palmprint images and Supplemental Fingerprint and Palmprint images will also be searched and returned. The existing limage Ttype field, IMT, is will being added to the responsesubmission to specify the biometric set type that is included in the response. A new field, Biometric Set Identifier (BSD, iswill being added to the LSR to uniquely identify the biometric set (e.g. Fingerprint, Palmprint, or Supplemental Fingerprint and Palmprint) being returned.- The new Biometric Image Available (BIA) field is added to reflect the biometric image types available for the Identity.- If the contributor needs to retrieve the biometric images, they can request them via the Biometric Image Retrieval (IRQ) request. On an IDENT decision, the composite Fingerprint image set is returned. The Print Position Descriptors field used in the ANSI/NIST Type 14 record has will been added to the Type 2 record to allow users to reference EJI or Tip image set for the specific matched image.

3.1.2.3 Latent Transaction Error (ERRL)

This transaction is returned by the FBI in response to a transaction that contained errors such as search exceeding the penetration threshold, missing or inadequate quality fingerprints, missing mandatory information, or invalid contents.– The MSG field shall include additional information on the causes for the rejection.– Error responses are described in the Error Message Format Section.

3.1.3 Rapid Fingerprint Identification Search Submissions

The Rapid Search functionality provides the ability to perform an identification search against a limited <u>repository</u> population with a significantly reduced response time in comparison to

IAFIS-DOC-01078-9.23 Draft

32

July 8Sep. 12May 1327, 2011

Formatted: No underline, Font color: Auto, Strikethrough, Not Superscript/ Subscript

Formatted: Font: Bold

Tenprint Fingerprint Identification Search response times.—These Rapid Fingerprint Identification Search Submissions are directed against the Repository for Individuals of Special Concern (RISC), which is anticipated to contain records for Wanted Persons, Known or <u>Appropriately</u> Suspected Terrorists, Sexual Offender Registry Subjects, and other persons of special interest.—<u>In the future, tT</u>his rapid search functionality <u>is being expanded to will also</u> include searching the criminal repository by authorized agencies.—<u>In the future, t_</u>These transactions will initiate <u>a</u> cascad<u>eding</u> searches of the ULF <u>after a Rapid Search response has</u> been provided to the Authorized Contributor. In the future, these transactions will also initiate <u>cascading searches of and</u> marked Special Population Cognizant (SPC) Files-<u>after a Rapid Search</u> response has been provided to the Authorized Contributor.

The following TOT will be accepted by the FBI for Rapid Fingerprint Identification Search Submissions:

 TOT
 TRANSACTION

 RPIS
 Rapid Fingerprint Identification Search Submission

The FBI's responses to electronic submissions will provide search results or indicate an error via the following TOTs:

ТОТ	RESPONSE TRANSACTION
RPISR	Rapid Fingerprint Identification Search Response
ERRT	Tenprint Transaction Error

3.1.3.1 Rapid Fingerprint Identification Search Submission (RPIS)

These submissions are provided to the FBI to perform the rapid fingerprint search of the FBI's RISC <u>repository</u>.–RISC provides the capability to perform a Rapid Fingerprint Identification Search (RPIS) against the RISC subjects of heightened interest warranting more rapid responses to inquiring users. The submission contains two to ten rolled or a set of one to three identification flat impressions with a total of at least two fingers along with biographic descriptor data. The transaction allows the user to request a photo or full Identity History Summary as <u>an</u> optional return elements.–In the future, RPIS will allow the user to request support a photo to being returned limited range of repositories that are appropriate for RPIS searches.

When the Name of Designated Repository (NDR) field contains values of are 6 (all of RISC), 11 (Wants and Warrants), 12 (Sexual Offense Registry), 13 (Known or Suspected Terrorists), 14 (International Terrorist File) or and 15 (Persons of Special Interest) are used, the submission is allowed to have friction ridgeinger position codes (FGP) of FGP = 1 - 15, and must contain at least two finger images along with biographic descriptor data. – When NDR value of 1 (Criminal Master File) is used, the submission must have ten finger images (FGP = 1 - 10), with the

Formatted Table

Formatted Table

Formatted: Font: Bold

IAFIS-DOC-01078-9.23 Draft

33

Amputated code (2.084 AMP) field being filled in for those images not included, along with the biographic descriptor data.

Note:-_RPIS is a limited-use TOT that requires coordination with FBI prior to use.

3.1.3.2 Rapid Fingerprint Identification Search Response (RPISR)

Rapid Fingerprint Identification Search submissions will provide a rapid response to searches from authorized agencies.—When the RPIS search iwas directed against the RISC repositories.; the response transaction (RPISR) consists of a red/yellow/green indicator in the Search Results Findings (SRF) field corresponding to the match results against the RISC.—A Red Response is a hit, indicating identification of a highly probable candidate in the RISC.—However, a red response is not to be considered a positive identification.—It is recommended agencies submit a full tenprint fingerprint submission for positive identification.—A Yellow response is a possible hit, indicating identification of a possible candidate (or candidates) in the RISC which is below the level of confidence established for a highly probably match (red response).—The yellow response may thus only be used as an investigative tool providing leads for further investigative inquiries.—A Green response indicates no hit (i.e., the search did not locate a viable candidate in the RISC).

For Red and Yellow responses, limited identity history information will be returned in the Supplementary Identity Information (2.2023 SII) for up to two candidates, as well as the most recent full frontal photo for each candidate if requested, on file and disseminable.—The SII field may include information not within the scope of the Identity History Summary.—(Photo return is a Future Capability.)—If requested, the RPISR transaction will include full Identity History Summary data in the Electronic Rap Sheet (ERS) field for any returned candidates.—For RISC searches, SII will contain those information items not found in the Identity History Summary (i.e., Offense and Caution codes from NCIC). The return of the full Identity History Summary may increase the response time service level.—No fingerprint images will be returned for the Rapid Fingerprint Identification Search Response.

If two candidates are returned, a separate Type-2 record will be included for each candidate. The FBI Number (FBI), Name (NAM), Place of Birth (POB), Status/Error Message (MSG), Electronic Rap Sheet (ERS), and Supplementary Identity Information (SII) fields will hold information unique to each candidate.—In addition, the FBI Number (FBI) field of the first Type-2 record will contain a second occurrence that holds the FBI Number of the candidate in the second Type-2 record for reference.

When the RPIS search wais directed against the CMF repository, the response will consist of a red/green indicator in the SRF field.– The SRF field is populated with either an "R" for Red

Formatted: Font: Bold

IAFIS-DOC-01078-9.23 Draft

34

indicating that a potential criminal match has been found, or a "G" for Green indicating that no disseminable match has been found. No biographic data or identity information (such as UCNFNU) is included in this response. — lit is expected a Red indicator response will be followed by a separate Tenprint Fingerprint Identification request message to provide the identity of the subject.

3.1.4 International Terrorist Identification Submissions (Future Capability)

The CJIS International Terrorist File (ITF) is a subset of records within the RISC which includes identified terrorists, wanted aliens, or other international subjects of heightened interest warranting more rapid responses to inquiring users.—These submissions will allow an authorized CJIS contributor to initiate an identification search of External International terrorist repositories. It will provide the capability for an International agency to initiate an identification search in the CJIS ITF repository.

3.1.4.1 International Terrorist Identification Submission and Response (Future Capability)

Similar to a RPIS submission, an ITF submission provides participating International Agencies with the capability to search the RISC.—However, the ITF submission is different from a RPIS submission in the following ways:—allows for multi-tiered enrollment into the RISC, does not provide a "lights out" search, forwards the ITF request to other participating International Organizations, and provides a positive or negative Identification decision.

Note:-_ITF is a limited-use TOT that requires coordination with FBI prior to use.

The response will follow multi-tiered dissemination rules for ITF.–_These rules <u>are as</u> <u>followseonsist of</u>:–_notification is only provided to the record owner for tier 3 identifications; contact information for tier 2 identifications; and identity history information for tier 1 identifications.–_If an error occurs during the processing of this submission, it will be noted in the negative Identification decision response.

3.1.4.2 International Terrorist Identification Search Request and Response (Future Capability)

These submissions will be used by CJIS to request a search from ITF participating organizations about record information being included in the response to the International Terrorist Identification Submission.— The results of this search will be merged with or appended to the International Terrorist Identification Submission Response.

Formatted: Font: Bold

IAFIS-DOC-01078-9.23 Draft

35

3.1.5 Disposition File Maintenance Submissions (DSPE)

These submissions will provide the requester with an electronic option to submit dispositional information.—The Court Segment Literal (CSL) or dispositional data may be obtained from the arresting agency, the court system, the penal system, or any other local, state, or federal entity that may render final adjudication in a criminal case.—The Disposition File Maintenance Submissions (DSPE) may be used to submit from one (1) to forty (40) CSL transactions per date of arrest (DOA) without fingerprints, and is described in the Data Management Service section. An electronic response (DSPR) will be sent to the requester.

3.1.5.1 Disposition Fingerprint Identification Submission (FDSP) (Future Capability)

These submissions will use the same process as the Disposition File Maintenance Submission (DSPE), except it will have the AMP and fingerprint images as mandatory fields.-_Verification will be <u>performed by comparingdone between</u> the FNU/UCN supplied and the fingerprint images provided to determine positive identification.-_If no FNU/UCN is supplied, the fingerprint images provided will be used to determine identification or non-identification.-_When a non-identification is made the disposition submission data will be used to establish a new FBI record <u>byalong with</u> adding the disposition data to thise new record.-_When an identification is made, the disposition submission data which matches the existing FBI record arrest data will be added to the <u>existing</u> record and will be disseminable in responses from the FBI.-_An electronic response (DSPR) will be sent to the requestor.

3.1.5.2 Disposition Response (DSPR) (Future Capability)

These transactions will be returned by the FBI in response to dispositional type related submissions (DSPE/FDSP).- The response will be based on whether the transaction is processed as submitted.- The DSPR will contain a CJIS transaction control number (TCN) from the submission, the submitted biographical data, and response information.- The response information may be "Record Updated" if the record is successfully updated with the submitted CSL, "Manual Processing Required" if subsequent analysis of the submitted CSL is necessary, or "Rejected" and the reason for rejection listed.- The response information will be contained in the Action to be Taken field (2.071 ACN).- Rejections will be via the ERRT TOT.

3.1.6 CJIS Card Scanning Service Submissions

With the initiation of the IAFIS services, all submitting agencies had the opportunity to submit electronic fingerprint identification requests.— However, not all agencies had the capability or capacity to submit electronic requests.— Therefore, the need to convert hard copy fingerprint card receipts into electronic submissions to IAFIS is being <u>met performed</u>handled by the Card Scanning Service.— This service converts current hard copy tenprints, palmprints, photographs,

Formatted: Font: Bold

IAFIS-DOC-01078-9.23 Draft

36

and foreign national fingerprint cards into electronic records that are submitted to CJIS.– The hard copy card is to contain tenprint images necessary for the IAFIS identification process. Each hard copy tenprint card will contain 14 valid EBTS Type-4 images consisting of the ten rolled-image blocks and the four plain-image blocks.– The following transactions are those used by the Card Scanning Service to submit electronic records to CJIS.– They <u>must adhere touse</u> the same organization and restrictions as those applied to other tenprint identification submissions. The field edit specifications for these submissions can be found in Appendix C.

The following are the <u>Card Scanning</u> TOTs for these submissions along with their corresponding tenprint TOT:

тот	Tenprint TOT	TRANSACTION
CARC	CAR	Criminal Tenprint Submission (Answer Required)
CNAC	CNA	Criminal Tenprint Submission (No Answer Necessary)
DEKC	DEK	Known Deceased
FNCC	FANC	Federal Applicant (No Charge)
FUFC	FAUF	Federal Applicant User Fee
MAPC	MAP	Miscellaneous Applicant Civil
NFFC	NFUF	Non-Federal Applicant User Fee
NFDP	NFUF	Non-Federal Applicant User Fee – Direct Payment
CPNC	CPNU	Criminal Fingerprint Non-Urgent Submission (Future Capability)

The FBI's responses to electronic submissions will provide search results or indicate an error via the following TOTs:

SRE Submission Results - Electronic

ERRT Tenprint Transaction Error

3.1.6.1 Criminal Tenprint CSS Submission (Answer Required) (CARC)

This transaction is similar to the CAR in that the requester desires that a response be returned. The response will be returned to the Card Scanning Center which will then respond to the contributor accordingly.—The <u>applicable</u> fields for this TOT are exactly the same as those listed for the CAR in Appendix D.

3.1.6.2 Criminal Tenprint CSS Submission (No Answer Required) (CNAC)

Formatted: Font: Bold

IAFIS-DOC-01078-9.23 Draft

37

This transaction is similar to the CNA in that the submitting agency desires no response from the FBI and leaves the "reply desired" block unmarked.—Generally, this transaction is used to inform the FBI that a known subject has committed a new offense and to update the FBI records. An acknowledgement response will be returned to the Card Scanning Center.—The <u>applicable</u> fields for this TOT are exactly the same as those listed for the CNA in Appendix D.

3.1.6.3 Known Deceased CSS Submission (DEKC)

This transaction is similar to the DEK in that a deceased subject whose identity is known to the submitting agency and to update FBI records.—The response will be returned to the Card Scanning Center which will respond to the contributor accordingly.—The <u>applicable</u> fields for this TOT are exactly the same as those listed for the DEK in Appendix D.

3.1.6.4 Federal Applicant CSS Submission (FNCC)

This transaction is similar to the FANC in that the submission is in connection with criminal justice and law enforcement employment with the Federal Government (e.g., FBI, US Park Police, Federal Judicial).—The response will be returned to the Card Scanning Center which wil respond to the contributor accordingly.—The <u>applicable</u> fields for this TOT are exactly the same as those listed for the FANC in Appendix D.

3.1.6.5 Federal Applicant CSS Submission (FUFC)

This transaction is similar to the FAUF in that the submission is from any branch of the U.S. military; in connection with an enlistment or consideration for Officers' Candidate School.–_This transaction may also be submitted from federal agencies in connection with (noncriminal justice) employment, security updates, or contract personnel.–_The response will be returned to the Card Scanning Center which will respond to the contributor accordingly.–_The <u>applicable</u> fields for this TOT are exactly the same as those listed for the FAUF in Appendix D.

3.1.6.6 Miscellaneous Applicant Civil CSS Submission (No Charge) (MAPC)

This transaction is similar to the MAP in that it is used for non-federal law enforcement and criminal justice employment (including state and local law enforcement) as well as gun permit applications from criminal justice agencies.—The response will be returned to the Card Scanning Center which will respond to the contributor accordingly.—The <u>applicable</u> fields for this TOT are exactly the same as those listed for the MAP in Appendix D.

3.1.6.7 Non-Federal Applicant CSS Submission (User Fee) (NFFC)

	4-		Formatted: Keep with next
le			
	+ -		Formatted: Don't keep with next, Don't keep lines together
vill			
ne			
			Formatted: Don't keep with next, Don't keep
his		l	lines together
ice)			
ırd			
t			
ing			
are	;		
		,1	Formatted: Font: Bold
		1	

IAFIS-DOC-01078-9.23 Draft

38

This transaction is similar to the NFUF in that it is used for noncriminal justice and licensing purposes under federal (e.g., National Child Protection Act of 1993), state, or local statutes which fall under the authority of Public Law 92-544, and are approved by the U.S. Attorney General.– They are also used by local and state agencies, federal and state banking institutions, and regulatory agencies (e.g., stock exchanges, bankers' associations, securities dealers, Nuclear Regulatory Commission, Securities and Exchange Commission, racing or gaming control boards).– The<u>irse were</u> intended <u>purpose is</u> to ascertain whether individuals who have applied for employment have any past criminal histories.– All billing is handled via the user fee billing system from IAFIS.– The response will be returned to the Card Scanning Center which will respond to the contributor accordingly.– The <u>applicable</u> fields for this TOT are exactly the same as those listed for the NFUF in Appendix D.

3.1.6.8 Non-Federal Applicant CSS Submission (User Fee – direct payment) (NFDP)

This transaction works the same way as the NFFC except that payment is included with the <u>h</u>Hard <u>c</u>Copy fingerprint card.—The response will be returned to the Card Scanning Center which will respond to the contributor accordingly.—The <u>applicable</u> fields for this TOT are exactly the same as those listed for the NFUF in Appendix D.

3.1.6.9 Criminal Fingerprint Processing Non-Urgent CSS Submission (CPNC) (Future Capability)

This transaction is similar to will work the same way as the CPNU in that if differs from urgent criminal transactions in response time.—The response will be returned to the Card Scanning Center which will respond to the contributor accordingly.—The applicable fields for this TOT are exactly the same as those listed for the CPNU in Appendix D.

Formatted: Font: Bold

IAFIS-DOC-01078-9.23 Draft

3.2 Verification Service

This service will provide user support of requests for specific biometric verification on an individual.–It allows a user to submit a request for verification on an individual by specifying a unique identifier.–This Verification Service results in the confirmation of an individual's Identity based on a one-to-one comparison. The following are the TOTs for Verification submissions:

ТОТ	TRANSACTION
FVR	Fingerprint Verification Request

The FBI's responses to electronic submissions will provide search results or indicate an error via the following TOTs:

ТОТ	RESPONSE TRANSACTION
SRE	Submission Results - Electronic
ERRT	Tenprint Transaction Error

3.2.1 Fingerprint Verification <u>RequestSubmission</u> (FVR)

These submissions will be used to verify the identity of a subject against a known UCN in the CJIS files.–Submissions will include a quoted UCN and may include from two to ten fingerprint images, either flat or rolled.–If the quoted UCN is not found, an error message (ERRT) will be returned.–If the UCN is found but not verified, a No Match Response will be returned in the SRE transaction.–If the submitted images are verified against the quoted UCN, a Match Response will be returned including a current identity history summaryIdentity History Summary, if requested, in the SRE transaction.

3.2.2 Fingerprint Verification Response (SRE)

This transaction is returned by the FBI in response to a Fingerprint Verification request.—The response will always contain the Match/No Match decision and will contain the electronic identity history summaryIdentity History Summary, if requested.—Table 3-3 describes which NAM, FBI number, and SID are returned in the SRE for the Fingerprint Verification request. For further information, please refer to the Identification Services section, Submission Results – Electronic (SRE) subsection.

Formatted: Font: Bold

IAFIS-DOC-01078-9.23 Draft

Table 3-3 Values of NAM, FBI and SID Returned in the SRE for FVR

	Type of Submission	Result	Value of Returned Field			Special Exceptions
			Name	FBI	SID	
	Fingerprint Verification Request	Match	Master NAM	Master FBI	Master SID	
l	Fingerprint Verification Request	No Match	NAM Submitted	None	Submitted SID	STD in RAP SHEET

3.2.3 Fingerprint Verification Error Response - ERRT (Future Capability)

These transactions are returned by the FBI to indicate a transaction error for a Fingerprint Verification request.—It includes a message field (MSG) indicating the type of error detected. Error responses are described in the Error Message Format Section.—Currently defined error messages are detailed in Appendix M.

Formatted: Left, Line spacing: single, Don't keep with next, Don't keep lines together, Tab stops: Not at 0.5" + 1" + 1.5" + 2" + 2.5" + 3" + 3.5" + 4" + 4.5" + 5" + 5.5" + 6" + 6.5" + 7" + 7.5" + 8" + 8.5" + 9" + 9.5" + 10" + 10.5" + 11" + 11.5"

Formatted: Don't keep with next, Don't keep lines together

Formatted: Indent: Left: 0", First line: 0", Widow/Orphan control, Don't keep with next, Don't keep lines together, Tab stops: Not at -0.75" + -0.5" + 1" + 2" + 2.5" + 3" + 3.5"+ 4" + 4.5" + 5" + 5.5" + 6" + 6.5" + 7"+ 7.5" + 8" + 8.5"

Formatted: Indent: Left: 0", Don't keep with next

Formatted: Font: Bold

IAFIS-DOC-01078-9.23 Draft

3.3 Information Service

This service will provide user support of requests for specific biometric or biographic information on an individual.—It allows a user to submit a request for information on an individual by specifying a unique identifier.—Appendix E provides a summary of the Information Service transactions with the Type-2 fields that are optional and mandatory. Appendix C contains the detailed information for each of the Type-2 fields.

3.3.1 Biometric Image Retrieval Submission

The Biometric Image Retrieval Submission includes transactions for requesting images on file at the FBI.–_To initiate a request for image(s) from the FBI's database, the sending agency electronically transmits the unique record identifier of the subject (i.e., FBI number or other identifier, such as UCN).–<u>Images that reside in the FBI's Unsolved Latent File may also be</u> requested by providing the AFIS Segment Control Number (SCNA) of the latent record. In the future, tThe Unsolved Latent File (ULF) record will also have a unique record identifier known as the UCN.–<u>Therefore, to retrieve ULF images, the contributor will provide that UCN in the FBI Number field (2.014) to retrieve the submission may contain the SCNA, if that is the only identifier the contributor has knowledge of, or the UCN for the ULF record. This request will be routed to the FBI, processed, and returned to the requester through the CJIS WAN.–If the requester is a local agency, the request and response will be routed via the CJIS WAN through the state law enforcement network or the Internet.–There will be no manual intervention on the part of the FBI.</u>

Requests for a set of images will be submitted to the FBI under the TOT field of IRQ (denoting Image Request) in the Type-1 Record.—The FBI's response will contain a TOT of IRR (denoting Image Request Response) in the Type-1 Record.—The processing flow for image requests is illustrated in Figure 8, Biometric Image Retrieval Submission.

Formatted: Font: Bold

IAFIS-DOC-01078-9.23 Draft

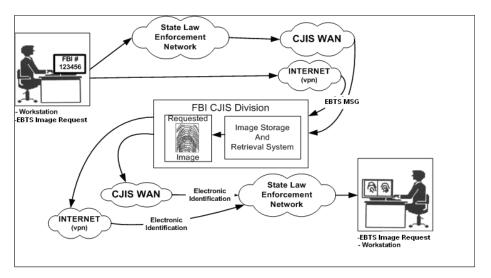


Figure 8 Biometric Image Retrieval Submission

As an IRQ could request images for multiple individuals by including a list of identifiers, the FBI will respond with a Fingerprint Image Summary Response listing all requested FBI numbers or UCNs and their response status after completing the individual retrievals and responses.—The FBI's response will contain a TOT of ISR in the Type-1 Record.

The following TOTs are applicable for requests for fingerprint images:

	TOT IRQ	TRANSACTION Image Request			Formatted Table
The FBI's response t	o requests for	images is as follows:			
	TOT IRR ISR ERRI	RESPONSE TRANSACTIO Image Request Response Image Summary Response Image Transaction Error	DN		
transaction for reque delete photo setsT	sting criminal he file from w		e at the FBI and a transaction to ested is indicated by providing	j	Formatted: Font: Bold
IAFIS-DOC-01078-	9. <u>2<mark>3 Draft</mark></u>	43	July 8Sep. 12<mark>May 1327</mark>, 201 1	1_/	

To initiate a request for a photo set from the FBI's database, the sending agency electronically transmits the UCN (which can be an FBI number or other unique record identifier) and optionally a DOA (for criminal records) of the subject.—(Note: In the future, it is anticipated that Date Photo Taken may be used to request civil photos associated with a specific event.)—This request will be routed by way of the CJIS WAN to the FBI, processed, and returned to the requester via the same path.—If the requester is a local agency, the request and response will be routed via the CJIS WAN through the state law enforcement network.—There will be no manual intervention on the part of the FBI.

Requests for a photo set will be submitted to the FBI under the TOT field of CPR (denoting Criminal or Civil Subject Photo Request) in the Type-1 Record.—The FBI's response will contain a TOT of PRR (denoting Photo Request Response) in the Type-1 Record.—In the future, photo retrievals will be also included under the IRQ transaction.

The following TOTs are applicable for request for Criminal or Civil Subject Photo Images:

ТОТ	TRANSACTION
CPR	Subject Photo Request

The FBI's response to requests for Criminal Subject Photo set images are as follows:

TOT RESPONSE TRANSACTION

PRR Photo Request Response

3.3.1.1 Biometric Image/Feature Retrieval Submission (IRQ)

This transaction enables users to retrieve images from the FBI databases so a comparison can be made by the requester at user facilities or to populate the requestor's database.—<u>The requester</u> identifies the subject(s) by UCN/FNU/SCNA whose fingerprint images are being requested. The requester may also include additional parameters to request more specific images (e.g., BSI) of the subject(s) whose biometric images are being requested. The requester identifies the FBI number(s) (for criminal records) of the subject(s) whose fingerprint images are being requested. In the future, <u>T</u>the requester will be able to<u>may</u> identifier.<u>BSI</u> for a specific biometric set) of the subject(s) whose biometric images are being requested.— Up to 1,000 subjects' records may be requested per transaction.—Specific fingerprint, <u>palmprint</u>, supplemental fingerprints and <u>palmprints</u>, photos, and iris images) that are associated with that record may also be requested.—The transaction will be processed, and requester-selected images on file at the FBI will be transmitted in the response.—Each subject record identifier number in the request and each set of biometrics being returned for the subject

Formatted: Font: Bold

IAFIS-DOC-01078-9.23 Draft

44

will be addressed in a separate Image Request Response (IRR).—If the request contains any errors, an Image Error Response (ERRI) will be returned, including the reason for the return in a message field (MSG).—Errors associated with individual record identifier numbers, such as an image set not being on file, will be reported in the Fingerprint Image Summary Response (ISR). The remaining valid subject identifier numbers will result in individual IRR responses.

NGI expands this capability to also allow for the retrieval of:

1. Tenprint Fingerprint identity composite (legacy behavior) or specific biometric image sets

- Fingerprint image sets along with associated feature sets for identities and specific biometric image sets in the FRIF
- 3. Palmprint image sets along with associated feature sets for identities and specific biometric image sets
- 4. Supplemental Print image sets along with associated feature sets for identities and specific biometric image sets
- 5. Latent Print image sets along with associated feature sets for latent records and specific biometric image sets

In the future, for an IRQ, t<u>T</u>he submitter of the transaction may indicate the desire for CJIS to return the Type-9 features records associated with the returned images. Also, the palmprint and supplemental fingerprint and palmprint Type-9 features will be supported for return with their associated images.—The Type-9 features records may be used for comparison purposes by overlaying the features on the image records.—For IRQ transactions requesting multiple sets of images, the request to return features records must apply equally to all identified sets of images. Otherwise, individual IRQ transactions must be submitted.

In the future, nNew fields have been added to thewill be needed for IRQ into support of the identity (or subject) events as well as the new friction ridge types.—In order to support multiple biometric sets and multiple modalities (image types) for an identity, a new field, the Biometric Image Description (BID). field has been created. If the new BID (2.2028) field is populated, then the UCN (2.014) and FNR (2.057) fields in the main body arewill be ignored; therefore, UCN and FNR are modified from mandatory to optional. The BID field is a set type where its subfields define each image requested.— The Image Type (IMT) field canwill be used to specify which types of biometric sets are requested, the Request Features Record (RFR) field canwill be used to identify the specific biometric set being requested, and the Print Position Descriptors (PPD) field canwill be used to accompany the FNR field to specify which Supplemental Fingerprint and Palmprint images are being requested. If the <u>BSIbiometric set identifier</u> field is not present, the representative biometric set for fingerprints will be a composite fingerprint set of images, while the

Formatted: NGI_Body Text, Numbered + Level: 1 + Numbering Style: 1, 2, 3, ... + Start at: 1 + Alignment: Left + Aligned at: 0" + Tab after: 0.25" + Indent at: 0.25"

Formatted: Font: Bold

IAFIS-DOC-01078-9.23 Draft

representative set of palmprints or supplemental fingerprint and palmprint will be the latest set <u>enrolledof each.</u> See the table below for combinations of fields and images that will be returned. <u>The SCNA field is only for the legacy SCNA identifier, and therefore both the UCN and SCNA</u> <u>should not be populated. If both UCN (new NGI identifier) and SCNA (old legacy identifier) are</u> <u>populated they must index the same Unsolved Latent record.</u> When multiple instances of the IMT field are present and the <u>BSI</u>biometric set identifier is included for one biometric set for an event, the other biometric sets specified in the IMT field are retrieved for the same event. The FNR field will also be expanded to allow palmprint position codes (See Appendix P).

IMT	BSI	<u>FNR</u>	Images returned
Present	<u>Present</u>	<u>Present</u>	
<u>X</u>			Representative set for image type specified
<u>X</u>	<u>X</u>		Specific image set specified in the BSI of that image type specified
X		<u>X</u>	The friction ridge position image of the representative set for the image type specified
	X	<u>X</u>	The finger position image of the specific image set specified in the BSI
<u>X</u>	<u>X</u>	<u>X</u>	The finger position image of the specific image set specified in the BSI of that image type specified

3.3.1.2 Subject Photo Request (CPR)

This TOT enables users to retrieve a photo set from the FBI repository.—Each set of photos comprises photos of a subject posed from different views and/or Scars/Marks/Tattoos.—Each photo set for an identity record (identified by an FBI number or UCN) is linked to the subject by the date of arrest (DOA).—In the future, photo sets will be linked to the UCN and will be stored by the date photographed.—The most recent frontal photo will be returned in the request as a default.—The transaction will be processed, and the requester-selected photo set on file at the FBI will be transmitted in the response.—If the request contains any errors, the response code (REC) will be set to "N."—A Photo Request Response (PRR) will be returned, including the reason for the rejection in a response explanation field (EXP).

3.3.1.3 External System Photo Image Retrieval and Response (Future Capability)

In the future, when an Authorized Contributor submits a Photo Image Retrieval Request to request photo images for specific Identities and events from an external system, the FBI will use

IAFIS-DOC-01078-9.2<u>3 Draft</u>

July 8Sep. 12May 1327, 2011

1.	Formatted: Centered, Space Before: 0 pt
',	Formatted Table
Ņ	Formatted: Space Before: 0 pt
ļ	Formatted: Centered, Space Before: 0 pt
	Formatted: Indent: Left: 0", First line: 0", Space Before: 0 pt, Widow/Orphan control, Tab stops: Not at $-0.75" + -0.5" + 1" + 2" +$ 2.5" + 3" + 3.5" + 4" + 4.5" + 5" + 5.5" + 6" + 6.5" + 7" + 7.5" + 8" + 8.5"
-	Formatted: Indent: Left: 0", First line: 0", Space Before: 0 pt, Widow/Orphan control, Tab stops: Not at $-0.75" + -0.5" + 1" + 2" +$ 2.5" + 3" + 3.5" + 4" + 4.5" + 5" + 5.5" + 6" + 6.5" + 7" + 7.5" + 8" + 8.5"
	Formatted: Centered, Space Before: 0 pt
	Formatted: Centered, Indent: Left: 0", First line: 0", Space Before: 0 pt, Widow/Orphan control, Tab stops: Not at $-0.75" + -0.5" + 1"$ + 2" + 2.5" + 3" + 3.5" + 4" + 4.5" + 5" + 5.5" + 6" + 6.5" + 7" + 7.5" + 8" + 8.5"
1	Formatted: Centered, Space Before: 0 pt
1	Formatted: Centered, Space Before: 0 pt
	Formatted: Centered, Indent: Left: 0", First
1 2 2	line: 0", Space Before: 0 pt, Widow/Orphan control, Tab stops: Not at -0.75" + 0.5" + 1" + 2" + 2.5" + 3" + 3.5" + 4" + 4.5" + 5" + 5.5" + 6" + 6.5" + 7" + 7.5" + 8" + 8.5"
n N	control, Tab stops: Not at -0.75" + -0.5" + 1" + 2" + 2.5" + 3" + 3.5" + 4" + 4.5" + 5" + 5.5" + 6" + 6.5" + 7" + 7.5" + 8" +
	control, Tab stops: Not at $-0.75" + -0.5" + 1"$ + 2" + 2.5" + 3" + 3.5" + 4" + 4.5" + 5" + 5.5" + 6" + 6.5" + 7" + 7.5" + 8" + 8.5"
	control, Tab stops: Not at $-0.75" + -0.5" + 1"$ + 2" + 2.5" + 3" + 3.5" + 4" + 4.5" + 5" + 5.5" + 6" + 6.5" + 7" + 7.5" + 8" + 8.5" Formatted: Centered, Space Before: 0 pt Formatted: Centered, Indent: Left: 0", First line: 0", Space Before: 0 pt, Widow/Orphan control, Tab stops: Not at $-0.75" + -0.5" + 1"$ + 2" + 2.5" + 3" + 3.5" + 4" + 4.5" + 5" + 5.5" + 6" + 6.5" + 7" + 7.5" + 8" +
	control, Tab stops: Not at $-0.75" + -0.5" + 1"$ + 2" + 2.5" + 3" + 3.5" + 4" + 4.5" + 5" + 5.5" + 6" + 6.5" + 7" + 7.5" + 8" + 8.5" Formatted: Centered, Space Before: 0 pt Formatted: Centered, Indent: Left: 0", First line: 0", Space Before: 0 pt, Widow/Orphan control, Tab stops: Not at $-0.75" + -0.5" + 1"$ + 2" + 2.5" + 3" + 3.5" + 4" + 4.5" + 5" + 5.5" + 6" + 6.5" + 7" + 7.5" + 8" + 8.5"
	control, Tab stops: Not at $-0.75" + -0.5" + 1"$ + 2" + 2.5" + 3" + 3.5" + 4" + 4.5" + 5" + 5.5" + 6" + 6.5" + 7" + 7.5" + 8" + 8.5" Formatted: Centered, Space Before: 0 pt Formatted: Centered, Indent: Left: 0", First line: 0", Space Before: 0 pt, Widow/Orphan control, Tab stops: Not at $-0.75" + -0.5" + 1"$ + 2" + 2.5" + 3" + 3.5" + 4" + 4.5" + 5" + 5.5" + 6" + 6.5" + 7" + 7.5" + 8" + 8.5" Formatted: Centered, Space Before: 0 pt Formatted: Centered, Indent: Left: 0", First line: 0", Space Before: 0 pt, Widow/Orphan control, Tab stops: Not at $-0.75" + 0.5" + 1"$ + 2" + 2.5" + 3" + 3.5" + 4" + 4.5" + 5" + 5.5" + 6" + 6.5" + 7" + 7.5" + 8" +

Formatted: Font: Bold

the External System Photo Image Retrieval Request to obtain those photos.—The external system will respond to the FBI with the External System Photo Image Request Response.

3.3.1.4 Image Request Response (IRR)

This transaction is returned by the FBI to provide requested images on file at the FBI to the requester.—Each <u>image identifiedsubject record identifier number</u> in the <u>IRQ</u> request <u>having</u> <u>images available will</u> causes a separate <u>IRR</u> responses_.—The response will include the subject record identifier number (<u>UCN</u>) and the requested <u>image set in the format they were enrolled</u>: Type—4, or Type-14 fingerprint images, or <u>Type-15</u> palmprints images.—The specified fingerprint, <u>palmprint</u>, and/or supplemental fingerprint and palmprint images will be transmitted in the response.

In the future, t<u>T</u>he IRR response will support the return of one fingerprint, palmprint, or supplemental fingerprint and palmprint image set along with the associated biometric feature set, if requested.—<u>The new Biometric Image Available (BIA) field is added to reflect the biometric image types available for the Identity. This field will only be populated with the information contained in the BID field of the IRQIRQ contains the BID field.— The FBI Number field will return the NGI UCN that may contain either the criminal FBI number (FNU)_x or the Civil Record Number (CRN), or Legacy Unsolved Latent number (SCNA) of the returned record. When a composite set is returned, no Biometric Set Identifier is returned in the message.</u>

3.3.1.5 Image Summary Response-(ISR)

This transaction is returned by the FBI to summarize the results of the image request processing. This transaction contains the listing of each subject record identifier number returned.—It is suggested that the submitting agency do a comparison between their original image request and this image summary response to determine which images were not returned due to invalid FBI number or image not on file.

In the future, nNew fields will be <u>usedneeded</u> to inform the user of all the identity'sies biometric sets that were returned <u>when the IRQ contained the BID field</u>.—New fields added to the message are the Image Type (IMT) to specify the type of biometric set returned and <u>Bbiometric Set</u> <u>Lidentifier (BSI)</u> to specify the exact biometric set returned if the set is not a composite set. The FNU, SID, IMT, and BSI fields are all ordered such that each occurrence of the field is partnered with the same ordered element of the other three fields. As each of the maximum 1000 identities or biometric sets requested in an IRQ message can return sets of Fingerprints, Palmprints, and Supplemental Prints, the maximum occurrences of these fields is 3000.

3.3.1.6 Photo Request Response (PRR) and Photo Delete Response (PDR)

Each photo request will receive a photo request response (PRR).—The PDR TOT is the response for an image delete request.—The two responses are handled in the same way.—The transaction is

Formatted: Font: Bold

IAFIS-DOC-01078-9.23 Draft

47

<u>July 8Sep. 12May 1327,</u> 2011

--- Formatted: Keep with next

Formatted: Space After: 0 pt, Keep with next

Formatted: Space After: 0 pt

Formatted: Keep with next

returned by the FBI to indicate the condition of each request.—There are two fields in this Type-2 record <u>willthat</u> give the <u>resultcondition</u> of the request.—If the request contains any errors that cannot be parsed, CJIS will return an FBI=0000000; CRI=XXXXXXXX; REC="N"; and a Response Explanation field, EXP= the translated message code of the first detected error.

3.3.1.7 Image/Information Transaction Error (ERRI)

This transaction is returned by the FBI to indicate a transaction error.—It includes a message field (MSG) indicating the type of error detected.—Error responses are described in the Error Message Format Section.

3.3.2 Biometric Audit Trail Retrieval Submissions (Future Capability<u>NGI</u> Increment 3)

These future transactions will enable users to retrieve audit trail information for their images stored in the CJIS database.—_This information will consist of which agency(ies) have received the specified image(s), when the image(s) were transmittedreceived, and for what reason.—_The requester provides the subject identifier (e.g., UCN-and/or biometric set identifier) and the biometric identifier (BSI) for the image set for which they wish the audit trail information to be returned.—_If the biometric set identifier is not included, then the UCN is mandatory, and all the latest-biometric sets owned by the submitter will be is used.—_The transaction will be processed and the requested audit trail will be returned if the originator of the request is the owner of the image for which the audit trail is being retrieved. The owner is defined as the CRI who enrolled the biometric or the State Bureau for the CRI.—_If the request contains any errors, an error response will be returned including the reason for the return in the message field (MSG).—Errors associated with a record identifier number, such as an image set not being on file, will be reported in the summary-error response.

3.3.2.1 Biometric Audit Trail Retrieval <u>Query</u> Request <u>(BATQ)</u> (Future CapabilityNGI Increment 3)

For each request, the submitter of the transaction shall specify which subject image audit trail that CJIS will return. The response to this request will return only the audit trail for the images owned by the submitter of the request. For tThe first phrase of implementation of this These transactions may will include Fingerprint Audit Trail Retrieval Request, Palmprint Audit Trail Retrieval Request, and Unsolved L4atent Audit Trail, Photo Audit Trail-Retrieval Request, and Iris Audit Trail, Photo Audit Trail-Retrieval Request, and Iris Audit Trail Retrieval Requests.—Each transaction can retrieve either a specific biometric sets for an Identity or latent record.only request one image type audit trail for the specified subjects.—If different types of image audit trails are needed, then separate requests will need to be submitted. If the requestors only has ye only a legacy SCNA

IAFIS-DOC-01078-9.23 Draft

July 8Sep. 12May 1327, 2011

Formatted: Keep with next

Formatted: Don't keep with next, Don't keep lines together

Formatted: Font: Bold

identifier for an Unsolved Latent record, they will need to use the Image Request Query (IRQ) to get the NGI UCN/BSI for the record. Then they can use the BATQ to receive dissemination information for the latent record. The response to this request will be Audit Trail Retrieval Response.

The main inputs are the UCN to specify the Identity or latent record, BSI to specify a specific biometric set, and IMT to specify the image types (see Section B.1.2 for IMT expansion for NGI). Only a record owner (contributor) is allowed to request an audit trail, so a transaction error is returned if anyone other than the owner tries to request it.— When BSI is provided, IMT is ignored. When IMT is provided without BSI, audit details are returned for all of the biometric sets of type IMT that are owned by the requestor for the specified at Identity or latent record (UCN). When BSI and IMT are not provided, the audit trail details returned will consist of all biometric sets owned by the requestor for the specified Identity or latent record.

3.3.2.2 Audit Trail Retrieval Response <u>(BATR)</u> (Future Capability<u>NGI</u> Increment 3)

This transaction is returned by the FBI to provide the requested audit trail record to the requester +for the image, for which the requestor is the owner, on file at the FBI. <u>This message contains</u> details of when and how the biometric sets specified in a BATQ have been disseminated. If images from the requested biometric set have not been disseminated, a successful BATR is returned, but it will not have any instances of audit trail data. If the requestor does not own any of the images based on the BATQ request criteria, this will result in a transaction error condition (ERRA4), including the reason for the error in the MSG field. Also, if the BSI or IMT is not associated with the UCN, an ERRI would be the response.

Thise response will include the subject or latent biometric record identifier and the audit trail record for that image. The audit trail record field will be __new and is a set of repeating subfields for the ORI that received the image, DAT (date disseminated), and TOT which disseminated the image. A new Audit Trail Record (ATR) field is added to support a repeating set containing the ORI of the originator, date of dissemination, TOT used to acquire the image, the BSI of the image, the image type, and finger positions (when the complete set is not returned) for each requested image. If the max occurrences, 100, - of the ATR is reached (100), the MSG field will be populated informing user that latest 100 records are returned this has occurred.

3.3.2.3 Audit Trail Transaction Error (ERRI) (Future CapabilityNGI Increment 3)

This transaction is returned by the FBI to indicate a transaction error.—It includes a message field (MSG) indicating the type of error detected.—Error responses are described in the Error Message Format Section.

Formatted: Line spacing: At least 0.05 pt, Keep with next, Keep lines together, Tab stops: -0.75", Left + -0.5", Left + 0", Left + 0.5", Left + 1", Left + 1.5", Left + 2", Left + 2.5", Left + 3", Left + 3.5", Left + 4", Left + 4.5", Left + 5", Left + 5.5", Left + 6", Left + 6.5", Left + 7", Left + 7.5", Left + 8", Left

Formatted: Don't keep lines together

Formatted: NGI_Body Text, Line spacing: single, Don't keep lines together, Tab stops: Not at $-0.75^{\circ} + 0.5^{\circ} + 0.5^{\circ} + 0.5^{\circ} + 1^{\circ} + 1.5^{\circ} + 2^{\circ} + 2.5^{\circ} + 3^{\circ} + 3.5^{\circ} + 4^{\circ} + 4.5^{\circ} + 5^{\circ} + 5.5^{\circ} + 6^{\circ} + 6.5^{\circ} + 7^{\circ} + 7.5^{\circ} + 8^{\circ}$

Formatted: Font: Bold

IAFIS-DOC-01078-9.23 Draft

49

3.3.3 Rap Back Information Retrieval Submissions (Future Capability)

These future transactions will provide the subscriber of the Rap Back Service the ability to retrieve their subscription status along with the designated recipients of the Rap Back Notifications for those enrolled in the Rap Back Service. There will also be an opportunity for the subscriber to retrieve Identity History Summaries for those enrolled in the Rap Back Service.

3.3.3.1 Rap Back Subscription List (Future Capability)

This transaction will provide the Rap Back Subscriber the ability to retrieve their Subscription List indicating their subscription status and list of designated recipients.

3.3.3.2 Rap Back Identity History Summary Request (Future Capability)

This transaction will provide the owner of the Rap Back enrollment the ability to request an Identity History Summary for the individual enrolled in the Rap Back Service after receipt of a Rap Back Activity Notification.

Formatted: Font: Bold

IAFIS-DOC-01078-9.23 Draft

3.4 Investigation Service

To conduct an investigation search of the FBI's database, the sending agency will electronically transmit images and descriptive information as required by the AFIS/FBI (i.e., the AMP, when needed) or user-extracted characteristics.-Biometric characteristics include classification, features, and any other derived data required by AFIS/FBI.-If the originator is a local law enforcement agency, the request will go through their State Identification Bureau or an approved channeling agency.-The subsequent submission will be searched automatically with no additional manual editing or processing.-If candidates are identified, no identification decision is made by the FBI.-Instead, up to 205 candidates' UCNs are returned to the transmitting agency along with fingerprint images from the highest scoring candidate.-Appendix E provides a summary of the Investigation Service transactions with the Type-2 fields that are optional and mandatory.-Appendix C contains the detailed information for each of the Type-2 fields.

3.4.1 Tenprint Fingerprint Investigation Submissions

The tenprint investigation process differs from electronic tenprint identification submission processing in that there is no manual intervention on the part of the FBI.—_The user can request specific finger images, up to all 14 fingerprint images, to be returned with the response via the Fingerprint Number(s) Requested (FNR) field.—_The sender must designate the TOT in the Type-1 record to specify the type of search request.

The following list of TOTs is applicable to tenprint searches transmitted to the FBI:

ACTION
Fingerprint Image Searches
Fingerprint Features Searches
Rap Sheet Searches

A hierarchical approach to tenprint searches must be adhered to (i.e., for TPIS and TPFS). Submissions by local agencies must be processed by the local AFIS (if available) and electronically transmitted to a state AFIS (if available) before being submitted to the FBI.—If an identification decision is made at any of the previous levels, the <u>Hidentification</u> response will be transmitted to the originating agency and there will be no further processing of the request at a higher level.

The processing flow for tenprint submissions (TPIS/TPFS) is shown in Figure 9, "Investigation Fingerprint Submissions."

All electronic transactions between the FBI and the originating state agency will be routed via the CJIS WAN.–State and local agencies must handle the continuance of these transactions

Formatted: Font: Bold

IAFIS-DOC-01078-9.23 Draft

51

July 8Sep. 12May 1327, 2011

Formatted: Indent: Hanging: 1.5"

among themselves through the state network.—For OFOs, tribal, or international agencies, routing of search and response will be via their connection to the CJIS WAN.

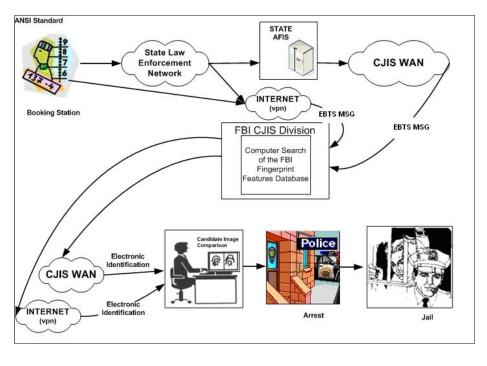


Figure 9 Investigation Fingerprint Submissions

The following are the potential responses to tenprint fingerprint submissions:

ТОТ	RESPONSE TRANSACTION
SRT	Search Result - Tenprint
ERRT	Tenprint Transaction Error
TPRR	Tenprint Rap Sheet Response

The Search Result Tenprint (SRT) response will include a candidate list and the fingerprint images of the highest scoring candidate who potentially matches the submitted fingerprints. Retrieval of the additional images is accomplished through separate image retrieval requests. The Tenprint Rap Sheet Response (TPRR) will contain <u>a list of</u> candidates and their identity history in the Electronic Rap Sheet (ERS) field, but no fingerprint images.

Formatted: Font: Bold

IAFIS-DOC-01078-9.2<u>3 Draft</u>

52

3.4.1.1 Tenprint Fingerprint Image Search (TPIS)

The Tenprint Fingerprint Image Search contains tenprint fingerprint images along with any required fingerprint classification information and descriptors by the originator.—The Pattern Level Classification (PAT) field is to be included for every amputated or unprintable finger. The fingerprint characteristics will be automatically extracted from the image submitted.—There will be no manual editing of fingerprint characteristics.—The search process of the criminal fingerprint files is conducted and the results transmitted to the originator.—The response consists of the match report including the identification of matching candidates and the corresponding fingerprint images of the candidate with the highest score.—Images for the remaining candidates may be retrieved through separate image retrieval requests.

3.4.1.2 Tenprint Fingerprint Features Search (TPFS)

The Tenprint Fingerprint Features Search contains fingerprint characteristics, including classifications, which are extracted and transmitted by the originator along with search criteria. The search process uses this information to generate the candidate list.—The response is similar to those for TPIS transactions.—It should be noted that the fingerprint characteristics referred to here are the native-mode fingerprint characteristics of the FBI's AFIS; i.e., the fingerprint characteristics' data transmitted will be in a format used or accepted by AFIS/FBI.—The originating agency must have the capability to extract and encode fingerprint characteristics data in the FBI native mode in order to use this TOT.

3.4.1.3 Tenprint Rap Sheet Search (TPRS) and Responses (TPRR)

The Tenprint Rap Sheet Search contains tenprint fingerprint images along with any required fingerprint classification information and descriptors.—The PAT field is to be included for every amputated or unprintable finger.—The fingerprint characteristics will be automatically extracted from the images at the FBI with no human intervention.—There will be no manual editing of fingerprint characteristics.—The search process of the criminal fingerprint files is conducted and the results transmitted to the originator.—The Tenprint Rap Sheet Response consists of identity histories for up to the top twenty candidates.— Images are not returned as part of this process.

Note:-_TPRS is a limited-use TOT that requires coordination with FBI prior to use.

Formatted: Font: Bold

IAFIS-DOC-01078-9.23 Draft

3.4.1.4 Search Results — Tenprint (SRT)

This transaction is returned by the FBI in response to a TPIS or TPFS request.—It includes a candidate list composed of the names and UCNs of up to 25 subjects selected by AFIS/FBI as determined to be potential matches to the fingerprint images or features that were submitted. The fingerprint images of the first candidate on the candidate list will also be included.—The fingerprint images in the response may be specified by finger position in the search request.

3.4.1.5 Tenprint Transaction Error (ERRT)

This transaction is returned by the FBI to indicate a transaction error.—It includes a message field (MSG) indicating the type of error detected.—Error responses are described in the Error Message Format Section.

3.4.2 Latent Print Investigation Submissions

Introduction

The NGI Latent Friction Ridge (LFR) system replaces the IAFIS latent search capability.– The LFR system offers drastically increased accuracy through the use of latest generation matching algorithms coupled with an event-based (vice composite) friction ridge repository.– Further, the LFR expands the friction ridge repository and latent searching beyond fingerprints into palm and supplemental (joint and tip) prints.

A CJIS user may transmit one or more latent print images and/or corresponding features sets, assumed to be from the same subject, to be searched against the various FBI friction ridge repositories.— This latent print search request will originate from the agency having legal jurisdiction of the case (federal, state, local or international).— The evidence will be processed and the desired latent friction ridge impressions will be electronically captured.— To conduct a search with the captured latent prints, the originating agency will electronically transmit the latent print images within a Latent Friction Ridge Image Search (LFIS) or the latent print features and preferably optionally the latent print images within a Latent Friction Ridge Features Search (LFFS) transaction. The image in an LFIS/LFFS transaction should be known to be upright (tip up \pm 15°), with no obscuring background or multiple impressions in the image.— By default, these images and/or features will be stored in the Unsolved Latent File (ULF).— The user may override this behavior by setting the ULF flag to no.

Latent Print Investigation Submissions sent to the FBI will originate from the agency having legal jurisdiction of a case. These may be federal, state, or local agencies. These submissions, as differentiated from latent fingerprint identification searches in the Identification Service Section, are strictly for the purpose of submitting crime scene information to the FBI for processing in support of law enforcement investigations. The crime scene evidence will be processed and the

Formatted: Font: Bold

IAFIS-DOC-01078-9.23 Draft

54

desired latent prints will be electronically captured. The term "latent prints" includes fingerprints, palmprints, and supplemental fingerprints and palmprints. Investigation of latent cases may also generate tenprints used for comparison purposes (e.g., suspect, victim, or other personnel with authorized access to the crime scene). The sender must designate the TOT in the Type 1 record to specify which process is to be followed. The following TOTs are applicable to latent print investigation submissions to the FBI:

TOT	TRANSACTION
CFS	Comparison Fingerprint Image(s) Submission
ELR	Evaluation Latent Fingerprint Submission Request

The following are the responses to electronic latent submissions:

TOT	DESPONSE TRANSACTION
TOT	

NAR	Notification of Action Response
	Houneauon of Action Response

ERRL Latent Transaction Error

The processing flow for electronic latent transactions is illustrated in Figure 10, "Latent Print Investigation Submissions."

All AFIS searches must adhere to a hierarchical approach.– Transactions generated by local agencies must be processed by the local AFIS (if available) and electronically transmitted to the state AFIS (if available) before submitting a search to the FBI.– If an identification decision is made as a result of processing at any of the previous levels, there will be no further processing of the request at a higher level.– All electronic transactions between the FBI and the originating agency will be routed via the CJIS WAN or other approved electronic communication medium.

The response to a valid latent search transaction will contain a TOT of "SRL" (denoting "Search Results - Latent") in the Type-1 Record.— It will also include the UCN of up to the number of candidates requested (NCR) and the corresponding friction ridge images of up to the Number of Images Requested (NIR) of the candidate(s) that potentially matched the latent print.— If the latent search included more than one latent print (a multi-latent search), a single mergedseparate candidate lists will be returned for each latent searched, as well as a fused candidate list that combines the results of each individual latent search.

In the initial rollout of NGI Investigative Services, Latent Friction Ridge investigative search TOTs will have the NDR field added and will accept values specified in EBTS for Criminal Master File, Civil File, Unsolved Latent File, and FBI Special Population Cognizant (SPC) Files (if the requesting ORI is allowed to search the requested SPC file).– The default behavior when this field is not present is to only search the criminal repository. For a given latent investigative search, NGI will not search both known (FRIF) and unknown (ULF) repositories. If the NDR field contains both repository designations, only the known repository(ies) will be searched, and this scenario will be reported in the SRL (see MSG field of SRL). Additionally, the user will be

IAFIS-DOC-01078-9.23 Draft

July 8Sep. 12 May 1327, 2011

Formatted: Space After: 0 pt

Formatted: Font: Bold

able to optionally select, in investigative searches, whether features and matched minutiae for each candidate print are returned in the Latent Friction Ridge search result response. The extended feature set and matched minutiae will reside in the EFS section of the Type-9 record for the candidate(s), as defined in the ANSI/NIST-ITL 1-2011 standard.– Several changes to the investigative TOTs within EBTS for NGI will require system programming updates to take advantage of these new capabilities. CJIS will continue to be backward compatible along with providing new fields to successfully utilize the new NGICJIS investigative services, as not all changes to these TOTs could be made with complete backward compatibility (e.g. SRL).– Please reference the EBTS change history and the associated updates to ensure your system is <u>compatible</u>.

In future releases beyond the initial rollout of NGI Investigative Services, latent investigative searches will have the capability to request a simultaneous search of other external systems, such as Canada's Real-Time ID System or DHS IDENT. Submitters will enter the appropriate values for the desired destination in the Name of Designated Repository (2.098 NDR) field in the Type-2 record.

Formatted: Font: Bold

IAFIS-DOC-01078-9.23 Draft

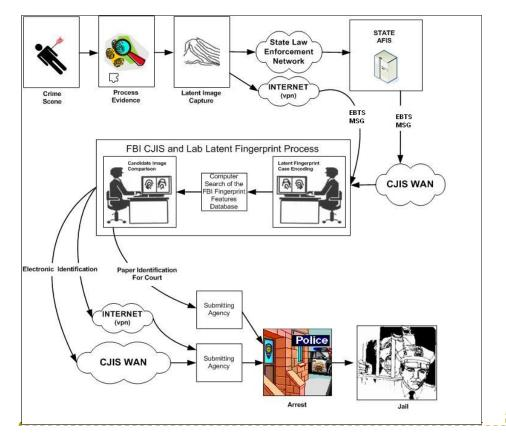


Figure 10 Latent Print Investigation Submissions

Formatted: No underline, Font color: Auto, Not Superscript/ Subscript

If there is an error in the submittal, an ERRL response will be returned. Search results will be returned as email attachments to the address derived from the search email using SMTP processing. The return address must be on the CJIS WAN or the LEO VPN.

Search Filtering & File Penetration

The biographic and/or biometric descriptor data contained in the Type-2 record(s) of the LFFS/LFIS search transaction isare—used to reduce the search penetration of the desired repositories.—If two Ttype-2 records are included in the search transaction, the Ttype-2 with the ULF flag = "Y"es is used for deposit of the latent into the ULF, while the Ttype-2 with ULF =

Formatted: Font: Bold

IAFIS-DOC-01078-9.23 Draft

"N" e sets the search filtering criteria to limit file penetration. – When there are two Type-2 records and the ULF flag in both are "Y" or not included, the first Type-2 will be used for searching and the second one will be used for the deposit of the latent into the ULF.- Limiting file penetration by filtering searches based on known information increases search accuracy and improves search response time.- Investigative services users are encouraged to limit searches of the civil and/or criminal file to no more than 50% of the population of the file(s) being searched. NGI will support the biometric filter criteria. friction ridge position code and pattern classification, and will also support the biographic filter criteria date of birth (only the year of birth is used), race, gender, place of birth, and place of arrest (CRIGEO 2.044). by selecting biometric (e.g. pattern class, finger position, etc.) or biographic (e.g. gender, race, etc.) filters to be applied to their search. A Latent Penetration Query (LPNQ) may be sent to determine the percentage of repository penetration prior to initiation of a search.- The results will be returned in a Latent Penetration Response (LPNR).- The response will include the percentage of the repository penetration determined from the submitted parameters in the Status/Error Message (MSG) fields of the Type-2 record. - Detection of errors will cause a Latent Transaction Error (ERRL) response.

The FGP field may contain one or more of the possible finger or palm positions that may match the latent image.— The decimalinteger code number corresponding to the known or most probable finger position will be taken from the ANSI-NIST ITL Standard Finger Position Table or Palmprint Position Table and entered as a one- or two-character ASCII subfield.— (See Appendix P for acceptable values.)— Additional finger and/or palm positions may be referenced by entering the alternate position codes as subfields separated by the "RS" separator character. The code "0" for "Unknown Finger" shall be used to reference every finger position from one through ten.— The code "20" for "Unknown Palm" shall be used to reference every listed palmprint position.— The Type-2 PPD field is used when FGP is set to 19 to filter which part(s) of a supplemental print(s) should be searched. The code "18" for "Unknown Friction Ridge" shall be used to reference every listed friction ridge position and will be used as the default when FGP is omitted or blank.

When submitting a single latent image, the submitter may use the PAT (2.034) and FGP (2.074) fields as follows to indicate that the position is unknown while allowing speculation on the finger position:- (1) set the Finger Number subfield of FGP to "00" to indicate UNKNOWN while supplying the Pattern Classification Code as usual; (2) in conjunction, submit one or more instances of the FGP field containing the finger position guesses; and (3), in the FGP field of the Type-7/13 record, send a "0."- If many finger guesses for a single finger search are provided, the PAT field should be entered only for the first finger guess and will be automatically duplicated by CJIS for all other finger guesses.

The responses to ELR submissions contain a TOT of NAR (denoting Notification of Action Response). It defines the action taken based on the analysis of the submitted latent images. For an ELR submission, the NAR may indicate that a latent case will be established.

IAFIS-DOC-01078-9.23 Draft

July 8Sep. 12May 1327, 2011

Formatted: Space After: 0 pt

Formatted: Font: Bold

There will be no CJIS responses other than communication protocols acknowledgments for the transaction type CFS. However, a Latent Report may be generated and provided to the contributor. NOTE: This report is not an automated report and will **not** be transmitted electronically through CJIS.

Note: As the design of NGI takes over the Latent Processing, some of the transaction processing will be combined with the Latent Identification Service (LFS). _Therefore in the next version of this standard, the CFS, ELR, and NAR transactions will be removed.

A CJIS user may transmit one or more latent print images or corresponding feature sets, assumed to be from the same subject, to be searched against the FBI's Tenprint Criminal Features Master File. _This latent print search request will originate from the agency having legal jurisdiction of the case (federal, state, or local). _The crime scene evidence will be processed and the desired latent fingerprints will be electronically captured. _To conduct a latent print search, the originating agency will electronically transmit latent print images and/or FBI native mode print features. _These images or features may be stored in the Unsolved Latent File (ULF) through use of the ULF flag, which is included in the search request. _If the ULF flag is set to "Yes," the submitted print image(s) and/or features will be added to the ULF file (the default setting of the ULF flag is "No"). _The biographic descriptor data contained in the Type 2 records for LFFS and LFIS are used as search parameters to narrow the search penetration so that the penetration threshold is not exceeded. _The same descriptors may be submitted in a separate Latent Penetration.

When submitting a single latent image and the finger position of the image is unknown, the submitter may use the PAT (2.034) and FGP (2.074) fields as follows to indicate that the position is unknown while allowing speculation on the finger position: _(1) set the Finger Number subfield of PAT to "00" to indicate UNKNOWN while supplying the Pattern Classification Code as usual; (2) in conjunction, submit one or more instances of the FGP field containing the finger position guesses; and (3), in the FGP field of the Type 7 record, send a binary "0." _If many finger guesses for a single finger search are provided, the PAT/RCD1/RCD2 fields should be entered only for the first finger guess and will be automatically duplicated by CJIS for all other finger guesses.

In the future, the FGP field will contain one or more of the possible finger or palm positions that may match the latent image. As the investigative transactions (see LFIS and LFFS below) are enhanced to use these positions, the name will change to Latent Friction Ridge search to allow for a multitude of images to be used, but the TOTs will be left as they will continue to support current functionality. The decimal code number corresponding to the known or most probable finger position will be taken from the ANSI NIST ITL Standard Finger Position Table or Palmprint Position Table and entered as a one- or two character ASCII subfield. (See Appendix P for acceptable values.) Additional finger and/or palm positions may be referenced by entering the alternate position codes as subfields separated by the "RS" separator character. The code

Formatted: Font: Bold

IAFIS-DOC-01078-9.23 Draft

59

"0" for "Unknown Finger" shall be used to reference every finger position from one through ten. The code "20" for "Unknown Palm" shall be used to reference every listed palmprint position.

CJIS also accepts latent searches as attachments to emails via LEO, where the file name of the attachment may correspond to information associated with the owner of the search and case information. _The CJIS front end will perform the necessary conversion within CJIS to facilitate successful completion of the search transaction (e.g., TEH1234.LFFS), and will then ensure that any response (e.g., SRL, ERRL) carries the filename corresponding to the search transaction (e.g., TEH1234.SRL). _This implementation is designed to facilitate association of the response transaction with the original search (previous methodology returned all responses with a filename of EBTS.SRL, making it difficult to differentiate one response from another).

In the future, latent investigative searches will have the capability to request a simultaneous search of other external systems, such as Canada's Real Time ID System or DHS IDENT. Submitters will enter the appropriate values for the desired destination in the Name of Designated Repository (2.098 NDR) field in the Type 2 record.

In the future, Latent Friction Ridge investigative search TOTs will have the NDR field added and will accept values specified in EBTS for Criminal Master File, Civil File, Unsolved Latent File, and FBI Special Population Cognizant (SPC) Files (if the requesting ORI is allowed to search the requested SPC file) for this TOT. _As searches from legacy users who do not choose to change their applications do not contain this field, the default behavior when this field is not present is to only search the criminal repository.

In the future, the user will be able to optionally select, in investigative searches, whether features and matched minutiae for each candidate print image are returned in the Latent Friction Ridge search result response. The matched minutiae will reside in the Type 9 record for each candidate.

The latent fingerprint investigative search process differs from the electronic latent print submissions, described above, in that there will be no human intervention on the part of the FBI. These searches are automated with no effort by an examiner. _The sender must designate the TOT to specify which process is to be followed. _The following list of TOTs is applicable to latent friction ridge searches transmitted to the FBI:

Formatted: Font: Bold

IAFIS-DOC-01078-9.23 Draft

TOT	TRANSACTION
LFIS	Latent Friction Ridge Image(s) Searches
LFFS	Latent Friction Ridge Features Searches
LPNO	Latent Penetration Ouerv

A hierarchical approach to AFIS searches must be adhered to. __Transactions generated by local agencies must be processed by the local AFIS (if available) and electronically transmitted to a state AFIS (if available) before submitting a search to the FBI. _If an identification decision is made as a result of processing at any of the previous levels, there will be no further processing of the request at a higher level.

In addition to the search related transactions, a latent candidate comparison response is also provided. _The CJIS Division has a requirement to collect statistics regarding system performance in order to ensure the CJIS system is performing at its peak accuracy. _The Biometric Decision is the transaction that will be generated by contributors to inform CJIS of the results of their latent search results comparisons of candidates in the SRL response. _These results will fall into the categories of Ident (I), Non Ident (N), or Pending (P). _The Biometric Decision transaction is sent to CJIS immediately upon completion of the comparison process when authorized by the user.

All electronic transactions between the FBI and the originating agency will be routed via the CJIS WAN.

The following are the potential responses to latent fingerprint transactions:

TOT	RESPONSE TRANSACTION
SRL	Search Result - Latent
LPNR	Latent Penetration Response
ULM	Unsolved Latent Match Response
ERRL	Latent Transaction Error

The response to a valid latent search transaction will contain a TOT of "SRL" (denoting "Search Results – Latent") in the Type-1 Record. It will also include the (up to the Number of Candidate Images Requested (NCR)) print image(s) of the image(s) that potentially matched the latent print. If the latent search included more than one finger, the finger image corresponding to the highest matched score will be returned with each candidate. The search parameters must limit the search to no more than 30 percent of the population of the file being searched. A Latent Penetration Query may be sent to determine the percentage of repository penetration prior to initiation of a search. The results will be returned in a Latent Penetration Response. Any search request for the criminal repository that does not include sufficient search parameters to limit the search to 30 percent file penetration will result in a Latent Transaction Error (ERRL) response. The response will include the (two digit) percentage of the repository penetration determined

IAFIS-DOC-01078-9.23 Draft

61

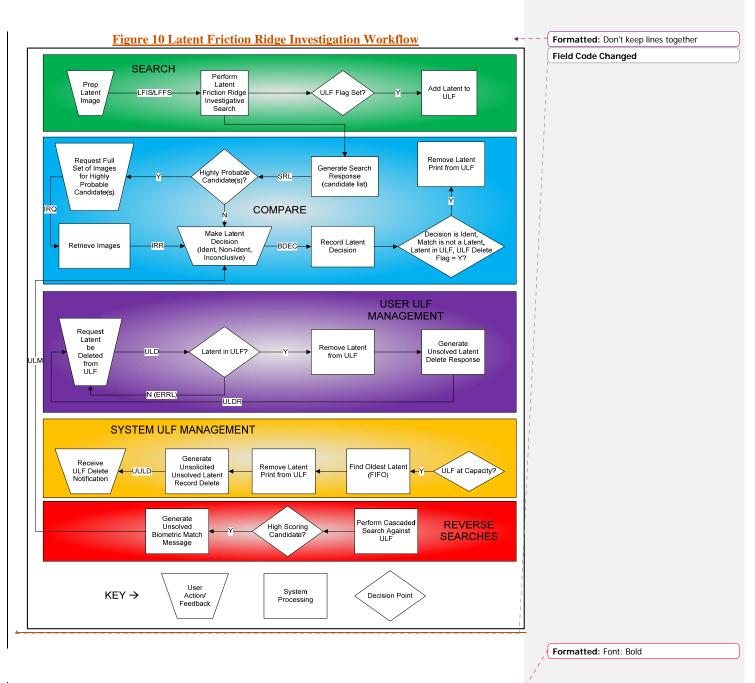
July 8Sep. 12May 1327, 2011

Formatted: Font: Bold

from the submitted parameters in the Status/Error Message (MSG) field of the Type-2 record. Detection of errors will also cause a Latent Transaction Error (ERRL) response.		
The ULM may be a delayed response to an LFFS or LFIS (Appendix J, Table J-4). If a tenprint submission made after an LFFS or LFIS that has added a latent print image to the Unsolved Latent File matches that latent print, a ULM will be sent to the latent print contributor.		
Latent Friction Ridge Transaction/Workflow Overview		
The following list of TOTs is applicable to latent friction ridge searches transmitted to the FBI:		
TOTTRANSACTIONLFISLatent Friction Ridge Image SearchLFFSLatent Friction Ridge Feature SearchLPNQLatent Penetration Query	Formatted Table	
The following are the potential responses to latent friction ridge transactions:		
TOTRESPONSE TRANSACTIONSRLSearch Result - LatentLPNRLatent Penetration ResponseERRLLatent Transaction Error	Formatted Table	
Figure 10 provides a high level view of the latent friction ridge investigative service workflow, to include the notification service and data management service transactions explained in sections 3.5 and 3.6 respectively.		

Formatted: Font: Bold

IAFIS-DOC-01078-9.23 Draft



IAFIS-DOC-01078-9.23 Draft

The following paragraphs describe in detail the TOTs associated with the Latent Friction Ridge Investigative Service.

3.4.2.1 Comparison Fingerprint Image(s) Submission (CFS) (For use by FBI only)

This TOT provides for the transmission of tenprint fingerprint images or other known prints from individual(s) who could have caused the latent impressions associated with a case. _The CFS is intended solely for internal FBI use. The comparison prints may consist of the following:

 1.
 Suspect known prints

 2.
 Victim known prints

 3.
 Known prints from individuals being compared for purposes of elimination

 4.
 Other individuals involved in the case

The submittal may include all the fingerprints normally enclosed in a tenprint submittal plus optional additional prints (e.g., palmprints), if applicable. _The known print images will be stored and accessible to the fingerprint specialist for comparison and analysis. _Elimination prints for several individuals must be sent as individual submittals for each. _No electronic response other than communication protocol acknowledgment of receipt is returned for this TOT.

As the design of NGI takes over the Latent Processing, the processing of this transaction will be combined with the Latent Identification Service (LFS). _Therefore in the next version of this standard, the CFS transaction will be removed.

3.4.2.2 Evaluation Latent Fingerprint Submission Request (ELR) (For use by FBI only)

This is a transaction to be used solely for FBI purposes, including FBI field office consultations with the LPS examiners. _The contents of the submission are similar to a latent submission (*i.e.*, LFS). _The transaction will result in a reply (*e.g.*, NAR) indicating the action to be taken. _The action could be the establishment of a latent case, a request for additional information, or an evaluation of the case feasibility and recommendations for further actions.

As the design of NGI takes over the Latent Processing, the processing of this transaction will be combined with the Latent Identification Service (LFS). _Therefore in the next version of this standard, the ELR & NAR transaction will be removed.

3.4.2.3 Notification of Action Response (NAR)

Formatted: Font: Bold

IAFIS-DOC-01078-9.23 Draft

64

This transaction will be in response to an evaluation request (ELR). _The response may include a message field (MSG) indicating the results of the evaluation or recommendations for further actions included in the Action to be Taken (ACN) field.

3.4.2.1 Latent Friction Ridge Image(s) Investigation Search (LFIS)

The latent friction ridge image(s) are transmitted along with the search criteria by the originator. The friction ridge features will be automatically extracted from the images with no human intervention.— There will be no manual editing of friction ridge characteristics by FBI Latent Examiners.— CJIS will conduct a search of the designated repository or repositories and will transmit the results back to the originator.— In the event that images are of insufficient quality for the LFR system to be able to extract features and perform a search, CJIS will respond with a Latent Transaction Error message.

Multiple fingerprint images may be searched if the submitter believes the images are from a single subject. – Multiple fingerprint images must be accompanied by a unique fingerprint position for each image. – Only this set of fingerprint positions will be searched.

When one latent friction ridge image is transmitted, the submitter may include multiple friction ridge position guesses in the FGP field, values from Table P-2 found in Appendix P. NGI will utilize the PPD, when FGP =19, to support the supplemental finger positions.

The user is also able to optionally select whether features and matched minutiae for each candidate print image are returned in the LFIS response. The features and matched minutiae will reside in the EFS section of the Type-9 record for each candidate as defined in Appendix JANSI/NIST-ITL 1-2011.

Latent friction ridge images submitted for searches may be added to the Unsolved Latent File. One or two Type-2 records may be submitted in the search message.— If only one Type-2 record is submitted, CJIS will automatically use the descriptive data in that record for the search, and if the ULF flag is set to "Y" or is omitted, will use that same descriptive data in the ULF deposit. If two Type-2 records are submitted, the one with the ULF flag set to ""Y"" will be used to set the ULF deposit parameters to filter when it is reverse searched by tenprint-/-palmprint-/ supplemental print transactions or when it is searched directly by another latent print, while the other Type-2 will be used to limit the search penetration.— If two Type-2 records are present and either both are "Y" or both are "N" or do not have a flag, then the first will be used is for searching and the second will be used is for enrollment.

3.4.2.2 Latent Friction Ridge Features Search (LFFS)

Formatted: Font: Bold

IAFIS-DOC-01078-9.23 Draft

The latent friction ridge features are extracted and transmitted along with the search criteria by the originator in this transaction. – While inclusion of the search image is optional in this transaction, iI is highly recommended to include the latent image within the LFFS to increase search accuracy. – The search process of the desired repository or repositories will be conducted and the results will be transmitted back to the originator in an SRL TOT as described for the LFIS transaction. – The friction ridge features referred to here are the EFS friction ridge features as defined in Appendix JANSI/NIST-ITL 1-2011.

Originators are encouraged tomay add the latent image along with features in the and latent image from a features search message to be added to the ULF.– Multiple-finger searches and searches where the finger position is not known are to be treated in the same manner as the LFIS. The originating agency must have the capability to extract and encode friction ridge features compliant with the EFS to use this TOT.

3.4.2.3 Search Results - Latent (SRL)

This transaction is returned by the FBI in response to a latent search request.— It will include a candidate list composed of names and UCNs of each candidate (up to the NCR field value) along with the corresponding friction ridge image(s) of the number of images specified in the NIR field of the search message using the Type-4, 14 or 15 record.— Up to 99 candidates, their match scores, and the finger/palm/supplemental positions of the images on file that matched may be included in the response.— If the NIR is not specified, then the top 20 matching images will be returned.— If the NCR is not specified, then the top 20 candidates will be included in the sarch included an indication that the latent image should be stored in the Unsolved Latent File, the SRL will return the UCN (2.014) of the stored unsolved latent image.

The SRL will contain a candidate list of potential matches from the repositories that were searched. The user may optionally select in the search request (LFIS or LFFS) whether features and matched minutiae for each candidate print image are returned in the SRL response. The features and matched minutiae will reside in the EFS section of the Type-9 record for the candidate(s). When RFR is selected, the probe features will always be IDC=1, and the candidate list images/features will always begin with IDC=2 Besides the currently supported criminal identifiers being returned as candidates, Civil and Unsolved Latent identifiers will also be supported. The friction ridge data may include Palmprint and Supplemental Fingerprint and Palmprint.

A new Candidate Investigative List (CNL) field is added for SRL-that replaces the legacy CAN field. The legacy CAN field remains and will continue to be populated to support backward compatibility. Only the new CNL field will be populated, the legacy CAN field is removed from the SRL. In the UCN field, NGI returns UCNs, FNUs, and CRNs. For latent records from the ULF, the UCN will be returned (even if the old SCNA value exists). For the new CNL field,

Formatted: Font: Bold

IAFIS-DOC-01078-9.23 Draft

the IMT subfield indicates the type of image being returned, and the PPD field, coupled with the existing FGP field (when FGP equals 19), indicates the finger or palm position code of the image. If the IMT field indicates a latent image, then the UCN subfield of the CNL field is a latent UCN for that candidate. The Biometric Set Identifier (BSI) for each image is returned. The Biometric Image Available (BIA) field is provided to indicate the available biometric image types for the identity. The BSI and the BIA allow the recipient to request more images for the subject. The NDR field is only populated when latent search requests specify only SPCs to be searched. It will be populated with the SPCs the candidate resides in from those SPCs actually searched. There are 99 possible FBI or other Federal Organization SPCs allowed by NGI and their values for the NDR sub-field are 101 thru 199.

If there are hits from multiple events for a given UCN, these BSIs will also be listed in CNL following the top UCN scoring candidates. These multiple event entries will not populate the IDC and NOT subfield, and no images/features are returned. Within a given SRL it is possible that there will be multiple candidate lists concatenated together in a single Type-2 based on the friction ridge type of the candidates. The maximum possible lists are two. They include a list for fingerprint and a list for lower and upper hand which are comprised of the Palmprints and Supplemental prints. Each list will be ranked and images/features will be returned for the top UCN/BSI candidate from each list. In these multiple lists it is possible for the UCN to be duplicated. The lists can be distinguished by IMT and position code.

The MSG field is added to report to requestor that the latent search request specified repositories that contained both known and unknown records (e.g., NDR of CMF and ULF). The text will state that the unknown records or repository(ies) were not searched, and the search result is for the designated FRIF (known) repositories. When this scenario occurs, this message will be the first entry in the MSG field so it stands out for the user. When images, candidate features and matched minutiae are being returned, the MSG field will also contain the text: "This match was made using information beyond feature data." This caveat text is provided because the NGI matcher improves accuracy by use of additional imagery data.

The SRL will contain record types associated with the friction ridge data associated with the biometric position code entries contained in the submission. The user may optionally select in the search request (LFIS or LFFS) whether features and matched minutiae for each candidate print image are returned in the SRL response. The features and matched minutiae will reside in the EFS section of the Type 9 record for the candidate(s). Besides the currently supported criminal identifiers being returned as candidates. Civil and Unsolved Latent identifiers will also be supported. The friction ridge data may include Palmprint and Supplemental Fingerprint and Palmprint. A new field has been added to the SRL within the candidate list to uniquely identify the biometric set (e.g. Fingerprint, Palmprint, or Supplemental Fingerprint and Palmprint) for the image matched. This biometric set identifier (BSI) coupled with the IDC field will provide traceability to the images and features returned. The biometric set of images for the subject, and

Formatted: Font: Bold

IAFIS-DOC-01078-9.23 Draft

the new Biometric Images Available BIA field indicates all image types (i.e. fingerprint, palmprint, supplemental print, facial photo, SMT photo) available for each candidate UCN.

3.4.2.4 Latent Penetration Query (LPNQ)

The Latent Penetration Query allows the user to check for the percentage of the Criminal and/or Civil repository that will be accessed by a latent friction ridge search.— The query contains the search parameters that will be defined in either the LFIS or LFFS search request in a Type-2 record.— The search parameters can contain repositories, biographic descriptors (DOB, RAC, SEX, GEO & POB), fingerprint classification (pertinent general class values are AU, WU, RS, and LS), and fingerprint/palmprint position code data (and PPD when FGP =19). While the NDR field supports all values for repositories, meaningful penetration values are only returned for Criminal and/or Civil repositories. If SPC(s) and/or ULF are the only entries for NDR, then a penetration value for the Criminal repository is returned based on the rest of the search criteria. This allows users to set the search parameters to ensure that the search does not exceed the maximum penetration recommended by CJIS of 50 percent. Penetration tables developed by the NGI LFR system may be used as an aid to help the user determine expected penetration.— This transaction applies only to a single finger, even if the original transaction included multiple fingers.

3.4.2.5 Latent Penetration Query Response (LPNR)

The response to a penetration query will contain the estimated size for the repository search based on the transaction-defined characteristics.— The response will indicate the percent penetration to allow further refinement of the search criteria.

The Penetration Query Response field (PEN) contains a penetration percentage as determined by •the search criteria in the LPNQ request. The penetration value returned in the PEN field will be a combined percentage of the repositories specified in the LPNQ request. SPC(s) and ULF are not considered (see LPNQ above).

3.4.2.43.4.2.6 Latent Transaction Error (ERRL)

This transaction is returned by the FBI in response to a transaction that contained errors such as search exceeding the penetration threshold, missing or inadequate quality fingerprints, missing mandatory information, or invalid contents.– The MSG field shall include additional information on the causes for the rejection.– Error responses are described in the Error Message Format Section.

3.4.2.5 Latent Friction Ridge Image(s) Investigation Search (LFIS)

Formatted: Font: Bold

IAFIS-DOC-01078-9.23 Draft

68

July 8Sep. 12May 1327, 2011

Formatted: Indent: Hanging: 0.75", Tab stops: 1.75", List tab + Not at 2"

Formatted: Don't keep with next, Don't keep lines together

- Formatted: Keep with next

Formatted: Normal, Don't keep lines together

The latent friction ridge image(s) are transmitted along with the search criteria by the originator. The friction ridge features will be automatically extracted from the images with no human intervention. There will be no manual editing of friction ridge characteristics. CJIS will conduct a search of criminal repository and will transmit the results to the originator. In the event that images are of insufficient quality for AFIS/FBI to be able to extract features and perform a search, CJIS will respond with a Latent Transaction Error message.

Multiple fingerprint images may be searched if the submitter believes the images are from a single subject. Multiple images must be accompanied by a finger position for each image. Only this set of finger numbers will be searched.

In the future, the user will be able to optionally select whether features and matched minutiae for each candidate print image are returned in the LFIS response. The matched minutiae will reside in the Type 9 record for each candidate.

Latent friction ridge images submitted for searches may be added to the Unsolved Latent File. One or two Type 2 records may be submitted in the search message. CJIS will automatically use the descriptive data in the first Type 2 record for the search. If two Type 2 records are submitted along with the ULF flag set to "Y", the first record will be used to limit the search penetration, while the second record will be stored with the latent in the ULF to provide biographic descriptors for tenprint to latent searches.

3.4.2.6 Latent Friction Ridge Features Search (LFFS)

The latent friction ridge features are extracted and transmitted along with the search criteria by the originator in this transaction. The search process of the Criminal repository will be conducted and the results transmitted to the originator as described for the LFIS transaction. The friction ridge features referred to here are the native mode friction ridge features of the FBI's AFIS; *i.e.*, the friction ridge features information transmitted will be in a format used or accepted by AFIS/FBI.

Originators may add the latent features from a features search message and, if desired, the latent friction ridge images corresponding to those features to the Unsolved Latent File. Multiple-finger searches and searches where the finger position is not known are to be treated in the same manner as the LFIS. The originating agency must have the capability to extract and encode friction ridge features in the FBI native mode to use this TOT.

3.4.2.7 Search Results - Latent (SRL)

This transaction is returned by the FBI in response to a latent search request. It will include a candidate list composed of names and UCNs of each candidate along with the corresponding friction ridge image(s) of the number of candidates specified in the NCR field of the search message using the Type 4 record. Up to 99 candidates, their match scores, and the finger positions of the images on file that matched may be included in the response. In addition, if the

Formatted: Font: Bold

IAFIS-DOC-01078-9.23 Draft

search included an indication that the latent image should be stored in the Unsolved Latent File, the SRL will return the AFIS Segment Control Number (SCNA) of the stored latent image.

In the future, the SRL will contain record types associated with the friction ridge data associated with the biometric position code entries contained in the submission. Also, the user will be able to optionally select in the search request (LFIS or LFFS) whether features and matched minutiae for each candidate print image are returned in the SRL response. The matched minutiae will reside in the Type 9 record for each candidate. Besides the currently supported criminal identifiers being returned as candidates, in the future, Civil and Unsolved Latent identifiers will also be supported. The friction ridge data returned will be expanded beyond Fingerprint to include Palmprint and Supplemental Fingerprint and Palmprint. A new field will be added to the SRL to uniquely identify the biometric set (e.g. Fingerprint, Palmprint, or Supplemental Fingerprint and Palmprint) for the image matched. This biometric set identifier coupled with the IDC field will provide traceability to the images returned. The biometric set identifier for each matched image is returned so that the recipient can request more images for the subject.

3.4.2.8 Latent Penetration Query (LPNQ)

The Latent Penetration Query allows the user to check for the percentage of the Criminal repository that will be accessed by a latent friction ridge search. The query contains the biographic or fingerprint classification search parameters that will be defined in either the LFIS or LFFS search request, except for the Type 4 or -7 image or Type 9 features records. This allows users to set the search parameters to ensure that the search does not exceed the maximum penetration allowed. Penetration tables developed by AFIS/FBI may be used as an aid to help the user determine expected penetration. This transaction applies only to a single finger even if the original transaction included multiple fingers.

3.4.2.9 Latent Penetration Query Response (LPNR)

The response to a penetration query will contain the estimated size for the repository search based on the transaction defined characteristics. The response will indicate the percent penetration to allow further refinement of the search criteria.

Formatted: Font: Bold

IAFIS-DOC-01078-9.23 Draft

3.4.3 Latent Administrative Queries, Requests, and Responses

Administrative requests can be solicited by the users to improve the accuracy and efficiency of their latent operations by gaining insight into the composition of the CJIS search repositories for use in search filtering.— The Latent Repository Statistics Query (LRSQ) provides the users with the statistical representation of the FBI Criminal and/or Civil Master File used to estimate eriminal repository search penetration.

Two types of administrative requests can be solicited by the users to improve the efficiency of their latent operations. They include the Latent Repository Statistics Query (LRSQ) and the Latent Search Status and Modification Query (LSMQ). LRSQ provides the users with the statistical representation of the FBI Criminal Master File used to estimate criminal repository search penetration. The LSMQ allows users to determine the status of one friction ridge search or multiple searches previously submitted by the requester's organization. The LSMQ allow submitted by the searches, or cancel previously submitted search requests.

The following Types of Transactions (TOTs) are included in the Latent Administrative Queries:

ТОТ	TRANSACTION
LRSQ	Latent Repository Statistics Query
LSMO	Latent Search Status and Modification Ouerv

The following are the responses to the above transactions:

ТОТ	RESPONSE TRANSACTION
LRSR	Latent Repository Statistics Response
LSMR	Latent Search Status and Modification Response
ERRA	Administrative Error Response

3.4.3.1 Latent Repository Statistics Query (LRSQ)

The LRSQ requests the current statistics used to estimate the penetration of the Criminal <u>and/or</u> <u>Civil</u> Repository by a latent search based on the various input characteristics.—This query will provide the users the data required to update the statistical representation used to estimate the repository penetration of a latent search without having to use the Latent Penetration Query.

Formatted: Font: Bold

IAFIS-DOC-01078-9.23 Draft

71

3.4.3.2 Latent Search Status and Modification Query (LSMQ)

The LSMQ requests the status of one or more previously submitted latent friction ridge searches, requests the priority or order of searches be changed, or requests searches be canceled. __Status and modification requests can be performed only for searches that are owned by the querying state. __Reprioritization cannot be requested in the same message as either reordering or cancellation of searches and should be requested if needed before reordering or cancellation. Reordering of searches in the queue is accomplished only within each priority grouping. _If the same message is used to both reorder and cancel searches, the entire reorder operation will be performed first, followed by the canceling operation. _Therefore, if the canceled search date/time stamp is desired to be retained and exchanged with another search, the canceled search must be listed with the reordered searches as well as in the field listing searches to be canceled. _To determine the current status of searches, the user will submit the case number(s) and extension(s) of the friction ridge search(es). _CJIS response will include the AFIS segment process control number (SCNA) of the referenced search(es) and the estimated _time(s) to complete the search(es).

For LSMO information on multiple searches, the requester can define the depth of the query to be at the state level (defined as "S" in Field 2.004 (Query Depth of Detail (QDD)); it will include all ORIs, all associated case numbers, and all associated case extension numbers. The request can also be at the ORI level (defined as "O") including all case numbers and associated extensions for a particular ORI or at the case level (defined as "C") including the case number and all associated extensions. The response will include the segment control numbers and estimated times to complete for all requested submittals. This transaction can also be used to change the priority of previously submitted searches (see definition of PRI in Appendix C). This request will list the segment control numbers of the searches (determined by previous status query) and their new priorities. In addition, the LSMQ provides the capability to change the order in which the requested searches are processed. A modified rank order of these searches is submitted by including the SCNA of each search in the order in which they are to be searched. AFIS/FBI will reorganize its queue for the requester for all searches that have not been completed or not currently being processed (i.e., only those searches still pending). Finally, the LSMQ provides the capability to cancel a previously submitted search request by including in the Cancel Friction Ridge Search field the SCNA of any search to be canceled.

As the design of NGI takes over the Latent Processing, the processing of this transaction will not be included as the increased response times will make it impossible to receive an accurate report. Therefore in the next version of this standard, the LSMQ & LSMR transaction will be removed.

3.4.3.33.4.3.2 Latent Repository Statistics Response (LRSR)

The Latent Repository Statistics Response to the LRSQ will provide the users the data required to update the statistical representation used to estimate the repository penetration of a latent search.— The ASCII file contained in the RSR field will contain the filter parameters used to

Formatted: Space After: 0 pt, Don't keep with next, Don't keep lines together

Formatted: Font: Bold

IAFIS-DOC-01078-9.23 Draft

72

filter searches of the NGI repositories (civil and/or criminal).- Data will be returned for the civil and criminal files individually, as well as for the civil and criminal files in total.- Statistics will not be generated for the ULF or SPC(s), as the sizes of these files will be trivial compared to the civil and criminal repositories.

In the future, the file in the RSR field will contain the filter parameters used to filter searches of the NGI repository, which differ from the fields returned by IAFIS to filter searches of the IAFIS Criminal Master File.

3.4.3.4 Latent Search Status and Modification Response (LSMR)

The Latent Search Status and Modification Response will provide the users with the list of previously submitted searches ranked in order for processing and their associated priorities in response to the request. A search already in progress will not be preempted. The LSMR will include the SCNA of the referenced search(es) and the estimated time to complete the search(es). The LSMR will also provide notification that CJIS has processed the cancellations. The SCNA of each search canceled will be returned in the CFS field.

3.4.3.53.4.3.3 Administrative Transaction Error (ERRA)

This transaction is returned by the FBI to indicate a transaction error.—It includes a message field (MSG) indicating the type of error detected.—Error responses are described in the Error Message Format Section.

3.4.4 Biometric Investigation Submission

In addition to the FBI accepting other biometrics in conjunction with Tenprint Fingerprint Identification Submissions and enrollment of other biometrics, in the future, CJIS/FBI will accept biometric investigation submissions other thaen fingerprints as search engines become available.

3.4.4.1 Photo Investigation Search Transactions (Future Capability)

Searching for photos in the FBI/CJIS database will be accomplished by three different methods. The Text Based Photo Search will consist of using biographical data to retrieve a list of possible candidates and their most recently taken facial photo.—The Text Based SMT Photo Search will consist of using SMT descriptors to find a list of possible candidates and their SMT photos.—The Facial Recognition Search will consist of comparing features from the photo supplied on the transaction against the set of features in the FBI/CJIS database.

Formatted: Font: Bold

IAFIS-DOC-01078-9.23 Draft

73

3.4.4.1.1 Text Based Photo Search Request (Future Capability)

This transaction will allow the user to specify biographical data to be used in a search for possible candidates.—The response consists of a list of candidates along with the most recently taken frontal facial photos or facial photos of the candidates with the highest score.—Photos for the remaining candidates may be retrieved through separate image retrieval requests (IRQ).

3.4.4.1.2 Text Based SMT Photo Search Request (Future Capability)

This transaction will allow the user to specify SMT descriptive data to be used in a search for possible candidates.—The response consists of a list of candidates along with the SMT photos of the candidates with the highest score.—Photos for the remaining candidates may be retrieved through separate image retrieval requests (IRQ).

3.4.4.1.3 Facial Recognition Search Request (Future Capability)

This transaction will allow the user to submit a photo to be used for searching against the FBI/CJIS photo repository for possible candidates.—The response consists of a list of candidates along with the most recently taken frontal facial photos or facial photos of the candidates with the highest score.—Photos for the remaining candidates may be retrieved through separate image retrieval requests (IRQ).

3.4.4.2 Iris Investigation Search Request (Future Capability)

This transaction will allow the user to submit an iris image to be used for searching against the FBI NGI iris repository for possible candidates.—The response consists of a list of candidates along with the iris images of the candidates with the highest score.—Iris images for the remaining candidates may be retrieved through separate image retrieval requests (IRQ).

3.4.5 Biographic Investigation Submissions

The Biographic Investigation Submissions are unique to performing an investigative search using the subject's biographic data instead of biometric data.— The changing political and social climate necessitates the development of a process to ensure that people attending large public functions, such as the G8 Summit or a political convention, are not associated with terrorist or criminal organizations.—The development of the retrieval of a subject's history via a biographic search provides a means to efficiently screen large numbers of people.—This function is available on a limited basis to federal agencies with prior written authorization from the FBI.

Formatted: Font: Bold

IAFIS-DOC-01078-9.23 Draft

74

See Appendix B for details of the Type-1 record, Appendix C for details of the Type-2 record, and Table D-3 for a complete list of all mandatory and optional data for the Biographic Investigation Submissions.

The following TOT is applicable to these biographic search submissions to the FBI:

ТОТ	TRANSACTION
EQHR	External Query History Request

The following are the responses to the above transaction:

ТОТ	TRANSACTION
EHRR	Electronic History Request Response
EQRR	External Query History Request Response - Summary
EQER	External Query History Error Response
ERRR	Transaction Error (Electronic Response)

3.4.5.1 External Query History Request (EQHR)

The External Query History Request (EQHR) submission requires that the subject's name, place of birth, and date of birth be submitted. A more accurate candidate list is compiled if the biographic search is performed with more criteria. Therefore, optional data, such as hair/eye color, height or weight may be submitted. External History Queries will have a transaction priority level of 6, which is considered "secondary" with a response time of 24 hours.–_(See Appendix A.)

3.4.5.2 External Query Request Response (EQRR)

An External Query Request Response (EQRR) will be returned containing the summary list of zero to twenty candidates that were found as result of the External Query History search.

3.4.5.3 External History Request Response (EHRR)

For each candidate returned in the EQRR, a separate External History Request Response (EHRR) is returned, if requested.—If no candidates are returned in the EQRR, no EHRR messages will be returned to the contributor.—Each EHRR message will contain an Identity History Summary for a candidate returned in the summary report.

3.4.5.4 External Query Error Response (EQER)

Formatted: Font: Bold

IAFIS-DOC-01078-9.23 Draft

75

July 8Sep. 12May 1327, 2011

--- Formatted: Indent: First line: 0"

When the External Query History Request contains errors, such as missing mandatory information or invalid contents, the External Query Error Response (EQER) will be returned to the contributor.—The response will include the message field (MSG) indicating the type(s) of error(s) encountered.—See the Error Message Format Section for more detail on how this response is formatted.

<u>3.4.5.5 Transaction External Reject RequestError (Electronic Response)</u> (ERRR)

3.4.5.5

When the result of the External Query History Request contains candidate(s) where the Identity History Summary is not available, the <u>Transaction Error (Electronic External Reject Request</u> Response) (ERRR) will be returned to the contributor.—As a large number of records for persons born before 1956 have not been automated, those Identity History Summaries will not be available.—The ERRR will include a message field (MSG) indicating the status of the record. The record will be converted.—In three to four business days, the contributor may submit a follow-on EQHR request to receive the Identity History Summary electronically.

Formatted: Normal, No bullets or numbering, Don't keep lines together

Formatted: Font: Bold

IAFIS-DOC-01078-9.23 Draft

3.5 Notification Service

The Notification Service provides agencies with unsolicited notifications from the system based on event criteria (triggers).-_An unsolicited notification may be triggered by functions initiated by the system, Authorized FBI Service Providers, or Authorized Contributors.-_One of the functions that may trigger these notifications are the cascaded searches from identification and investigative searches.-_Another may be triggered by the update of an Identity History record. Appendix E provides a summary of the Information Service transactions with the Type-2 fields that are optional and mandatory.-_Appendix C contains the detailed information for each of the Type-2 fields.

3.5.1 Unsolved Biometric Match (ULM)

An Unsolved Biometric Match Notification contains an unsolved biometric file (ULF) match notification.—These notifications are sent to the owners of the unsolved biometric when newly submitted criminal, civil, or latent friction ridge searches matches an unsolved latent case image. They also can occur after a Biometric Decision submission is a possible identification IDENT which followed one of two different scenarios of directed searches of the ULF: where the requestor does not own the latent candidate record, or when the probe for search is also a latent. The BIA field is added for cascaded searches of the ULF to reflect the available biometric image types available for the enrolled Identity that matched the latent. The existing SCNA field is populated with the legacy SCNA value if NGI has it, if not it is populated with the UCN value for the ULF latent that matched. The BSI field uniquely identifies the matching biometric set, the IMT field indicates what type of biometric set matched the ULF record, and the PPD field works with the existing FGP field to identify the matching images if the matching set is a Supplemental Print set.

Currently, the IAFIS/NGI system returns these notifications for fingerprints.-_The response will include the UCN along with biographic identifiers associated with the subject that matched the unsolved latent image.-<u>In most of these cases, the ULM will return the single image that was matched against the Unsolved Biometric File. If the submission is not retained by IAFIS/NGI uUp to 14 images_associated with that submission will-can be returned in this transaction when a tenprint record hits against latent images in the ULF.-The "owner" of the unsolved latent case is responsible for conducting the comparison. Currently the CIN, CIX, ATN, NOT, SCNA, and CRI fields are associated with the unsolved record while the FBI, NAM, AKA, POB, CTZ, DOB, SEX, RAC, SMT, HGT, WGT, EYE, HAI, PPA, PHT, DPR, MSG, FGP, BSI, PPD, and BIA, and NOT fields are associated with the identity or submission that hit against the unsolved record. The NOT field is added to provide information on the unsolvedprobe record when the unsolved proberecord is a latent case and contact information could be provided.</u>

In the future, other biometrics (i.e., Palmprint and Supplemental Fingerprints and Palmprints) will be included in these notifications along with the use of this notification for a decision made

Formatted: Don't keep with next

Formatted: Font: Bold

IAFIS-DOC-01078-9.23 Draft

77

against an image in the unsolved repository. Currently the CIN, CIX, LCN, LCX, ATN, SCNA, and CRI fields are associated with the unsolved record while the FBI, NAM, AKA, POB, CTZ, DOB, SEX, RAC, SMT, HGT, WGT, EYE, HAI, PPA, PHT, and DPR, MSG, FGP, BSI, PPD, BIA, and NOT fields are associated with the identity that hit against the unsolved record.

3.5.2 Unsolicited Unsolved Latent Delete (UULD)

This transaction is used to indicate that a record has been deleted from the FBI_{_}'s <u>ULF by the</u> <u>LFR system.Unsolved Latent files because the FBI did not receive an Unsolved Latent Add</u> <u>Confirm Request (ULAC) transaction for that record within the fourteen days allowed, or</u> <u>because__</u>When an attempt is made to add a record and the ULF (or a particular subfile of the ULF) contains the maximum number of allowable records, then an aAutomated deletes occurs. <u>fromwhen the Unsolved Latent File (ULF) (or a particular subfile of the ULF) because it</u> contained the maximum number of allowable records when an attempt was made to add a record, and__<u>T</u>the record deleted <u>will bewas</u> the oldest record in the file/subfile._<u>If</u> a set of unsolved latent images were added from a multi-finger latent search, the UULD applies to the entire set of images added. <u>The existing SCNA field is populated with the legacy SCNA value if NGI has it</u>. <u>Lif not, it is also populated with the UCN value for the ULF latent</u>.

3.5.3 Special Population Cognizant (Future Capability)

A Special Population Cognizant Notification contains either a notification of a decision made against an image in the special population cognizant repository or a special population cognizant file match notification for any of the biometrics (i.e., fingerprint, latent, palm, photo, or iris). These notifications are sent to the owner of the biometric.

3.5.4 Rap Back Activity (Future Capability)

In the event that a criminal or civil submission, disposition, or external system activity identifies an individual with an active Rap Back monitoring flag, a Rap Back activity notification will be sent to the Rap Back record owner and designated recipients.—Prior coordination with the FBI will determine the type of notification agencies will receive.—The FBI will send a Rap Back expiration notification to the Rap Back record owner 30 days prior to the designated subscription expiration date for each Rap Back enrollment, with an option to renew.

3.5.5 Rap Back Subscription Renewal Notification (Future Capability)

The FBI will send a Rap Back Renewal Notification to the Rap Back record owner prior to the designated subscription expiration date for each Rap Back enrollment.—The Rap Back record owner then submits a Rap Back Maintenance request to renew their Rap Back Subscription associated with the CJIS record.

IAFIS-DOC-01078-9.23 Draft

78

July 8Sep. 12 May 1327, 2011

Formatted: Indent: First line: 0"

Formatted: Font: Bold

3.5.6 Unsolicited Hit Notification (UHN)

This type of notification will be provided to the owner of a record when there is a hit against a highly probable candidate.—For the initial implementation, only certain types of transactions will initiate Unsolicited Hit Notifications (UHN) and dissemination rules for responses from RPIS transactions will be used.—In the future, dissemination rules will be applied based on implementation of a multi-tiered data structure.—Only agencies that have signed up for this notification will receive this message type.

3.5.7 External Link Record Activity Notification (Future Capability)

This type of notification will be provided when file maintenance activities (e.g., posting an arrest, consolidating records, expungement of last cycle) occur against a record which contains an external system link.—These notifications will be sent to the external system owner of the record containing an external system link.

3.5.8 External Link Failure Notification (Future Capability)

This type of notification will be provided to an external system when an external link could not be established on the subject requested.

Formatted: Font: Bold

IAFIS-DOC-01078-9.23 Draft

3.6 Data Management Service

This new service will provide users with the ability to manage data within CJIS.—It allows users to add, delete, and modify data contained in CJIS that is under their control. Appendix I provides a summary of the Data Management Service transactions with the Type-2 fields that are optional and mandatory.—Appendix C contains the detailed information for each of the Type-2 fields.

3.6.1 Latent Image Maintenance Submissions

An authorized contributor can transmit file maintenance messages to specify transactions related to the unsolved latent file; specifically, an Unsolved Latent Record Delete Request (ULD), or an Unsolved Latent Add Confirm Request (ULAC).—The processing flow for electronic requests to delete unsolved latent friction ridge records is illustrated in Figure 11.

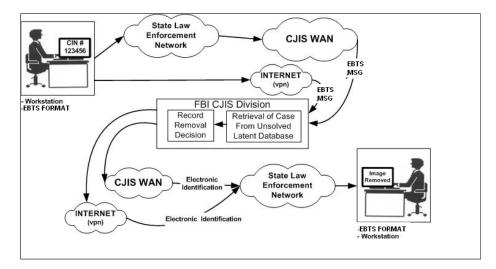


Figure 11 Electronic Requests to Delete Unsolved Latent Friction Ridge Records

The following TOTs are latent file maintenance transactions transmitted to the FBI:

TOT	TRANSACTION
ULD	Unsolved Latent Record Delete Request
ULAC	Unsolved Latent Add Confirm Request

Formatted: Font: Bold

IAFIS-DOC-01078-9.23 Draft

The FBI¹'s responses to latent maintenance transactions are as follows:

ТОТ	RESPONSE TRANSACTION
ULAR	Unsolved Latent Add Confirm Response
ULDR	Unsolved Latent Delete Response
ERRL	Latent Transaction Error

3.6.1.1 Unsolved Latent Record Delete Request (ULD)

This TOT is used to request that unsolved latent file records be removed from the FBI's Unsolved Latent files.—<u>The identification number used to designate the latent record to be deleted under NGI will continue to be the CIN/CIX, LCN/LCX and the SCNA.</u>—If a set of unsolved latent images were added from a multi-finger latent search, the ULD applies to the entire set of images added. <u>The existing SCNA field is populated with either the legacy SCNA value (this may be the only identifier the submitter has), if that is all the user has, or the user can populate with the UCN of the latent record to be deleted.</u>

3.6.1.2 Unsolved Latent Add Confirm Request (ULAC)

This TOT is used to request that unsolved latent file records be semi-permanently added (since the ULF is a FIFO) to the FBI's Unsolved Latent files. This TOT must be received within 14 days of receipt of the CJIS response to a LFIS or LFFS transaction (SRL). If a set of unsolved latent images were added from a multi-finger latent search, the ULAC applies to the entire set of images added.

As the design of NGI takes over the Latent Processing, the processing of this transaction will not be included as the concept of having a 'temporary' or 'semi-permanent' add to the ULF is being eliminated. Therefore in the next version of this standard, the ULAC & ULAR transaction will be removed.

3.6.1.3 Unsolved Latent Add Confirm Response (ULAR)

This transaction is used to provide confirmation that an unsolved latent file record has been permanently added to the FBI's Unsolved Latent files.

As the design of NGI takes over the Latent Processing, the processing of this transaction will not be included as the concept of having a 'temporary' or 'semi-permanent' add to the ULF is being eliminated. Therefore in the next version of this standard, the ULAC & ULAR transaction will be removed.

Formatted: Font: Bold

IAFIS-DOC-01078-9.23 Draft

3.6.1.4 Unsolved Latent Delete Response (ULDR)

This transaction is used to indicate that a record has been deleted from the FBI's Unsolved Latent files in response to a ULD message. <u>The Type-2 record contents of the ULDR transaction can be viewed in Table I-1.</u>

3.6.1.53.6.1.3 Latent Transaction Error (ERRL)

This transaction is returned by the FBI to indicate a transaction error.—It includes a message field (MSG) indicating the type of error detected.—Error responses are described in the Error Message Format Section.

3.6.2 Fingerprint Image Submissions

Fingerprint image update transactions are to be used particularly by states participating in the National Fingerprint File (NFF) when they obtain fingerprints from subjects already on file that are of substantially better quality or include different characteristics than the existing ones (e.g., a new scar).—The new fingerprints are submitted to the FBI for evaluation and inclusion in the FBI files.

Fingerprint Image Submissions (FIS) will use a TOT of "FIS."–All 14 fingerprint images must be accounted for in the update request to verify identification and finger sequence.–The FBI will determine whether to update the master fingerprint images.–The processing flow for electronic requests to upgrade fingerprint images is illustrated in Figure 12.

The following TOTs are fingerprint image transactions transmitted to the FBI:

ТОТ	TRANSACTION
FIS	Fingerprint Image Submission

The FBI's responses to fingerprint image maintenance transactions are as follows:

ТОТ	RESPONSE TRANSACTION
FISR	Fingerprint Image Submission Response
ERRI	Image Transaction Error

Formatted: Keep with next

Formatted: Keep with next, Keep lines together
 Formatted: Left, Keep with next, Keep lines together, Tab stops: Not at 0.5" + 1" + 1.5" + 2" + 2.5" + 3" + 3.5" + 4" + 4.5" + 5" + 5.5" + 6" + 6.5" + 7" + 7.5" + 8" + 8.5" + 9" + 9.5" + 10" + 10.5" + 11" + 11.5"

Formatted: Font: Bold

IAFIS-DOC-01078-9.23 Draft

<u>July 8Sep. 12May 1327</u>, 2011

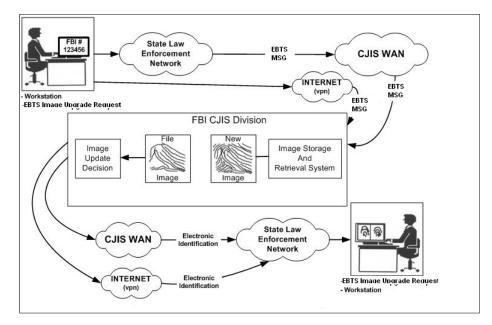


Figure 12 Electronic Requests to Upgrade Fingerprint Images

3.6.2.1 Fingerprint Image Submission (FIS)

This transaction is used to submit electronic fingerprint images that are candidates for upgrading the FBI fingerprint image files.—It is intended primarily for use by NFF states when it is determined that a second or subsequent arrest provides fingerprints of significantly better quality than those previously submitted to the FBI, or when it is determined there are new fingerprint characteristics such as scars or amputations.—The transaction submits the new fingerprints to the FBI for evaluation and possible inclusion in the FBI files.—All 14 fingerprints, rolled and plain, must be accounted for to verify the identification and confirm fingerprint positions. In the future, The FIS TOT will support the submission of Palmprint image sets and Supplemental Fingerprint and Palmprint image sets (see details in Sections 3.6.3.1.3 & 3.6.3.1.5).—Users will be allowed to submit multiple image sets in the same message.— The FIS will allow users to submit image sets to be attached to an existing event or to add image sets to an identity.—The <u>eventbiometrie</u> set identifier field will be added to the Type-2 record to allow the user to specify an <u>event</u> identifierbiometrie set from a prior event for assignment of the new image sets.

Formatted: Font: Bold

IAFIS-DOC-01078-9.23 Draft

83

3.6.2.2 Fingerprint Image Submission Response (FISR)

This transaction is returned by the FBI to acknowledge a valid fingerprint image submission and specify which finger image(s) were updated. In the future, the new field biometric set identifier will be added for the biometric sets enrolled in processing the FIS message.—The response contains the biometric set identifier for each biometric set submitted.—The FGP field continues to indicate which fingers are replaced for messages including fingerprints, but as composite biometric sets are not maintained for Palmprint and Supplemental Print sets no corresponding values are sent back from the biometric sets.

3.6.2.3 Image Transaction Error (ERRI)

This transaction is returned by the FBI to indicate a transaction error.—It includes a message field (MSG) indicating the type of error detected.—Error responses are described in Error Message Format Section.

3.6.3 Biometric File Maintenance Submissions

Electronic biometric file maintenance services include transactions for enrolling into and deleting biometrics from a specified FBI/CJIS repository.—To allow for modification of biometric data, the user should submit transactions to remove the biometric and then enroll the updated biometric into the specified FBI/CJIS repository.—When cascaded searches and investigative searches return possible matches, the user can submit a biometric decision notification for the purpose identifying an unknown candidate.

3.6.3.1 Biometric Enrollment Transactions

3.6.3.1.1 Direct Fingerprint Enrollment Request (Future Capability)

In the future, fingerprint images may be submitted separately from the normal tenprint transaction by using the Direct Fingerprint Enrollment request.— These fingerprint images must meet CJIS standards for searches to allow them to be stored in the Special Population Cognizant (SPC) repositories.— CJIS will respond with a Direct Fingerprint Enrollment Response transaction to show successful receipt and storage of the images.— If the images do not meet CJIS standards for searches, an error response (ERRAF) will be returned to the user.

3.6.3.1.2 Direct Latent Enrollment Request (Future Capability)

In the future, latent images may be submitted for enrollment into an SPC by an Authorized Contributor using the Direct Latent Enrollment Request.–_CJIS will respond with a Direct Latent

Formatted: Font: Bold

IAFIS-DOC-01078-9.23 Draft

84

Enrollment Response transaction to show successful receipt and storage of the images into the specified SPC.-If CJIS encounters an error associated with this action, an error response $(ERR\underline{A}\mp)$ will be returned to the user.

3.6.3.1.3 Direct Supplemental Fingerprint and Palmprint Enrollment Request (FIS) (Future CapabilityNGI Increment 3)

In the future, sSupplemental fingerprints and palmprint images may be submitted separately fromconcurrently with a normal Ttenprint Identification transaction or by using thise Direct Supplemental Fingerprint and Palmprint Image Enrollment request.— This request must be accompanied withby a set of tenprint fingerprint images for validation with the UCN included to provide complete assurance that these images are being enrolled with the proper record.— If this request is not accompanied by a set of tenprint fingerprint images, or aAn agency must have an MOU in place with the FBI prior to sending transactions that do not havewithout fingerprint images attached.—To provide complete assurance that these images are being enrolled with the proper record, in addition to providing the UCN of the existing record, submissions may be accompanied by electronic tenprint fingerprint images for verification.—These supplemental prints are enrolled into the CJIS repository when distal fingerprint from the supplemental (EJI) image can be validated matched against the tenprint fingerprint images submitted UCN on file.

The NDR field is added as an optional field to support the legacy III/NFF state submitted FIS (where NDR is not provided) for updating the Ttenprint composite and enrolling a new event for the UCN. As new repositories are added, this NDR field will be utilized to identify those repositories into which these images will be stored. —Currently, tThe supplemental fingerprint and palmprint images will be stored in the CJIS biometricFRIF database for future searching searching and will be associated with the Identity (UCN), creating a new event.eapability.—In the future, tThis transaction will allows users to submit image sets to be attached to an existing event (by using an BSI from that Eevent Iidentifier[EVI]) or to add image sets to an Identity (UCN), creating a new event. When tenprint fingerprint images are included in this transaction, they will be used to conditionally update the composite tenprint fingerprint images.

CJIS will respond with a Direct Supplemental Fingerprint and Palmprint Image Enrollment Response (FISR) transaction to show successful receipt and storage of the images along with the <u>newly created BSI and EVI</u>.—If the submitted fingerprints do not match the given UCN, an error response (ERRAT) will be returned to the user.—If the quality of the images being enrolled satisfies fingerprint searching thresholds, FBI will cascade a search of the unsolved fingerprint file and marked special population file(s). **Formatted:** Don't keep with next, Don't keep lines together

Formatted: Font: Bold

IAFIS-DOC-01078-9.23 Draft

3.6.3.1.4 Direct Photo Enrollment Request (Future Capability)

In the future, photo images may be submitted separately from a normal tenprint transaction by using the Direct Photo Image Enrollment request.—An agency must have an MOU in place with the FBI prior to sending transactions that do not have fingerprint images attached.—The photo images will be stored in ana CJIS database for future searching capability.—To provide complete assurance that the photo images are being enrolled with the proper record, in addition to providing the UCN of the existing record, submissions may be accompanied by electronic tenprint fingerprint images for verification.—CJIS will respond with a Direct Photo Image Enrollment Response transaction to show successful receipt and storage of the photo images.—If the submitted fingerprints do not match the given UCN, an error response (ERRAT) will be returned to the user.—If the quality of the photo images being enrolled satisfies facial searching thresholds, FBI will cascade a search of the unsolved photo file and marked special population photo file(s).

3.6.3.1.5 Direct Palmprint Enrollment (FIS) (Future Capability/NGI Increment 3)

In the future, tThe FBI will allow law enforcement agencies to enroll palmprints associated with previously enrolled tenprint records by using the Direct Palmprint Enrollment request. Palmprint images may be enrolled when submitted in conjunction with a normal Tenprint Identification transaction or by using this Direct Palmprint Image Enrollment request.— This request must accompanied with a set of tenprint fingerprint images for validation with the UCN included or aAn agency must have an MOU in place with the FBI prior to sending transactions that do not have fingerprint images attached.— These supplemental-palmprints are enrolled into the CJIS repository when the distal finger segmentsprints from the palmprint image can be validated against the tenprint fingerprint images submitted-UCN on file.

The NDR field is added as optional to support the legacy III/NFF state submitted FIS (where NDR is not provided) for updating the Tenprint composite and enrolling a new event for the UCN. As new repositories are added, this NDR field will be utilized to identify those repositories into which these images will be stored. Currently, tTThe palmprint images will be stored in thean CJIS FRIF-database for future-searching and will be associated with the Identity (UCN), creating a new event, capability.— To provide complete assurance that the palmprints are being associated with the proper records, in addition to providing the UCN of the existing record, submissions may be accompanied by electronic tenprint fingerprint images for verification.— In the future, tThis transaction will allows users to submit image sets to be attached to an existing event (by using an EVIBSI from that event) or to add image sets to an Identity (UCN), creating a new event. When tenprint images are included in this transaction, they will be used to conditionally update the composite tenprint fingerprint images.

Formatted: Font: Bold

IAFIS-DOC-01078-9.23 Draft

July 8Sep. 12 May 1327, 2011

- - Formatted: Keep with next

CJIS will respond with a Direct Palmprint Enrollment Response (FISR) transaction to show successful receipt and storage of the palmprint images along with the newly created BSI and EVI.- If the submitted fingerprints do not match the given UCN, an error response (ERRAT) will be returned to the user.-If the quality of the palmprint images being enrolled satisfies palmprint searching thresholds, FBI will cascade a search of the ULF and marked SPC file(s).

3.6.3.1.6 Direct Iris Image Enrollment Submissions (Future Capability)

In the future, iris images may be submitted separately from a normal tenprint transaction by using the Direct Iris Image Enrollment request.—An agency must have an MOU in place with the FBI prior to sending transactions that do not have fingerprint images attached.—The iris images will be stored in a CJIS database for future searching capability.—To provide complete assurance that the iris images are being enrolled with the proper record, submissions may be accompanied by electronic tenprint fingerprint images for verification, in addition to providing the UCN of the existing record.—CJIS will respond with a Direct Iris Image Enrollment Response transaction to show successful receipt and storage of the iris images.—If the submitted fingerprints do not match the given UCN, an error response (ERRAŦ) will be returned to the user.

3.6.3.2 Biometric Deletion Transactions

3.6.3.2.1 Biometric Delete Request (BDEL) (Future CapabilityNGI Increment 3)

In the future, tThis transaction will allow the user to request deletion of a specific biometric set. For this phase of NGI, this transaction will support Palmprint Deletion and Supplemental Print Deletion against the FRIF repository and Unsolved Latent Deletion of Latent Prints from the ULF. This TOT will support additional deletions in the future. Only a record's owner can request its deletion. The owner is defined as the CRI who enrolled the biometric or the State Bureau for the CRI. The transaction supports full Palmprint Deletion, Supplemental Print Deletion, and Fingerprint Deletion from the ULF and SPC files. This transaction will support additional deletions in the future as needs arise. Only the owner of the record will be able to request its deletion. The requestor will specify the repository(ies) and the appropriate identifier(s) of the image(s) to be removed. The UCN and BSI are used to specify the specific image set being deleted from the FRIF-and both fields are required. The BDEL can be used against the ULF where 3 combinations are supported: UCN/BSI, CIN, and CIN/CIX. In the future, tThe NDR field inis provided when the delete request will be used tois performed the delete against specific identity groups (i.e., SPCs-or other Identity Groups) to ensure the correct records are referenced. The legacy ULD TOT continues to be supported to allow deletion of ULF entries using the case identifiers CIN and CIX, or LCN and LCX, or SCNA.

Formatted: Font: Bold

IAFIS-DOC-01078-9.23 Draft

3.6.3.2.2 Biometric Delete Response (BDELR) (Future CapabilityNGI Increment 3)

In the future, tThis transaction is returned when a successful Biometric Delete Request was completed.—If any permission (e.g., submitter is not the owner of the image) or processing errors are encountered, an error transaction (ERRA) is returned, so receipt of the Biometric Delete Response indicates the requested delete was successful.

3.6.3.2.3 Subject Photo Delete Request (CPD) and Response (PDR)

This transaction enables users to delete a specific photo set associated with a DOA.–Only owners of that photo set may delete it.–The requester specifies the FBI Number or UCN of the subject and the DOA, or a subject record identifier.–If the request contains any errors, the response code (REC) will be set to "N".–This response (PDR) will be returned including the reason for the rejection in a response explanation field (EXP).

3.6.3.2.4 Civil Deletion Request (Future Capability)

The Civil Deletion Request updates the identity history record by removing the requested civil event from the specified identity.—This request must have a valid UCN, Date of Event, and the originator of the request must be the owner of the event data.

3.6.3.3 Biometric Decision Submission (BDEC) (Future CapabilityNGI Increment 3)

This transaction gives the user the ability to give a decision for a potential match (ULM) resulting from a cascaded search or investigative searches (SRL).-_The submission will include the unique identifier associated with the biometric for which the decision is made against along with the decision being made.-_If a positive decision by the owner of the <u>imagefingerprint</u> is made against an image in the unsolved file, that image will be removed from the unsolved file. These biometric decisions can be for fingerprints, latent fingerprints, unsolved photos, palmprints, or iris.-_When a decision is made pending an arrest, the record will be marked to allow for notification to the agency making the decision of any action made on this record.These decisions will be used to track and report statistically on trends to aid in analysis of system performance when evaluating for possible improvements. To aid in the capture of these statistics, the TCR (1.010) field in the Type-1 record of the BDEC shall contain the control number (TCN 1.009) from the transaction (ULM or SRL) containing the candidate information for which this decision is being made. The Search Results Findings (SRF) field is expanded to support an

Formatted: Font: Bold

IAFIS-DOC-01078-9.23 Draft

inconclusive ("C") decision along with the legacy values possible identification ("I"), nonidentification ("N"), and pending ("P").

The candidate record can be identified by using thethrough various field values: UCN-(preferred) or legacy value SCNA (potentially from ULM). In all cases, the BSI can optionally-be provided to explicitly designate the image set used for the decision. The probe is identified by-CIN and CIX can be provided to designate an entire case. A positiven identification IDENT decision on a latent record in the ULF from a known probe will result in the record being deleted if the requestor owns the latent record. If the requestor does not own the latent record or the probe is also an unknown (latent), then the latent record in the ULF is not deleted, and a ULM notification is triggered to the owner of the latent record. The Unsolved Latent Retained (ULR) field is provided for latent possible identificationIDENT decisions where a value of "Y" indicates that the latent record should be retained in the ULF. When tThe ULR field <u>can be</u>is omitted and a positive decision is indicated, if the default action will beis desired to delete the latent record-for a positive identificationan an IDENT decision.

3.6.3.4 Biometric Decision Response (<u>BDECR</u>) (Future Capability<u>NGI</u> <u>Increment 3</u>)

In the future, tThis transaction is returned when a successful Biometric Decision Submission was completed.–If any permission or processing errors are encountered, an error transaction is returned.–Therefore, receipt of the Biometric Decision Response indicates the decision submission was successful. If the decision is a positive identification IDENT and the matched candidate is a latent, the MSG field will indicate if the latent was deleted.

3.6.4 Identity File Maintenance Submission (Future Capability)

Identity maintenance actions (III Record Maintenance Request) may include modifications or deletions of individual biographical data, event data, or other Identity History data elements. The maintenance action may also include changing tier designations and copying a record into the International Terrorist File (ITF) from another CJIS repository.

This transaction enables users to submit identity file maintenance for subjects in the FBI/CJIS repository.—The submitter will specify the exact elements in the biographical data to modify, delete, or add specified data.

3.6.4.1 International Terrorist File Maintenance Request (Future Capability)

This transaction enables users to submit a maintenance request to ITF, which consist of modification, deletion, or copying images into the ITF repository.

Formatted: Font: Bold

IAFIS-DOC-01078-9.23 Draft

89

July 8Sep. 12May 1327, 2011

Formatted: Keep with next

Formatted: Space After: 0 pt

3.6.4.2 External File Maintenance Submissions (Future Capability)

External System Identity Record Maintenance request provides the capability for an External System to modify identity information.— This capability will allow the addition, modification, and deletion of selected data elements.— These will also include the capability for the FBI to send External File Maintenance Submissions to External Systems and receive a response from the External Systems.

The External System File Maintenance submissions provide the ability for Authorized External Systems (e.g., IDENT) to submit records to be enrolled into the NGI Shared Data files.—The process of enrolling implies an addition to the Shared Data.—The Shared Data files are comprised of the NGI Shared Want Files which contain NGI records and the DHS Shared Watch Files which contain IDENT records.—These submissions will also provide the ability for Authorized External Systems to remove and demote records.—A demotion is a canceled Want in NGI that may be maintained in an External System (e.g., IDENT) if a previous encounter has occurred.

3.6.5 Disposition File Maintenance Submissions (DSPE) (Future Capability)

The Disposition File Maintenance Submission request service updates an identity history record by associating court and custody information to an arrest cycle.—The Disposition File Maintenance service allows an Authorized Contributor to submit disposition maintenance requests to the FBI.—This functionality includes the electronic update and deletion of disposition data.—An electronic response (DSPR) will be sent to the requestor.

3.6.6 Rap Back File Maintenance Submissions (Future Capability)

In the future, the Rap Back Service will provide authorized users the capability to enroll an individual and subscribe to "Rap Back" in order to receive notification of any subsequent criminal, disposition, and/or external system activity involving that individual.—Under certain circumstances, this service will also provide authorized users the capability to receive notification when subsequent civil submissions are received.—The Rap Back Service will also provide the users the capability to receive a pre_notification to verify the individual is still of interest prior to releasing the notification.

The Rap Back Service will automatically provide notification of expungement information for those individuals enrolled in Rap Back.—The Rap Back Service will include subscription registration and maintenance (e.g., registering, unregistering), status checking, activity detection, response generation, and billing.—Prior coordination with the FBI will be required prior to Rap Back enrollment.

Formatted: Font: Bold

Formatted: Indent: First line: 0'

IAFIS-DOC-01078-9.23 Draft

90

3.6.6.1 Rap Back Record Enrollment (Future Capability)

For existing individual with fingerprints on file with the FBI, agencies may request Rap Back Services to be provided without resubmitting fingerprints by providing a valid UCN (although fingerprint images may be submitted with the request for verification purposes).

3.6.6.2 Rap Back Maintenance Request (Future Capability)

The Rap Back Service will provide opportunities for authorized agencies to modify, or delete the Rap Back enrollment information.–Agencies may modify the expiration date, discontinue the Rap Back Service, remove the civil fingerprint associated with the enrollment request, and modify Rap Back recipients.

3.6.7 External System Link Maintenance Submissions (Future Capability)

The External System Link Maintenance request, an External System Identity Record Maintenance request, and an External System Linked Record Activity will provide the capability for an External System to modify their link identifier associated with a UCN in the CJIS database.__This will also provide the External System with the ability to report activity on a link identifier. Formatted: Indent: First line: 0", Keep with next

Formatted: Keep with next

Formatted: Font: Bold

IAFIS-DOC-01078-9.23 Draft

3.7 Error Message Format

When a transmission is rejected because a data field(s) does not pass internal editing criteria, an error response will be transmitted back to the submitting agency.—Each reason for rejection will be detailed in the status/message (MSG) field.—Up to 11 errors for a transaction can be recorded in the MSG field.—MSG will contain an error description relating to the specific discrepancy identified.—If the error is related to a field that contains invalid data, the field tag and first 30 characters of the data in the invalid field will be returned.

Errors in incoming transactions can be derived from many sources.–_CJIS error handling capabilities will be an evolutionary product.–_In its initial version, CJIS recognized and dealt with several hundred identified error conditions.–_Future updates to the CJIS system will develop improved capabilities that support off-nominal or error conditions.

CJIS will validate all incoming data prior to its use within the system.—That is, all received and parsed fields will undergo an appropriate edit check.—If any mandatory data are missing the transaction will be rejected.—If any mandatory data are included but considered an error, then an attempt will be made to correct the values manually.—If any optional data are in error, the data will not be stored in the CJIS repository.

The error response will be included in the ERRT, ERRA, ERRI, ERRL, ERRR or EQER transaction as appropriate.—The following is a non-inclusive list of the types of error messages:

- Mandatory field missing
- Invalid field for transaction
- Field discrepancy
- Field out of range
- Request not on file
- Fingerprints do not allow extraction of characteristics
- Non-standard native-mode fingerprint characteristics

The following are five unique types of error responses:

- Tenprint Transaction Error Response (ERRT)
- Latent Transaction Error Response (ERRL)
- Information/Image Transaction Error Response (ERRI)
- Administrative Transaction Error Response (ERRA)
- <u>Transaction Error (Electronic External Reject Request Response) (ERRR)</u>
- External Query History Error Response (EQER)

Appendix M contains further details on contents of the MSG field for error conditions.

Formatted: Font: Bold

IAFIS-DOC-01078-9.23 Draft

92

3.8 Other Biometric Services (Future Capability)

In the future, the FBI, in consonance with the 2007 revision of the ANSI/NIST-ITL 1-2000 standard, will provide the users of its databases the capability to submit biometric data for which there is not yet an identified ANSI/NIST-ITL record type specifically designated. The revised standard defines the Type-99 record as the Common Biometric Exchange File Format (CBEFF).

The Type-99 tagged-field logical record shall contain and be used to exchange biometric data that are not supported by other ANSI/NIST-ITL logical records. These data are exchanged in a format that conforms to INCITS 398-2005, the Common Biometric Exchange File Format.

The CBEFF-conformant Biometric Information Record (BIR) used by the Type-99 logical record includes a common header and a Biometric Data Block (BDB). Two mandatory fields in the CBEFF header are Format Owner and Format Type. The Format Owner field denotes the vendor, standards body, working group, or industry consortium that has defined the format of the biometric data (the data contained in the BDB). A CBEFF requirement is that format owners register with the IBIA for an assigned identifier of the format owner. The values used in the Format Type field are assigned by the format owner and represent a specific BDB format as specified by the format owner. This may be a non-standard, unpublished data format or a data format that has been standardized by an industry group, consortium, or standards body. It is the combined CBEFF Format Owner/Format Type value that uniquely identifies the BDB format.

The Type 99 logical record provides the CBEFF fields necessary for users to send, receive, and interpret biometric data in any registered BDB format (with the exception of biometric data that are exchanged using the other logical records in this standard). The format of the data in the BDB field is identified by the field's BDB Format Owner and BDB Format Type as described by the CBEFF standard. The record layout of the ANSI/NIST-ITL 1-2007 Type-99 record is shown below. **Formatted:** Heading 2, Line spacing: single, Outline numbered + Level: 2 + Numbering Style: 1, 2, 3, ... + Start at: 1 + Alignment: Left + Aligned at: 0.5" + Tab after: 0.9" + Indent at: 0.9", Tab stops: Not at -0.75" + -0.5" + 0" + 0.5" + 1" + 1.5" + 2" + 2.5" + 3" + 3.5" + 4" + 4.5" + 5" + 5.5" + 6" + 6.5" + 7" + 7.5" + 8"

Formatted: Heading 2, Outline numbered + Level: 2 + Numbering Style: 1, 2, 3, ... + Start at: 1 + Alignment: Left + Aligned at: 0.5" + Tab after: 0.9" + Indent at: 0.9", Adjust space between Latin and Asian text, Adjust space between Asian text and numbers

Formatted: Heading 2, Outline numbered + Level: 2 + Numbering Style: 1, 2, 3, ... + Start at: 1 + Alignment: Left + Aligned at: 0.5" + Tab after: 0.0" + Indent at: 0.9"

Formatted: Font: Bold

IAFIS-DOC-01078-9.23 Draft

93

<u>July 8Sep. 12May 1327</u>, 2011

ldent	Cond Code	Field Number	Field Name	Char Type	Field s occurr min	•	Occur co min ma		Max byte count
LEN	М	99.001	LOGICAL RECORD LENGTH	Ν	4	8	1	1	15
IDC	м	99.002	IMAGE DESIGNATION CHARACTER	N	2	5	1	1	12
RSV	-	99.003	RESERVED FOR FUTURE INCLUSION						
SRC	М	99.004	SOURCE AGENCY / ORI	AN	10	36	1	1	43
TCD	М	99.005	BIOMETRIC CAPTURE DATE	Ν	9	9	1	1	16
RSV	-	99.006	RESERVED FOR FUTURE						
		99.099	INCLUSION						
HDV	М	99.100	CBEFF HEADER VERSION	Ν	5	5	1	1	12
BTY	М	99.101	BIOMETRIC TYPE	Ν	9	9	1	1	16
BDQ	0	99.102	BIOMETRIC DATA QUALITY	ANS	9	36	0	1	43
BFO	М	99.103	BDB FORMAT OWNER	AN	5	5	1	1	12
BFT	М	99.104	BDB FORMAT TYPE	AN	5	5	1	1	12
RSV	-	99.105	RESERVED FOR FUTURE						
		99.199	INCLUSION						
UDF	0	99.200	USER-DEFINED FIELDS						
		99.998							
BDB	М	99.999	BIOMETRIC DATA	В	2		1	1	

Table 3-4 Type-99 CBEFF Biometric Data Record Layout

This ANSI/NIST-ITL 1-2007 layout describes the data contained in each of the fields for the Type 99 logical record. Within a Type 99 logical record, entries shall be provided in numbered fields. It is required that the first two fields of the record are ordered, and the field containing the CBEFF-formatted binary data shall be the last physical field in the record. For each field of the Type-99 record, the table below lists the "condition code" as being mandatory "M" or optional "O," the field number, the field name, character type, field size, and occurrence limits. Based on a three-digit field number, the maximum byte count size for the field is given in the last column. As more digits are used for the field number, the maximum byte count will also increase. The two entries in the "field size per occurrence" include all character separators used in the field. The "maximum byte count" includes the field number, the information, and all the character separators including the ^G/_S character.

Formatted: No underline, Font color: Auto, Not Superscript/ Subscript

Formatted: Heading 2, Line spacing: single, Outline numbered + Level: 2 + Numbering Style: 1, 2, 3, ... + Start at: 1 + Alignment: Left + Aligned at: 0.5° + Tab after: 0.9° + Indent at: 0.9° , Tab stops: Not at -0.75° + -0.5° + 0° + 0.5° + 1° + 1.5° + 2° + 2.5° + 3° + 3.5° + 4° + 4.5° + 5° + 5.5° + 6° + 6.5° + 7° + 7.5° + 8°

Formatted: Heading 2, Outline numbered + Level: 2 + Numbering Style: 1, 2, 3, ... + Start at: 1 + Alignment: Left + Aligned at: 0.5" + Tab after: 0.9" + Indent at: 0.9", Adjust space between Latin and Asian text, Adjust space between Asian text and numbers

Formatted: Font: Bold

IAFIS-DOC-01078-9.23 Draft

3.93.8 Other Special Requirements for Communicating With CJIS

3.9.13.8.1 Electronic Fingerprint Images

Electronic fingerprint images must be captured and transmitted to the FBI in accordance with the standard for the electronic interchange of fingerprint information, "<u>the</u> ANSI/NIST-ITL-<u>1-2007</u>, American National Standard For Information Systems — Data Format for the Interchange of Fingerprint, Facial, & Scar Mark & Tattoo (SMT) Information," dated April 20, 2007.

3.9.23.8.2 Fingerprint Image Compression/Decompression Algorithm

IAFIS-IC-0010(V3), IAFIS Wavelet Scalar Quantization (WSQ) Grayscale Fingerprint Image Compression Specification, dated December 19, 1997, provides the definitions, requirements, and guidelines for specifying the FBI's WSQ compression algorithm.—The document specifies the class of encoders required, decoder process, and coded representations for compressed image data.—Latent images are not compressed.

The specification provides an informative overview of the elements of the algorithm.-_Refer to it for details.

ISO International Standard 10918-1, Information Technology – Digital Compression and Coding of Continuous Tone Still Images Part 1:–_Requirements and Guidelines, commonly known as the JPEG (The Joint Photographic Experts Group) algorithm, has been requested for use by the UK Home Office in submitting fingerprint images to CJIS.

The FBI is responsible for maintaining a registry of approved compression algorithms and assigning a value to each (see Table 3-5).– This value is to be used in the Type-4 or Type-14 Logical Record so the receiving agency can use the appropriate decompression algorithm to decode the image data.– The Color and Grayscale Compression Algorithm (CGA) field is a mandatory one-byte binary field used to specify the compression algorithm used (if any).– A binary zero denotes no compression.– The following table indicates the acceptable values for this field.– The FBI expects 500 ppi scanned Type-4 or Type-14 tenprint images, as well as 500 ppi Type-15 palmprint images, to be compressed with compression algorithm type-1 (WSQ20) with a nominal compression ratio of 15-to-1. The FBI expects 1000 ppi scanned Type-14 and Type-15 images to be compressed with compression algorithm JP2L and Type-10 photo images to be compressed with compression algorithm JP2L and Type-10 photo images to be compressed with compression algorithm images scanned at 500 and 1000 ppi. No downsampling or transcoding of 1000 ppi images is to be performed prior to transmission to the FBI. The table will be updated when new algorithms are approved by the FBI.

Formatted: Font: Bold

IAFIS-DOC-01078-9.23 Draft

Compression Algorithm	Binary Value	ASCII Code
None used (Uncompressed)	0	NONE
Wavelet Scalar Quantization (WSQ)		
FBI Revision 2.0		
WSQ Version 3.1 or higher is		
recommended (Version 2.0 or Version		
3.0 may be used for platen areas less		
than 2 inches in height)	1	WSQ20
JPEG ISO/IEC 10918 (Lossy)	2	JPEGB
JPEG ISO/IEC 10918 (Lossless)	3	JPEGL
JPEG 2K ISO/IEC 15444-1 (Lossy)	4	JP2
JPEG 2K ISO/IEC 15444-1 (Lossless)	5	JP2L
Portable Network Graphics	6	PNG

 Table 3-5 Compression Algorithm Values

 Formatted: Keep with next, Keep lines together
 Formatted: Left, Line spacing: single, Keep with next, Keep lines together, Tab stops: Not

٠.

with the transformation of tr

3.9.33.8.3 Fingerprint Image Quality Specifications

The IAFIS Image Quality Specifications are provided in Appendix F.

3.9.43.8.4 Fingerprint Image Size Requirements

The scanned fingerprint image sizes shown in the following table are consistent with standard fingerprint cards or common live-scan images.—To accommodate live-scan equipment, where the platen size can exceed these measurements, CJIS will accept images larger than these. However, when oversize images are returned to a contributor, it is the receiver's responsibility to manage the display of these oversize images.

Formatted: Font: Bold

IAFIS-DOC-01078-9.23 Draft

Fingerprint	Width pixels(inches)	Height pixels(inches)
Rolled Impression Fingers 1-10 (@ 500 ppi)	800-(1.6)	750–(1.5)
Rolled Impression Fingers 1-10 (@ 1,000 ppi)	1,600–(1.6)	1,500– <u>(</u> 1.5)
Plain Thumb Impression (@ 500 ppi)	500– <u>(</u> 1.0)	1,500–(3.0)
Plain Thumb Impression (@ 1,000 ppi)	1,000–(1.0)	3,000(3.0)
4 Finger Plain Impressions (@ 500 ppi)	1,600–(3.2)	1,500(3.0)
4 Finger Plain Impressions (@ 1,000 ppi)	3,200–(3.2)	3,000–(3.0)

Table 3-6 Maximum Sizes for Fingerprint

According to ANSI/NIST-ITL standards, CJIS will receive and store as part of a Tenprint Fingerprint Identification Search:-_1,000 pixels per inch (ppi) images, Iris, Palmprint, Photo, Supplemental Fingerprint and Palmprint data.-_At this time, <u>IAFIS will convert</u> 1,000 ppi images will be converted to 500 ppi for CJIS processing and the system will return any subsequent images at 500 ppi.-_When CJIS begins processing 1,000 ppi under NGI, the stored images will then be resubmitted into NGI.-_Therefore, agencies are encouraged to submit 1,000 ppi images for CJIS storage and collection purposes.-<u>A Ttransaction being directly submitted to NGI will be The actual processed and stored ining of the submitted resolution1,000 ppi images is a future capability associated with the FBI's Next Generation Identification (NGI) Program.</u>

Formatted: Font: Bold

IAFIS-DOC-01078-9.23 Draft

APPENDIX A - TRANSACTION RESPONSE TIMES

Table A-1 represents existing average response times for incoming electronic transactions to CJIS.– Table A-2 contains future NGI maximum response times. Table A-3 represents types of transactions by service.– Currently, priority designation exists only for Latent transactions using the PRI field (see definition of PRI in Appendix C).– There is an NGI requirement to process transactions based on priority and will be implemented in a future increment.– After completion of the NGI design phase where the requirement will be implemented, more information will be included to describe how the priority for a transactions which will process based on priority.

Table A-1 IAFIS Average Transaction Response Times

Transaction	Priority	Туре	1 sec	3 sec	3.7 sec	10 sec	20 sec	2 min	3 min	7 min	15 min	30 min	1 hour	2 hours	24 hours	30 days
Criminal Fingerprint	urgent	electronic												•		
Identification Search		hard-copy												•		
		remote searches												•		
	non-urgent	electronic													•	
		hard-copy electronic latent (LFS)													•	\square
		CSS														•
		remote searches													•	
Civil Fingerprint	urgent	electronic									•					
Identification Search	non-urgent	electronic													•	
	-	CSS														•
		hard-copy													•	
		remote searches													•	

Formatted Table

IAFIS-DOC-01078-9.23 Draft

A-1

Sep. 12July 8May 1327, 2011

Transaction	Priority	Туре	1 sec	3 sec	3.7 sec	10 sec	20 sec	2 min	3 min	7 min	15 min	30 min	1 hour	2 hours	24 hours	30 days
		humanitarian													•	
RISC Rapid Search, no Ider	ntity info					•										
RISC Rapid Search, Identity	/ info						•									
Comparison Fingerprint Ima	ige(s) Submissio	on*														
Known Fingerprint Image R	equests													•		
Criminal Photo (mug shot) F	Requests											•				
Criminal Photo not found Re				٠												
Criminal Photo (mug shot)	Delete Request						•									
Tenprint Rap Sheet Search	Request								٠							
Tenprint Features Search*															٠	
Tenprint Image Search*														•		
Latent Remote Search															•	
III Subject Search			•													
Remote Unsolved Latent Re	ecord Delete												•			
ULF Maintenance (Add)								•								
Latent Penetration Query										•						
Latent Repository Statistics	Query							•								
Latent Search Status and M	lodification Que	¥						٠								
Subject Searches* (Crimina	l)				•											
Subject History Retrieval Re	equests (Crimina	al or Civil)			•											

* Times in these system transaction rows are maximum values, not averages.

IAFIS-DOC-01078-9.2<u>3 Draft</u>

L

A-2

<u>Sep. 12July 8May 1327</u>, 2011

Formatted Table

Table A-2: Future NGI Maximum Transaction Response Times provides a summary of the maximum response times by transaction type and priority. Some transactions have different priorities as indicated in the table.

Table A-2 Futu	ire NGI M	axi	mw	m T	[rai	nsa	ctio	n R	lesp	ons	se T	ìm	es				
Transaction	Priority	1 sec	5 sec	10 sec	20 sec	30 sec	2 min	5 min	10 min	15 min	30 min	1 hour	2 hours	4 hours	24 hours	48 hours	15 days
Criminal Fingerprint	high								•								
Identification Search	routine										•						
	low														•		
	non-urgent																•
Civil Fingerprint	high									•							
Identification Search	routine												٠				
	low														•		
	non-urgent																٠
RISC Rapid Search, no Identity info				٠													
RISC Rapid Search, Identity info					٠												
International Terrorist Identification S	Search									•							
International Terrorist File										٠							
Fingerprint Investigation	high					٠											
Search	routine						٠										
	low										•						
Fingerprint Verification request										٠							
Fingerprint Image Retrieval, single U								٠									
Fingerprint Image Retrieval, multiple	UCN															٠	
Fingerprint Audit Trail Retrieval										٠							
Fingerprint Maintenance										٠							
Cascaded Fingerprint Search	r.														٠		
Latent Search	high											٠					
	routine													٠			
	low														•		

IAFIS-DOC-01078-9.2<u>3 Draft</u>

A-3

<u>Sep. 12July 8May 1327</u>, 2011

1

Transaction	Priority	1 sec	5 sec	10 sec	20 sec	30 sec	2 min	5 min	10 min	15 min	30 min	1 hour	2 hours	4 hours	24 hours	48 hours	15 davs
Latent Audit Trail Retrieval										•				-		-	┢
External Latent Print Search (generate)										•							1
III Subject Search		•															t
Biographic Investigation Search															•		t
III Identity History request		•															T
Identification Search request (generate))									•							t
Facial Recognition Search													•				Γ
Text-based Facial Photo Search										•							Γ
Text-based SMT Photo Search										•							Γ
Photo Image Retrieval, 1 UCN								•									Γ
Photo Features Retrieval, 1 UCN								•									
Photo Audit Trail Retrieval										•							Γ
Photo Maintenance										٠							
External Photo Image Retrieval (genera	ite)									•							
Cascaded Facial Recognition Search															٠		
Palmprint Search	-												٠				
Palmprint Image Retrieval, 1 UCN								•									Γ
Palmprint Feature Retrieval, 1 UCN								•									
Palmprint Audit Trail Retrieval										٠							
Palmprint Maintenance										٠							
Cascaded Palmprint Search															٠		
Iris Search													•				
Iris Image Retrieval, 1 UCN								٠									
Iris Feature Retrieval, 1 UCN								•									
Iris Audit Trail Retrieval										٠							
Iris Maintenance										•							
Cascaded Iris Search															•		
Supplemental Fingerprint & Palmprint S	earch	1											•				

IAFIS-DOC-01078-9.23 Draft

I

I

A-4

<u>Sep. 12July 8May 1327</u>, 2011

Transaction	Priority	1 sec	5 sec	10 sec	20 sec	30 sec	2 min	5 min	10 min	15 min	30 min	1 hour	2 hours	4 hours	24 hours	48 hours	15 days
Supplemental Fingerprint & Palmprin Maintenance	t									•							
Cascaded Supplemental Fingerprint Search	& Palmprint														•		
Rap Back Subscription List Retrieval										٠							
Rap Back Enrollment										٠							
Rap Back Maintenance										•							
Disposition Fingerprint Search															٠		
NCIC Disposition Submission			•														
EBTS Disposition Submission															•		
NCIC Disposition Maintenance			٠														
EBTS Disposition Maintenance															•		
Link Maintenance from external										٠							
Provide Notifications								•									
Ad Hoc Subject Search Inquiry							•										

Table A-3 shows the Types of Transaction (TOT) by service in relation to Table A-2.-_The transaction columns from each table link the two together.

SERVICE	<u>тот</u>	DESCRIPTION	TRANSACTION
Identification Services	CAR	Criminal Tenprint Submission (Answer Required)	Criminal Fingerprint Identification
	CNA	Criminal Tenprint Submission (No Answer Necessary)	Search
	CPDR	Criminal Fingerprint Direct Route	
	CPNU	Criminal Fingerprint Processing Non-Urgent	
	DOCE	Departmental Order Channeling Electronic	Civil Fingerprint Identification Search
	EMUF	Electronic In/Manual Out User Fee Submissions	
	FANC	Federal Applicant (No Charge)	
	FAUF	Federal Applicant User Fee	
	FNDR	Federal No Charge Direct Route	

IAFIS-DOC-01078-9.2<u>3 Draft</u>

L

A-5

<u>Sep. 12July 8May 1327</u>, 2011

SERVICE	TOT	DESCRIPTION	TRANSACTION
	NNDR	Non-Federal No Charge Direct Route	
	NFAP	Non-Federal Advanced Payment	
	NFUE	Non-Federal User Fee Expedite	
	NFUF	Non-Federal Applicant User Fee	
	MAP	Miscellaneous Applicant Civil	
	DEK	Known Deceased	
	DEU	Unknown Deceased	
	MPR	Missing Person	
	AMN	Amnesia Victim	
	LFS	Latent Fingerprint Image(s) Submission	Latent Search
	RPIS	Rapid Fingerprint Identification Search Submission	RISC Rapid Search
	FDSP	Disposition Fingerprint Identification Submission	Disposition Fingerprint Search
	TBD	International Terrorist Identification Search	International Terrorist Identification
Verification Services	FVR	Fingerprint Verification Request	Fingerprint Verification Request
Information Services	IRQ	Biometric Image/Feature Retrieval Submission	Biometric (Fingerprint, Photo, Iris, etc.) Image Retrieval
	CPR	Subject Photo Request	Photo Set Retrieval
	TBD	Fingerprint Audit Trail Retrieval Request	Fingerprint Audit Trail Retrieval
	TBD	External System Photo Image Retrieval	External Photo Image Retrieval
	TBD	Photo Audit Trail Retrieval	Photo Audit Trail Retrieval
	BATQ∓ BD	Palmprint Audit Trail Retrieval	Palmprint Audit Trail Retrieval
	TBD	Iris Audit Trail Retrieval	Iris Audit Trail Retrieval
	BATQ BD	Unsolved Latent Audit Trail Retrieval	Latent Audit Trail Retrieval
	TBD	Rap Back Subscription List	Rap Back Subscription List Retrieval
	TBD	Rap Back Identity History Summary	TBD
Investigation Services	TPIS	Tenprint Fingerprint Image Search	Fingerprint Investigation Search
-	TPFS	Tenprint Fingerprint Feature Search	
	TPRS	Tenprint Fingerprint Rap Sheet Search	
	LPNQ	Latent Penetration Query	Latent Search
	LFIS	Latent Friction Ridge Image Search	
	LFFS	Latent Friction Ridge Feature Search	
	LSMQ	Latent Search Status and Modification Query	
	LRSQ	Latent Repository Statistics Query	
	CFS.	Comparison Fingerprint Image Submission	

IAFIS-DOC-01078-9.2<u>3 Draft</u>

A-6

<u>Sep. 12July 8May 1327</u>, 2011

Formatted: Font: Not Bold, No underline, Font color: Red, Strikethrough, Not Superscript/ Subscript Formatted: Font color: Red, Strikethrough Formatted: Font: Not Bold, No underline, Font color: Red, Strikethrough, Not Superscript/ Subscript Formatted: Font: Not Bold, No underline, Font color: Auto, Not Superscript/ Subscript Formatted: Font: Not Bold, No underline, Font color: Auto, Not Superscript/ Subscript Formatted: Font: Not Bold, No underline, Font color: Auto, Not Superscript/ Subscript Formatted: Font: Not Bold, No underline, Font color: Auto, Not Superscript/ Subscript Formatted: Font: Not Bold, No underline, Font color: Red, Strikethrough, Not Superscript/ Subscript Formatted: Font: Not Bold, No underline, Font color: Red, Strikethrough, Not Superscript/ Subscript Formatted: Font: Not Bold, No underline, Font color: Red, Strikethrough, Not Superscript/ Subscript Formatted: Font color: Red, Strikethrough

SERVICE	TOT	DESCRIPTION	TRANSACTION
	ELR	Evaluation Latent Fingerprint Submission Request	
	TBD	Text-Based Facial Photo Search	Text-Based Facial Photo Search
	TBD	Text-Based SMT Photo Search	Text-Based SMT Photo Search
	TBD	Facial Recognition Search	Facial Recognition Search
	TBD	Palmprint Image Search	Palmprint Search
	TBD	Palmprint Feature Search	
	TBD	Supplemental Fingerprint and Palmprint Image Search	Supplemental Fingerprint & Palmprint
	TBD	Supplemental Fingerprint and Palmprint Feature Search	Search
	TBD	Iris Search	Iris Search
	EQHR	External Query History Request	Biographic Search
Notification Services	ULM	Unsolved Latent Match Response	Provide Notifications
	UULD	Unsolicited Unsolved Latent Record Delete	
	TBD	Rap Back Activity Notification	
	TBD	Special Population Cognizant Notifications	
	TBD	Rap Back Renewal Notification	
	UHN	Unsolicited Hit Notification	
	TBD	Linked Record Activity Notifications	
	TBD	Link Failure Notifications	
Data Management	FIS	Fingerprint Image Submission	Fingerprint Maintenance
Services	DSPE	Disposition Reporting	EBTS Disposition Maintenance
	ULAC.	Unsolved Latent File Add Confirm	Fingerprint Maintenance
	ULD	Unsolved Latent Record Delete	1
	CPR	Photo Set Retrieval Request	Subject Photo Request
	CPD	IPS Original Photo Delete Request	Photo Maintenance
	FISPPE	Direct Palmprint Enrollment	Palmprint Maintenance
	TBDHE	Direct Iris Data Enrollment	Iris Maintenance
	TBD	Direct Rap Back Enrollment	Rap Back Maintenance
	TBD	Rap Back Maintenance	
	TBD	Fingerprint Deletion Request	Fingerprint Maintenance
	BDEC _T	Fingerprint Decision Request	
	BD.		
	TBD	III Record Maintenance	TBD
	TBD	External System Record Maintenance	Link Maintenance from external
	TBD	International Terrorist File Record Maintenance	International Terrorist File
	TBD	Civil Deletion Request	Fingerprint Maintenance
	TBD	Direct Fingerprint Enrollment	

	1	Formatted	[23]
	11	Formatted	[24]
	£	Formatted	[25]
	1	Formatted	[26]
	1	Formatted	[27]
<	1	Formatted	[28]
]]	357	Formatted	[29]
		Formatted	[30]
		Formatted	[31]
		Formatted	[32]
	1999	Formatted	[33]
	孤生	Formatted	[34]
	and the second	Formatted	 [[35]
	题的	Formatted	 [[36]
	- 995	Formatted	 [37]
	- 200	Formatted	 [38]
	- 89	Formatted	[39]
	- 19	Formatted	[40]
	1	Formatted	[41]
	X W	Formatted	 [42]
		Formatted	 [43]
	18	Formatted	[44]
	- 197	Formatted	[45]
	11	Formatted	[46]
	- 1	Formatted	[47]
	- h	Formatted	 [48]
	1	Formatted	 [49]
		Formatted	[[50]

IAFIS-DOC-01078-9.2<u>3 Draft</u>

L

L

L

A-7

<u>Sep. 12July 8May 1327</u>, 2011

SERVICE	TOT	DESCRIPTION	TRANSACTION
	TBD	Direct Latent Enrollment	
	BDECT BD	Latent Decision Request	
	TBD	Direct Photo Enrollment	Photo Maintenance
	TBD	Photo Decision Request	
	BDELTB D	Palmprint Deletion <u>Request</u>	Palmprint Maintenance
	BDECT BD	Palmprint Decision Request	
	FISTBD	Direct Supplemental Fingerprint and Palmprint Enrollment	Supplemental Fingerprint & Palmprin
	BDELTB D	Supplemental Fingerprint and Palmprint Deletion Request	Maintenance
	BDECT	Supplemental Fingerprint and Palmprint Decision	
	BD	Request	
	TBD	Iris Data Deletion Request	Iris Maintenance
	TBD	Iris Decision Request	
	TBD	Rap Back Subscription Renewal Request	Rap Back Maintenance
	TBD	External System Link Maintenance Request	Link Maintenance from external
	TBD	External System Linked Record Activity Request	

*TBD - The EBTS TOT that supports a transaction will be developed in accordance with the ANSI/NIST-ITL Data Format for the Interchange of Fingerprint, Facial, and other Biometric Information.

IAFIS-DOC-01078-9.23 Draft

I

A-8

Sep. 12July 8May 1327, 2011

APPENDIX B - DESCRIPTORS AND FIELD EDIT SPECIFICATIONS FOR TYPE-1 LOGICAL RECORDS

The following paragraphs describe the data contained in the fields for the Type-1 logical record. Each natively-encoded field shall begin with the number of the record type, followed by a period, followed by the appropriate field number, followed by a colon.—Multiple information items within a field or subfield shall be separated by the ^B_S separator; multiple subfields shall be separated by the ^R_S separator; and information fields shall be separated by the ^S_S separator. Immediately following the last information field in the Type-1 logical record, an ^S_S separator character shall be used to separate it from the next logical record.—Table B-2 summarizes the content of each of the fields in the Type-1 record.—The field sizes do not account for any separator characters.—The max byte count does account for any separator characters, ^R_S and ^U_S separator sfor multiple fields for an element and ^G_S separator used for the end of the element marker.—The information in this appendix has been taken directly from the ANSI/NIST-ITL Standard.—Any information that is underlined is an FBI-specific requirement.

The XML tag names have been added after the native naming of the mnemonic in *bold/italics* format.

<u>CNT</u> 1.003 – <u>TransactionFile</u> content.-_<ansi-nist:TransactionContentSummary>

This **mandatory** field shall list each of the logical records in the logical file by record type.–It also specifies the order in which the remaining logical records shall appear in the logical file.–It shall consist of one or more subfields.–Each subfield shall contain two information items describing a single logical record found in the current logical file.–The subfields shall be entered in the same order in which the logical records shall be transmitted.–When more than one subfield is used, the $\frac{R}{S}$ separator character shall be entered between the subfields.–With the addition of the Type-10 record, the first information item of each subfield may now be a one- or two-digit integer (giving the logical record type).–The remaining edit specifications pertaining to CNT are unchanged.

The first subfield shall relate to this Type-1 transaction record.—The first information item within this subfield shall be the single character indicating that this is a Type-1 record consisting of header information (the numeral "1" selected from the ANSI/NIST-ITL Standard Table 4).

The second information item of this subfield shall be the sum of the Type-2 plus Type-3 plus Type-4 plus Type-5 plus Type-6 plus Type-7 plus Type-8 plus Type-9 plus Type-10 plus Type-13 plus Type-14 plus Type-15 plus Type-17 plus Type 99 records contained in this logical file. This number is also equal to the count of the remaining subfields of Field 1.03.—The ^U_S separator character shall be entered between the first and second information items.

The remaining subfields of Field 1.03 pertaining to Type-2, Type 3, Type-4, Type 5, Type 6, Type-7, Type-8, Type-9, Type-10, Type-13, Type-14, Type-15, and Type-17, and Type 99 records contained in the file shall each be composed of two information items.—The first information item shall be one or two characters chosen from the ANSI/NIST-ITL Standard Table 14, which states the record type.—The second information item shall be the IDC associated with the logical record pertaining to that subfield.—The IDC shall be a positive integer equal to or greater than zero.—The ^U_S character shall be used to separate the two information items.—(Only

IAFIS-DOC-01078-9.23 Draft

B-1

Sep. 12July 8May 1327, 2011

Type-1, Type-2, Type-4, Type-7, Type-9, Type-10, Type-13, Type-14, Type-15, Type-16, and Type-17, and Type 99 records will be accepted by the FBI.)

DAI 1.007 – Destination Agency Identifier. <a href="mailto: // Cansi-nist: TransactionDestinationOrganization"

This **mandatory** field shall contain the identifier of the administration or organization designated to receive the transmission.—The size and data content of this field shall be defined by the user and be in accordance with the receiving agency.—This field shall be a nine-byte alphanumeric field.

<u>DAT</u> 1.005 – Date.-_<ansi-nist:TransactionDate>

This **mandatory** field shall contain the date that the transaction was submitted.—The date of submission shall not exceed the current date except when the submission originates from an international contributor located in a time zone that is earlier than the Eastern Time Zone.—This date field shall contain the local date for the region submitting the request.—Edit checks will accept the local date as valid up to one day forward (24 hours) to accommodate the variance between international time zones.

For native encoding, the date shall appear as an eight-digit number in the format CCYYMMDD. The CCYY characters shall represent the year of the transaction; the MM characters shall be the tens and units values of the month; and the DD characters shall be the day in the month.–For example, 19920601 represents June 1, 1992.

For XML encoding, the date is shown as CCYY-MM-DD.–For example, <nc:Date>1992-06-01</nc:Date> represents June 1, 1992.

DCS 1.015 - Directory of Character Sets.-_<ansi-nist:TransactionCharacterSetDirectory>

This optional field is a directory or list of character sets other than 7-bit ASCII that may appear within this transaction. The default character encoding is 7-bit ASCII for native encoding while <u>UTF-8 will be used for XML encoding</u>.—This field shall contain one or more subfields, each with three information items.—The first information item is the three-character identifier for the character set index number that references an associated character set throughout the transaction file.—The second information item shall be the common name for the character set associated with that index number.—The optional third information item is the specific version of the character set used.—In the case of the use of UTF-8, the third optional information item can be used to hold the specific version of the character set used with UTF-8 so that the display terminal can be switched to the correct font family.—The table below is copied from the ANSI/NIST-ITL standard and lists the reserved named character sets and their associated three-character index numbers.—The $_{\rm S}^{\rm S}$ character shall separate the first information item from the second and the second from the third.—The $_{\rm S}^{\rm S}$ separator character shall be used between the subfields.

Directory of Character Sets

Character Set Index	Character Set Name	Description	Formatted Table
000	ASCII	7-bit English (Default)	
001	DeprecatedASCII	8-bit LatinDeprecated	
002	UTF-16 ⁵ UNICODE	16-bit ⁶	
003	UTF-8	8-bit ^{$\overline{2}$}	
4	<u>UTF-32</u>	<u>32-bit⁸</u>	
005 4-127		Reserved for ANSI/NIST	← Formatted Table
		future use	
128-999		User-defined character sets	

DOM 1.013 - Domain Name.-_<ansi-nist:TransactionDomain>

This optional field identifies the domain name for the user-defined Type-2 logical record implementation.–_If present, the domain name may only appear once within a transaction.–_It shall consist of one or two information items.–_The first information item will uniquely identify the agency, entity, or implementation used for formatting the tagged fields in the Type-2 record. An optional second information item will contain the unique version of the particular implementation.–_The default value for the field shall be the North American Domain implementation and shall appear as "1.013:NORAM{US} <u>EBTS 9.3</u>{GS}".

<u>GMT</u> 1.014 – Greenwich Mean Time.-_<ansi-nist:TransactionUTCDate>

This optional field provides a mechanism for expressing the date and time in terms of universal Greenwich Mean Time (GMT) units.–If used, the GMT field contains the universal date that will be in addition to the local date contained in Field 1.005 (DAT).–Use of the GMT field eliminates local time inconsistencies encountered when a transaction and its response are transmitted between two places separated by several time zones.–The GMT provides a universal date and 24-hour clock time independent of time zones. For native encoding, it is represented as "CCYYMMDDHHMMSSZ," a 15-character string that concludes with a "Z."–For XML encoding it is represented as "CCYY-MM-DDTHH:MM:SSZ", a 20-character string with a literal "T" separating the date from the time.–The "CCYY" characters shall represent the year of the transaction, the "MM" characters shall be the tens and units values of the month, and the "DD" character shall be the day of the month; the "HH" characters represent the hour, the "MM" the minute, and the "SS" represents the seconds.– The complete date shall not exceed the current date.

IAFIS-DOC-01078-9.23 Draft

⁵ It has been changed here for clarity, since UNICODE can be expressed in UTF-8, UTF-16 and UTF-32 and code 2 only referred to UTF-16.

⁶ See ISO/IEC 10646-1 and The UNICODE standard.

⁷ See NWG 3629 and The UNICODE standard.

⁸ See The UNICODE standard.

LEN 1.001 - Logical Record Length,

This **mandatory** ASCII field shall contain the total count of the number of bytes in this Type-1 logical record.–Field 1.001 shall begin with "1.001:" followed by the length of the record including every character of every field contained in the record and the information separators. The number of characters added to the record by the LEN field itself shall be included in calculating the value of LEN.

<u>NSR</u> 1.011 – Native Scanning Resolution.-_<ansi-nist:NativeScanningResolutionValue>

This **mandatory** field shall specify the nominal scanning resolution of the AFIS or other image capture device supported by the originator of the transmission.—This field permits the recipient of this transaction to send response data at a transmitting resolution tailored to the NSR (if it is able to do so) or to the minimum scanning resolution.—This field shall contain five bytes specifying the native scanning resolution in pixels per millimeter.—The resolution shall be expressed as two numeric characters followed by a decimal point and two more numeric characters (*e.g.*, 20.00).—This field is needed because the interchange of fingerprint information between systems of the same manufacturer may, in some instances, be more efficiently done at a transmitting resolution specified in this standard.—This field currently applies only to Type-4 and Type-7 records. In the future, this field will be used for other biometric image record information.—For those logical files that do not contain their own scanning resolution fingerprint image records, this field shall be set to '00.00'.

<u>NTR</u> 1.012 – Nominal Transmitting Resolution. <ansi-nist:NominalTransmittingResolutionValue>

This **mandatory** field shall specify the nominal transmitting resolution for the image or images being transmitted.—_This field shall contain five bytes specifying the transmitting resolution in pixels per millimeter.—_The resolution shall be expressed as two numeric characters followed by a decimal point and two more numeric characters (*e.g.*, 20.00).—_The transmitting resolution shall be within the range specified by the transmitting resolution requirement.—_This field currently applies only to Type-4 and Type-7 records. In the future, this field will be used for other biometric image record information.—For those logical files that do not contain their own transmitting resolutionfingerprint image records, this field shall be set to '00.00'.

<u>ORI</u> 1.008 – Originating Agency Identifier.

<ansi-nist:TransactionOriginatingOrganization>

This **mandatory** field shall contain the identifier of the administration or organization originating the transaction.—The size and data content of this field shall be defined by the user and be in accordance with criteria specified by the receiving agency.—For EBTS purposes, this field shall be a nine-byte alphanumeric field.—The first two characters shall be a valid POB code, and the entire ORI shall validate to an NCIC-authorized ORI.—**Note:**—In a submission to the FBI, the submitting agency (usually the CJIS Systems Agency (CSA)) is the **ORI** and the FBI is the **DAI**, while the FBI's response to the submission will show the FBI as the **ORI** and the submitting agency as the **DAI**.—(See also Appendix C for the definition of **CRI**.)

Formatted: Font color: Auto, Not Superscript/ Subscript

Formatted: Space After: 6 pt, Line spacing: single, Keep with next, Tab stops: Not at -0.75° + -0.5° + 0° + 0.5° + 1° + 1.5° + 2° + 2.5° + 3° + 3.5° + 4° + 4.5° + 5° + 5.5° + 6° + 6.5° + 7° + 7.5° + 8°

Formatted: Font: Bold, Underline

Formatted: Font: Bold, Font color: Auto, Not Superscript/ Subscript

Formatted: Keep with next

Formatted: Keep with next

Formatted: No underline, Font color: Auto, Not Superscript/ Subscript Formatted: Space After: 6 pt, Keep with next Formatted: Font: Bold, Italic

IAFIS-DOC-01078-9.23 Draft

B-4

<u>Sep. 12July 8May 1327</u>, 2011

<u>PRY</u> 1.006 – Transaction Priority.-_<ansi-nist:TransactionPriorityValue>

When this optional field is used, it shall contain a single information character to designate the urgency with which a response is desired.—The values shall range from 1 to 4, with "1" denoting the highest priority.—The default value shall be "4" if no value is indicated.—In the future, this field will be expanded to include the values 5 to 9. Please note, the priority field for latent search transactions is PRI 2.076.

TCN 1.009 - Transaction Control Number.-_<ansi-nist:TransactionControlIdentification>

This **mandatory** field shall contain the Transaction Control Number as assigned by the originating agency.—A unique control identifier shall be assigned to each transaction.—For any transaction that requires a response, the respondent shall refer to this identifier in communicating with the originating agency.—This field shall be a 10- to 40-byte alphanumeric-special (ANS) field.

<u>TCR</u> 1.010 – Transaction Control Reference. <ansi-nist:TransactionControlReferenceIdentification>

This field shall be used in responses only to refer to the Transaction Control Number of a previous transaction involving an inquiry or other action that required a response.—This field is **mandatory** for such responses.—This field shall be a 10- to 40-byte alphanumeric-special (ANS) field.

TOT 1.004 - Type of Transaction.-_<ebts:TransactionCategoryCode>

This **mandatory** field shall contain an identifier, designating the type of transaction and subsequent processing that this logical file should be given. When using the XML encoding, the sender must designate the Type of Transaction (TOT) in the <ebts:TransactionCategoryCode> element, located within the <ebts:TransactionAugmentation> element of the Type-1 Record, to specify which process is to be followed.-_Additional TOT codes may be added to accommodate interagency information sharing by prior arrangement with the FBI. These will begin with the prefix "EXT:" and must be between seven and nine characters, including the prefix.

<u>VER</u> 1.002 – Version Number.-_*<ansi-nist:TransactionMajorVersionValue>_and <ansi-nist:TransactionMinorVersionValue>_*

This **mandatory** four-byte ASCII field shall be used to specify the version number of the ANSI/NIST-ITL Standard for Information Systems, ANSI/NIST-ITL 1-2007, *Data Format for the Interchange of Fingerprint, Facial, & Scar Mark & Tattoo (SMT) Information*, implemented by the software or system creating the file.— The format of this field shall consist of four numeric characters.— The first two characters shall specify the major version number.— The last two characters shall be used to specify the minor revision number.— The initial revision number for a version shall be "00."—The original 1986 standard would be considered the first version or "0100."—The entry in this field for this 1993 approved standard shall be "0200."—With the addition of the Type-10 logical record by the Addendum to the ANSI/NIST-ITL Standard, *Data Format for the Interchange of Fingerprint, Facial, & SMT Information (ANSI/NIST-ITL 1a-1997)*, the entry in this field shall be "0201."—For transactions compliant with the ANSI/NIST-ITL 1-2007, the version shall be "0400." The ANSI/NIST-ITL 2011 shall be indicated as

IAFIS-DOC-01078-9.23 Draft

B-5

Formatted: Keep with next

Formatted: Keep with next

Formatted: No underline, Font color: Auto, Not Superscript/ Subscript

<u>Sep. 12July 8May 1327</u>, 2011

<u>"0500."</u> The XML encoding for this field breaks the information into separate major and minor version number fields.

IAFIS-DOC-01078-9.23 Draft

<u>Sep. 12July 8May 1327</u>, 2011

											1	Formatted Table
												Formatted
		-	P-11. D 1 F%-14 T %-4	f T	- 1 (T			1			d'	Formatted
			Fable B-1 Field List	for Type	e-1 (1rai	isaction) L	ogica	II Kec	oras			Formatted
					Field Size n	er Occurrence			Max. Bytes			Formatted
					(not includ	ing Character	~		Including			Formatted
	a	Field		Character	Sepa Min.	rators) Max.	Occur Min.	Max.	Character Separators &		Special Characters	Formatted
entifier LEN	Condition M	No. 1.001	Field Name LOGICAL RECORD	Type N	2	3	1	1	Field No. 10	Example Data 1.001:230 <gs></gs>	Allowed	Formatted
			LENGTH								į,	Formatted
VER CNT	M M	1.002	VERSION FILE CONTENT	N	4	4	1	1	11 54	1.002:0400 <gs> 1.003:1<us>15<rs>2<us>00<</us></rs></us></gs>	▲ // ▲/	Formatted
CNI	м	1.003	FILE CONTENT	N	4	0	2	8	54	RS>4 <us>01<rs>4<us>02<r< td=""><td></td><td>Formatted</td></r<></us></rs></us>		Formatted
										S>4 <us>03<rs>4<us>04<rs< td=""><td></td><td></td></rs<></us></rs></us>		
										>4 <us>05<rs>4<us>06<rs>4 <us>07<rs>4<us>08<rs>4<</rs></us></rs></us></rs></us></rs></us>		Formatted
									US>09 <rs>4<us>10<rs>4<u< td=""><td>11</td><td>Formatted</td></u<></rs></us></rs>	11	Formatted	
										S>11 <rs>4<us>12<rs>4<us >13<rs>4<us>14<gs></gs></us></rs></us </rs></us></rs>		Formatted
TOT	М	1.004	TYPE OF	А	3	5	1	1	12	1.004:CAR <gs></gs>		Formatted
DAT	М	1.005	TRANSACTION DATE	N	8	8	1	1	15	1.005:20080327 <gs></gs>	+	Formatted
PRY	0	1.005	TRANSACTION	N	1	2	0	1	9	1.006:1 <gs></gs>	*	Formatted
DAI	М	1.007	PRIORITY DESTINATION AGENCY	AN	9	9	1	1	16	1.007:DCFBIWA6Z <gs></gs>	*	Formatted
ORI	M	1.008	ORIGINATING AGENCY IDENTIFIER	AN	9	9	1	1	16	1.008:NY0303000 <gs></gs>	A.	Formatted
TCN	М	1.009	TRANSACTION	ANS	10	40	1	1	47	1.009:1234567890 <gs></gs>	Any A	Formatted
			CONTROL NUMBER								printable 7- bit ASCII	Formatted
											character is	Formatted
TCR	0	1.010	TRANSACTION	ANS	10	40	0	1	47	1.010:1234567890 <gs></gs>	Any 🔩 📉	Formatted
			CONTROL REFERENCE								printable 7-	Formatted
											character is allowed.	Formatted
NSR	М	1.011	NATIVE SCANNING	NS	5	5	1	1	12	1.011:20.00 <gs></gs>	Period	Formatted
NTR	М	1.012	RESOLUTION NOMINAL	NS	5	5	1	1	12	1.012:20.00 <gs></gs>	allowed.	Formatted
			TRANSMITTING RESOLUTION		-	-					allowed.	Formatted
DOM	0	1.013	DOMAIN NAME	AN	*	*	0	1	*	1.013:NORAM <us><gs></gs></us>	4 11	Formatted
GMT	0	1.014	GREENWICH MEAN TIME	AN	15	15	0	1	22	1.014:20061025132400Z <gs></gs>	1/1/	Formatted
DCS	0	1.015	DIRECTORY OF	ANS	*	*	0	*	*	1.015:003 <us>UTF-8<us>8-</us></us>	< (1) 1	Formatted
Nolin	vite defined	Unda	CHARACTER SETS r the Condition column:-	$\Omega = option$	nal: M = m	andatory: C =	condi	tional	see notes	bit <fs></fs>		Formatted
			lumn:- A = alpha; B = b						see notes.		1861	Formatted

* Under the character type column: $_A = alpha; B = binary; N = numeric; S = special characters.$

IAFIS-DOC-01078-9.23 Draft

B-7

<u>Sep. 12July 8May 1327</u>, 2011

Formatted	[52]
Formatted	[53]
Formatted Table	[51]
Formatted	[54]
Formatted	[55]
Formatted	[56]
Formatted	[57]
Formatted	[58]
Formatted	[59]
Formatted	[60]
Formatted	[61]
Formatted	[62]
Formatted	[63]
Formatted	[64]
Formatted	[65]
Formatted	[66]
Formatted	[67]
Formatted	[68]
Formatted	[69]
Formatted	[70]
Formatted	[71]
Formatted	[72]
Formatted	[73]
Formatted	[74]
Formatted	[75]
Formatted	[76]
Formatted	[77]
Formatted	[78]
Formatted	[79]
Formatted	[80]
Formatted	[81]
Formatted	[82
Formatted	[83]
Formatted	[84]
Formatted	[85]
Formatted	[86]
Formatted	[87]
Formatted	[88]
Formatted	[89]
Formatted	[90]
Formatted	[91]
Formatted	[92]
Formatted	[93]
Formatted	[94]
Formatted	[95]

APPENDIX C - DESCRIPTORS AND FIELD EDIT SPECIFICATIONS FOR TYPE-2 LOGICAL RECORDS

This appendix will contain the descriptions and field specifications for the Type-2 record being included with a transaction being submitted.—Section 1 gives general information that will be applied to all fields listed in this appendix.—Section 2 provides an alphabetic order of the fields being used in this record type giving the details of what is necessary to satisfy the requirements for the field.—Section 3 contains the tables summarizing the fields in field number order.

1.0 User-Defined Data

Table C-1 summarizes the content of each of the fields in the Type-2 record in the native encoding format. The field sizes do not account for any separator characters.—Table C-2 summarizes the content and order for each element of the XML schema for the Type-2 record.

Some Type-2 elements have their origins as contributor-supplied data.- User-defined data is that subset of contributor-supplied data that will not be stored in any CJIS files for later search or retrieval purposes.- User-defined data will not be validated (with several exceptions), and therefore may in general consist of any printable 7-bit ASCII character:-*i.e.*, *free text.*-This includes the ASCII (decimal) codes 07 (BEL) through 13 (CR) and 32 (SP) through 127 (DEL), inclusive.-Separator characters are not part of the printable character set.

The following list gives those Type-2 elements that the FBI treats as being user-defined:-_ATN, SCO, OCA, SID, OCP, EAD, RES, CRI, IMA, CIDN, and TAA.-_In this list, SID, TAA, and CRI may not always be free-text.-_In criminal transactions, these fields must contain valid formats, as specified further in this appendix.-_Occasionally, other restrictions are specified as required in the data dictionary section.-_If the contributor supplies data in any of these fields in a submission or search, the data will be returned in the corresponding response.

The RAP, RET, REC, TAA, and ULF are examples of flag fields taking values of positive = "Y" and negative = "N."_The negative value should not, in general, be submitted unless otherwise described in a specific definition. For XML encoding, these are represented as Boolean values.

New Geographic Locator fields (DATUM_ID 2.307, GEO_CORD 2.306, & GEO_TIME 2.305) have been borrowed from the DoD EBTS and added to the CJIS EBTS with the following field tags: GEO_TIME 2.2025, GEO_CORD 2.2026, and DATUM_ID 2.2027.—Their use is to aid in facilitating the need for Mobile ID units to provide the location from which a set of images have been captured.—The definitions have been added to the data dictionary along with Section 3.0 of this appendix and will be considered 'Future Capability' until the fields are implemented.

1.1– Date Fields

Date fields <u>must be valid dates and are</u> in accordance with the<u>at</u> requirements stated below.-In general, the format for date fields is the following:

• A date is shown as an 8-digit numeric field of the format CCYYMMDD, where:

IAFIS-DOC-01078-9.23 Draft

<u>Sep. 12July 8May 1327</u>, 2011

- CC (Century) must be 19 or 20
- YY (Year) must be 00 to 99
- MM (Month) must be 01 to 12
- DD (Day) must be 01 to the limit defined by the month and year (*e.g.*, DD may be 29 for MM = 02 in leap years).

For example 19921201 represents December 1, 1992.

Since dates find a variety of uses in EBTS transactions, each use may have specific format restrictions or special edits.—For specific format restrictions or special edits, see the individual date field entries in this appendix.

1.2-XML Encoding

In the following Section 2.0 Data Dictionary, the XML top level tag name is being included after the name of the field along with any special encoding that would be different from the native encoding format.—Table C-2 summarizes the XML encoding format in hierarchical order.

Specifications for the ANSI/NIST-ITL Type-2 Record require substitution of the abstract element, <itl:DomainDefinedDescriptiveTextDomainDefinedDescriptiveDetail> with a user-defined structure. EBTS provides the substitution element <ebts:DomainDefinedDescriptiveFields> to represent the EBTS Type-2 Record. The ANSI/NIST-ITL <u>2-20081-2011</u> standard also provides for inclusion of user-specific data (e.g., for use in intrastate transactions) by creating the abstract type element <itl:OtherDescriptiveTextOtherDescriptiveDetail>.-_Consequently, EBTS users may take advantage of the EBTS-provided substitution element <ebts:StateDefinedFields>. Individual data elements within this field must be well-formed XML and contain ASCII data values. These elements are user-definable; their size and content shall be defined by the user and be in accordance with the receiving agency.-_Currently, these data elements will be ignored when included in the transactions submitted to CJIS/FBI.

The XML encoding requires some deviations from the traditional native format, in both structure *and content*.

Structurally, elements with multiple data items that are natively represented as a single concatenated string are instead placed in separate fields. For example, and entire name would be held in a single string in AKA in the legacy format, while the XML encoding would break this into separate elements for First, Middle, and Last.

Additionally, data items that are related and/or have dependencies on one another may be represented by a nested XML structure, in order to convey this relationship. For example, the concept of a "finger" is represented by using one of the complex elements <itl:FingerprintImageFingerMissing> or <ebts:FingerprintImageFinger>. Each element contains all the EBTS fields relating to an individual finger. See Table C-2 for further information.

In regards to content, the XML encoding has a few differences from the native format in the allowed data. Boolean or "flag" values are represented "true" and "false." Also, in keeping with the rules of XML, there are a few special characters which must be "escaped." These are:

Formatted: No underline, Font color: Black, Not Superscript/ Subscript Formatted: Space Before: 0 pt, After: 0 pt

IAFIS-DOC-01078-9.23 Draft

C-2

<u>Sep. 12<mark>July 8</mark>May 1327</u>, 2011

Character	Escape Sequence
&	&
<	<
>	>
"	"
•	'

Additionally, NIEM-conformant date fields are used to represent dates. The format is the following:

- A date is shown as CCYY-MM-DD, where:
- CC (Century) must be 19 or 20
- YY (Year) must be 00 to 99
- MM (Month) must be 01 to 12
- DD (Day) must be 01 to the limit defined by the month and year (*e.g.*, DD may be 29 for MM = 02 in leap years).

For example <nc:Date>1992-12-01</nc:Date> represents December 1, 1992.

2.0-Data Dictionary

ACN 2.071 - Action to be Taken.-_<ebts:TransactionActionText>

AGR 2.023 - Age Range.-<nc:PersonAgeMeasure>

This field will be used to give an estimated age range may be entered using a pair of two-digit age numbers.—For the native encoding of this field, the first two digits shall represent the minimum age, and the second two the maximum age.—There shall be no separator character used between the ages. For the XML encoding, there will be two subfields defined for the minimum and maximum range.

AKA 2.019 - Aliases.-_<ebts:PersonAlternateName>

This 3-to-30 alpha-numeric special (ANS) field contains alias names of the subject.-_Up to ten aliases may be provided.

For the native encoding of this field, each alias will be separated from one another by the $\frac{R}{S}$ character.–AKA may contain a comma, hyphen, or blank as special characters.–The format shall be the surname followed by a comma (,), followed by the given name(s) separated by a space.

IAFIS-DOC-01078-9.23 Draft

<u>Sep. 12July 8May 1327</u>, 2011

The following restrictions and exceptions to the general format apply (the first three apply only to the native encoding):

- 1. Minimum length is three bytes in the following sequence:-_alpha, comma, alpha.
- 2. A comma must be followed by a minimum of one alpha character.
- 3. A blank before or after comma is invalid.
- 4. A hyphen in first and last position of any name segment is invalid.
- 5. Two consecutive blanks or hyphens between characters are invalid.

AMP 2.084 - Amputated or Bandaged.-_<itl:FingerprintImageFingerMissing>

This repeating field contains information about amputated or bandaged fingerprints in an EBTS submission.—The field is composed of repeating sets of two subfields:

- Finger Position (FGP)
- Amputated Or Bandaged Code (AMPCD).

This field is to be used any time there are fewer than ten printable fingers in a tenprint submission for finger positions 1–10 or positions 11–15 to specify when no slap fingerprint images are provided in the finger positions (ex. Entire right hand is not printed). A partially amputated finger should be printed and be marked amputated, XX.–If the finger's image is missing for any reason, (for example, when the arresting agency did not specify a reason in its submission to the State Identification Bureau) the UP code should be used.–This field is used to tell AFIS which finger positions need to characterized.–The UP code should only be used when the entire image is not provided for fingerprints in the submission.–This code will indicate that AFIS should ignore this image and not include the image in the matching process.

For the native encoding, the two-character finger position code is followed by the U_S separator and the amputated or bandaged code.—Each set of fingers/amp codes shall be separated by the R_S separator.—Two characters represent each finger number as follows:

Finger Position	FGP
Right thumb	01
Right index	02
Right middle	03
Right ring	04
Right little	05
Left thumb	06
Left index	07
Left middle	08
Left ring	09
Left little	10
Plain right thumb	11
Plain left thumb	12
Plain right four fingers	13
Plain left four fingers	14
Plain left and right thumbs	15

	Formatted: Don't keep with next, D lines together)on't keep						
1	Formatted Table							
	Formatted: Don't keep with next, Don't keep lines together							
	Formatted: Indent: Left: 0", First line: 0", Widow/Orphan control, Don't keep with next, Don't keep lines together, Tab stops: Not at $-0.75^{\circ} + -0.5^{\circ} + 1^{\circ} + 2^{\circ} + 2.5^{\circ} + 3^{\circ} + 3.5^{\circ} + 4^{\circ} + 4.5^{\circ} + 5.5^{\circ} + 6^{\circ} + 6.5^{\circ} + 7^{\circ} + 7.5^{\circ} + 8^{\circ} + 8.5^{\circ}$							
	Formatted: Don't keep with next, Don't keep lines together							
	Formatted: Indent: Left: 0", First line: 0", Widow/Orphan control, Don't keep with next, Don't keep lines together, Tab stops: Not at $-0.75^{\circ} + -0.5^{\circ} + 1^{\circ} + 2^{\circ} + 2.5^{\circ} + 3^{\circ} + 3.5^{\circ}$ $+ 4^{\circ} + 4.5^{\circ} + 5^{\circ} + 5.5^{\circ} + 6^{\circ} + 6.5^{\circ} + 7^{\circ}$ $+ 7.5^{\circ} + 8^{\circ} + 8.5^{\circ}$							
	Formatted: Don't keep with next, D lines together)on't keep						
\$1 I)	Formatted	[96]						
観り	Formatted	[97]						
附的	Formatted	[98]						
防崩	Formatted	[99]						
保護	Formatted	[[100]						
	Formatted	[101]						
	Formatted	[102]						
	Formatted	[[103]						
	Formatted	[[104]						
	Formatted	[105]						
	Formatted	[106]						
	Formatted	[107]						
	Formatted	[108]						
	Formatted	[109]						
	Formatted	[110]						
"	Formatted	[111]						
	Formatted	[[112]						
"!!	Formatted	[113]						
	Formatted	[114]						
11	Formatted	[[115]						
11	Formatted	[116]						
	Formatted	[117]						
	Formatted	[118]						
	Formatted	[119]						
1	Formatted	[[120]						

Sep. 12July 8May 1327, 2011

IAFIS-DOC-01078-9.23 Draft

Note:-_When codes 13 – 15 are included, the entire block is missing.

The following is a list of allowable indicators for the AMPCD:

Descriptor	AMPCD
Amputation	XX
Unable to print (e.g.,	UP
bandaged)	

The following example indicates that the third finger is amputated and that the ninth finger print was unavailable or not submitted.

$2.084:03^{U}_{S}XX^{R}_{S}09^{U}_{S}UP^{G}_{S}$

AMP 2.084

<itl:FingerprintImageFingerMissing> --FGP 2.084A ---<ansi-nist:FingerPositionCode>9</ansi-nist:FingerPositionCode> --AMPCD 2.084B

--<itl:FingerMissingCode>UP</itl:FingerMissingCode>

</itl:FingerprintImageFingerMissing>

ASL 2.047 – Arrest Segment Literal.-<j:Arrest>

This field is made up of the following subfields:

- Date of Offense (DOO)
- Arrest Offense Literal (AOL).

The AOL is a free text description of an offense charged on an arrest.—The first character of the AOL text must not be blank.—Each AOL should have a corresponding DOO.—The DOO shall appear as an eight-digit number as specified in Section 1.1 of this appendix.—The DOO shall not exceed the current date except when the submission originates from an international contributor located in a time zone earlier than the Eastern Time Zone.—This date field shall contain the local date for the region submitting the request.—CJIS has edit checks in place to allow for the acceptance of the local date as valid up to 24 hours in advance to accommodate the variance between international time zones.—Up to 40 occurrences of the ASL are allowed. For the native encoding format, each occurrence of the ASL shall be separated by the ^R_S separator character.—The DOO shall be separated from the AOL by the ^U_S separator character.—A DOO is prohibited without a corresponding AOL offense.—If a DOO is not present, a ^U_S character separator shall still be used.

The following native coding example indicates more than one occurrence of the AOL field using DOO:

 $2.047{:}19940915^U_{S}DUI^R_{S}19940920^U_{S}POSSESSION \ OF \ FIREARMS^G_{S}$

IAFIS-DOC-01078-9.23 Draft

<u>Sep. 12July 8May 1327</u>, 2011

ATN 2.006 - "Attention" Indicator.-_<nc:CaveatText>

This alphanumeric-special field shall contain a designation of the individual to whose attention a response is to be directed.—Periods shall not be used (*e.g.*, Det. J. Q. Public shall be entered as DET J Q PUBLIC).—The value of ATN returned to the submitter is the value submitted.

ATR 2.2032 – Audit Trail Record. <ebts:AuditTrailRecord/> (NGI Increment 3)

This repeating record contains the information associated with the dissemination of the owner's images. – The following are the subfields included for each requested image:

1) ORI of the originator that received the image,

2) Date the images were disseminated,

3) TOT used to acquire the image set,

4) BSI of the image,

5) IMT of the image,

6) FNR of the image (supports fingerprint and palmprint position codes),

7) PPD of the supplemental image when FNR equals supplemental (19).

The FNR and PPD subfields are present in ATR to identify the image within the biometric set that was disseminated when the entire set was not returned.

BSI 2.2029 Biometric Set Identifier.

This numeric field will uniquely identify a fingerprint set, palmprint set, or a supplemental print set as described in Appendix P.

BIA 2.2031 – Biometric Image Available. <*ebts:BiometricImageAvailableIndicatorCode*>(NGI Increment 3)

This field will indicate the existence of available biometric images (fingerprint, palmprint, supplemental print, facial photo, and SMT photo) for an Identity in the NGI AFIS/FBI repository.

Allowable BIA values are shown in the table below.– The following abbreviations are used in the table for each image type: FP – Fingerprint, PP – Palmprint, SP – Supplemental Print, PHF – Photo Facial, and PSMT – Photo Scar, Mark, & Tattoo.

BIA Code Velues

BIA Code Values						
Biometric Image(s) Available	<u>Value</u>	Biometric Image(s) Available	<u>Value</u>			
None	<u>0</u>	<u>PSMT</u>	<u>16</u>			
<u>FP</u>	<u>1</u>	<u>FP, PSMT</u>	<u>17</u>			
<u>PP</u>	2	PP, PSMT	<u>18</u>			
<u>FP, PP</u>	<u>3</u>	FP, PP, PSMT	<u>19</u>			
<u>SP</u>	<u>4</u>	<u>SP, PSMT</u>	<u>20</u>			
<u>FP, SP</u>	<u>5</u>	<u>FP, SP, PSMT</u>	<u>21</u>			
PP, SP	<u>6</u>	PP, SP, PSMT	<u>22</u>			
<u>FP, PP, SP</u>	<u>7</u>	FP, PP, SP, PSMT	<u>23</u>			

--- Formatted: None

IAFIS-DOC-01078-9.23 Draft

C-6

<u>Sep. 12July 8May 1327</u>, 2011

Formatted: Space After: 0 pt Formatted: Font: Not Bold, No underline

Biometric Image(s) Available	<u>Value</u>	Biometric Image(s) Available	<u>Value</u>
PHF	<u>8</u>	PHF, PSMT	<u>24</u>
FP, PHF	<u>9</u>	FP, PHF, PSMT	<u>25</u>
PP, PHF	<u>10</u>	PP, PHF, PSMT	<u>26</u>
FP, PP, PHF	<u>11</u>	FP, PP, PHF, PSMT	<u>27</u>
<u>SP, PHF</u>	<u>12</u>	<u>SP, PHF, PSMT</u>	<u>28</u>
FP, SP, PHF	<u>13</u>	FP, SP, PHF, PSMT	<u>29</u>
PP, SP, PHF	<u>14</u>	PP, SP, PHF, PSMT	<u>30</u>
FP, PP, SP, PHF	<u>15</u>	FP, PP, SP, PHF, PSMT	<u>31</u>

<u>BID 2.2028 – Biometric Image Description. <ebts:BiometricImageDescription> (NGI Increment 3)</u>

This repeating set contains information about biometric images the user is requesting in the submission. – Each repeating set consists of the following subfields:

- 1. UCN of the identity or latent record,
- 2. IMT image type of the image to be retrieved,
- 3. BSI of the biometric set to be retrieved,
- 4. FNR is the fingerprint or palmprint position code of the image to be retrieved,
- 5. PPD of the supplemental image to be retrieved when FNR equals supplemental (19), allowable values of: EJI, TIP, FV1, FV2, FV3, or FV4, PRX, DST, and MED (See Table P-1).
- SCNA (legacy identifier) of the latent record

BSI 2.2029 – Biometric Set Identifier. <ebts:BiometricSetIdentifierID> (NGI Increment 3)

This numeric field will uniquely identify a fingerprint set, palmprint set, or a supplemental print set as described in Appendix P.

CAN 2.064 - Candidate List.-_<ebts:TransactionCandidateList>

This grouped field shall contain a candidate list.- It is composed of two subfields:

- Universal Control Number (UCN)
- Name (NAM)

For native encoding, each field will be separated by a ^U_S separator and will be provided for each candidate in the list.–Commas, hyphens, and blanks are allowed in the NAM subfield as specified in the NCIC Code Manual.–Each UCN and NAM set shall be separated from the next by the ^R_S separator character. For XML encoding, a new element has been added for coordinating the images with candidates in this list via the ICD in each image record included.

IAFIS-DOC-01078-9.23 Draft

C-7

<u>Sep. 12July 8May 1327</u>, 2011

Formatted: NGI_Body Text, Space After: 0 pt, Numbered + Level: 1 + Numbering Style: 1, 2, 3, ... + Start at: 1 + Alignment: Left + Aligned at: 0.25" + Tab after: 0.5" + Indent at: 0.5",

Formatted: Font: Not Bold, No underline

Formatted: NGI_Body Text, Space After: 0 pt, Tab stops: Not at 0.5"

- - Formatted: Keep with next

Tab stops: 0.5", Left

Formatted: Left

Note:-_The UCN can contain an FBI number (FNU) if appropriate for that record.

<u>CCN</u> 2.094 – Court Case Number.-_<*j:CourtEventSequenceID*> (Future Capability)

This is a unique number assigned by the state or federal court system to identify a specific court event occurrence in a subject identity history record.—The CCN is an optional element that may assist in matching the submitted disposition data to the correct court cycle.—If present in the submission, this field should be returned in the response.—Any printable 7-bit ASCII character with the exception of a period (.) is acceptable.—Embedded blanks are not permitted.—A CCN must not begin with a blank.

CFS 2.077 Cancel Friction Ridge Search. _<ebts:TransactionCancelFingerprintSearchID>

This field will contain the information required to cancel a latent friction ridge search previously submitted to CJIS. _This field will contain unique identifier numbers (AFIS/FBI uses the AFIS Segment Process Control Number) for all searches to be canceled. _The response to this request will contain the same information for all searches that were canceled. _Only searches that are still pending will be canceled (searches completed or in progress may not be canceled).

Note: _As the design of NGI takes over the Latent Processing, the LSMQ & LSMR transactions will not be included as the increased response times will make it impossible to receive an accurate report. _Therefore in the next version of this standard, this field will be retired.

<u>CIDN</u> 2.2022 – Contributor Assigned Identification Number. <ebts:ContributorAssignedIdentificationNumber>

This field is the unique number assigned to a single biographic search by the contributor.— This field shall contain ten bytes of alphanumeric data.— This is a field in a Type-2 biographic search request (EQHR).

<u>CIN</u> 2.010 – Contributor Case Identifier Number. <ebts:ContributorCaseIdentificationNumber>

This grouped free-text field is a 48-byte (maximum) alphanumeric-special assigned by the contributor to uniquely identify a latent case.—It consists of:

- a literal subfield Contributor Case Prefix (CIN_PRE) of up to 24 characters (*e.g.*, "Incident #," "Laboratory Number," "Investigation No.")
- the Contributor Case Identifier subfield (CIN_ID) of up to 24 characters.

<u>CIX</u> 2.011 – Contributor Case Identifier Extension. <*ebts:ContributorCaseExtensionIdentification>*

This field is a two-byte to four-byte numeric supplement to the Case Identifier Number that allows multiple searches to be associated with the same case.—The CIX shall be used only in conjunction with the CIN.

Formatted: Keep with next, Keep lines together

IAFIS-DOC-01078-9.23 Draft

<u>Sep. 12July 8May 1327</u>, 2011

Formatted: Keep with next

CNL 2.2033 – Candidate Investigative List. <ebts:transactioncandidatelist> (NGI</ebts:transactioncandidatelist>	*	Formatted: Keep with next
Increment 3)		
This field replaces the legacy CAN field in the SRL.– This record set contains details about the candidates returned from an investigative search. This field supports a repeating set of the		
following subfields:		
1. UCN of the candidate (FRIF or ULF member).		
2. NAM indicates the name of the subject,		
3. BSI of the candidate image.		
4. IMT of the candidate image,		
5. FGP of finger or palm.		
6. PPD of the supplemental image when FGP equals supplemental (19),	*	Formatted: Numbered + Level: 1 +
7. MSC indicates the match score of the candidate-,		Numbering Style: 1, 2, 3, + Start at: 1 + Alignment: Left + Aligned at: 0.25" + Tab after: 0.5" + Indent at: 0.5"
8. BIA indicates the available biometric image types for the candidate,		
9. NDR of candidate when candidate found in an SPC file,		
10. IDC is the Image Designation Character,		
11. NOT provides owning ORI information when no image is available for candidate.		
A		Formatted: Font: Not Bold, No underline
<u>CRI</u> 2.073 – Controlling Agency Identifier <u></u> <ebts:recordcontrollingagency></ebts:recordcontrollingagency>		
In Criminal and Civil transactions, the first instance of this field shall contain the originating		
agency identifier (ORI) of the organization controlling the transaction when that organization is different than the one submitting the transaction (<i>e.g.</i> , the CJIS Systems Agency, or CSA).		
When the controlling agency has the same ORI as the CSA, both the ORI and CRI fields shall be	e	

submitted with the same identifier.- In criminal transactions, the CRI will usually refer to the booking station that has submitted the subject's fingerprint card or photo to be transmitted through the CSA to the FBI.-For Civil submissions, this field may be user-defined in accordance with predefined parameters and must be validated through the field specification edits and the format of an NCIC-authorized ORI.- The FBI uses the first instance of CRI in any transaction that would modify criminal records as the authority to do so.- When a Civil transaction is an Hidentification to a criminal subject and the first instance of the submitted CRI is not an authorized ORI, the ORI of the State Identification Bureau that submitted the transaction will be used in its stead .- The second and third instances of CRI, when sent, are treated as userdefined fields.- (See also Appendix B for definitions of ORI and DAI.)- The CRI returned is otherwise the same as was submitted unless the submitting agency has used a deleted or retired CRI, in which case its replacement will be used.- For EBTS purposes, this field shall be a ninebyte alphanumeric field.- The first two characters shall be a valid alpha-character POB code, which represents the state or country in which the agency is located, and the entire CRI shall validate to an NCIC-authorized ORI .- For federal agencies, the first two characters should coincide with its respective headquarters or office ORI.-If an agency is submitting for an entity outside of its respective state, the channeling agency need only ensure that submitted CRIs represent valid ORIs that have been added to the CJIS Computerized Contributor Address file.

IAFIS-DOC-01078-9.23 Draft

<u>Sep. 12July 8May 1327</u>, 2011

For the UHN TOT, the CRI contains the ORI of the search transaction for which a hit generates the unsolicited notification.

<u>CRN</u> 2.085 – Civil Record Number.-_<ebts:CivilRecordIdentification>

A unique identifier assigned to each Civil Subject Record.

<u>CSF</u> 2.2006 – Cascaded Search Flag.-<u>(Future Capability)</u> <ebts:RecordCascadedSearchCode>-<u>(Future Capability)</u>

This two-digit alpha field is used to flag a Special Population Cognizant (SPC) File record of interest that is to be subjected to cascaded searches from the Criminal File (CR), the Civil File (CI), or Both (BO).–In the event a cascaded search record hits a flagged record, a separate response will be sent to the owner (ORI) of the SPC File for candidate image comparison.

CSL 2.051 - Court Segment Literal.-_<j:ChargeDisposition>

The CSL field is made up of the following subfields

- The Court Disposition Date (CDD) is the date a court count was disposed of by the court. The CDD shall appear as an eight-digit number as specified in Section 1.1 of this appendix.-_The CDD shall not exceed the current date except when the submission originates from an international contributor located in a time zone earlier than the Eastern Time Zone.-_This date field shall contain the local date for the region submitting the request.-_Edit checks will accept the local date as valid up to 24 hours forward to accommodate the variance between international time zones.
- The Court Offense Literal (COL) contains free text description of an offense charged in a court count.— The first character of the COL must not be a blank.
- The Other Court Sentence Provision Literal (CPL) contains free-text information on sentence provisions.

Up to 40 occurrences of the CSL are allowed.– Each occurrence in the native encoding of the CSL shall be separated by the $_{S}^{R}$ separator character.– A CDD (if available), followed by a COL, followed by a CPL, each separated by a $_{S}^{U}$ separator character must be present for each occurrence of the CSL field.– If the CDD is not available, a $_{S}^{U}$ separator character alone shall be used immediately after the field tag or preceding $_{S}^{R}$ separator character.– COL is mandatory while the CDD and CPL are optional.– When a provision (CPL) is included, then the date the provision was made (CDD) may optionally be given.

When submitting a custody tenprint, use this field for custody information.—In the event that there is no arrest information available when submitting a custody tenprint, the COL and CDD must be copied to the corresponding AOL and DOO fields of the Arrest Segment Literal (ASL), which is mandatory in all criminal tenprint submissions.

The following is a native encoding example of the CSL with multiple occurrences:

2.051:19940930^U_SDUI^U_S5 DAYS JAIL, PAY COURT COSTS^R_S19940930^U_SPOSSESSION OF FIREARMS^U_S10 DAYS JAIL, PAY COURT COSTS, \$50^G_S

IAFIS-DOC-01078-9.23 Draft

C-10

Formatted: Keep with next

Formatted: Font: Not Bold, No underline, Font color: Auto, Not Superscript/ Subscript

Sep. 12July 8May 1327, 2011

The following is a native encoding example of the CSL when the first of two CDDs are not available:

$2.051 \substack{, 0 \ S}{}^UDUI_S^U5$ DAYS JAIL, PAY COURT COSTS $_S^R19940930_S^UPOSSESSION$ OF FIREARMS $_S^U10$ DAYS JAIL, PAY COURT COSTS, $\$50_S^G$

<u>CSR</u> 2.048 – Civil Search Requested Indicator. <ebts:TransactionCivilSearchRequestIndicator

This field shall contain a "Y" if a search of the Civil File is desired at the completion of the Criminal File search. For XML encoding, this field is represented as a Boolean value.

<u>CST</u> 2.061 – Case Title.-_<ebts:CaseTitleText>

This field identifies the Latent Case.-It will include information concerning the case, and it must include the offense type.

CTZ 2.021 - Country of Citizenship. <ebts:PersonCitizenshipCode>

This field contains two-letter abbreviation for the name of the country of which the subject is a citizen.—Entry must be a valid country code from the NCIC State and Country Data Code Table found in Appendix O.

<u>DATUM_ID</u> 2.2027 – Geographic Coordinate Datum.

<ebts:GeographicCoordinateDatumCode>-__(Future Capability)

This field contains an identifier for the datum used to express the coordinates provided in GEO_CORD.–If this field is absent with the GEO_CORD present, then the default datum is WGS-84 / NAD-83.–Possible values for the Datum subfield:

Datum ID	Description		
AIRY	Airy		
AUST	Australian		
BES	Bessel 1841		
BESN	Bessel 1841 (Nambia)		
CLK66	Clarke 1866		
CLK80	Clarke 1880		
EVER	Everest		
FIS60	Fischer 1960 (Mercury)		
FIS68	Fischer 1968		
GRS67	GRS 1967		
GRS80	GRS 1980		
HELM	Helmert 1906		
HOUG	Hough		
INT	International		
KRAS	Krassovsky		
AIRYM	Modified Airy		

IAFIS-DOC-01078-9.23 Draft

Formatted: Keep with next

Sep. 12July 8May 1327, 2011

Datum ID	Description		
EVERM	Modified Everest		
FIS60M	Modified Fischer 1960		
SA69	South American 1969		
WGS60	WGS-60		
WGS66	WGS-66		
WGS72	WGS-72		
WGS84	WGS-84/NAD-83		

DMI 2.2013 – Disposition Maintenance Indicator.

EXTERNAL CODE

<ebts:TransactionDispositionMaintenanceCode>-__(Future Capability)

FLAG

An indicator set by the CJIS user that depicts a set of values that specify the type of maintenance that CJIS should perform on an identity history record when disposition data requests are received.__The following chart represents the valid DMI Codes:

LITERAL

DESCRIPTION

EATERNAL CODE	FLAG	LIIEKAL	DESCRIPTION
Blank	NULL	Blank	Default to add disposition data (A) from incoming request to a specified DOA.
A	ADD	Add	Add disposition data from incoming request to a specified DOA.
D	APP	Append	Append disposition data from an incoming request to existing disposition data on a specified DOA.
R	RPL	Replace	Replace existing disposition data for a specified DOA with disposition date from incoming request.
X	DEL	Delete	Delete existing disposition data for specified DOA.

<u>DNAC</u> 2.2018 – DNA in CODIS Flag *<ebts:BinaryCODISAvailableIndicator>*_(Future Capability).

This is a one-byte field that will indicate whether the DNA available is located in the CODIS database for the subject identified on the CAR, CNA, and CPNU TOTs.—The permissible values are 'Y' or 'N'. For XML encoding, this field is represented as a Boolean value.

DNAF 2.2016 - DNA Flag <ebts:PersonDNAAvailableIndicator>-_ (Future Capability).

This is a one-byte field that will indicate whether DNA is available for the subject identified on the CAR, CNA, and CPNU TOTs.—The permissible values are 'Y' or 'N'. For XML encoding, this field is represented as a Boolean value.

IAFIS-DOC-01078-9.23 Draft

C-12

Sep. 12July 8May 1327, 2011

- - Formatted: Keep with next

DOA 2.045 - Date of Arrest. <nc:ActivityDate>

This field contains the date of arrest.— The date shall appear as an eight-digit number in the same format as specified in Section 1.1 of this appendix.— DOA shall not exceed date of submission except when the submission originates from an international contributor located in a time zone earlier than the Eastern Time Zone.— This date field shall contain the local date for the region submitting the request.— Edit checks will accept the local date as valid up to 24 hours forward to accommodate the variance between international time zones.

DOB 2.022 - Date of Birth. <nc:PersonBirthDate>

This field contains the date of birth.—It is entered as an eight-digit number in the same format as specified in Section 1.1 of this appendix.—If DOB is completely unknown, for the native encoding enter as 00000000, and for the XML encoding, use the representation of a null parent element (<nc:PersonBirthDate/>).—Partial DOBs are not allowed.—DOB shall not exceed date of submission after time zone adjustment. When a submission contains an unknown DOB and is a non-identified retained, that submission will be rejected, as IAFIS will not allow a master record to be created with an unknown DOB.

DORI 2.2017 – DNA Location cc:BiometricRepositoryOrganization>

<<u>nc:OrganizationIdentification></u>_ (Future Capability).

This is an alpha-numeric field that will contain the ORI of the contributor which has the DNA available for the subject identified on the CAR, CNA, and CPNU TOTs.—The field will be required when the DNAF = 'Y'.

DOS 2.046 - Date of Arrest - Suffix.-_<ebts:ArrestDateSuffixCode>

This field contains a code representing the sequence of the subject's arrests within a given date. The code also indicates the type of fingerprint card on which the Date of Arrest was contained. This field is for internal use within the FBI only.

<u>DPR</u> 2.038 – Date Printed.-_<nc:BiometricCaptureDate>

This field contains the date that the subject was fingerprinted.—The format shall be the same as that specified in Section 1.1 of this appendix.—DPR shall not exceed date of submission except when the submission originates from an international contributor located in a time zone earlier than the Eastern Time Zone.—This date field shall contain the local date for the region submitting the request.—Edit checks will accept the local date as valid up to 24 hours forward to accommodate the variance between international time zones.

EAD 2.039 - Employer and Address.- <nc:Employer> and <nc:EmploymentLocation>

The name and address of the subject's primary employer may be entered into this free-text field. The EAD returned in a response is the same as the one submitted. For the native encoding, this field is a free form text field.—For the XML encoding, it consists of different fields; one for the Employer and one for the Employer's address.

IAFIS-DOC-01078-9.2<u>3 Draft</u>

Formatted: Keep with next

Formatted: Font: Bold, Font color: Auto

EID 2.049 – Employee Identification Number.- <a href="mailto: seridentification seriden Formatted: Keep with next This field contains the employee identification number (e.g., user ID) for federal agency employees granted privileges relating to Special Population Cognizant (SPC) File searching or maintenance.- Maintenance privileges include adding records, updating records, deleting records, or appending additional sets of fingerprint images to an existing SPC record. ERS 2.075 - Electronic Rap Sheet.-_<ebts:TransactionElectronicRapSheetText> This field shall contain the electronic identity history.- The electronic identity history is an electronic copy of the Identification Record Report (IDRR) or the Non-Identification Response (NIDR) as are done today.- The electronic identity history shall consist of lines with a maximum of 74 characters per line (text of 72 plus two line control characters).- The RPISR transaction will populate this field with the NGI Identity History Summary (IHS) .- Other transactions will migrate to using the IHS in the future.- The IHS shall also consist of lines with a maximum of 74 characters per line (text of 72 plus two line control characters). For a TPRR transaction that contains multiple candidates, the identity history for each candidate will be concatenated into this field. ETC 2.069 – Estimated Time to Complete. <ebts:TransactionEstimatedCompletionMinutesQuantity> The estimated time to complete a search or multiple searches for a Latent Search Status and Modification Query may be entered into this field. This one-to-four-byte field will contain the estimated search completion time in minutes up to five days. As this field will no longer be supported, this field will be retired in the next version. EVI 2.2035 - Event Identifier. <ebts:EnrollmentEventID> (NGI Increment 3Future Formatted: Font: Italic, Font color: Auto capability) This numeric field will be used to identify a specific enrollment event during FIS processing. An EVI may have multiple BSI sets associated with a specific event, Formatted: Font: Not Bold, No underline EXP 2.080 - Response Explanation.-_<ansi-nist:TransactionReasonText> This field is free-form text to elaborate on the Response Code field. EYE 2.031 - Color Eyes.- <nc:PersonEyeColorCode> For this field, the three-letter code from the following table is used to indicate the subject's color of eves. **Eve Color** Code Black BLK Blue BLU BRO Brown Gray GRY Green GRN Hazel HAZ Maroon MAR IAFIS-DOC-01078-9.23 Draft C-14 <u>Sep. 12July 8May 1327</u>, 2011

Eye Color	Code
Multicolored	MUL
Pink	PNK
Unknown	XXX

FBI 2.014 – FBI Number (UCN).- <j:PersonFBIIdentification>

This field contains the subject's FBI number if known.–A valid FBI number shall be no more than nine alphanumeric characters.– The FBI number returned in a response is dependent upon the search results.– As NGI updates and adds functionality, this field will be used to identify the specific Identity contained in the NGI database.– This Universal Control Number (UCN) will be used to identify records in the criminal, civil, and other new repositories along with the Unsolved Latent File (ULF).– The Segment Control Number (SCNA) was-used in IAFIS for ULF records and will continue to be provided in the SCNA and this field where designated in the message definition, FBI.

FFN 2.003 – FBI File Number.-_<ebts:FBIFileNumber>

This is a 10-byte numeric representing the FBI Investigative File Number.—This is not the FBI Number specified by the mnemonic "FBI."—Since it is used for FBI Latent Print Unit record-keeping purposes, it is imperative that the user transmit this number if it is known.

<u>FGP</u> 2.074 – Finger Position.-_<ansi-nist: FingerPositionCode>

This field is used for latent submissions and searches and contains the fingerprint position code of the latent print(s) submitted.—The following table is the finger position and code table:

Finger Position	Code
Unknown or "ALL"	00
Right thumb	01
Right index	02
Right middle	03
Right ring	04
Right little	05
Left thumb	06
Left index	07
Left middle	08
Left ring	09
Left little	10
Supplemental Images	<u>19</u>

If more than one finger is submitted with native encoding, then the codes will be separated by the ^R_S character separator.– For latent searches, if multiple fingerprint images are included in one search, finger position is mandatory for all images.– If finger position is unknown, the search may contain only a single image, and the field FGP will be omitted or may contain multiple guesses at the correct finger position in the FGP field.– In this case, the PAT field must contain

"00" in its Finger Number subfield to indicate that the actual position is unknown (see also PAT entry, including example of XML usage for multiple finger guesses).

IAFIS-DOC-01078-9.23 Draft

<u>Sep. 12July 8May 1327</u>, 2011

Formatted: Keep with next

Formatted: Keep with next

Formatted: Space After: 6 pt

--- Formatted Table

<u>FIU</u> 2.072 – Fingerprint Image(s) Updated.-_<ebts:TransactionFingerprintImagesUpdated>

This alphanumeric field contains the finger positions that were updated in the FBI's Fingerprint Image Master File as a result of an electronic request to update fingerprint images.—The finger numbers for which image information is requested are selected from Table, "Finger Position Code," in the ANSI NIST-ITL.—Up to 13 individual finger numbers may be listed.—For native encoding, each finger number will be separated from one another by the ^U_S separator.—If images of all 14 fingers were updated, the single character "A" is shown instead of individual finger numbers.—If no images were updated, an "N" will be returned. For XML encoding, '0' will be used <u>tofor</u> specify all fingers were updated while '255' will be used for no images updated.

<u>FNR</u> 2.057 – Finger Number(s) Requested. <ebts:TransactionFingerprintImagesRequested>

This numeric field is used in transactions involving a request for fingerprint image information. The finger numbers for which image information is requested are selected from Table, "Finger Position Code," in the ANSI/NIST-ITL.– Up to 13 individual finger image numbers may be listed.– For native encoding, finger numbers shall be separated from one another by the $\frac{R}{S}$ separator.– If all 14 tenprint images are desired, 00 is shown instead of individual finger numbers.– For transactions that allow only the ten rolled fingerprint images, when all ten images are desired, list each one separately.– For native encoding, the finger codes being requested shall appear as $01\frac{R}{S}02\frac{R}{S}$... $\frac{R}{S}10\frac{G}{S}$. For the NGI Increment 3 version of the IRQ, this field may include the supplemental position code of 19, along with the palm position codes outlined in Table P-2.

FPC 2.033 – NCIC Fingerprint Classification.-_<ebts:NCICFingerprintClassificationCode>

If available, the NCIC fingerprint classification will be returned in the FBI's responses to latent submissions.

The native encoding of NCIC FPC is composed of 20 characters.-_Two characters represent each finger as follows:

Positions	Finger
1 and 2	Right thumb
3 and 4	Right index
5 and 6	Right middle
7 and 8	Right ring
9 and 10	Right little
11 and 12	Left thumb
13 and 14	Left index
15 and 16	Left middle
17 and 18	Left ring
19 and 20	Left little

The following patterns may be placed in the positions identified in the above table:

Pattern Type Pattern Subgroup

NCIC FPC Code

IAFIS-DOC-01078-9.23 Draft

C-16

Formatted: Keep with next

--- Formatted: Keep with next

277	Formatted: Keep with next	
	Formatted: Left, Keep with next, Tab stops: Not at $0.5" + 1" + 1.5" + 2" + 2.5" + 3" + 3.5" + 4" + 4.5" + 5" + 5.5" + 6" + 6.5" + 7" + 7.5" + 8" + 8.5" + 9" + 9.5" + 10" + 10.5" + 11" + 11.5"$	
	Formatted: Left, Keep with next, Tab stops: Not at $0.5^{\circ} + 1^{\circ} + 1.5^{\circ} + 2^{\circ} + 2.5^{\circ} + 3^{\circ} + 3.5^{\circ} + 4^{\circ} + 4.5^{\circ} + 5^{\circ} + 5.5^{\circ} + 6^{\circ} + 6.5^{\circ} + 7^{\circ} + 7.5^{\circ} + 8^{\circ} + 8.5^{\circ} + 9^{\circ} + 9.5^{\circ} + 10^{\circ} + 10.5^{\circ} + 11^{\circ} + 11.5^{\circ}$	
, N	Formatted: Indent: Left: 0", First line: 0", Widow/Orphan control, Keep with next, Tab stops: Not at $-0.75" + -0.5" + 1" + 2" + 2.5" + 3" + 3.5" + 4" + 4.5" + 5" + 5.5" + 5.5" + 5" + 5.5" + 5" + $	

ArchPlain Arch Tented ArchAA TTLoopRadial LoopTwo numeric characters.Determine actual ridge count and add fifty (50) For example, if the ridge count of a radial loop is 16, add 50 to 16 for a sum of 66.	Pattern Type	Pattern Subgroup	NCIC FPC Code
Loop Radial Loop Two numeric characters. Determine actual ridge count and add fifty (50).– For example, if the ridge count of a radial loop is 16, add 50 to 16 for a sum of 66.			AA
Determine actual ridge count and add fifty (50).–For example, if the ridge count of a radial loop is 16, add 50 to 16 for a sum of 66.		Tented Arch	TT
Determine actual ridge count and add fifty (50).–For example, if the ridge count of a radial loop is 16, add 50 to 16 for a sum of 66.	Loop	Radial Loop	Two numeric characters.
add fifty (50).–For example, if the ridge count of a radial loop is 16, add 50 to 16 for a sum of 66.	1	1	Determine actual ridge count and
ridge count of a radial loop is 16, add 50 to 16 for a sum of 66.			
add 50 to 16 for a sum of 66.			
Easter this same $(f(x))$ in the			
Enter this sum (66) in the			Enter this sum (66) in the
appropriate finger position of the			
FPC field.			
Loop Ulnar Loop Two numeric characters indicating	Loop	Ulnar Loop	Two numeric characters indicating
actual ridge count (less than 50).	•	-	actual ridge count (less than 50).
For example, a ridge count of 14,			For example, a ridge count of 14,
enter as 14; a ridge count of 9,			
enter as 09.			enter as 09.
Whorl* Plain Whorl	Whorl*	Plain Whorl	
Inner PI		Inner	
Meeting PM		e	
Outer PO		0 0000	PO
Central Pocket Loop Whorl		-	
Inner CI			
Meeting CM		e	
Outer CO			CO
Double Loop Whorl			
Inner			
Meeting DI		÷	
Outer DM		Outer	
DO		A 1 / 13371 1	DO
Accidental Whorl			X/I
Inner XI			
Meeting XM		e	
Outer XO			-
Missing/Amputated Finger** XX Scarred/Mutilated Pattern*** SR			
Approximate Fingerprint AC Class****			AU
Unclassifiable**** UC			UC
		Unclassifiable	

The NCIC FPC for a set of fingerprints made up of all ulnar loops in native encoding might read:

$2.033{:}12101116141109111713^{\rm G}_{\rm S}$

A combination of loops and whorls with an amputated right index finger in native encoding might read:

IAFIS-DOC-01078-9.23 Draft

2.033:12XX11CO14115906Cl13^G_S

For XML encoding, only the two-character NCIC FPC Code value is necessary.

*–_Prior to adoption of the above method for coding whorl patterns, this pattern was divided into inner, meeting, and outer subgroups only with codes II, MM, and OO, respectively.–_Some older records in the file may show the codes II, MM, and OO.

** Code XX is used in instances of missing and totally/partly amputated fingers where conditions make it impossible to accurately classify an impression according to the above instructions for NCIC FPC.—It is recognized that under the Henry System, if a finger is missing or amputated, it is given a classification identical to the opposite finger; however, <u>this must not be done</u> in the NCIC FPC because the location of finger or fingers missing/amputated is not indicated.

*** Code SR is used in instances in which the fingerprint cannot be accurately classified because of complete scarring or mutilation and a classifiable print cannot be obtained.—As in the case of missing and amputated fingers, the procedure for assigning the classification of the opposite finger, as is done under the Henry System, <u>should not be used</u> for the NCIC FPC.

**** Codes UC and AC still exist for some legacy records in the Identity History file.

——Refer to the NCIC Code Manual, 4-28, for the FPC Field for Unidentified Persons.

GEO 2.044 – Geographic Area of Search. < ebts: TransactionSearchAreaCode>

This field indicates the geographic area to be searched. The appropriate two letter state abbreviation shall be used as listed in Part IV of the NCIC State and Country Data Code Table. Each GEO shall be separated from the next by the RS separator character. Up to five state selections can be made within GEO. If inclusion of all 50 states is desired, this field shall remain blank. When designating a specific state within GEO, the IAFIS database search scope is limited to fingerprints previously submitted by that specified state (i.e., individuals previously arrested within that state). GEO selection allows users to further narrow file penetration and sometimes results in candidates being returned which would ordinarily be dropped due to low scores (e.g., such as when a state is not chosen). Users are always encouraged to perform a second search of all 50 states if a state designated search is not successful. This field indicates the geographic area to be searched. The appropriate two letter abbreviation shall be used as listed in Part IV of the NCIC State and Country Data Code Table found in Appendix O. Each GEO shall be separated from the next by the separator character. If inclusion of all 50 states is desired, this field shall remain blank.

GEO_CORD 2.2026 – Geographic Coordinate Locator.	 Formatted: No underline, Font color: Auto
<pre><ebts:recordbiometriccapturegeolocation>(Future Capability)</ebts:recordbiometriccapturegeolocation></pre>	 Formatted: No underline, Font color: Auto

This field will be used to associate the location where the biometric record was captured.—_This field contains the longitude and latitude at which the submission was collected. It consists of Latitude Degree, Latitude Minute, Latitude Second, Longitude Degree, Longitude Minute, and

IAFIS-DOC-01078-9.23 Draft

C-18

Sep. 12July 8May 1327, 2011

Longitude Second.– Both Latitude Degree and Longitude Degree are mandatory if this field is present.– Decimal values are allowed in each information item.– If a decimal value is used in a particular information item, the more granular information item shall be empty (e.g., if Longitude Minutes equals 45.67, Longitude Seconds shall be empty).– The data in the Latitude Degree subfield is in degrees in the range of +90 to -90.– The data in the Longitude Degree subfield is in the range of +180 to -180.– The hyphen representing a negative value is required; the plus sign for positive values may be omitted.– The data in the Latitude Minute, Latitude Second, Longitude Minute, and Longitude Second subfields are in the range of 0 – 60. Geographic Coordinate Latitude Degree and Coordinate Longitude Degree subfields are mandatory. For the native encoding, if any other subfield is not available, a ^U/_S separator character alone shall be used immediately after the preceding ^U/_S separator character.

Identifier	Subfield Name	Type	Min Size	Max Size	Special Characters
LATD	Latitude Degree	NS	1	9	Period, Plus, Hyphen
LATM	Latitude Minute	NS	1	8	Period
LATS	Latitude Second	NS	1	8	Period
LOND	Longitude Degree	NS	1	10	Period, Plus, Hyphen
LONM	Longitude Minute	NS	1	8	Period
LONS	Longitude Second	NS	1	8	Period

The subfields are defined as outlined below:

<u>GEO TIME</u> 2.2025 - Geographic Coordinate Date Time Stamp. <ansi-nist:TransactionUTCDate>-__(Future Capability)

The Geographic Coordinate Date Time Stamp field provides a mechanism for expressing the date and time in terms of universal Greenwich Mean Time (GMT) units for time of biometric capture.— This field will be associated with the Geographic Coordinate Latitude/Longitude (GEO_CORD) and Geographic Coordinate Datum (DATUM_ID).—Use of the GMT field eliminates local time inconsistencies encountered when a transaction and its response are transmitted between two places separated by several time zones.— The GMT provides a universal date and 24-hour clock time independent of time zones.— In the native encoding, it is represented as "CCYYMMDDHHMMSSZ," a 15-character string that concludes with a "Z."— For the XML encoding, it is represented as "CCYY-MM-DDTHH:MM:SSZ," a 20-character string with a literal "T" separating the date from the time. The "CCYY" characters shall represent the year of the transaction, the "MM" characters shall be the tens and units values of the month, and the "DD" characters shall be the day of the month; the "HH" characters represent the hour, the "MM" the minute, and the "SS" represents the seconds.— The complete date shall not exceed the current date.

HAI 2.032 - Hair Color. <ebts:PersonHairColorCode>

In this field, the three-letter code from the following table is used to indicate the subject's color of hair.

	Hair Color	Code
Bald		BAL

IAFIS-DOC-01078-9.23 Draft

Formatted: Keep with next

Formatted: No underline, Font color: Auto

Hair Color	Code
Black	BLK
Blond or Strawberry	BLN
Blue	BLU
Brown	BRO
Gray or Partially Gray	GRY
Green	GRN
Orange	ONG
Pink	PNK
Purple	PLE
Red or Auburn	RED
Sandy	SDY
Unknown	XXX
White	WHI

<u>HGT</u> 2.027 – Height.-_<nc:PersonHeightMeasure> <nc:MeasurePointValue> and <nc:MeasureUnitText>

This field contains the subject's height as a three-character value.—If reported in feet and inches, the first (leftmost) digit is used to show feet while the two rightmost digits are used to show the inches between 00 and 11.—In the XML encoding, measurement units are entered in the nc:MeasureUnitText field. In the native encoding, if reported in inches, then the leftmost character is "N" followed by two digits.—If height is unknown, 000 is entered.—The allowable range is 400 to 711 or N48 to N95.—Heights outside this range will be clamped at these limits.

HTI 2.2024 - Hit Type Indicator.-_<ebts:TransactionHitCategoryCode>

This field will contain a code for the type of hit that generated an unsolicited notification.—In the future, a fixed list of values will be created to populate this field.—This field will initially be used for the UHN TOT for RISC Notifications.—The value will be "RISC" for this initial use.

<u>HTR</u> 2.028 – Height Range.-_<nc:PersonHeightMeasure> <nc:MeasureRangeValue> and <nc:MeasureUnitText>

This field will be used to give an estimated height range to be expressed as two three-character values formatted as described for mnemonic HGT, indicating the shortest and tallest heights of the subject.—For the native encoding of this field, the first three characters shall represent the minimum height and the second three the maximum height.—There shall be no separator character used between the heights.—The allowable range is 400 to 711 or N48 to N95.—Heights outside this range will be clamped at these limits.

For the XML encoding, there will be two subfields defined for the minimum and maximum range. Example follows:

<!-- HTR 2.028 --> ------<nc:PersonHeightMeasure> ------<nc:MeasureRangeValue> ------<nc:RangeMinimumValue/>

IAFIS-DOC-01078-9.2<u>3 Draft</u>

- - Formatted: Keep with next

Formatted: No underline, Font color: Auto

-----<nc:RangeMaximumValue/> -----</nc:MeasureRangeValue> -----<nc:MeasureUnitText/> -----</nc:PersonHeightMeasure>

ICO 2.056 - Identification Comments.-_<j:SubjectOffenderNoticeText>

Additional miscellaneous identification remarks providing the reason for caution may be entered in this free-text field.—The first character may not be a blank.

IDC 2.002 - Image Designation Character. < ansi-nist: ImageReferenceIdentification >

This **mandatory** field shall be used to identify the user-defined text information contained in this record.—The IDC contained in this field shall be the IDC of the Type-2 logical record as found in the file content field of the Type-1 record.

<u>IFS</u> 2.2021 – Identification Firearms Sales *<j:PersonFirearmSalesDisqualifiedCode>* (Future Capability).

This field will be a required element for the DSPE TOT indicating a prohibitor that may prevent the subject from the purchase of a firearm.— The following is a list of allowable indicators:

Code	Description
D	Disqualification for Firearms Sales
Х	Court Disposition Pending/Conviction Status Unknown
С	No Disqualification for Firearms Sales

<u>IIR</u> 2.2012 – Iris Images Requested_*<ebts:RecordIrisImagesRequestedCode>*__(Future Capability).

-This optional field shall be used to request iris images in an Image Request (IRQ) transaction. The values of this one-byte numeric field will be either 0 (both eyes), 1 (left eye), or 2 (right eye).-If not present in the transaction, no iris images will be returned.

IMA 2.067 - Image Capture Equipment.-_<ebts:RecordImageCaptureDetail>

This free-text field is used to log the make, model, and serial number of the equipment used to acquire images. It is composed of three subfields:

- Make (MAK)
- Model (MODL)
- Serial Number (SERNO) of the acquisition device

For native encoding, these subfields shall be separated by the $\frac{U}{S}$ separator character.

IMT 2.062 – Image Type.–_<ebts:

<u>RecordBiometricImageCategoryCodeRecordLatentImageCategoryCode</u>>

This field identifies the type of image (*e.g.*, palmprints, toe prints) included in an electronic submittal submission and response. – NGI Increment 3 allows for the use of values 6, 7, and 8

IAFIS-DOC-01078-9.23 Draft

Sep. 12July 8May 1327, 2011

Formatted: Keep with next

along with mapping the value of 2 to the new value of the new value of 7. In the future, NGI will include the	values of 9 – 11. The values 12 & 13 will	Formatted: Font color: Auto
be considered for Future Development efforts. The fol		in
an electronic latent submittal to identify the Type-7 or		
biometric set(s) being referenced in a submission or re	sponse:	
	T 7 N	
Image Type	Value	Formatted Table
Fingerprint <u>(event)</u>		
Lower Joint	2	
Palmprint	3	
Toe Print	4	
Foot Print	5	
Supplemental Print	<u>6</u>	
Latent Friction Ridge	7	
Composite Fingerprint	8	
Photo Facial	9	
Photo Scar, Mark, & Tattoo	$\frac{1}{10}$	
Iris	11	
Fingerprints on Front of Palm Card	$ \frac{6}{7} \\ \frac{8}{9} \\ \frac{10}{11} \\ 12 $	
	<u>+=</u>	
		Formatted Table
Fingerprints on Front of Palm Card	12	
Fingerprints on Back of Palm Card	<u>12</u>	
Fingerprints on Back of Palm Card	12	
	<u>13</u>	
ITD 2059 Luces Descrid Toma Desired solar Description	Hannes Description and Description and Contact	
<u>ITD</u> 2.058 Image Record Type Desired. <ebts:record< th=""><th>almageKecordCategoryKequestCode></th><th>Formatted: Keep with next</th></ebts:record<>	almageKecordCategoryKequestCode>	Formatted: Keep with next
This field is used in transactions involving a request for	r a fingerprint image. It shall contain a	
single numeric indication of the type of record being re-	eturned. For example, if the requestor	
wishes the Type-4 record of the image, then this field		
longer be used with the implementation of NGI, this fi		
LCN 2.012 – FBI Latent Case Number <ebts:fbl< th=""><th>LatentCaseNumber></th><th> Formatted: Keep with next</th></ebts:fbl<>	LatentCaseNumber>	Formatted: Keep with next
This field is an 11-byte alphanumeric/special assigned		
keeping purposesAlthough the field is optional, it is		
number if it is known. As this field is for FBI LPS inte	rnal use only, this field will be retired	
from this standard in the version.		
LCX 2.013 – Latent Case Number Extension. – <ebt< th=""><th>s:FBILatentCaseNumberExtension></th><th>Formatted: Keep with next</th></ebt<>	s:FBILatentCaseNumberExtension>	Formatted: Keep with next
Defines extensions assigned by the FBI for each subm	ission related to a Latent Case Number	
The LCX shall be a five-digit extension starting with "		
incrementing by one for each subsequent submission		
conjunction with LCN. As this field is for FBI LPS int	ernal use only, this field will be retired	
from this standard in the version.		
IAFIS-DOC-01078-9.2 <u>3 Draft</u>	C-22	<u>Sep. 12July 8May 1327</u> , 2011

LEN 2.001 – Logical Record Length.

This field contains the length of the logical record specifying the total number of bytes, including every character of every field contained in the record.—The number of characters added to the record by the LEN field itself shall be included in calculating the value of LEN.

MIL 2.042 - Military Code.-_<ansi-nist:TransactionSubmissionMilitaryCode>

A one-letter code from the following table shall be entered in this field to indicate which branch of the United States Military submitted the enlistment transaction.

Military Branch	Code
Army	Α
Air Force	F
Navy	N
Marines	М
Coast Guard	G

MNU-2.017 - Miscellaneous Identification Number.-_<nc:PersonOtherIdentification>

The subject's miscellaneous identification numbers shall be entered in this field.

For native encoding, the format of the data shall be a two-letter identifying code, followed by a hyphen (-), followed by the number itself. The size of the MNU is limited to 15 characters and as many as four miscellaneous numbers may be included in this field.–Each MNU shall be separated from the next by the $\frac{R}{S}$ separator character.

For XML encoding, the data is formatted into two separate fields; one for the code from the table below and another for the number itself.

The following table lists the acceptable two-letter identifying codes.—If "AF" or "AS" is entered, all characters following the hyphen must be numeric.—Interspersed blanks are invalid.—Types of numbers not listed in the following table (such as driver's license) shall not be entered.—Only U.S. passport numbers shall be entered; foreign numbers shall be ignored.

Identifying Agency	Code
Air Force Serial Number	AF
Non-Immigrant Admission Number	AN
Alien Registration Number	AR
Air National Guard Serial Number, Army Serial	AS
Number, National Guard Serial Number	
Bureau Fugitive Index Number	BF
Canadian Social Insurance Number	CI
U. S. Coast Guard Serial Number	CG
Identification Order Number	IO
Marine Corps Serial Number	MC
Mariner's Document or Identification Number	MD
RCMP Identification or Fingerprint Section	MP
Number	

IAFIS-DOC-01078-9.23 Draft

<u>Sep. 12July 8May 1327</u>, 2011

- - Formatted: Keep with next

Identifying Agency	<u>Code</u>
National Agency Case Number	NA
Navy Serial Number	NS
Originating Agency Police or Identification	OA
Number	
Personal Identification Number (State Issued	PI
Only)	
Passport Number (U.S. Only)	PP
Port Security Card Number	PS
Selective Service Number	SS
Veterans Administration Claim Number	VA

<u>MSC</u> 2.089 – Match Score.-_<*ebts:CandidateMatchScoreValue>*

This field contains the match score from AFIS for each candidate listed in the 2.064 CAN field.

MSG 2.060 - Status/Error Message.-_<ebts:TransactionStatusText>

This free-text field will contain reason, status, or error messages that are generated as a result of the processing of a transaction and will be sent back to the submitter.– For example, an Unsolicited Unsolved Latent Delete transaction will contain the reason for the deletion of a record.– For native encoding, each message will be separated by the $\frac{R}{S}$ separator character.

<u>NAM</u> 2.018 - Name.-_<ebts:PersonName>

This alpha-special field contains the name(s) of the subject.—The native encoding format shall be the surname followed by a comma (,) followed by the given name(s), which are separated by a space.—Part IV of the NCIC Code Manual describes in greater detail the manner in which each name is to be entered.—Hyphens, commas, and blanks are allowed as special characters. Numerals are not allowed.—The XML encoding will consist of three subfields; given name, middle name, and surname. Special values of NAM to be entered in cases where the subject's name is not known are:

Condition	Name Field Value
Amnesia Victim	"UNKNOWN AMNESIA,XX"
Unknown Deceased	"UNKNOWN DECEASED,XX"
Name Not Available (Other)	"DOE, JOHN" or "DOE, JANE"

<u>NAM1</u> 2.2001 – Name-One.-_<*ebts:* <u>PersonLastName</u>PersonFirstName>-_ (Future Capability)

This alpha-special character field is the first of five name fields specifically to facilitate the communication of long names in excess of the number of characters provided for by other name field definitions.—These long name fields provide the ability to identify subjects cross-culturally by simply passing as many names as are required to identify a subject in the order that subject's name appears.—NAM1 could represent a-the last name (or surname) given name (e.g., SmithBrian) or the third of a string of four or five names, possibly to indicate tribal, village, or parentage informationan only name used in a single name culture (e.g., Mohammed).—The maximum length of the NAM1 field is 50 characters.

IAFIS-DOC-01078-9.23 Draft

Formatted: Keep with next

<u>NAM2</u> 2.2002 – Name-Two.-_<*ebts:* <u>PersonFirstName</u>PersonMiddleName>-_(Future Capability)

This alpha-special character field is the second of five name fields (see NAM1) specifically to facilitate the communication of long names in excess of the number of characters provided for by other name field definitions.—This field will represent the given name (e.g., Brian) or an only name used in a single name culturecould be the middle name for a culture using three names (*e.g.*, David) or the firstsecond of a string of four or five names.—The maximum length of the NAM2 field is 50 characters.

<u>NAM3</u> 2.2003 – Name-Three.-_<*ebts:* <u>PersonMiddleName</u>PersonLastName>-_(Future Capability)

This alpha-special character field is the third of five name fields (see NAM1) specifically to facilitate the communication of long names in excess of the number of characters provided for by other name field definitions.—This field could be the <u>middlelast</u> name (or surname)-for a culture using three names (*e.g.*, <u>DavidSmith</u>) or the <u>secondthird</u> of a string of four or five names, possibly to indicate tribal, village, or parentage information.—The maximum length of the NAM3 field is 50 characters.

<u>NAM4</u> 2.2004 – Name-Four.-_<ebts:PersonTribalName>-_(Future Capability)

This alpha-special character field is the fourth of five name fields (see NAM1) specifically to facilitate the communication of long names in excess of the number of characters provided for by other name field definitions.— This field could be the fourth name for a culture using four or five names (*e.g.*, a tribal or village name, such as "al Tikriti," or from Tikrit, or to indicate parentage, such as "ben Reuben," or son of Reuben) or the fourth of a string of four or five names.— The maximum length of the NAM4 field is 50 characters.

<u>NAM5</u> 2.2005 – Name-Five. *<ebts:PersonCulturalName>* (Future Capability)– This alphaspecial character field is the fifth of five name fields (see NAM1) specifically to facilitate the communication of long names in excess of the number of characters provided for by other name field definitions.– This field could be the fifth name for a culture using five names (*e.g.*, a tribal or village name, such as "al Tikriti," as in from Tikrit, or to indicate parentage, such as "ben Reuben," as in son of Reuben) or the fifth of a string of five names.– The maximum length of the NAM5 field is 50 characters.

NAM 2.018 / NAM1-5 2.2001 - 2.2005

<ebts:PersonName>
--NAM23 2.20023
---<nc:PersonGivenName>ANTHONY</nc:PersonGivenName>
--NAM32 2.20032
---<nc:PersonMiddleName>PAUL</nc:PersonMiddleName>
--NAM1 2.2001
---<nc:PersonSurName>JONES</nc:PersonSurName>
--NAM4 2.2004
---<<ebts:PersonTribalName>TribalName</ebts:PersonTribalName>

IAFIS-DOC-01078-9.2<u>3 Draft</u>

- - Formatted: Keep with next

Formatted: Keep with next

--<u>NAM5 2.2005</u>

-__<ebts:PersonCulturalName>CulturalName</ebts:PersonCulturalName>
</ebts:PersonName>

<u>NCR</u> 2.079 – Number of Candidates / Images Returned. <*ebts:TransactionImagesRequestedQuantity>*

This field contains the maximum number of candidates (images) the submitter desires to receive in response to a latent image or features search.—<u>If the field is left blank, only images for the highest scoring candidate will be returned</u>.—For EQRR, this field identifies the number of Identity History Summary <u>reportSheets</u> that will be returned in response to an EQHR.—<u>If this field is blank, then the default value</u>The maximum value of NCR is currently 20.

NDR 2.098 - Name of Designated Repository.-_<ebts:RecordFBIRepositoryCode>

This field contains the numerical designation of the repository(ies) to be searched.–_Repository numbers are assigned by the CJIS Division.–_Multiple entries in this field will indicate a desire to search more than one repository, including Canada's RTID and authorized DHS records. Multiple entries in native encoding will be separated by the ^R_S separator.–_The following values are acceptable for NDR.

NDR Value	File Name
1	Criminal Master File Records
2	Civil Records
3	Unsolved Latent File
4	Major Case File Records
5	Latent Image File Records
6	Repository for Individuals of Special Concern (RISC)
7	Canada Real Time Identification (RTID)
8	DoD Automated Biometric Identification System (ABIS)
9	DHS IDENT/US-VISIT
10	International Terrorist File (ITF) Participants
11	RISC Wants and Warrants (W&W)
12	RISC Sexual Offender Registry (SOR)
13	RISC Known and Suspected Terrorist (KST)
14	RISC International Terrorist File (ITF)
15	RISC Persons of Special Interest (Other)
16 – 19	Reserved for FBI Future Use
20 - 50	Reserved for Department of Defense
51 - 100	Reserved for <u>FBI</u> Future Use
101- 125<u>199</u>	FBI or Other Federal Organization Special Population
	Cognizant Files
126-135	Other Federal Organization Special Population Cognizant
	Files
<u>136-199</u>	Reserved for FBI Future Use
<u>200-399</u>	Reserved for State/Local System
<u>400-999</u>	Reserved for FBI Future Use

Formatted: Keep with next

- - Formatted Table

IAFIS-DOC-01078-9.23 Draft

Sep. 12July 8May 1327, 2011

--- (Formatted: Left

Formatted: Keep with next

Formatted: Keep with next

Formatted: Keep with next

Formatted: Keep with next

The NDR values of 4 & 5 will be retired in the next version. The NDR value of 4 for Major Case Records is being subsumed into criminal (NDR=1) and civil (NDR=2). The NDR value of 5 for the Latent Image File Records will only be accessible to the internal Latent Laboratory Examiners, therefore will not be valid for use in this standard.

<u>NIR</u> 2.2010 – Number of Images Requested.-_<ebts:RecordImagesRequestedQuantity> (Future CapabilityNGI Increment 3)

This optional field is used in conjunction with a Subject Photo Request (TOT = CPR) to indicate if more than one photo is being requested (*e.g.*, for tattoos) (see Appendix K).—The default value, if not provided, will be "1." This field will also be included in the investigation searches to indicate how many images to be returned in the response. If this field is blank, the default value is 1.

NOT 2.088 - Note Field. < ebts: TransactionDescriptionText>

This free-text field is used to provide additional information regarding electronic latent submissions.—For latent search identification results feedback, the NOT field will be used to indicate the candidate from the SRL that matched the search image.—For ULM transactions, the NOT field will provide information related to latent search images that are candidates for comparison with the unsolved latent (*e.g.*, case-related identifiers or point of contact information).—For UHN transactions, the NOT field will contain case related information about the search transaction with the hit that generated the unsolicited notification.

OCA 2.009 – Originating Agency Case Number.-_<nc:CaseTrackingID>

This field contains the one-to-twenty-character Originating Agency Case Identifier (OCA) assigned by the originating agency.—This alphanumeric-special (ANS) field may contain any printable 7-bit ASCII character with the exception of the period (.).—The OCA must not begin with a blank.

OCP 2.040 - Occupation.-_<nc:EmployeeOccupationText>

This free-text field contains the subject's occupation.—The OCP returned in a response is the same as the one submitted.

OFC 2.053 – Offense Category.-_<ebts:OffenseCategoryCode>

This field shall contain a "1" for a crime categorized as personal, a "2" for a crime categorized as property, and a "3" for a crime categorized as both.

<u>PAT</u> 2.034 – Pattern Level Classifications. <ebts: FingerprintPatternClassificationCode>

This grouped field contains information about the finger(s) pattern types.—It is composed of two subfields:

- Finger Position (FGP)
- Pattern Classification Code (PATCL),

IAFIS-DOC-01078-9.2<u>3 Draft</u>

Sep. 12July 8May 1327, 2011

PAT shall consist of two-character finger position code followed by the primary pattern type code as chosen from the following table.—Up to two reference pattern classifications per finger are also allowed, thereby making the total number of pattern classes allowable per finger equal to three.—For native encoding, if multiple pattern types are used for reference for the same finger, they shall be separated from each other by the $_{\rm S}^{\rm V}$ separator.—Multiple fingers shall be separated by the $_{\rm S}^{\rm R}$ separator.—If submitting a Latent Fingerprint whose actual finger position is unknown, the PAT and FGP (2.074) fields are used in conjunction as follows to supply guesses for which finger position the latent print might be:—place a "00" in the FGP subfield of PAT to indicate the actual position is unknown; place the actual pattern in the PATCL subfield; place one or more finger number guesses in the FGP field (2.074). For XML encoding, the FGP is repeated after the initial value of "00" to indicate one or more finger guesses.

Two characters represent each finger as follows:

Finger Position	Code
Right thumb	01
Right index	02
Right middle	03
Right ring	04
Right little	05
Left thumb	06
Left index	07
Left middle	08
Left ring	09
Left little	10

The following is a list of acceptable CJIS pattern level fingerprint classifications.

Pattern	Code
Arch, Type Not Designated	AU
Whorl, Type Not Designated	WU
Right Slant Loop	RS
Left Slant Loop	LS
Complete Scar	SR
Amputation	XX
Unable to print (e.g. bandaged)	UP
Unable to Classify	UC

The following is a native encoding example of the Pattern Level Classification field with only one pattern per finger.

 $2.034:01_{S}^{U}WU_{S}^{R}02_{S}^{U}LS_{S}^{R}03_{S}^{U}LS_{S}^{R}04_{S}^{U}LS_{S}^{R}05_{S}^{U}LS_{S}^{R}06_{S}^{U}RS_{S}^{R}07_{S}^{U}RS_{S}^{R}08_{S}^{U}LS_{S}^{R}09_{S}^{U}RS_{S}^{R}10_{S}^{U}RS_{S}^{G}$

- Formatted: Space After: 0 pt

- - Formatted Table

Formatted Table

IAFIS-DOC-01078-9.2<u>3 Draft</u>

The following is a native encoding example of the Pattern Level Classification field with extra pattern references for some of the fingers.

 $2.034:01^U_SRS^U_SWU^U_SAU^R_S02^U_SRS^U_SAU^U_SWU^R_S03^U_SWU^R_S04^U_SRS^R_S05^U_SWU^R_S06^U_SLS^R_S07^U_SWU^R_S08^U_SAU^R_S09^U_SAU^R_S10^U_SWU^U_SAU^R_S$

The following is an XML representation of a single finger, with a FGP, FPC, PAT, and RCN1 &RCN2

PAT 2.034 / RCD1 2.091 /RCD2 2.092 <ebts:FingerprintImageFinger> --FGP 2.074 / 2.034A / 2.091A / 2.092A --- <ansi-nist:FingerPositionCode>1</ansi-nist:FingerPositionCode> --- FPC 2.033 ---<ebts:NCICFingerprintClassificationCode>PI</ebts:NCICFingerprintClassificationCode> --<ebts:RidgeCoreDelta> ---- PATCL 2.034B ____ <ebts:FingerprintPatternClassificationCode>WU</ebts:FingerprintPatternClassificationCode> --- RCN1 2.091B -- <ansi-nist:RidgeCountValue>13</ansi-nist:RidgeCountValue> --- RCN2 2.092B ---- <ansi-nist:RidgeCountValue>10</ansi-nist:RidgeCountValue> -- </ebts:RidgeCoreDelta> </ebts:FingerprintImageFinger> If you wanted to guess the finger positions as 3 and 8, it would look like this: PAT 2.034 / RCD1 2.091 /RCD2 2.092 <ebts:FingerprintImageFinger> -- FGP 2.074 / 2.034A / 2.091A / 2.092A --- <ansi-nist:FingerPositionCode>3</ansi-nist:FingerPositionCode> --- <ansi-nist:FingerPositionCode>8</ansi-nist:FingerPositionCode> --- FPC 2.033 -- <ebts:NCICFingerprintClassificationCode>PI</ebts:NCICFingerprintClassificationCode> --<ebts:RidgeCoreDelta> ---- PATCL 2.034B <ebts:FingerprintPatternClassificationCode>WU</ebts:FingerprintPatternClassificationCode> --- RCN1 2.0911 --- <ansi-nist:RidgeCountValue>13</ansi-nist:RidgeCountValue> ____ RCN2 2.092B --- <ansi-nist:RidgeCountValue>10</ansi-nist:RidgeCountValue> --</ebts:RidgeCoreDelta> </ebts:FingerprintImageFinger>

IAFIS-DOC-01078-9.23 Draft

<u>PEN</u> 2.078 – Penetration Query Response. <ebts:TransactionPenetrationQueryResponsePercent>

This field provides a response to the penetration query that includes a set of search parameters for a new search.—The response will be an estimated size, in percentage, of the repository(s) that will be searched given the input parameters.

<u>PHT</u> 2.036 – "Photo Available" Indicator.-_<ebts:PersonDigitalImageAvailableIndicator>

If a photograph of the subject is available, this field shall contain a "Y"; otherwise, the field shall be omitted. For XML encoding, this field is represented as a Boolean value. As NGI expands its support with new fields, this field will retired in upcoming versions.

POB 2.020 - Place of Birth.-_<ebts:PersonBirthPlaceCode>

The subject's place of birth shall be entered in this field.—Indicate in this POB field the state (Mexico or United States), territorial possession, province (Canada), or country of birth.—The appropriate two-letter abbreviation shall be used as listed in the NCIC State and Country Data Code Table found in Appendix O.—The criteria listed below shall also be considered when assigning POB.

If the following condition exists:	Enter Code
POB stated as state AND country and applicable code not	YY
contained in Code Table; OR city can be ascertained as not	
being located in the United States; OR foreign POB and	
applicable code not contained in Code Table	
POB stated as only city AND city can be ascertained as	US
being located in the United States	
POB is Mexico or any Mexican state or province not in	MM
Code Table	
POB is "Mexico, Mexico"	MX
POB is unknown	XX

PPA 2.035 – "Palmprints Available" Indicator.-_<ebts:PersonPalmPrintAvailableIndicator>

If palmprints are available, this field shall contain a "Y"; otherwise, the field shall be omitted. For XML encoding, this field is represented as a Boolean value.

PPD 2.2030 – Print Position Descriptors. – <ebts: transactionprintpositiondescriptors=""></ebts:>	*	Formatted: Space After: 6 pt, Keep with next
<pre><u><ebts:transactionlatentprintprobablepositiondescriptors>(NGI Increment 3)</ebts:transactionlatentprintprobablepositiondescriptors></u></pre>		Formatted: Font: Bold, Italic, Font color: Auto
This field will be present if and only if the finger position code "19" appears in Field 2.074. This	*	Formatted: Keep with next
field will consist of two mandatory information items:		
• -The first is the probable decimalinteger finger position code (0-10) taken from finger	*	Formatted: List Paragraph, Bulleted + Level: 1 + Aligned at: 0.25" + Indent at: 0.5"
position table.	,	Alighed at: 0.25 + macint at: 0.5
• The second information item is the code taken from Table P-1, found in Appendix P, to		
indicate the portion of the EJI or tip image that is a part of the transaction.		

<u>Sep. 12July 8May 1327</u>, 2011

Formatted: Keep with next

Formatted: Keep with next

Formatted: Keep with next

+ 11" + 11.5"

11.5"

Formatted: Keep with next, Tab stops: Not at 0.5" + 1" + 1.5" + 2" + 2.5" + 3" + 3.5" + 4" + 4.5" + 5" + 5.5" + 6" + 6.5" + 7" + 7.5" + 8" + 8.5" + 9" + 9.5" + 10" + 10.5"

Formatted: Left, Line spacing: single, Keep with next, Tab stops: Not at 0.5" + 1" + 1.5"+ 2" + 2.5" + 3" + 3.5" + 4" + 4.5" + 5"+ 5.5" + 6" + 6.5" + 7" + 7.5" + 8" + 8.5" + 9" + 9.5" + 10" + 10.5" + 11" + 11.5"

PPD 2.2028E, 2.2032G, 2.2033F - Print Position Descriptors.- (NGI Increment 3)

This PPD is a subfield to fields of Type Set. This subfield will be present if and only if the subfield Friction ridge Generalized Position code (FGP) or the Friction ridge Number(s) Requested (FNR) code "19" appears in the Set field. These PPD subfields have no subfields (unlike PPD 2.2030). This field shall consist of two mandatory information items. The first is the Probable Decimal finger Position code (0-10) taken from the ANSI/NIST-ITL specification. But for the finger position it must be a two character numeric; implying a leading zero for positions 0 thru 9. The second code information item is the Finger Image Code; it also is taken from the ANSI/NIST-ITL specification to indicate the portion of the EJI or tip image. There may be up to 8 such images for a single finger, but NGI only expects the values of EJI or TIP for Increment 3. EAn examples of a-valid values are: 01EJI or 10TIP.

<u>PRI</u> 2.076 – Priority.-_<ebts:TransactionSearchPriorityCode>

This field shall indicate the priority of a latent search (from 1 to 3, with 1 being the highest priority).– The priority levels will generally correspond to the following crime types in descending order of priority.

- 1. Homicide, rape, and special circumstances
- 2. Kidnap, assault, and robbery
- 3. Arson, drugs, personal crimes, and property crimes

Federal agencies will determine their own priority schemes.— No additional validation of priorities will be provided.— CJIS will not interrupt searches in progress upon receipt of higher priority searches.

<u>PTD</u> 2.063 – Person Type Designator.-_<ebts:PersonTypeDesignatorCode>

This field is used in the submittal of comparison fingerprints, and it indicates that the fingerprints belong to a victim, suspect, individual with legitimate access to the object, or other individuals involved in the latent case.—_The following codes will be used.

Code Designation

- S Suspect
- V Victim
- E Elimination
- O Other

PTY 2.2009 – Photo Type. <ansi-nist:ImageCategoryCode> (Future Capability)

This optional field is used in conjunction with a subject photo request (TOT = CPR) (see Appendix K) to define the type of photo being requested (*i.e.*, face, scar, mark, tattoo).–_The values of PTY correspond to the Type-10 field IMT (10.003).–_If not provided, the default value will be "FACE," and the most recent frontal facial photo will be returned.<u>With the expansion of the IMT field</u>, this field will be retired in the next version.

QDD 2.004 - Query Depth of Detail. _<ebts:TransactionQueryDepthCode>

IAFIS-DOC-01078-9.23 Draft

C-31

- - Formatted: Keep with next

Formatted: Keep with next

Formatted: Keep with next

Sep. 12July 8May 1327, 2011

This field is used to define the scope of the Latent Queue Management Query. _The defined levels can be at the state level (S), at the ORI level (O), or at the Case level (C).

Note: _As the design of NGI takes over the Latent Processing, the LSMQ & LSMR transactions will not be included as the increased response times will make it impossible to receive an accurate report. _Therefore in the next version of this standard, this field will be retired.

RAC 2.025 - Race.-_<nc:PersonRaceCode>

This field is used to indicate the race of the subject.—Use the predominant race code from the following table:

If Subject Is	Enter Code
Chinese, Japanese, Filipino, Korean, Polynesian, Indian,	А
Indonesian, Asian Indian, Samoan, or any other Pacific	
Islander	
A person having origins in any of the black racial groups of	В
Africa	
American Indian, Eskimo, or Alaskan native, or a person	Ι
having origins in any of the 48 contiguous states of the United	
States or Alaska who maintains cultural identification through	
tribal affiliation or community recognition	
Of indeterminable race	U
Caucasian, Mexican, Puerto Rican, Cuban, Central or South	W
American, or other Spanish culture or origin, Regardless of	
race	

<u>RAP</u> 2.070 – Request for Electronic Rap Sheet. <ansi-nist:RecordRapSheetRequestIndicator>

The purpose of this field is to allow the contributors to optionally request an electronic identity history of the suspect.—That identity history will be an IDRR if an Iidentification was made and an NIDR if the submission resulted in a <u>Nnon-Iidentification</u>.—A "Y" indicates that an identity history is desired, and an omitted field or an "N" indicates that no electronic identity history should be returned with the response. The XML encoding should contain "true" or "false".—For the RPIS TOT this field will request the NGI Identity History Summary.

2.2014 – Rap Back Eligibility.-_<*ebts:RecordRapBackEligibilityIndicator>*_(Future Capability)

This **mandatory** one-character alpha field is used to convey whether the Rap Back owner of record is still eligible to receive Rap Back information (*e.g.*, is the Rap Back subject still employed by the subscriber?).–_The native value "Y" or XML value "true" is used to indicate continued eligibility.–_This field tag acronym will be determined at a later date.

Formatted: Keep with next

- Formatted: Space After: 6 pt, Keep with next

- - Formatted: Keep with next

Formatted: Keep with next

IAFIS-DOC-01078-9.23 Draft

2.052 – Rap Back Request.-_<*ebts:RecordRapBackRequestCode>*-_(Future Capability)

This optional field is assigned to the Rap Back Service.—This field tag acronym will be determined at a later date.

2.2020 – Rap Back Recipient.-_<*ebts:RecordRapBackOwnerOrganization>*<*nc:OrganizationIdentification>*-_(Future Capability)

This optional field is assigned to the Rap Back Service.-_This field tag acronym will be determined at a later date.

2.2011 – Rap Back Verification Status.-_<*ebts:RecordRapBackVerificationIndicator*> (Future Capability)

This optional field is assigned to the Rap Back Service.—This field tag acronym will be determined at a later date.

RCD1 2.091 – Ridge Core Delta One for Subpattern Classification.

<ansi-nist:FingerPositionCode> and <ansi-nist:RidgeCountValue>

This grouped field contains information about the finger(s) ridge counts and is used for Native Mode searches in conjunction with the Pattern Level Classification (PAT - 2.034).–_It is comprised of two subfields:

- Finger Position (FGP)
- Ridge Count Number 1 (RCN1)

For the native encoding, the two-character finger position code as specified for the related Pattern Level Classification (PAT) is followed by the $_{S}^{U}$ separator and at least one RCN1.–Each pattern classification PATCL specified in the tagged field 2.034 must be accompanied by two ridge count indicators, one in RCD1 (2.091) and one in RCD2 (2.092) as described in the table provided with RCD2.–If multiple RCN1s are used for reference to the same finger, then they shall be separated from each other by the $_{S}^{U}$ separator.–Multiple fingers, if provided, shall be separated by the $_{S}^{R}$ separator. For XML encoding, RCD1 and RCD2 are represented by a single grouping which contains the FGP and two ridge count elements.–The information for each finger position, patterns, and ridge counts are grouped together within a parent element representing exactly one finger.

<u>RCD2</u> 2.092 - Ridge Core Delta Two for Subpattern Classification.

<u><ansi-nist:FingerPositionCode> and <ansi-nist:RidgeCountValue></u>

This grouped field contains information about the finger(s) ridge counts and is used for Native Mode searches in conjunction with the Pattern Level Classification (PAT 2.034).–It is composed of two subfields:

- Finger Position (FGP)
- Ridge Count Number 2 (RCN2)

For native encoding, the two-character finger position code as specified for the related Pattern Level Classification (PAT) is followed by the ^U_S separator and at least one RCN2.–Each pattern

IAFIS-DOC-01078-9.23 Draft

Sep. 12July 8May 1327, 2011

Formatted: Keep with next
Formatted: Font: Bold, No underline, Font
color: Auto

Formatted: No underline, Font color: Auto

Formatted: Font: Bold, No underline, Font color: Auto Formatted: No underline. Font color: Auto

Formatted: Space After: 6 pt, Keep with next

--- (Formatted: Space After: 6 pt

Formatted: Keep with next

- - Formatted: Space After: 6 pt

classification PATCL specified in the tagged field 2.034 must be accompanied by two ridge count indicators, one in RCD1 and one in RCD2 as described in the following table.–If multiple RCN2s are used for reference to the same finger, they shall be separated from each other by the $_{S}^{U}$ separator.–Multiple fingers, if provided, shall be separated by the $_{S}^{R}$ separator.

The Ridge Count Number (RCN1 and RCN2) represents the number of ridges between the core and the delta.—For right and left slant loops, this count identifies the ridges crossed on a line between the core and the delta.—For whorls, both the RCN1 and the RCN2 values have meaning. Permissible values are 1 to 30 for actual ridge counts and 30 if there are more than 30 ridges. The count of 31 indicates an unknown number of ridges, and 0 indicates that the ridge count is not applicable. For XML encoding, when the ridge count is 0 the ridge count element is omitted.

The following native encoding is a list of acceptable CJIS pattern level fingerprint classifications and the allowable ridge count ranges for each.

Pattern	Code	RCN1	RCN2
Arch, Type Not Designated	AU	0	0
Whorl, Type Not Designated	WU	1-31	1-31
Right Slant Loop	RS	1-31	0
Left Slant Loop	LS	1-31	0
Complete Scar	SR	0	0
Amputation	XX	0	0
Unable to print (<i>e.g.</i> , bandaged)	UP	0	0
Unable to Classify	UC	0	0

The following native encoding example shows the relationship between the Pattern Level Classification (2.034), Ridge Core Delta 1 (2.091) and Ridge Core Delta 2 (2.092) fields where only the primary classification for each finger is given.—In this case, one PATCL, one RCN1, and one RCN2 are associated with each finger.—Spaces are shown for clarity only.

2.034:01 ^U _S WU–	$^{R}_{S} 02 - ^{U}_{S}$	LS	$^{R}_{S}$ –03 $^{U}_{S}$ AU	$^{R}_{S}-04-^{U}_{S}-XX \dots ^{R}_{S}10-^{U}_{S}WU-^{G}_{S}$
2.091:01 ^U _S 9–	$^{R}_{S} 02 - ^{U}_{S}$	4	$^{R}_{S}$ - 03 $^{U}_{S}$ 0	$^{R}_{S}-04-^{U}_{S}-0$ $^{R}_{S}10-^{U}_{S}14^{G}_{S}$
2.092:01 ^U _S 7	$^{\rm R}_{\rm S} 02 - ^{\rm U}_{\rm S}$	0	$^{R}_{S}-03 ^{U}_{S} 0$	$^{R}_{S}-04-^{U}_{S}-0$ $^{R}_{S}$ 10- $^{U}_{S}$ 21 $^{G}_{S}$

The following example of the Pattern Classification (2.034) field includes two reference classifications for finger 01, only a primary classification for finger 07, and one reference classification for finger 09.– Each PATCL in 2.034 requires a corresponding RCN1 and RCN2 in fields 2.091 and 2.092.– Spaces are shown for clarity only.

<u>REC</u> 2.082 – Response Code.-_<ebts:TransactionResponseIndicator>

Natively, this one-byte alpha field will contain allowable values of "Y" or "N." In XML, it is represented as a Boolean value. This field is used in the PDR and PRR transactions to indicate

IAFIS-DOC-01078-9.2<u>3 Draft</u>

the status of the corresponding request.—If the request contains any errors, the response code (REC) will be set to "N."—Otherwise it will be set to "Y."

RES 2.041 - Residence of Person Fingerprinted.-_<ebts:PersonResidenceLocation>

The subject's residential address may be entered in this field as free text, including printable special characters and formatting characters (CR, LF, TAB).—The RES returned in a response is the same as the one submitted. For the XML encoding, it contains sub-elements for the subject's complete address location.

<u>RET</u> 2.005 – Retention Code.-_<ansi-nist:RecordRetentionIndicator>

This is an alpha field indicating whether the arrest information submitted as a part of a transaction (either electronic or hard copy) is to be retained as a permanent part of the FBI's Criminal Master File.–Submit a "Y" for yes or an "N" for no.–For Civil submissions, RET is used to indicate whether the civil submission is to be retained in the civil files.–In the case where a Criminal Identification was made against the Criminal File in a Civil Submission (irrespective of the value of RET), under some conditions the record is retained as a Civil Cycle in that Criminal record.–For XML encoding, this field is represented as a Boolean value.

2.2015 – Rap Back Expiration Date <*ebts:RecordRapBackExpirationDate*>-_(Future Capability).

This optional field is assigned to the Rap Back Service.—As a Future Capability, this field tag remains, but the acronym could change as NGI further develops.

<u>RFP</u> 2.037 – Reason Fingerprinted.-_<nc:ActivityReasonText>

This alphanumeric-special field is used to indicate the purpose of a civil or applicant fingerprint card submission.—Commas, blanks, dashes, hyphens, and slashes are all allowed as special characters.—The submitting agency should indicate the specific statutory authority authorizing the fingerprint submission in this field.—For MAP submissions, agencies must indicate "Criminal Justice Employment" or "Law Enforcement" in this field or the submission will be rejected.

———Option:—_Agencies may choose to use standard terms in this field related to the purpose of the fingerprint submission instead of the specific statutory authority.—_The standard reasons are:

- Firearms
- Volunteer
- Criminal Justice Employment
- Child Care/School Employee
- Other Employment and Licensing

Note:-_The use of RFP requires coordination with FBI prior to use.

<u>RFR</u> 2.095 – Request Features Record <*ebts:RecordFeaturesRequestIndicator*>__(Future Capability<u>NGI Increment 3</u>).

IAFIS-DOC-01078-9.2<u>3 Draft</u>

<u>Sep. 12July 8May 13<u>27</u>, 2011</u>

- Formatted: Space After: 6 pt

This one-character alpha field is used to indicate a user's desire to have CJIS return a Type-9 features record associated with an image requested via an-IRQ, LFIS, and LFFS transactions. The features record can then be overlaid on the image for comparison purposes.—A features record will be returned if the RFR value equals "Y."—A features record will not be returned if the field is omitted (its use is optional) or if the value of RFR equals "N." For XML encoding, this field is represented as a Boolean value.

<u>RPR</u> 2.096 – Request Photo Record.-_<ebts:RecordPhotoRequestIndicator>

This one-character alpha field is used to indicate a user's desire to have CJIS return a Type-10 photo record if one is on file and disseminable.—This field is used in conjunction with a Rapid Fingerprint Identification Search transaction (RPIS). For XML encoding, this field is represented as a Boolean value.

<u>RSR</u> 2.065 – Repository Statistics Response.-_<ebts: TransactionRepositoryResponse>

This field contains a file generated by the <u>NGI Latent Friction Ridge system AFIS</u> that provides the detailed statistics that can be used to estimate the level of penetration of the repository given a set of search parameters defined in the search request. This field is in the form of a large ASCII file that can contain up to 96,000 bytes of alphanumeric-special (ANS) data. NGI Increment 3 expands further on the RSR field/file to include statistics on not only the Criminal repository, but also the Civil and the Criminal and Civil repositories combined. The field/file will be expanded to include five subfields:

- 1. Parameter name
- 2. Parameter Values
- 3. Criminal, the fraction of the file having that value of the category
- 4. Civil, the fraction of the file having that value of the category
- 5. Combined, the fraction of the Criminal and Civil files having that value of the category

In the native encoding formatting, the fields are separated by "whitespace" (spaces and/or tabs) with DOS end-of-line convention (CR+LF). A period character is used as a decimal point in the fraction values. The value should be interpreted as the percentage of records matching that category and code. Some records may specify multiple codes within the same category but such instances are undeterminable from this data. Data rows containing all zeroes will not be returned. See the table below for an example of RSR response data.

Formatted: Space After: 0 pt

Formatted: Keep with next

IAFIS-DOC-01078-9.23 Draft

Example of RSR Response Data					
Value	Criminal	Civil	Combined		
<u>U</u>	0.027	0.015	0.025		
A	0.015	0.218	0.120		
X	0.001	0.000	0.001		
M	0.748	0.692	0.723		
UNK	0.001	0.001	0.001		
00	0.000	0.003	0.003		
01	0.001	0.002	0.002		
AL	0.012	0.020	0.022		
TX	0.303	0.270	0.432		
00	0.000	0.000	0.000		
01	0.901	0.923	0.924		
21	0.072	0.000	0.070		
LEFT	0.081	0.000	0.080		
DST01	0.038	0.000	0.035		
02	0.270	0.380	0.470		
03	0.432	0.295	0.552		
04	0.470	0.501	0.590		
05	0.283	0.244	0.372		
	Value U A X M UNK 00 01 AL TX 00 01 EFT DST01 02 03 04	Value Criminal U 0.027 A 0.015 X 0.001 M 0.748 UNK 0.001 00 0.000 01 0.001 AL 0.012 TX 0.303 00 0.000 01 0.901 21 0.072 LEFT 0.081 DST01 0.038 02 0.270 03 0.432 04 0.470	Value Criminal Civil U 0.027 0.015 A 0.015 0.218 X 0.001 0.000 M 0.748 0.692 UNK 0.001 0.001 00 0.001 0.001 01 0.001 0.002 AL 0.012 0.020 TX 0.303 0.270 00 0.000 0.000 01 0.901 0.923 21 0.072 0.000 LEFT 0.081 0.000 DST01 0.038 0.000 02 0.270 0.380 03 0.432 0.295 04 0.470 0.501		

The following table contains a list of the RSR category specifications for the file contents.

	The	RSR File Catego	ry Specification
Definition	Parameter	Parameter Size	Parameter Values
Race	RACE	<u>5</u>	<u>U, A, B, I, W</u>
<u>Gender</u>	<u>GENDER</u>	<u>Z</u>	<u>X, M, N, G, Y, F, Z</u>
Year of Birth	DOB	<u>101</u>	UNK, or last two digits of year
Place of Birth	POB	<u>422</u>	EBTS defined NCIC state and country code table
Place of Arrest	ARREST	<u>422</u>	EBTS defined NCIC state and country code table
Finger Positions	FINGER	<u>11</u>	EBTS defined finger codes: 00-10
Hand Positions	PALM	<u>17</u>	EBTS defined palm codes 20-36
EJI Positions	EJI	<u>30</u>	EBTS defined joint image segments for each finger. PRX01, DST01, PRX02, MED02, DST02, etc. and LEFT/RIGHT when only full EJI is identified
Arch	ARCH	<u>10</u>	EBTS defined finger codes: 01-10
Left Slant Loop	<u>LEFTSLT</u>	<u>10</u>	EBTS defined finger codes: 01-10

IAFIS-DOC-01078-9.23 Draft

<u>Definition</u>	Parameter	Parameter <u>Size</u>	Parameter Values
Right Slant Loop	<u>RIGHTSLT</u>	<u>10</u>	EBTS defined finger codes: 01-10
Whorl	WHORL	<u>10</u>	EBTS defined finger codes: 01-10

. <u>_This field is in the form of a large ASCII file that can contain up to 32,000 bytes of alphanumeric special (ANS) data. This field contains three<u>four</u> subfields <u>separated by tab</u> characters:</u>

D '4 I

Repository ID

Parameter name

Parameter Value

the fraction of the file having that value of the parameter.

In the native encoding formatting, the fields are TAB delimited. __NEWLINE characters separate records.__A period character is used as a decimal point in the Fraction field.__As a native encoding example, the record <u>CRIM<TAB>SEX</u>EYE<TAB><u>MBLUE</u><TAB>0.<u>85</u>321 <NEWLINE> indicates that the parameter <u>SEX</u>EYE having the value <u>MaleBLU occurs in</u> <u>85</u>32.1% of the subjects inon the Criminal file.

<u>SAN</u> 2.099 – State Arrest Number. *<j:ArrestSequenceID>* (Future Capability)

This field contains a unique arrest number assigned by the state to a criminal subject.—The SAN is an optional element that may assist in matching the submitted disposition data to the correct court cycle.—If present in the submission, this field should be returned in the response.—Any printable 7-bit ASCII character with the exception of a period (.) is acceptable.—Embedded blanks are not permitted.—SAN must not begin with a blank.

SCNA 2.086 - AFIS Segment Control Number.-_<ebts:AFISSegmentControlID>

This field contains a number an alphanumeric identifier used by the NGI AFIS/FBI to allow tracking of or referencinge to specific unsolved latent recordstransactions.—It is used, for example, to indicate the index number for individual records in the CJIS Unsolved Latent File in the response to a Latent Search. This field will contain the UCN of the Unsolved Latent File where designated in the message definition.—It is also used to refer to transactions that contained searches for the purpose of status queries, modifications, or cancellations.

<u>SCO</u> 2.007 – Send Copy To.-_<ansi-nist:RecordForwardOrganizations>

The purpose of this 9-to-19-character alphanumeric-special (ANS) field is to indicate that additional electronic responses need to be forwarded to agencies other than the contributor by the State Identification Bureau.—The first nine characters shall be alphanumeric and shall contain the NCIC-assigned Originating Agency Identifier (ORI) for an agency who is—to receive a copy of the response.—At the option of the transmitting agency, the ORI may be expanded to a size of 19 characters, with 10 characters of alphanumeric-special (ANS) data appended to the end to assist in proper routing of the responses.—However, no ^G_S or ^R_S separator may be used between the ORI and routing extension (use any printable ASCII special character (*e.g.*, a slash) as a separator). Upon receiving an electronic response, the State Identification Bureau will forward a copy of the electronic response to each agency listed in the "SEND COPY TO" block.

IAFIS-DOC-01078-9.23 Draft

Formatted: Keep with next

<u>SDOB</u> 2.2007 – Submitted Date of Birth. <*ebts:PersonSubmittedBirthDate*>-<u>-</u>(Future Capability)

A date of birth as provided in a submission that is determined to be different than the date of birth in the record of the identified subject.

SEAL 2.2019 - Seal Arrest Flag. <ebts:ArrestSealIndicator>-_(Future Capability);

This is a one-byte field that will indicate whether the arrest is to be sealed upon establishment of the record identified on the CAR and CNA TOTs.— The permissible values are 'Y' or 'N'. For XML encoding, this field is represented as a Boolean value.

<u>SEX</u> 2.024 – Sex.-_<ebts:PersonSexCode>

This field is used to report the gender of the subject.—The entry is a single character selected from the following table.

If Following Condition Exists	Enter Code
Subject's gender reported as female	F
Occupation or charge indicated "Male	G
Impersonator"	
Subject's gender reported as male	М
Occupation or charge indicated "Female	Ν
Impersonator" or transvestite	
Male name, no gender given	Y
Female name, no gender given	Ζ
Unknown gender	Х

<u>SID</u> 2.015 – State Identification Number.-_<nc:PersonStateIdentification>

This field contains any known state identification number.—The native encoding format is the standard two-character abbreviation of the state name followed by the number.—Embedded blanks are not permitted.—SIDs from New York, Oregon, or Pennsylvania may contain a hyphen in the last position.—The SID returned in a response is dependent upon the search results. The XML encoding will include subfields; one for the state code and one for the number itself.

<u>SII</u> 2.2023 – Supplementary Identity Information.

<ebts:TransactionSupplementaryIdentityInformationText>

This field will contain identity information not within the scope of the standard NGI Identity History Summary.—The format and content of the information in this field may vary for different transactions.

<u>SLE 2</u>. 055 - Custody or Supervisory Literal.- <*j:ArrestRelease> <nc:ActivityStatus>*

This field contains the free-text description of the subject's custody or supervision status. The first character must not be blank. Entry of SLE requires that SSD also be entered.

- - Formatted: Keep with next

Formatted: Keep with next

IAFIS-DOC-01078-9.23 Draft

<u>SMT</u> 2.026 – Scars, Marks and Tattoos.-_<nc:PersonPhysicalFeature>

For each scar, mark, or tattoo present on the subject, the appropriate NCIC code shall be used in this information item.–_Blanks are allowed as special characters.

SNAM 2.2008 - Submitted Name. <ebts:PersonSubmittedName> (Future Capability)

A name as provided in a submission that is determined to be different than the name of record of an identified subject. For native encoding, this name will be formatted the same as other name fields (2.018).– For the XML encoding of this field, there will be three subfields for the given name, middle name, and surname.

SOC 2.016 - Social Security Account Number.-_<nc:PersonSSNIdentification>

This field contains the subject's Social Security number if known.—This number shall be entered as nine consecutive digits with no embedded punctuation characters.—No foreign social security numbers shall be used.

<u>SPCN</u> 2.093 – Special Population Cognizant File Number. <ebts:RecordSpecialPopulationCognizantFileIdentification (Future Capability)

This field contains the identification number for a file in a Special Population Cognizant Repository.

SRF 2.059 - Search Results Findings.-_<ebts:TransactionSearchResultsCode>

This field is used in responses to submissions and contains a single character.—For Tenprint Identification searches, an "I" shall be used to indicate that an identification has been made, and an "N" shall be used to indicate that no identification has been made.—For Latent Identification searches, in addition to "I" or "N," a pending comparison result will be indicated with a "P." For RISC Rapid Searches, the SRF field will contain the following:—"R" for red, "Y" for yellow, or "G" for green.—For Verification requests, an "M" shall be used to indicate that a match has been made, and an "X" shall be used to indicate that no match has been made.—For the UHN TOT, this field will contain "R" (red) for high confidence matches and may contain "Y" (yellow) for potential matches in the future.

<u>SSD</u> 2.054 – Custody or Supervisory Status Start Date.–_<*j:ArrestRelease*> <*nc:ActivityDate*>

This field contains the start date for the subject's indicated custody or supervisory status.—The date shall appear as an eight-digit number in the same format as specified in Section 1.1 of this appendix.—The SSD may not be less than DOA.—The SSD shall not exceed the current date except when the submission originates from an international contributor located in a time zone earlier than the Eastern Time Zone.—This date field shall contain the local date for the region submitting the request.—Edit checks on the CJIS will accept the local date as valid up to 24 hours forward to accommodate the variance between international time zones.—If custody data are submitted, all custody fields (SSD, OCA, and SLE) must be present.

Formatted: Keep with next

Formatted: Keep with next

Formatted: Don't keep lines together

IAFIS-DOC-01078-9.2<u>3 Draft</u>

1	TAA 2.087 – Treat as Adult <ebts:personadultt< th=""><th>reatmen</th><th>tIndicator></th><th></th><th></th></ebts:personadultt<>	reatmen	tIndicator>		
	A one-byte optional field to indicate whether a juven indicates yes; an omitted field indicates no.–For XM	ile is to l	be processed as an adultA "Y"	4	Formatted: Don't keep with next, Don't keep lines together
	Boolean value. The TAA returned in a response is th				Formatted: Font color: Auto
.	TSR 2.043 – Type of Search Requested <ebts: td="" tr<=""><td>ansactio</td><td>nSearchRequestCategoryCode></td><td></td><td>Formatted: Font color: Auto</td></ebts:>	ansactio	nSearchRequestCategoryCode>		Formatted: Font color: Auto
l	A one-byte code shall be entered in this field from the record being submitted.—The field is applicable to the DOCE, EMUF, NFAP, and NFUE transactions as for	e NFUF,			
ĺ	Type of Record	Code	Applicable TOT	*	Formatted Table
	Confidential Screening Suppress/Modify Unsolicited Want/SOR Notification (Non-Urgent Criminal)	C H	CPDR, FNDR, NNDR CPNU**		
	Pre-commission candidate record with fingerprints	Р	NFUF, DOCE, EMUF, NFAP, NFUE		
	Civil submission in support of the National Child Protection Act of 1993	V	NFUF*, NFUE*		
	* When submitting fingerprints using a TSR of V, th the VCA/NCPA or a state statute in the RFP field1 "volunteer" must appear with or without the statute. **For Internal FBI use only.			l	
	<u>UCN</u> 2.081 – Universal Control Number <u>.</u> < <i>ebts:Pe</i> Capability) .	rsonUC	NIdentification> (Future		
	This conditional alphanumeric text field is used to id images being requested is (are) associated, to identify				
	identify individual subject recordsIf the record req civil record), this field is mandatory Can be used	uested is	other than a criminal record (<i>i.e.</i> ,		
	either criminal or civil records.– <u>As NGI evolves</u> , thi criminal and civil numbers (FNU and CRN). <u>– As FB</u> field, this field will be retired in the next version of the	I (2.014)) will take over the purpose of this		
	<u>ULF</u> 2.083 – Unsolved Latent File.–_< <i>ebts:Transac</i>	tionUns	olvedLatentFileIndicator>		
	This one-character alpha field is used to designate wh search should be added to the Unsolved Latent File the field. For XML encoding, this field is represented	Submit	a "Y" for yesIf negative, omit		
	<u>ULR 2.2034 – Unsolved Latent Retained. <<i>ebts:Re</i> Increment 3)</u>	ecordLat	entRetentionIndicator> (NGI	-	Formatted: Keep with next
	This field is used in a Biometric Decision (BDEC) w and the user requests that the unsolved record is to-be				
	IAFIS-DOC-01078-9.2 <u>3 Draft</u>	C-4	41	<u>Sep.</u>	<u>12July 8May 1327</u> , 2011

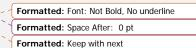
"Y" indicates that the latent record should be retained in the ULF.- No value or a value of "N" indicates that the user does not want the unsolved record retained.

WGT 2.029 – Weight.- <nc:PersonWeightMeasure> <nc:MeasurePointValue>

In this field, the subject's weight in pounds is entered.—If weight is unknown, 000 is entered. All weights in excess of 499 pounds will be set to 499 lbs. WGT must be in the range 050 to 499 lbs. (however, there is no minimum range limit for missing persons or unknown persons).

<u>WTR</u> 2.030 – Weight Range.-_<nc:PersonWeightMeasure> <nc:MeasureRangeValue>

If a range of weight is given, it shall be expressed as two three-digit numbers indicating the minimum and maximum weights (in pounds) of the subject.—There shall be no separator character used between the weights.—WTR must be in the range 050 to 499 lbs. (however, there is no minimum range limit for missing persons or unknown persons).



IAFIS-DOC-01078-9.23 Draft

Identifier LEN IDC FFN QDD RET ATN SCO OCA	Field Number 2.001 2.002 2.003 2.004 2.005 2.006 2.007 2.009	Field Name LOGICAL RECORD LENGTH IMAGE DESIGNATION CHARACTER FBI FILE NUMBER QUERY DEPTH OF DETAIL RETENTION CODE ATTENTION INDICATOR SEND COPY TO	Character N N A A A ANS	Min 2 2 10 4 1 3	Max 7 2 10 4 1	Min 1 1 0 0 1	Max 1 1 1	Example 2.001:909 <gs> 2.002:00<gs> 2.003:2537597861<gs></gs></gs></gs>	Comments/Special Characters
IDC FFN QDD RET ATN SCO	2.002 2.003 2.004 2.005 2.006 2.007	IMAGE DESIGNATION CHARACTER FBI FILE NUMBER QUERY DEPTH OF DETAIL RETENTION CODE ATTENTION INDICATOR	N N A A	2 10 1 1	2 10 1 1	1 0 0	1 1	2.002:00 <gs></gs>	
FFN QDD RET ATN SCO	2.003 2.004 2.005 2.006 2.007	FBI FILE NUMBER QUERY DEPTH OF DETAIL RETENTION CODE ATTENTION INDICATOR	N A A	10 4 1	10 4 1	0	1		
QDD RET ATN SCO	2.004 2.005 2.006 2.007	QUERY DEPTH OF DETAIL RETENTION CODE ATTENTION INDICATOR	A A	<mark>4</mark> 1	4 1	θ		2.003:2537597861 <gs></gs>	
RET ATN SCO	2.005 2.006 2.007	RETENTION CODE ATTENTION INDICATOR	A	1	1	-			
ATN SCO	2.006	ATTENTION INDICATOR				1	4	2.004:O<gs></gs>	
SCO	2.007		ANS	3	0.2		1	2.005:Y <gs></gs>	
		SEND COPY TO			30	0	1	2.006:SA J Q DOE,RM 11867 <gs></gs>	Any printable 7-bit ASCII character with the exception of the period is allowed.
OCA	2.009		ANS	9	19	0	9	2.007:NY030025P <gs></gs>	Any printable 7-bit ASCII characters is allowed.
		ORIGINATING AGENCY CASE NUMBER	ANS	1	20	0	1	2.009:Q880312465 <gs></gs>	Any printable 7-bit ASCII characters is allowed.
CIN	2.010	CONTRIBUTOR CASE IDENTIFIER NUMBER	SET			1	5	2.010:INCIDENT NUMBER <us>1963BRT715<gs></gs></us>	Any printable 7-bit ASCII characters is allowed.
CIN_PRE	2.010A [*]	CONTRIBUTOR CASE PREFIX (CIN_PRE)	ANS	1	24				
CIN_ID	2.010B [°]	CONTRIBUTOR CASE ID (CIN_ID)	ANS	1	24				
CIX	2.011	CONTRIBUTOR CASE IDENTIFIER EXTENSION	N	2	4	1	5	2.011:23 <gs></gs>	
LCN	2.012	FBI LATENT CASE NUMBER	ANS	44	44	4	4	2.012:MX-12345678<gs></gs>	First two characters may be AN, followed by a hyphenRemaining characters are AN
LCX	2.013	FBI LATENT CASE EXTENSION	N	5	5	4	4	2.013:00001<gs></gs>	
FBI	2.014	FBI NUMBER	AN	1	9	0	<u> 51000</u>	2.014:62760NY12 <gs></gs>	
SID	2.015	STATE IDENTIFICATION NUMBER	ANS	3	10	0	4 <u>1000</u>	2.015:NY12345678 <gs></gs>	NY, OR, and PA may use a hyphen in the last position
SOC	2.016	SOCIAL SECURITY ACCOUNT NUMBER	N	9	9	0	4	2.016:220565855 <gs></gs>	
MNU	2.017	MISCELLANEOUS IDENTIFICATION NUMBER	ANS	4	15	0	4	2.017:PP-1234567890P <gs></gs>	A hyphen is allowed as a special character
NAM	2.018	NAME	AS	3	30	1	1	2.018:JONES,ANTHONY P <gs></gs>	Commas, hyphens and blanks and all allowed as special characters
AKA	2.019	ALIASES	AS	3	30	0	10	2.019:JONES,TONY <rs>JONES,A P<gs></gs></rs>	Hyphens, commas, and blanks a all allowed as special characters
POB	2.020	PLACE OF BIRTH	A	2	2	1	1	2.020:VA <gs></gs>	
CTZ	2.021	COUNTRY OF CITIZENSHIP	A	2	2	0	1	2.021:US <gs></gs>	
DOB	2.022	DATE OF BIRTH	N	8	8	0	4 <u>5</u>	2.022:19790815 <gs></gs>	
AGR	2.023	AGE RANGE	N	4	4	0	1	2.023:1619 <gs></gs>	Estimated age range entered using a pair of two digit numbers
SEX	2.024	SEX	A	1	1	1	1	2.024:M <gs></gs>	
RAC	2.025	RACE	A	1	1	1	1	2.025:W <gs></gs>	
SMT	2.026	SCARS, MARKS, AND TATTOOS	A	3	10	0	10	2.026:MISS L TOE <gs></gs>	Blanks are allowed as special characters.
HGT	2.027	HEIGHT	AN	3	3	1	1	2.027:601 <gs></gs>	
HTR	2.028	HEIGHT RANGE	AN	6	6	0	1	2.028:508603 <gs></gs>	
WGT	2.029	WEIGHT	N	3	3	1	1	2.029:182 <gs></gs>	
WTR	2.030	WEIGHT RANGE	N	6	6	0	1	2.030:175190 <gs></gs>	
EYE	2.031	COLOR EYES	A	3	3	1	1	2.031:BLU <gs></gs>	
HAI FPC	2.032	HAIR COLOR NCIC FINGERPRINT CLASSIFICATION	A	3 20	3 20	1	1	2.032:BRO <gs> 2.033:AAXXP158PMXM62POTTDI<gs:< td=""><td></td></gs:<></gs>	

Formatted: Left: 1.42", Right: 1.45", Top: 0.5", Bottom: 0.5"

Formatted Table

⁹ Field size includes only the number of bytes for the value in the field. IAFIS-DOC-01078-9.2<u>3 Draft</u>

C-43 13<u>27</u>, 2011

	Field			(not includi Sepa	l Size ⁹ ng Character Irators)	Co	rrence unt		
Identifier	Number	Field Name	Character	Min	Max	Min	Max	Example	Comments/Special Characters
PAT	2.034	PATTERN LEVEL CLASSIFICATIONS	SET			0	10	2.034:01 <us>WU<rs>02<us>LS<rs> 03<us>LS<rs>04<us>LS<rs>05<us >LS<rs>06<us>RS<rs>07<us>RS<r S>08<us>LS<rs>09<us>RS<rs>07<us>RS<r S>08<us>LS<rs>09<us>RS<rs>10< US>RS<gs></gs></rs></us></rs></us></r </us></rs></us></rs></us></r </us></rs></us></rs></us </rs></us></rs></us></rs></us></rs></us>	
FGP	2.034A	FINGER NUMBER-(FGP)	N	2	2	1	1		
PATCL	2.034B	PATTERN CLASSIFICATION CODE-(PATCL)	А	2	2	1	1		
PPA	2.035	PALM PRINTS AVAILABLE INDICATOR	A	1	1	0	1	2.035:Y <gs></gs>	
PHT	2.036	PHOTO AVAILABLE INDICATOR	А	1	1	0	1	2.036:Y <gs></gs>	
RFP	2.037	REASON FINGERPRINTED	ANS	1	75	1	1	2.037:CONSIDERING FOR EMPLOYMENT <gs></gs>	Commas, blanks, dashes, hyphens, and slashes are all allowed as special characters
DPR	2.038	DATE PRINTED	N	8	8	1	1	2.038:19950324 <gs></gs>	
EAD	2.039	EMPLOYER AND ADDRESS	ANS	1	120	0	1	2.039:ACE CONSTRUCTION COMPANY,327 MAPLE AVE, BUFFALO,NY <gs></gs>	Any printable 7-bit ASCII charact is allowed.
OCP	2.040	OCCUPATION	ANS	1	50	0	1	2.040:PLUMBER <gs></gs>	Any printable 7-bit ASCII charact is allowed.
RES	2.041	RESIDENCE OF PERSON FINGERPRINTED	ANS	1	120	0	1	2.041:5021 OAK LEAF DRIVE, BUFFALO NY, USA., 14221 <gs></gs>	Any printable 7-bit ASCII charact is allowed.
MIL	2.042	MILITARY CODE	Α	1	1	0	1	2.042:M <gs></gs>	
TSR	2.043	TYPE OF SEARCH REQUESTED	Α	1	1	0	1	2.043:P <gs></gs>	
GEO	2.044	GEOGRAPHICAL AREA OF SEARCH	A	2	2	0	5	2:044:MD <gs></gs>	
DOA	2.045	DATE OF ARREST	N	8	8	1	1	2.045:19950324 <gs></gs>	
DOS	2.046	DATE OF ARREST-SUFFIX	A	1	1	0	1	2.046:L <gs></gs>	
ASL	2.047	ARREST SEGMENT LITERAL	SET			1	40	2.047:DUI <rs>19940920<us>POSSES SION OF FIREARMS<gs></gs></us></rs>	Any printable 7-bit ASCII charact is allowed.
DOO	2.047A	DATE OF OFFENSE (DOO)	N	8	8	0	1		
AOL	2.047B [*]	ARREST OFFENSE LITERAL (AOL)	ANS	1	300	1	1		Any printable 7-bit ASCII charact is allowed.
CSR	2.048	CIVIL SEARCH REQUESTED INDICATOR	A	1	1	0	1	2.048:Y <gs></gs>	
EID	2.049	EMPLOYEE IDENTIFICATION NUMBER	AN	1	10	0	1	2.049:USSS123456 <gs></gs>	
CSL	2.051	COURT SEGMENT LITERAL	SET			0	40	2.051:19940930 <us>DUI<us>5 DAYS JAIL, PAY COURT COSTS<rs> 19940930<us>POSSESSION OF FIREARMS<us>10 DAYS_JAIL, PAY COURT COSTS, \$50<gs></gs></us></us></rs></us></us>	Any printable 7-bit ASCII charact is allowed.
CDD	2.051A	COURT DISPOSITION DATE(CDD)	N	8	8	0	1		
COL	2.051B [*]	COURT OFFENSE LITERAL-(COL)	ANS	1	300	1	1		Any printable 7-bit ASCII charact is allowed.
CPL	2.051C*	OTHER COURT SENTENCE PROVISION LITERAL (CPL)	ANS	1	300	0	1		Any printable 7-bit ASCII charac is allowed.
*tbd	2.052	REQUEST FOR RAP BACK SERVICE	Ν	1	1	0	4 <u>0</u>	2.052:1 <gs></gs>	
OFC	2.053	OFFENSE CATEGORY	N	1	1	0	1	2.053:1 <gs></gs>	
SSD	2.054	CUSTODY OR SUPERVISORY STATUS - START DATE	N	8	8	0	1	2.054:19940930 <gs></gs>	
SLE	2.055	CUSTODY OR SUPERVISORY STATUS LITERAL	ANS	1	300	0	1	2.055:RELEASED BY COURT ORDER,19940930 <gs></gs>	Any printable 7-bit ASCII charac is allowed First character must not be blank.
ICO	2.056	IDENTIFICATION COMMENTS	ANS	1	50	0	1	2.056:ARMED AND DANGEROUS <gs></gs>	Any printable 7-bit ASCII charac is allowed.
FNR	2.057	FINGER NUMBER(S) REQUESTED	N	2	2	0	13	2.057:01 <rs>06<rs>10<gs></gs></rs></rs>	1

Formatted: Left: 1.42", Right: 1.45", Top: 0.5", Bottom: 0.5"

Formatted Table

IAFIS-DOC-01078-9.2<u>3 Draft</u>

C-44 13<u>27</u>, 2011

	Field			(not includi	d Size ⁹ ng Character arators)		irrence		
Identifier	Number	Field Name	Character	Min	Max	Min	Max	Example	Comments/Special Characters
SRF	2.059	SEARCH RESULTS FINDINGS	A	1	1	1	1	2.059:N <gs></gs>	
MSG	2.060	STATUS/ERROR MESSAGE	ANS	1	300	1	11	2.060:MATCH MADE AGAINST SUBJECTS FINGERPRINTS ON 05/01/94. PLEASE NOTIFY SUBMITTING STATE IF MATCH RESULTS <gs></gs>	Any printable 7-bit ASCII charac is allowed.
CST	2.061	CASE TITLE	ANS	1	50	1	1	2.061:ARMED ROBBERY FIRST COUNTY <gs></gs>	Any printable 7-bit ASCII charactis allowed.
IMT	2.062	IMAGE TYPE (IF TYPE -7 or 13 IMAGES)	N	1	2	1	10 1000	2.062:1 <rs>2<rs>3<rs>4<rs>5<gs></gs></rs></rs></rs></rs>	
PTD	2.063	PERSON TYPE DESIGNATOR	A	1	1	1	1	2.063:S <gs></gs>	
CAN	2.064	CANDIDATE LIST	SET			0	99 ¹⁰	2.064:273849CA2 <us>BROWN,JOHN D<rs>83625NY<us>COLLINS,TERRY G<gs></gs></us></rs></us>	Commas, hyphens, or blanks ar all allowed as special characters
UCN	2.064A	UNIVERSAL CONTROL (UCN) NUMBER	AN	1	9				
NAM	2.064B [*]	NAME(NAM)	AS	3	30				Commas, hyphens, or blanks an all allowed as special characters
RSR	2.065	REPOSITORY STATISTICS RESPONSE	ANS	1	32<u>96</u>,000	1	1	2.065:(ASCII TEXT DATA) <gs></gs>	Period (as decimal point), Tab (field delimiter), Newline (as reco separator
IMA	2.067	IMAGE CAPTURE EQUIPMENT	SET			0	1	2.067:DBI <us>1134<us>12345<gs></gs></us></us>	Any printable 7-bit ASCII character is allowed.
MAK	2.067A [°]	ORIGINATING FINGERPRINT READING SYSTEM MAKE- <u>(</u> MAK)	ANS	1	25	1	1		Any printable 7-bit ASCII character is allowed.
MODL	2.067B [*]	ORIGINATING FINGERPRINT READING SYSTEM MODEL(MODL)	ANS	1	25	1	1		Any printable 7-bit ASCII character is allowed.
SERNO	2.067C [*]	ORIGINATING FINGERPRINT READING SYSTEM SERIAL NUMBER- <u>(</u> SERNO)	ANS	1	50	1	1		Any printable 7-bit ASCII charactics allowed.
ITD	2.058	IMAGE RECORD TYPE DESIRED	N	4	4	θ	4	2.058:4<gs></gs>	
ETC	2.069	ESTIMATED TIME TO COMPLETE	N	4	4	0	200	2.069:6270 <gs></gs>	
RAP	2.070	REQUEST FOR ELECTRONIC RAP SHEET	A	1	1	0	1	2.070:Y <gs></gs>	
ACN	2.071	ACTION TO BE TAKEN	ANS	0	300	0	1	2.071:IF NON-IDENT, SUBMIT TO UNSOLVED LATENT FILE <gs></gs>	Commas, hyphens, ampersand slashes, number signs, and blar are all allowed as special characters.
FIU	2.072	FINGERPRINT IMAGE(S) UPDATED	AN	1	2	1	3 <u>13</u>	2.072:01 <urs>02<urs>05<urs>07<u RS>08<urs>11<urs>13<gs></gs></urs></urs></u </urs></urs></urs>	
CRI	2.073	CONTROLLING AGENCY IDENTIFIER	ANS	9	9	1	3	2.073:NY0303000 <gs></gs>	
FGP	2.074	FINGER POSITION	Ν	2	2	0	10<u>99</u>	2.074:01 <rs>02<rs>03<rs>04<rs>0 5<rs>06<rs>07<rs>08<rs>09<rs>1 0<gs></gs></rs></rs></rs></rs></rs></rs></rs></rs></rs>	
ERS	2.075	ELECTRONIC RAP SHEET	ANS	4	200,000	0	1	2.075: <rap example="" here="" sheet=""><gs></gs></rap>	Any printable 7-bit ASCII chara is allowed.
PRI	2.076	PRIORITY	Ν	1	1	1	200<u>1</u>	2.076:1 <gs></gs>	
CFS	2.077	CANCEL FRICTION RIDGE SEARCH	N	4	10	θ	200	2.077:3124<gs></gs>	
PEN	2.078	PENETRATION QUERY RESPONSE	N	2	2	1	1	2.078:10 <gs></gs>	
NCR	2.079	NUMBER OF CANDIDATES' IMAGES RETURNED	N	1	2	0	1	2.079:10 <gs></gs>	
EXP	2.080	RESPONSE EXPLANATION	ANS	1	50	0	1	2.080:PHOTO NOT FOUND FOR SPECIFIED DOA DOS <gs></gs>	Any printable 7-bit ASCII chara is allowed.
UCN	2.081	UNIVERSAL CONTROL NUMBER (Future Capability)	AN	9	9	0	4 <u>0</u>	2.081: 410530890 <gs></gs>	Field will be retired in next vers

Formatted: Left: 1.42", Right: 1.45", Top: 0.5", Bottom: 0.5"

Formatted Table

¹⁰ Tenprint transactions have a limit of 25 and Latent transactions have a limit of 100 IAFIS-DOC-01078-9.2<u>3 Draft</u>

C-45 13<u>27</u>, 2011

Sep. 12July 8May

	Field			(not includi	l Size ⁹ ng Character irators)		rrence		
Identifier	Number	Field Name	Character	Min	Max	Min	Max	Example	Comments/Special Characters
REC	2.082	RESPONSE CODE	A	1	1	1	1	2.082:Y <gs></gs>	
ULF	2.083	UNSOLVED LATENT FILE	A	1	1	0	1	2.083:Y <fs></fs>	
AMP	2.084	AMPUTATED OR BANDAGED	SET			0	13	2.084:03 <us>XX<rs>09<us>UP<gs></gs></us></rs></us>	
FGP	2.084A	FINGER NUMBER(FGP)	N	2	2				
AMPCD	2.084B [*]	AMPUTATED OR BANDAGED CODE(AMPCD)	А	2	2				SR can only be entered by an ITN/FBI Service Provider
CRN	2.085	CIVIL RECORD NUMBER	AN	9	9	0	1	2.085:V12345678 <gs></gs>	
SCNA	2.086	AFIS SEGMENT CONTROL NUMBER	AN	1	10	0	200 1	2.086:3124 <gs></gs>	
TAA	2.087	TREAT AS ADULT	A	1	1	0	1	2.087:Y <gs></gs>	
NOT	2.088	NOTE FIELD	ANS	1	1,000	0	1	2.088:NOTE <gs></gs>	Any printable 7-bit ASCII charac is allowed.
MSC	2.089	MATCHSCORE	N	1	6	0	99	2.089:1200 <gs></gs>	
RCD1	2.091	RIDGE CORE DELTA ONE FOR SUBPATTERN CLASSIFICATION	SET			10	10	2.091:01 <us>13<rs>02<us>6<rs>03 <us>11<rs>04<us>10<rs>05<us>11 <rs>06<us>11<rs>07<us>12<rs>08 <us>10<rs>09<us>13<rs>10<us>11 <gs></gs></us></rs></us></rs></us></rs></us></rs></us></rs></us></rs></us></rs></us></rs></us></rs></us>	
FGP	2.091A [*]	FINGER NUMBER(FGP)	N	2	2	1	1		
RCN1	2.091B	RIDGE COUNT NUMBER 1- (RCN1)	N	1	2	1	1		
RCD2	2.092	RIDGE CORE DELTA TWO FOR SUBPATTERN CLASSIFICATION	SET			0	10	2.092:01 <us>10<rs>02<us>0<rs>03 <us>0<rs>04<us>0<rs>05<us>0<r S>06<us>0<rs>07<us>08<us>08<us>0 0<rs>09<us>0<rs>10<us>0<rs>08<us>0<rs>08<us>0<rs>08<us>0<rs>00<us>0<rs>00<us>0<rs>00<us>0<rs>00<us>0<rs>00<us>0<rs>00<us>0<rs>00<us>0<rs>00<us>0<rs>00<us>0<rs>00<us>0<rs>00<us>0<rs>00<us>0<rs>00<us>0<rs>00<us>0<us>0<us>0<rs>00<us>0<us>0<us>0<us>0<us>0<us>0<us>0<</us></us></us></us></us></us></us></rs></us></us></us></rs></us></rs></us></rs></us></rs></us></rs></us></rs></us></rs></us></rs></us></rs></us></rs></us></rs></us></rs></us></rs></us></rs></us></rs></us></rs></us></rs></us></rs></us></rs></us></us></us></rs></us></r </us></rs></us></rs></us></rs></us></rs></us>	
FGP	2.092A	FINGER NUMBER(FGP)	N	2	2	1	1		
RCN2	2.092B	RIDGE COUNT NUMBER 2-(RCN2)	N	1	2	1	1		
SPCN	2.093	SPECIAL POPULATION_COGNIZANT FILE NUMBER (Future Capability)	AN	3	20	0	<u> 1000</u>	2.093:SLC1031234 <gs></gs>	
CCN	2.094	COURT CASE NUMBER (Future Capability)	ANS	1	20	0	4 <u>0</u>	2.094:NY123456789 <gs></gs>	Any printable 7-bit ASCII charact except period is allowed. Embedded blanks are not allowed CCN must not begin with a blan
RFR	2.095	REQUEST FEATURES RECORD (Future CapabilityNGI Increment 3)	А	1	1	0	1	2.095:Y <gs></gs>	
RPR	2.096	REQUEST PHOTO RECORD	Α	1	1	0	1	2.096:Y <gs></gs>	
NDR	2.098	NAME OF DESIGNATED REPOSITORY	N	1	3	0	4 <u>10</u>	2.098:1 <gs></gs>	
SAN	2.099	STATE ARREST NUMBER(Future Capability)	ANS	0	20	0	1	2.099:NY123456789 <gs></gs>	Any printable 7-bit ASCII charactis allowed. except period (.). Embedded blanks not permitted Must not begin with blank.
NAM1	2.2001	NAME-ONE (Future Capability)	AS	1	50	0	4 <u>0</u>	2.2001:SMITHBRIAN <gs></gs>	Any 7-bit non-Ctrl character
NAM2	2.2002	NAME-TWO (Future Capability)	AS	1	50	0	<u>0</u> 4	2.2002:BRIANDAVID <gs></gs>	Any 7-bit non-Ctrl character
NAM3	2.2003	NAME-THREE (Future Capability)	AS	1	50	0	<u>0</u> 4	2.2003:DAVIDSMITH <gs></gs>	Any 7-bit non-Ctrl character
NAM4	2.2004	NAME-FOUR (Future Capability)	AS	1	50	0	<u>0</u> 4	2.2004:MAHFOUZ <gs></gs>	Any 7-bit non-Ctrl character
NAM5	2.2005	NAME-FIVE (Future Capability)	AS	1	50	0	<u>0</u> 4	2.2005:al ARABI <gs></gs>	Any 7-bit non-Ctrl character
CSF	2.2006	CASCADED SEARCH FLAG (Future Capability)	Α	2	2	0	<u>0</u> 4	2.2006:CR <gs></gs>	
SDOB	2.2007	SUBMITTED DATE OF BIRTH (Future Capability)	N	8	8	0	<u>0</u> 4	2.2007:10470123 <gs></gs>	
SNAM	2.2008	SUBMITTED NAME (Future Capability)	AS	3	30	0	<u>0</u> 4	2.2008:JONES, ANTHONY P <gs></gs>	Commas, hyphens and blanks a all allowed as special characters
PTY	2.2009	PHOTO TYPE (Future Capability)	N	1	1	0	<u>0</u> 4	2.2009:1 <gs></gs>	
NIR	2.2010	NUMBER OF IMAGES REQUESTED (Future	N	0	2	0	1	2.2010:2 <gs></gs>	

Formatted: Left: 1.42", Right: 1.45", Top: 0.5", Bottom: 0.5"

Formatted Table

IAFIS-DOC-01078-9.2<u>3 Draft</u>

C-46 13<u>27</u>, 2011

	Field			(not includi	l Size ⁹ ng Character Irators)		rrence		
Identifier	Number	Field Name	Character	Min	Max	Min	Max	Example	Comments/Special Characters
*tbd	2.2011	RAP BACK VERIFICATION STATUS (Future Capability)	А	1	1	0	<u>0</u> 4	2.2011 :Y <gs></gs>	
IIR	2.2012	IRIS IMAGES REQUESTED (Future Capability)	N	1	1	0	<u>0</u> 4	2.2012:0 <gs></gs>	
DMI	2.2013	DISPOSITION MAINTENANCE INDICATOR (Future Capability)	А	1	1	0	<u>0</u> 4	2.2013:A <gs></gs>	
*tbd	2.2014	RAP BACK ELIGIBILITY (Future Capability)	Α	1	1	0	<u>0</u> 4	2.2014:Y <gs></gs>	
*tbd	2.2015	RAP BACK EXPIRATION DATE (Future Capability)	N	8	8	0	<u>0</u> 4	2.2015:20100101 <gs></gs>	
DNAF	2.2016	DNA FLAG (Future Capability)	A	1	1	0	<u>0</u> 4	2.2016:N <gs></gs>	
DORI	2.2017	DNA LOCATION (Future Capability)	AN	9	9	0	<u>0</u> 4	2.2017:TX9876543 <gs></gs>	
DNAC	2.2018	DNA IN CODIS FLAG (Future Capability)	N	1	1	0	<u>0</u> 4	2.2018:Y <fs></fs>	
SEAL	2.2019	SEAL ARREST FLAG (Future Capability)	Α	1	1	0	<u>0</u> 4	2.2019:N <gs></gs>	
*tbd	2.2020	RAP BACK RECIPIENT (Future Capability)	ANS	9	9	0	<u>0</u> 3	2.2020:NY0303000 <gs></gs>	
IFS	2.2021	IDENTIFICATION FIREARMS SALES (Future Capability)	А	1	1	0	<u>0</u> 4	2.2021:D <gs></gs>	
CIDN	2.2022	CONTRIBUTOR ASSIGNED IDENTIFICATION NUMBER	AN	10	10	0	1	2.2022:CINR12345 <gs></gs>	
SII	2.2023	SUPPLEMENTARY IDENTITY INFORMATION	ANS	4	10,000	0	1	2.2023: <sample content="" sii=""><gs></gs></sample>	Any printable 7-bit ASCII charact is allowed.
HTI	2.2024	HIT TYPE INDICATOR	A	1	10	0	1	2.2024:RISC <gs></gs>	
GEO_TIME	2.2025	GEOGRAPHIC COORDINATE DATE TIME STAMP (Future Capability)	AN	15	15	0	<u>0</u> 4	2.305:201002041400500z <gs></gs>	
EO_CORD	2.2026	GEOGRAPHIC COORDINATE LOCATION (Future Capability)	SET			0	1	2.306:43 <us>02<us>55<us>123<us> 14<us>35<gs></gs></us></us></us></us></us>	
LATD	2. 2026A	LATITUDE DEGREE (Future Capability)	NS	1	9	1	1		Period, Plus, Hyphen
LATM	2. 2026B	LATITUDE MINUTE (Future Capability)	NS	1	8	0	1		Period
LATS	2.2026C	LATITUDE SECOND (Future Capability)	NS	1	8	0	1		Period
LOND	2. 2026D	LONGITUDE DEGREE (Future Capability)	NS	1	10	1	1		Period, Plus, Hyphen
LONM	2. 2026E	LONGITUDE MINUTE (Future Capability)	NS	1	8	0	1		Period
LONS	2. 2026F	LONGITUDE SECOND (Future Capability)	NS	1	8	0	1		Period
DATUM_ID	2. 2027	GEOGRAPHIC COORDINATE DATUM (Future Capability)	ANS	4	13	0	1	2.307:AIRY <gs></gs>	Slash, Hyphen
BID	<u>2.2028</u>	BIOMETRIC IMAGE DESCRIPTION (NGI Increment 3)	<u>SET</u>			<u>0</u>	<u>1000</u>		
FBI/UCN	<u>2.2028A</u>	FBI NUMBER/UCN (NGI Increment 3)	<u>AN</u>	<u>1</u>	<u>9</u>				
IMT	2.2028B	IMAGE TYPE (NGI Increment 3)	<u>N</u>	<u>1</u>	<u>2</u>				
BSI	2.2028C	BIOMETRIC SET IDENTIFIER (NGI Increment 3)	N	4	24				
<u>FNR</u>	2.2028D	FINGER NUMBER REQUESTED (NGI Increment 3)	<u>N</u>	2	<u>2</u>				
<u>PPD</u>	2.2028E	PRINT POSITION DESCRIPTOR (NGI Increment 3)	AN	<u>5</u>	<u>5</u>				
SCNA	2.2028F	SEGMENT CONTROL NUMBER	AN	<u>0</u>	<u>10</u>				
BSI	2.2029	BIOMETRIC SET IDENTIFIER (NGI Increment 3)	<u>N</u>	<u>4</u>	<u>24</u>	<u>0</u>	<u>1</u>	2.2029:9283463 <gs></gs>	
<u>PPD</u>	<u>2.2030</u>	PRINT POSITION DESCRIPTOR (NGI Increment 3)	<u>SET</u>			<u>0</u>	1	2.3030:02 <us>FV1<gs></gs></us>	
<u>FGP</u>	2.2030A	FRICTION RIDGE GENERALIZEDPRINT POSITION (NGI Increment 3)	N	1	2				
<u>FIC</u>	2.2030B	FINGER IMAGE CODE (NGI Increment 3)	AN	<u>3</u>	<u>3</u>				
<u>BIA</u>	2.2031	BIOMETRIC IMAGE AVAILABLE (NGI Increment 3)	<u>N</u>	<u>1</u>	<u>2</u>	<u>0</u>	<u>1</u>	<u>2.23031:13<gs></gs></u>	
<u>ATR</u>	<u>2.2032</u>	AUDIT TRAIL RECORD (NGI Increment 3)	<u>SET</u>			<u>0</u>	<u>100</u>		
<u>ORI</u>	<u>2.2032A</u>	ORIGINATING AGENCY IDENTIFIER (NGI Increment 3)	AN	<u>9</u>	<u>9</u>				
DAT	2.2032B	DATE OF DISSEMINATION (NGI Increment 3)	N	8	8				

Formatted: Left: 1.42", Right: 1.45", Top: 0.5", Bottom: 0.5"

Formatted Table

IAFIS-DOC-01078-9.23 Draft

C-47 13<u>27</u>, 2011

		Table C-1 Fi	eld Edi	t Specif	ications	for T	ype-2	2 Elements	▲ ≥	+ F	Formatted Table
	Field			(not includi	l Size ⁹ ng Character irators)		urrence				Formatted: Left: 1.42", 0.5", Bottom: 0.5"
Identifier	Number	Field Name	Character	Min	Max	Min	Max	Example	Comments/Special Characters -		Formatted Table
TOT	2.2032C	TOT OF DISSEMINATION (NGI Increment 3)	<u>A</u>	<u>3</u>	<u>5</u>						offilatted Table
<u>BSI</u>	<u>2.2032D</u>	BIOMETRIC SET IDENTIFIER DISSEMINATED (NGI Increment 3)	N	<u>4</u>	<u>24</u>						
IMT	2.2032E	IMAGE TYPE DISEMINATED (NGI Increment 3)	N	<u>1</u>	<u>2</u>						
<u>FNR</u>	2.2032F	FRICTION RIDGE POSITION REQUESTED (NGI Increment 3)	N	2	2						
PPD	2.2032G	PRINT POSITION DESCRIPTION (NGI Increment 3)	AN	<u>6</u>	<u>7</u>					1	
CNL	<u>2.2033</u>	CANDIDATE INVESTIGATIVE LIST (NGI Increment 3)	<u>SET</u>			<u>0</u>	<u>99</u>				
UCN	2.2033A	FBI NUMBER/UCN (NGI Increment 3)	AN	<u>1</u>	<u>9</u>					1	
NAM	2.2033B	MASTER NAME (NGI Increment 3)	ANS	<u>3</u>	30 250					1	
BSI	2.2033C	BIOMETRIC SET IDENTIFIER (NGI Increment 3)	<u>N</u>	<u>4</u>	<u>24</u>						
IMT	2.2033D	IMAGE TYPE (NGI Increment 3)	N	<u>1</u>	2						
FGP	<u>2.2033E</u>	FRICTION RIDGE GENERALIZED POSITION (NGI Increment 3)	N	2	2						
PPD	2.2033F	PRINT POSITION DESCRIPTOR (NGI Increment 3)	<u>AN</u>	<u>5</u>	<u>5</u>						
MSC	2.2033G	MATCH SCORE (NGI Increment 3)	<u>N</u>	<u>1</u>	<u>6</u>						
BIA	2.2033H	BIOMETRIC IMAGE AVAILABLE (NGI Increment 3)	<u>N</u>	<u>1</u>	2						
NDR	<u>2.20331</u>	NAME OF DESIGNATED REPOSITORY (NGI Increment 3)	<u>NS</u>	1	<u>400</u>				SPC values only separated by commas		
<u>IDC</u>	<u>2.2033J4</u>	IMAGE DESIGNATION CHARACTER (NGI Increment 3)	N	1	2						
NOT	2.2033KJ	NOTE FIELD (NGI Increment 3)	ANS	<u>1</u>	<u>1000</u>					1	
ULR	2.2034	UNSOLVED LATENT RETAINED (NGI Increment 3)	<u>A</u>	<u>1</u>	<u>1</u>	<u>0</u>	<u>1</u>	2.2034:Y <gs></gs>			
<u>EVI</u>	2.2035	EVENT IDENTIFIER (Future Capability)	N	<u>4</u>	<u>24</u>	<u>0</u>	<u>01</u>				

Right: 1.45", Top:

IAFIS-DOC-01078-9.2<u>3 Draft</u>

Ţ	able C-2 Type-2 Record Hierarchical Model for XML Encoding		
Element Tag	XML Representation	Min	Max
_	<pre><itl:packagedescriptivetextrecord></itl:packagedescriptivetextrecord></pre>	<u>1</u>	*
<u>RCC</u>	<ansi-nist:recordcategorycode></ansi-nist:recordcategorycode>	<u>1</u>	<u>1</u>
IDC 2.002	<ansi-nist:imagereferenceidentification></ansi-nist:imagereferenceidentification>	1	1
_	<nc:identificationid></nc:identificationid>	_	
_	<itl:userdefineddescriptivedetail></itl:userdefineddescriptivedetail>	1	1
_	<ebts:domaindefineddescriptivefields></ebts:domaindefineddescriptivefields>	<u>1</u>	1
RET 2.005	<ansi-nist:recordretentionindicator></ansi-nist:recordretentionindicator>	<u>1</u>	<u>1</u>
SCO 2.007	<ansi-nist:recordforwardorganizations></ansi-nist:recordforwardorganizations>	<u>0</u>	1
_	<nc:organizationidentification></nc:organizationidentification>	<u>1</u>	<u>9</u>
_	<nc:identificationid></nc:identificationid>		
RAP 2.070	<ansi-nist:recordrapsheetrequestindicator></ansi-nist:recordrapsheetrequestindicator>	<u>0</u>	1
ATN 2.006	<nc:caveattext></nc:caveattext>	<u>0</u>	1
<u>IMT 2.062</u>	<ebts:recordbiometricimagecategorycode></ebts:recordbiometricimagecategorycode>	<u>0</u>	<u>1000</u>
<u>IMA 2.067</u>	<ebts:recordimagecapturedetail></ebts:recordimagecapturedetail>	<u>0</u>	1
<u>MAK 2.067A</u>	<pre><ansi-nist:capturedevicemaketext></ansi-nist:capturedevicemaketext></pre>	1	1
<u>MODL 2.067B</u>	<pre><ansi-nist:capturedevicemodeltext></ansi-nist:capturedevicemodeltext></pre>	<u>1</u>	<u>1</u>
<u>SERNO</u> 2.067C	<ansi-nist:capturedeviceserialnumbertext></ansi-nist:capturedeviceserialnumbertext>		4
*PTY 2.2009		<u>1</u>	1
<u>PTT 2.2009</u>	<pre><ansi-nist:imagecategorycode> <ebts:recordbiometriccapturegeolocation></ebts:recordbiometriccapturegeolocation></ansi-nist:imagecategorycode></pre>		<u>1</u>
- *GEO_TIME		<u>0</u>	<u> </u>
2.2025	<pre><ansi-nist:transactionutcdate></ansi-nist:transactionutcdate></pre>	1	<u>1</u>
_	<pre><nc:datetime></nc:datetime></pre>		_
*GEO_CORD 2.2026	<pre><nc:geographiccoordinatelatitude></nc:geographiccoordinatelatitude></pre>	1	<u> </u>
<u>*LATD</u> 2.2026A	<pre><nc:latitudedegreevalue></nc:latitudedegreevalue></pre>	- 1	1
*LATM 2.2026B	<pre><nc:latitudeminutevalue></nc:latitudeminutevalue></pre>	0	1
*LATS 2.2026C	<nc:latitudesecondvalue></nc:latitudesecondvalue>	<u>0</u>	<u> </u>

- - Formatted Table

٠

IAFIS-DOC-01078-9.2<u>3 Draft</u>

Element Tag XN	<u>AL Representation</u>	Min	Max
	<nc:geographiccoordinatelongitude></nc:geographiccoordinatelongitude>	1	1
*LOND	angul angituda Dagraa Valuas		
2.2026D *LONM	<pre><rc:longitudedegreevalue></rc:longitudedegreevalue></pre>	1	1
2.2026E	<nc:longitudeminutevalue></nc:longitudeminutevalue>	<u>0</u>	1
<u>LONS</u> 2.2026F	<pre><nc:longitudesecondvalue></nc:longitudesecondvalue></pre>	<u>0</u>	1
*DATUM_ID 2.2027	<pre><ebts:geographiccoordinatedatumcode></ebts:geographiccoordinatedatumcode></pre>	1	1
ULR 2.2034	<pre><ebts:recordlatentretentionindicator></ebts:recordlatentretentionindicator></pre>	0	1
NDR 2.098	<ebts:recordfbirepositorycode></ebts:recordfbirepositorycode>	0	10
TD 2.058	<ebts:recordimagerecordcategoryrequestcode></ebts:recordimagerecordcategoryrequestcode>	0	1
NIR 2.2010	<pre><ebts:recordimagesrequestedquantity></ebts:recordimagesrequestedquantity></pre>	0	1
*IIR 2.2012	<ebts:recordirisimagesrequestedcode></ebts:recordirisimagesrequestedcode>	<u>0</u>	1
*CSF 2.2006	<pre><ebts:recordcascadedsearchcode></ebts:recordcascadedsearchcode></pre>	<u>0</u>	1
RFR 2.095	<ebts:recordfeaturesrequestindicator></ebts:recordfeaturesrequestindicator>	<u>0</u>	1
RPR 2.096	<pre><ebts:recordphotorequestindicator></ebts:recordphotorequestindicator></pre>	<u>0</u>	1
*TBD 2.2014	<ebts:recordrapbackeligibilityindicator></ebts:recordrapbackeligibilityindicator>	<u>0</u>	1
*TBD 2.2015	<ebts:recordrapbackexpirationdate></ebts:recordrapbackexpirationdate>	<u>0</u>	1
	<nc:date></nc:date>		_
*TBD 2.2020	<pre><ebts:recordrapbackownerorganization></ebts:recordrapbackownerorganization></pre>	<u>0</u>	<u>3</u>
	<nc:organizationidentification></nc:organizationidentification>	<u>1</u>	1
	<nc:identificationid></nc:identificationid>		_
*TBD 2.052	<pre><ebts:recordrapbackrequestcode></ebts:recordrapbackrequestcode></pre>	<u>0</u>	1
*TBD 2.2011	<pre><ebts:recordrapbackverificationindicator></ebts:recordrapbackverificationindicator></pre>	<u>0</u>	1
*SPCN 2.093	<ebts:recordspecialpopulationcognizantfileidentification></ebts:recordspecialpopulationcognizantfileidentification>	<u>0</u>	<u>100</u>
	<nc:identificationid></nc:identificationid>	_	_
	<pre><ebts:recordtransactiondata></ebts:recordtransactiondata></pre>	<u>0</u>	1
VIIL 2.042	<ansi-nist:transactionsubmissionmilitarycode></ansi-nist:transactionsubmissionmilitarycode>	<u>0</u>	1
EID 2.049	<ansi-nist:transactionuseridentification></ansi-nist:transactionuseridentification>	<u>0</u>	1
	<nc:identificationid></nc:identificationid>	_	_

- - Formatted Table

.

-

Formatted Table

Sep. 12<mark>July 8</mark>May

]	Table C-2 Type-2 Record Hierarchical Model for XML Encoding		
Element Tag	XML Representation	Min	Max
<u>CFS 2.077</u>		<u>0</u>	<u>200</u>
CSR 2.048	<ebts:transactioncivilsearchrequestindicator></ebts:transactioncivilsearchrequestindicator>	0	1
NOT 2.088	<ebts:transactiondescriptiontext></ebts:transactiondescriptiontext>	<u>0</u>	1
*DMI 2.2013	<ebts:transactiondispositionmaintenancecode></ebts:transactiondispositionmaintenancecode>	0	1
ETC 2.069	<ebts:transactionestimatedcompletionminutesquantity></ebts:transactionestimatedcompletionminutesquantity>	0	200
-	<ebts:transactionfingerprintimagesrequested></ebts:transactionfingerprintimagesrequested>	<u>0</u>	1
FNR 2.057	<ansi-nist:fingerpositioncode></ansi-nist:fingerpositioncode>	<u>1</u>	<u>13</u>
_	<ebts:transactionfingerprintimagesupdated></ebts:transactionfingerprintimagesupdated>	<u>0</u>	1
FIU 2.072	<a>si-nist:FingerPositionCode>	1	13
**PPD 2.2030	<ebts:transactionprintpositiondescriptors></ebts:transactionprintpositiondescriptors>	<u>0</u>	10
_	<pre><ansi-nist:fingerpositioncode></ansi-nist:fingerpositioncode></pre>	1	1
_		<u>1</u>	1
<u>NCR 2.079</u>	<ebts:transactionimagesrequestedquantity></ebts:transactionimagesrequestedquantity>	<u>0</u>	1
-	<ebts:transactionbiometricimagesrequested></ebts:transactionbiometricimagesrequested>	<u>0</u>	1
**BID 2.2028	<ebts:biometricimagedescription></ebts:biometricimagedescription>	0	1000
FBI/UCN	· Descent ED II deschift settien:	0	
<u>2.2028A</u>		<u>0</u>	
- IMT 2.2028B	<pre></pre>		- 4
BSI 2.2028B	<ebts:biometricimagecategorycode></ebts:biometricimagecategorycode>	0	1
FNR 2.2028D	<ebts:biometricsetid> <ansi-nist:frictionridgepositioncode></ansi-nist:frictionridgepositioncode></ebts:biometricsetid>	0	<u> </u>
PPD 2.2028E	<pre><ansi-nist.rnctionridgerositioncode> </ansi-nist.rnctionridgerositioncode></pre>	0	1
<u>1102.2020L</u>	<pre><ebis:finitefositiondescriptors> <ansi-nist:fingerpositioncode></ansi-nist:fingerpositioncode></ebis:finitefositiondescriptors></pre>	1	1
	<pre><ansi-nist.ringerpositioncode> </ansi-nist.ringerpositioncode></pre>	1	1
 QDD 2.004	<pre><ebts:ringerinagecode> </ebts:ringerinagecode></pre>	0	<u> </u>
	<ebis: transactionquerydeptitcode=""> <ebis: transactionresponsedata=""></ebis:></ebis:>	0	4
- <u>HTI 2.2024</u>	<ebis: transactionresponsedata=""> <ebis: transactionhitcategorycode=""></ebis:></ebis:>	0	<u> </u>
EXP 2.080	<pre></pre>	0	<u> </u>
ACN 2.071		0	1
ACN 2.0/1		<u>U</u>	



C-51 13<u>27</u>, 2011

Ī	able C-2 Type-2 Record Hierarchical Model for XML Encoding		
Element Tag	XML Representation	Min	Max
_	<ebts:transactionaudittrailrecordlist></ebts:transactionaudittrailrecordlist>	<u>0</u>	<u>1</u>
**ATR 2.2032	<pre><ebts:audittrailrecord></ebts:audittrailrecord></pre>	1	<u>100</u>
ORI 2.2032A	<ebts:recordreceivingagency></ebts:recordreceivingagency>	1	<u>1</u>
_	<nc:identificationid></nc:identificationid>	_	_
DAT 2.2032B	<ebts:recorddisseminationdate></ebts:recorddisseminationdate>	1	<u>1</u>
_	<nc:date></nc:date>	_	_
TOT 2.2032C		1	<u>1</u>
BSI 2.2032D	<ebts:biometricsetid></ebts:biometricsetid>	<u>0</u>	<u>1</u>
<u>IMT 2.2032E</u>		<u>0</u>	<u>1</u>
FNR 2.2032F	<ansi-nist:frictionridgepositioncode></ansi-nist:frictionridgepositioncode>	<u>0</u>	<u>1</u>
PDD 2.2032G	<ebts:printprobablepositiondescriptors></ebts:printprobablepositiondescriptors>	<u>0</u>	<u>1</u>
_	<pre><ansi-nist:fingerpositioncode></ansi-nist:fingerpositioncode></pre>	1	<u>1</u>
_	<ansi-nist:majorcaseprintcode></ansi-nist:majorcaseprintcode>	1	<u>1</u>
**CNL 2.2033		<u>0</u>	<u>1</u>
_	<pre><ebts:candidate></ebts:candidate></pre>	1	<u>99</u>
FBI/UCN 2.2033A	<i:personfbiidentification></i:personfbiidentification>	1	1
	<nc:identificationid></nc:identificationid>	<u> </u>	<u> </u>
- NAM 2.2033B	<ebts:personname></ebts:personname>	0	- 1
	<nc:persongivenname></nc:persongivenname>		
	<nc:personmiddlename></nc:personmiddlename>	_	-
	<nc:personsurname></nc:personsurname>		_
BSI 2.2033C	<ebts:biometricsetid></ebts:biometricsetid>	0	1
IMT 2.2033D	<ebts:recordbiometricimagecategorycode></ebts:recordbiometricimagecategorycode>	0	1
FGP 2.2033E	<pre><ansi-nist:frictionridgepositioncode></ansi-nist:frictionridgepositioncode></pre>	0	1
PPD 2.2033F	<pre><ebts:printpositiondescriptors></ebts:printpositiondescriptors></pre>	<u>0</u>	1
-	<ansi-nist:fingerpositioncode></ansi-nist:fingerpositioncode>	<u>1</u>	<u>1</u>
_	<ebts:fingerimagecode></ebts:fingerimagecode>	<u>1</u>	1
MSC 2.2033G	<ebts:candidatematchscorevalue></ebts:candidatematchscorevalue>	<u>0</u>	1

--- Formatted Table

4

4

--- Formatted Table

IAFIS-DOC-01078-9.2<u>3 Draft</u>

C-52 13<u>27</u>, 2011

Element Tag	XML Representation	Min	Max
BIA 2.2033H	<ebts:biometricimageavailablecode></ebts:biometricimageavailablecode>	<u>0</u>	<u>5</u>
NDR 2.2033I	<ebts:recordfbirepositorycode></ebts:recordfbirepositorycode>	<u>0</u>	100
IDC 2.2033J	<pre><ansi-nist:imagereferenceidentification></ansi-nist:imagereferenceidentification></pre>	<u>0</u>	1
_	<nc:identificationid></nc:identificationid>	_	_
<u>NOT 2.2033K</u>	<pre><ebts:oripointofcontacttext></ebts:oripointofcontacttext></pre>	<u>0</u>	1
PEN 2.078	<ebts:transactionpenetrationqueryresponsepercent></ebts:transactionpenetrationqueryresponsepercent>	<u>0</u>	1
<u>RSR 2.065</u>	<ebts:transactionrepositoryresponse></ebts:transactionrepositoryresponse>	<u>0</u>	1
_	<ebts:transactionrepositoryresponserecord></ebts:transactionrepositoryresponserecord>	<u>0</u>	*
_	<pre><ebts:repositoryparametertext></ebts:repositoryparametertext></pre>	<u>1</u>	1
_	<ebts:repositoryparametervaluetext></ebts:repositoryparametervaluetext>	1	1
_	<ebts:repositorycriminalparameterpercent></ebts:repositorycriminalparameterpercent>	1	1
_	<ebts:repositorycivilparameterpercent></ebts:repositorycivilparameterpercent>	1	1
_	<ebts:repositorycombinedparameterpercent></ebts:repositorycombinedparameterpercent>	1	1
REC 2.082	<ebts:transactionresponseindicator></ebts:transactionresponseindicator>	<u>0</u>	1
<u>SRF 2.059</u>	<ebts:transactionsearchresultscode></ebts:transactionsearchresultscode>	<u>0</u>	1
<u>MSG 2.060</u>	<pre><ebts:transactionstatustext></ebts:transactionstatustext></pre>	<u>0</u>	11
<u>SII 2.2023</u>	<ebts:transactionsupplementaryidentityinformationtext></ebts:transactionsupplementaryidentityinformationtext>	<u>0</u>	1
<u>ERS 2.075</u>	<ebts:transactionelectronicrapsheettext></ebts:transactionelectronicrapsheettext>	<u>0</u>	1
<u>GEO 2.044</u>	<ebts:transactionsearchareacode></ebts:transactionsearchareacode>	<u>0</u>	5
<u>PRI 2.076</u>	<ebts:transactionsearchprioritycode></ebts:transactionsearchprioritycode>	<u>0</u>	1
<u>TSR 2.043</u>	<ebts:transactionsearchrequestcategorycode></ebts:transactionsearchrequestcategorycode>	<u>0</u>	1
<u>ULF 2.083</u>	<ebts:transactionunsolvedlatentfileindicator></ebts:transactionunsolvedlatentfileindicator>	<u>0</u>	1
_	<pre><ebts:recordactivity></ebts:recordactivity></pre>	<u>0</u>	1
DOA 2.045	<pre><nc:activitydate></nc:activitydate></pre>	<u>0</u>	1
_	<nc:date></nc:date>	_	
RFP 2.037	<pre><nc:activityreasontext></nc:activityreasontext></pre>	0	1
*EVI 2.2035		0	1
OCA 2.009	<pre><nc:casetrackingid></nc:casetrackingid></pre>	<u>0</u>	1
ICO 2.056	<pre><j:subjectoffendernoticetext></j:subjectoffendernoticetext></pre>	0	1

٠

13<u>27</u>, 2011

lement Tag	KML Representation	Min	Max
ASL 2.047	<j:arrest></j:arrest>	<u>0</u>	40
DOO 2.047A	<nc:activitydate></nc:activitydate>	0	1
	<nc:date></nc:date>		
AOL 2.047B	<ebts:chargetext></ebts:chargetext>	1	1
CSL 2.051	<j:arrestcharge></j:arrestcharge>	0	1
	<j:chargedisposition></j:chargedisposition>		_
	<pre><j:chargedispositioncondition></j:chargedispositioncondition></pre>	_	_
COL 2.051B	<ebts:chargetext></ebts:chargetext>	1	1
CDD 2.051A	<nc:conditionsetdate></nc:conditionsetdate>	0	1
	<nc:date></nc:date>		
CPL 2.051C	<pre><j:chargedispositionothertext></j:chargedispositionothertext></pre>	0	1
	<j:arrestrelease></j:arrestrelease>	0	1
SSD 2.054	<nc:activitydate></nc:activitydate>	1	1
	<nc:date></nc:date>		
SLE 2.055	<nc:activitystatus></nc:activitystatus>	- 1	1
	<nc:statustext></nc:statustext>	1	1
*SAN 2.099	<j:arrestsequenceid></j:arrestsequenceid>	0	1
	<nc:identificationid></nc:identificationid>		
*CCN 2.094	<pre><j:courteventsequenceid></j:courteventsequenceid></pre>	0	1
	<nc:identificationid></nc:identificationid>		
DOS 2.046	<ebts:arrestdatesuffixcode></ebts:arrestdatesuffixcode>	0	1
*SEAL 2.2019	<ebts:arrestsealindicator></ebts:arrestsealindicator>	0	1
CRI 2.073	<ebts:recordcontrollingagency></ebts:recordcontrollingagency>	<u>0</u>	3
	<nc:organizationidentification></nc:organizationidentification>		
	<nc:identificationid></nc:identificationid>		_
SCNA 2.086	<ebts:afissegmentcontrolid></ebts:afissegmentcontrolid>	<u>0</u>	1
BSI 2.2029	<ebts:biometricsetid></ebts:biometricsetid>	0	1000
CST 2.061	<nc:casetitletext></nc:casetitletext>	0	1
CRN 2.085	<ebts:civilrecordidentification></ebts:civilrecordidentification>	0	1



4

٠

- Formatted Table

13<u>27</u>, 2011

Element Tag	XML Representation	Min	Max
	<nc:identificationid></nc:identificationid>		
<u>CIN 2.010</u>	<ebts:contributorcaseidentificationnumber></ebts:contributorcaseidentificationnumber>	0	- 5
CIN PRE			
<u>2.010A</u>	<ebts:contributorcaseprefixidentification></ebts:contributorcaseprefixidentification>	1	1
_	<pre><nc:identificationcategorytext></nc:identificationcategorytext></pre>		
<u>CIN_ID</u>			
<u>2.010B</u>	<ebts:contributorcaseidentification></ebts:contributorcaseidentification>	<u>1</u>	1
_	<pre><nc:identificationid></nc:identificationid></pre>	_	_
<u>CIX 2.011</u>	<ebts:contributorcaseextensionidentification></ebts:contributorcaseextensionidentification>	<u>1</u>	1
_	<nc:identificationid></nc:identificationid>	_	_
<u>FFN 2.003</u>	<ebts:fbifilenumber></ebts:fbifilenumber>	<u>0</u>	1
_	<nc:identificationid></nc:identificationid>		_
_	<ebts:fbilatentcaseidentification></ebts:fbilatentcaseidentification>	<u>0</u>	1
LCN 2.012		<u>1</u>	1
_	<pre><nc:identificationid></nc:identificationid></pre>		_
LCX 2.013		<u>1</u>	1
	<nc:identificationid></nc:identificationid>	_	_
<u>CIDN 2.2022</u>	<ebts:contributorassignedidentificationnumber></ebts:contributorassignedidentificationnumber>	<u>0</u>	1
_	<pre><nc:identificationid></nc:identificationid></pre>		_
<u>OFC 2.053</u>	<ebts:offensecategorycode></ebts:offensecategorycode>	<u>0</u>	1
_	-		_
_	<pre><ebts:recordsubject></ebts:recordsubject></pre>	<u>0</u>	1
<u>AGR 2.023</u>	<pre><nc:personagemeasure></nc:personagemeasure></pre>	<u>0</u>	1
_	<pre><nc:measurerangevalue></nc:measurerangevalue></pre>		_
_	<pre><nc:rangeminimumvalue></nc:rangeminimumvalue></pre>		_
_	<pre><nc:rangemaximumvalue></nc:rangemaximumvalue></pre>	_	_
<u>AKA 2.019</u>	<ebts:personalternatename></ebts:personalternatename>	<u>0</u>	<u>10</u>
_	<pre><nc:persongivenname></nc:persongivenname></pre>		_
_	<nc:personmiddlename></nc:personmiddlename>	_	

Sep. 12July 8May

Table C-2 Type-2 Record Hierarchical Model for XML Encoding			
Element Tag	XML Representation	Min	Max
_	<nc:personmiddlename></nc:personmiddlename>	_	_
DOB 2.022	<pre><nc:personbirthdate></nc:personbirthdate></pre>	0	5
_	<pre><nc:date></nc:date></pre>		_
<u>CTZ 2.021</u>	<ebts:personcitizenshipcode></ebts:personcitizenshipcode>	0	1
EYE 2.031	<pre><nc:personeyecolorcode></nc:personeyecolorcode></pre>	<u>0</u>	1
HAI 2.032	<pre><ebts:personhaircolorcode></ebts:personhaircolorcode></pre>	<u>0</u>	1
<u>HGT 2.027</u>	<pre><nc:personheightmeasure></nc:personheightmeasure></pre>	<u>0</u>	<u>1</u>
_	<pre><nc:measurepointvalue></nc:measurepointvalue></pre>		
_	<nc:measureunittext></nc:measureunittext>	_	_
<u>HTR 2.028</u>	<pre><nc:personheightmeasure></nc:personheightmeasure></pre>	0	1
-	<pre><nc:measurerangevalue></nc:measurerangevalue></pre>	_	_
-	<pre><nc:rangeminimumvalue></nc:rangeminimumvalue></pre>	_	-
_	<pre><nc:rangemaximumvalue></nc:rangemaximumvalue></pre>	_	-
-	<pre><nc:measureunittext></nc:measureunittext></pre>		_
NAM 2.018	<pre><ebts:personname></ebts:personname></pre>	0	1
<u>NAM</u> 2.018/*NAM3			
2.2002	<pre><nc:persongivenname></nc:persongivenname></pre>		_
<u>NAM</u> 2.018/*NAM2 2.2003	<nc:personmiddlename></nc:personmiddlename>		
<u>NAM</u> 2.018/*NAM1 2.2001	<nc:personsurname></nc:personsurname>		-
*NAM4 2.2004	<ebts:personfourthimportancename></ebts:personfourthimportancename>		_
*NAM5 2.2005	<ebts:personfifthimportancename></ebts:personfifthimportancename>	-	-
MNU 2.017	<nc:personotheridentification></nc:personotheridentification>	- 0	- 4
	<nc:identificationid></nc:identificationid>	1	1
-	<ebts:personidcategorycode></ebts:personidcategorycode>	1	1
SMT 2.026	<nc:personphysicalfeature></nc:personphysicalfeature>	0	1
- <u></u>	<nc:physicalfeaturecategorycode></nc:physicalfeaturecategorycode>	0	10

.

IAFIS-DOC-01078-9.2<u>3 Draft</u>

C-56 13<u>27</u>, 2011

]	able C-2 Type-2 Record Hierarchical Model for XML Encodi	ng	
Element Tag	XML Representation	Min	Max
RAC 2.025	<pre><nc:personracecode></nc:personracecode></pre>	<u>0</u>	1
SEX 2.024	<pre><ebts:personsexcode></ebts:personsexcode></pre>	<u>0</u>	1
SOC 2.016	<pre><nc:personssnidentification></nc:personssnidentification></pre>	<u>0</u>	4
_	<nc:identificationid></nc:identificationid>		
<u>SID 2.015</u>	<pre><nc:personstateidentification></nc:personstateidentification></pre>	<u>0</u>	1000
_	<nc:identificationid></nc:identificationid>	_	_
_	<pre><nc:identificationcategorytext></nc:identificationcategorytext></pre>	_	_
<u>WGT 2.029</u>	<pre><nc:personweightmeasure></nc:personweightmeasure></pre>	<u>0</u>	1
_	<pre><nc:measurepointvalue></nc:measurepointvalue></pre>	_	
<u>WTR 2.030</u>	<pre><nc:personweightmeasure></nc:personweightmeasure></pre>	<u>0</u>	1
_	<nc:measurerangevalue></nc:measurerangevalue>		_
_	<nc:rangeminimumvalue></nc:rangeminimumvalue>	_	_
_	<pre><nc:rangemaximumvalue></nc:rangemaximumvalue></pre>	_	_
<u>POB 2.020</u>		<u>0</u>	1
*SDOB			
<u>2.2007</u>	<ebts:personsubmittedbirthdate></ebts:personsubmittedbirthdate>	<u>0</u>	1
_	<pre><nc:date></nc:date></pre>		_
<u>*SNAM</u>			
2.2008	<ebts:personsubmittedname></ebts:personsubmittedname>	<u>0</u>	<u>1</u>
	<pre><nc:persongivenname></nc:persongivenname></pre>		_
	<pre><nc:personmiddlename></nc:personmiddlename></pre>		_
	<pre><nc:personsurname></nc:personsurname></pre>		_
*UCN 2.081		<u>0</u>	<u>1</u>
_	<pre><nc:identificationid></nc:identificationid></pre>		_
<u>FBI 2.014</u>	<j:personfbiidentification></j:personfbiidentification>	<u>0</u>	<u>1000</u>
	<pre><nc:identificationid></nc:identificationid></pre>		
<u>*IFS 2.2021</u>	<j:personfirearmsalesdisqualifiedcode></j:personfirearmsalesdisqualifiedcode>	<u>0</u>	1
<u>PTD 2.063</u>	<ebts:persontypedesignatorcode></ebts:persontypedesignatorcode>	<u>0</u>	1
<u>TAA 2.087</u>	<ebts:personadulttreatmentindicator></ebts:personadulttreatmentindicator>	<u>0</u>	1

IAFIS-DOC-01078-9.23 Draft

C-57 13<u>27</u>, 2011

Ţ	Table C-2 Type-2 Record Hierarchical Model for XML Encoding			
Element Tag	XML Representation	Min	Max	
PHT 2.036	<ebts:persondigitalimageavailableindicator></ebts:persondigitalimageavailableindicator>	<u>0</u>	1	
PPA 2.035	<ebts:palmprintavailableindicator></ebts:palmprintavailableindicator>	<u>0</u>	1	
**BIA 2.2031	<ebts:biometricimageavailablecode></ebts:biometricimageavailablecode>	<u>0</u>	<u>5</u>	
*DNAF				
<u>2.2016</u>	<ebts:persondnaavailableindicator></ebts:persondnaavailableindicator>	<u>0</u>	1	
*DNAC				
<u>2.2018</u>	<ebts:binarycodisavailableindicator></ebts:binarycodisavailableindicator>	<u>0</u>	1	
*DORI 2.2017	<pre><nc:biometricrepositoryorganization></nc:biometricrepositoryorganization></pre>	<u>0</u>	<u>1</u>	
_	<pre><nc:organizationidentification></nc:organizationidentification></pre>		_	
_	<pre><nc:identificationid></nc:identificationid></pre>		_	
_	<ebts:personfingerprintset></ebts:personfingerprintset>		_	
DPR 2.038	<pre><nc:biometriccapturedate></nc:biometriccapturedate></pre>	<u>0</u>	<u>1</u>	
_	<pre><nc:date></nc:date></pre>		-	
AMP 2.084	<pre><itl:fingerprintimagefingermissing></itl:fingerprintimagefingermissing></pre>	<u>0</u>	<u>13</u>	
FGP 2.084A	<pre><ansi-nist:fingerpositioncode></ansi-nist:fingerpositioncode></pre>	_	_	
AMPCD				
<u>2.084B</u>	<itl:fingermissingcode></itl:fingermissingcode>		_	
<u>PAT 2.034 /</u>				
<u>RCD1 2.091</u>				
<u>/RCD2 2.092</u>	<ebts:fingerprintimagefinger></ebts:fingerprintimagefinger>	<u>0</u>	<u>10</u>	
<u>FGP 2.074 /</u>				
<u>2.034A /</u> 2.091A /				
2.091A7 2.092A	<pre><ansi-nist:fingerpositioncode></ansi-nist:fingerpositioncode></pre>	1	10	
FPC 2.033	<pre><ebts:ncicfingerprintclassificationcode></ebts:ncicfingerprintclassificationcode></pre>	0	<u>10</u>	
1102.035	<pre> <ebts:ridgecoredelta></ebts:ridgecoredelta></pre>	1	3	
- PATCL 2.034B	<pre><ebts:fingerprintpatternclassificationcode></ebts:fingerprintpatternclassificationcode></pre>	1	<u>3</u>	
RCN1 2.091B	<pre> <ebts: ingerprintratterriclassificationcode=""> </ebts:></pre>	0	1	
<u>RCN1 2.091B</u> <u>RCN2 2.092B</u>	<pre></pre>	0	4	
NCNZ 2.032D		<u>U</u>	<u> </u>	

--- Formatted Table

4

IAFIS-DOC-01078-9.2<u>3 Draft</u>

Element Tag	XML Representation	Min	Max
RES 2.041	<pre><ebts:residencelocation></ebts:residencelocation></pre>	0	1
	<nc:locationaddress></nc:locationaddress>		
_	<pre><nc:structuredaddress></nc:structuredaddress></pre>		
_	<pre><nc:locationstreet></nc:locationstreet></pre>		
_	<nc:streetnumbertext></nc:streetnumbertext>		_
_	<pre><nc:streetname></nc:streetname></pre>	_	_
_	<pre><nc:locationcityname></nc:locationcityname></pre>	_	_
_	<pre><nc:locationstatenciclstacode></nc:locationstatenciclstacode></pre>		_
_	<pre><nc:locationpostalcode></nc:locationpostalcode></pre>	_	_
EAD 2.039	<nc:employer></nc:employer>	<u>0</u>	1
_	<pre><nc:entityorganization></nc:entityorganization></pre>		_
_	<pre><nc:organizationname></nc:organizationname></pre>		_
<u>OCP 2.040</u>	<pre><nc:employeeoccupationtext></nc:employeeoccupationtext></pre>	<u>0</u>	1
EAD 2.039	<pre><nc:employmentlocation></nc:employmentlocation></pre>	<u>0</u>	1
_	<pre><nc:locationaddress></nc:locationaddress></pre>		
_	<pre><nc:structuredaddress></nc:structuredaddress></pre>		
_	<pre><nc:locationstreet></nc:locationstreet></pre>		
_	<pre><nc:streetnumbertext></nc:streetnumbertext></pre>		
_	<pre><nc:streetname></nc:streetname></pre>		
	<pre><nc:locationcityname></nc:locationcityname></pre>		
_	<pre><nc:locationstatenciclstacode></nc:locationstatenciclstacode></pre>		
	<pre><nc:locationpostalcode></nc:locationpostalcode></pre>		
<u>SDF</u>	<pre><ebts:statedefinedfields></ebts:statedefinedfields></pre>	<u>0</u>	<u>1</u>
* FUTURE			
CAPABILTIES			
**NGI			
Increment 3			

+

13<u>27</u>, 2011

<u>12July 8May</u>

Table C-2 Type-2 Record Hierarchical Model for XML Encoding

Max

Element Tag XML Representation

DEPRECATED

Element Tag	XML Representation	Min	Max
	<itl:packagedescriptivetextrecord></itl:packagedescriptivetextrecord>	1	<u>*</u>
RCC	<ansi-nist:recordcategorycode></ansi-nist:recordcategorycode>	1	-
IDC 2.002	<ansi-nist:imagereferenceidentification></ansi-nist:imagereferenceidentification>	1	-
	<itl:userdefineddescriptivetext></itl:userdefineddescriptivetext>	1	-
		1	-
RET 2.005		1	-
SCO 2.007		θ	-
	<pre></pre>	1	-
RAP 2.070		θ	
ATN 2.006	< <u></u>	θ	
IMT 2.062		θ	1
IMA 2.067		θ	
MAK 2.067A		1	
MODL 2.067B		1	
SERNO 2.067C		1	
*PTY 2.2009	cansi-nist-ImageCategoryCode>	Θ	
*GEO_CORD 2 2026	<ebts:recordbiometriccapturegeolocation></ebts:recordbiometriccapturegeolocation>	0	
*GEO TIME 2.2025	<u> </u>	4	
	<u> </u>		
*GEO_CORD 2 2026	<nc:geographiccoordinatelatitude></nc:geographiccoordinatelatitude>	1	
*LATD 2.2026A	<pre><nc:latitudedegreevalue></nc:latitudedegreevalue></pre>	4	

13<u>27</u>, 2011

Element Tag	XML Representation	Min	Max
*LATM 2.2026B		Θ	
*LATS 2.2026C		θ	
		4	
10ND 2.2026D	<u><nc:longitudedegreevalue></nc:longitudedegreevalue></u>	4	
*LONM 2.2026E	<u><nc:longitudeminutevalue></nc:longitudeminutevalue></u>	θ	
*LONS 2.2026F	<u><retcongitudesecondvalue></retcongitudesecondvalue></u>	θ	
*DATUM_ID-2.2027	<ebts:geographiccoordinatedatumcode></ebts:geographiccoordinatedatumcode>	1	
NDR 2.098		θ	
ITD 2.058		θ	
*NIR 2.2010		θ	
*# R 2.2012		θ	
*CSF 2.2006		θ	
*RFR 2.095		θ	
RPR 2.096		θ	
*TBD 2.2014		θ	
*TBD 2.2015		θ	
*180 2.2020		θ	
		4	
*180 2.052		0	
*TBD 2.2011		θ	
*SPCN 2.093		θ	40
		θ	
MIL 2.042		θ	
EID 2.049		θ	
	< <u></u>		
CFS 2.077		θ	-20
CSR 2.048		θ	

NOT 2.088 *DMI 2.2013 ETC 2.069 FNR 2.057 FNR 2.057 FNR 2.057 FNR 2.057 FIU 2.072	< < < < < < < < <	θ θ θ θ	
ETC 2.069 ENR 2.057 ENR 2.057 EIU 2.072	<pre></pre>	0 0	
<u>FNR 2.057</u> FNR 2.057 <u>FIU 2.072</u>		θ	
<u>FNR 2.057</u> FNR 2.057 <u>FIU 2.072</u>			
<u>FIU 2.072</u>		1	
			4
FIU 2.072		θ	
		1	1
NCR 2.079	<ebts:transactionimagesrequestedquantity></ebts:transactionimagesrequestedquantity>	θ	
QDD 2.004		θ	
		θ	
HTI 2.2024		θ	
EXP 2.080		0	
ACN 2.071		0	
		θ	
CAN 2.064		1	<u>(</u>
		1	
NAM 2.064B	<pre><nc:persongivenname></nc:persongivenname></pre>		
	<pre><nc:personmiddlename></nc:personmiddlename></pre>		
	<pre><nc:personsurname></nc:personsurname></pre>		
FNU 2.064A		1	
	<pre><nc:identificationid></nc:identificationid></pre>		
MSC 2.089		1	
FGP 2.074		θ	
		θ	
	<pre><nc:identificationid></nc:identificationid></pre>		
PEN 2.078	~ebts:TransactionPenetrationQueryResponsePercent>	θ	
RSR 2.065		θ	
	<ebts:transactionrepositoryresponserecord></ebts:transactionrepositoryresponserecord>	θ	<u>*</u>

Element Tag	XML Representation	Min	Max
		1	
		1	
		1	
REC 2.082		θ	
SRF 2.059		θ	
MSG 2.060		θ	1
SII 2.2023		θ	
ERS 2.075		θ	
GEO 2.044		θ	
PRI 2.076		θ	2(
TSR 2.043		θ	
ULF 2.083	<ebts:transactionunsolvedlatentfileindicator></ebts:transactionunsolvedlatentfileindicator>	θ	
		θ	
DOA 2.045		θ	
RFP 2.037		θ	
OCA 2.009	<pre></pre>	θ	
I CO 2.056		θ	
ASL 2.047		θ	4
DOO 2.047A		θ	
AOL 2.047B		1	
CSL 2.051		θ	
COL 2.051B		1	
CDD 2.051A	<pre></pre>	θ	
	<pre></pre>		

Element Tag	XML Representation	Min	Max
CPL 2.051C	<pre></pre>	Ð	4
		θ	4
SSD 2.054	<nc:activitydate></nc:activitydate>	1	1
SLE 2.055	<pre><nc:activitystatus></nc:activitystatus></pre>	1	4
		1	-
*SAN 2.099		0	
	<u>states a state state</u>		
*CCN 2.094		0	
	<u>ConsidentificationID></u>		
DOS 2.046		θ	-
*SEAL 2.2019		9	
CRI 2.073		θ	
	<pre><nc:identificationid></nc:identificationid></pre>		
SCNA 2.086		θ	20
CST 2.061		θ	
CRN 2.085		θ	
CIN 2.010		θ	20
CIN_PRE 2.010A		1	
CIN_ID 2.010B		1	
	<pre></pre>		
CIX 2.011		1	
	<pre></pre>		
FFN 2.003		θ	
	<pre></pre>		
		θ	
LCN 2.012		1	

Element Tag	XML Representation	Min	Max
	<pre></pre>		
LCX 2.013		1	1
CIDN 2.2022		θ	4
OFC 2.053		θ	<u>-</u>
		θ	4
AGR 2.023		θ	-
AKA 2.019		θ	-14
DOB 2.022	<pre><nc:personbirthdate></nc:personbirthdate></pre>	θ	į
CTZ 2.021		θ	-
EYE 2.031	<pre><nc:personeyecolorcode></nc:personeyecolorcode></pre>	θ	
HAI 2.032		θ	
HGT 2.027	<pre></pre>	θ	
HTR 2.028	<pre></pre>	θ	

Element Tag	XML Representation	Min	Max
NAM 2.018		θ	-1
NAM2 2 20023	<pre>cnc:PersonGivenNome></pre>		
NAM2 2.20032	<nc:personmiddlename></nc:personmiddlename>		
NAM12.2001	<nc:personsurname></nc:personsurname>		
NAM4 2.2004	Control and Con		
NAM5 2.2005	ebts:PersonCulturalName>		
MNU 2.017		0	4
		1	
		1	÷
SMT 2.026	<pre></pre>	θ	
		0	1
RAC 2.025	<pre></pre>	θ	
SEX 2.024		θ	
SOC 2.016	<pre></pre>	θ	
SID 2.015		θ	100
WGT 2.029	<pre></pre>	θ	
WTR 2.030		θ	
*DORI 2.2017	<u> </u>	9	
	cnc:OrganizationIdentification>		
POB 2.020		0	
*SDOB-2-2007	<ebts:personsubmittedbirthdate></ebts:personsubmittedbirthdate>	0	

Element Tag	XML Representation	Min	Max
*SNAM 2.2008		0	
	Contraction Con		
	Contraction Contractico Con		
*UCN 2.081		0	
FBI 2.014		θ	100
	<nc:identificationid></nc:identificationid>		
*IFS-2.2021		θ	
PTD 2.063		θ	
FAA 2.087		θ	
PHT 2.036		θ	
PPA 2.035		θ	
DNAF 2 2016	Control Con	9	
*DNAC 2.2018	<ebts:binarycodisavailableindicator></ebts:binarycodisavailableindicator>	0	
DPR 2.038		θ	
	<pre></pre>		
\ <u>MP 2.084</u>	<pre><itl:fingerprintimagefingermissing></itl:fingerprintimagefingermissing></pre>	θ	
-GP 2.084A	<pre><ansi-nist:fingerpositioncode></ansi-nist:fingerpositioncode></pre>		
AMPCD 2.084B	<pre><itl:fingermissingcode></itl:fingermissingcode></pre>		
PAT 2.034 / RCD1			
2.091 /RCD2 2.092		θ	4
FGP 2.074 / 2.034A /			
2.091A / 2.092A		1	4
FPC 2.033		θ	
		1	
PATCL 2.034B		1	
RCN1 2.091B		θ	
AFIS-DOC-01078-9.	C-67	Sep. 12J	uly 8M

Element Tag	XML Representation	Min	Max
RCN2 2.092B	<a>si-nist:RidgeCountValue>	θ	1
RES 2.041	ebts:ResidenceLocation>	θ	1
	<pre></pre>		
	<pre><nc:locationstreet></nc:locationstreet></pre>		
	<pre><nc:locationstatenciclstacode></nc:locationstatenciclstacode></pre>		
	<pre></pre>		
EAD 2.039		θ	1
OCP 2.040	<pre></pre>	θ	1
EAD 2.039		θ	1
	<pre><nc:locationstatenciclstacode></nc:locationstatenciclstacode></pre>		
	<pre><nc:locationpostalcode></nc:locationpostalcode></pre>		
SDF		Ð	1

APPENDIX D - SUMMARY LOGICAL RECORD LAYOUTS FOR TYPE-2 IDENTIFICATION AND VERIFICATION TRANSACTIONS

1.0-Introduction

Appendix D presents the summary logical record layouts for Identification and Verification transactions.—Table D is a summary representation of all Identification and Verification transactions.—For detailed specifications of individual fields of these record sets, see Appendix C.

2.0-Interpretation of Table D

The column headers at the top of the page select a particular transaction.—The row headers in the left margin give the tag number and ID for each field.—The cell at the intersection of any given row and column gives summary information about the use of that field (row) in that transaction (column).—If that cell is blank, the field is not used in that record.—Otherwise, the number at the right in the cell gives the maximum number of occurrences of that field for that record.—If the cell is shaded, then the field's inclusion is optional for that record; unshaded cells indicate mandatory inclusion.—The diagonal pattern represents future initiatives, field tags, and type of transactions.—In all cases, the minimum number of occurrences for a mandatory field is one, and zero for an optional field.—Finally, the superscript in the upper left-hand corner of the cell is a reference to any note (see Appendix D Reference Notes following Table D) pertaining to the use of that field in the record.

IAFIS-DOC-01078-9.23 Draft

D-1

-July 8Sep. 12May 1327, 2011

		Table											ctions (P	art 1 of	2)	→ →	Formatted Table
fag Elem			1					1				al Recor					Formatted: Left: 1.42", Right: 1.45", Top 0.5", Bottom: 0.5"
-	AMN	CAR	CNA	CPDR	CPNU	DEK	DEU	DOCE	DSPE	DSPR	EMUF	ERRT	FANC	FAUF	FDSP	FNDR	R
2.001 LEN	1	1	1	1	1	1	1	1			1	1	1	1		1	1
2.002-IDC	1	1	1	1	1	1	1	1			1	1	1	1		1	1
2.005 RET	1	1	11	1	1	1	1	1			1		1	1		1	1
2.006 ATN	1	1		1	1	1	1	1			1	1	1	1		1	1
2.007 SCO	9	9	1	9	9	9	9	9			9	9	9	9		9	9
2.009 OCA	1	-					1									-	1
2.014 FBI		55	55	55	55	5		5			5	5	5	5		5	1
2.015 SID		16	16	16	16	1		1			1	1					1
2.016 SOC		4	4	4	4	4		4			4		4	4		4	4
2.017 MNU	4	4	4	4	4	4	4	4			4	4	- <u>4</u> ³	4 ³		4 ³	4
2.018 NAM	14	1	1	1	1	1	14	1			1		1	1		1	1
2.019 AKA		10	10	10	10	10		10			10		10	10		10	10
2.020 POB		1	1	1	1	1		1			1		1	1		1	1
2.021 CTZ	1	1	1	1	1	1	1	1			1		1	1		1	1
2.022 DOB	54	5	5	5	5	5	5 ⁴	5			5		5	5		5 🔶 -	Formatted Table
2.024 SEX	1	1	1	1	1	1	1	1			1		1	1		1	1
2.025 RAC	1	1	1	1	1	1	1	1			1		1	1		1	1
2.026 SMT	10	10	10	10	10	10	10	10			10		10	10		10	10
2.027 HGT	1	1	1	1	1	1	1	1			1		1	1		1	1
2.029 WGT	1	1	1	1	1	1	1	1			1		1	1		1	1
2.031 EYE	1	1	1	1	1	1	1	1			1		1	1		1	1
2.032 HAI	1	1	1	1	1	1	1	1			1		1	1		1	1
2.033 FPC																	Formatted Table
2.034 PAT																	
.035 PPA		1	1	1	1												
2.036 PHT		1	1	1	1												
2.037 RFP								1			1		1	1		1+-	Formatted Table
2.038 DPR	1					1	1	1			1		1	1		1	1

		Table	D-1 S	ummar	y Field	Lists	for Ide	entifica	tion ar	nd Veri	ification	Transa	actions (F	art 1 of	2)	*-	
E1	-											al Recor		1	T		Formatted: Left: 1.42", Right: 1.45", Top
ag Elem	AMN	CAR	CNA	CPDR	CPNU	DEK	DEU	DOCE	DSPE	DSPR	EMUF	ERRT	FANC	FAUF	FDSP	FNDR	1 0.5", Bottom: 0.5"
039 EAD		1	1	1	1	1		1			1		1	1		1	
040 OCP		1	1	1	1			1			1		1	1		1	
041 RES	1	1	1	1	1	1	1	1			1		1	1		1	
042 MIL											1		1	1		1	1
043 TSR				1	1			1			1					1	1
045 DOA		1	1	1	1											+-	Formatted Table
047 ASL		40 ²	40 ²	40 ²	40 ²												
048 CSR	1						1										
051 CSL		40	40	40	40												
052 *tbd																	
054 SSD		1	1	1	1												
055 SLE		19	19	19	19												
056 ICO	1	1	1	1	1	1	1										1
057 FNR																+ -	Formatted Table
.059 SRF																	
060 MSG												11					
.064 CAN																	
.067 IMA	1	1	1	1	1	1	1	1			1		1	1		1	1
070 RAP	1	1		1	1	1	1	1			1		1	1		1	1
071 ACN	1																
073 CRI	3	3	3	3	3	3	3	3			3	3	3	3		3	3
074 FGP																+ -	- Formatted Table
075 ERS																	
.079 NCR																* -	- Formatted Table
.081 UCN																	
084 AMP	17	17	17	17	17	17	17	17			17		17	17		17	17
.085 CRN																. -	- Formatted Table
IA	FIS-DO	C-010	78-9. <mark>2</mark>	<u>3 Draf</u>	<u>t</u>	•	•		D-3 , 2011		21			<u>Sep. 1</u>	2July 8	May	•

		Table	D-1 S	ummar	y Field	Lists	for Id	entifica	tion a	ıd Veri	ficatior	ı Transa	actions (P	art 1 of	2)		Formatted Table
Tag Elem		1		Ì	1	1	1	1	1	1		al Recor		1	[Formatted: Left: 1.42", Right: 1.45", Top 0.5", Bottom: 0.5"
	AMN	CAR	CNA	CPDR	CPNU	DEK	DEU	DOCE	DSPE	DSPR	EMUF	ERRT	FANC	FAUF	FDSP	FNDR	R 0.5 , Bottom. 0.5
.087 TAA		1	1	1	1												
.091 RCD1																	
.092 RCD2																+ -	Formatted Table
094 CCN																	
.098 NDR																	
099 SAN																	
2001 NAM1																	
2002 NAM2																	
.2003 NAM3																	
.2004 NAM4																	
2005 NAM5																	
2006 CSF																	
2007 SDOB																	
.2008 SNAM																	
.2011 *tbd																	
.2013 DMI																	
.2014 *tbd																	
2015 *tbd																	
2016 DNAF	-																
2017 DORI																	
2018 DNAC																	
2019 SEAL											<u> </u>						
.2020 tbd																	
2021 IFS																	
2022 CIDN	-								-								
2022 CIDIN 2023 SII				ļ													
2023 SII 2024 HTI																	
2024 H11																	
IA	AFIS-DO	C-010	078-9. 2	<u>3 Draf</u>	<u>t</u>				D-4 , 2011					<u>Sep. 1</u>	2July 8	May	

			Table										Transa al Recore	ictions (P d Type)	Part 1 of 1	2)	*>	\sim >	Formatted Table Formatted: Left: 1.42", Right: 1.45", Top:
Tag Elem		AMN	CAR	CNA	CPDR	CPNU	DEK	DEU	DOCE	DSPE	DSPR	EMUF	ERRT	FANC	FAUF	FDSP	FNDR	F	0.5", Bottom: 0.5"
2.2025 GEO_	TIME																		
.2026 GEO_	CORD																		
.2027 DATU	JM_ID																		
.2030 PPD																			
2.2031 BIA																			

D-5 **13<u>27</u>, 2011** <u>Sep. 12July 8May</u>

Table D		ary Field L imum Occur								Part 2 d	or 2)	•		Formatted Table
Tag Elem	LFS	LSR	MAP	MPR	NFAP	NFUE	NFUF	NNDR	RPIS	RPISR	SRE			
2.001 LEN	1	1	1 1	1	1	1	1	1	1	1	3KE			Formatted Table
2.001 LEN 2.002 IDC	1	1	1	1	1	1	1	1	1	1	1			
2.002 IDC 2.003 FFN	1	1	1	1	1	1	1	1	1	1	1			
2.005 FFN 2.005 RET	1	1	1	1	1	1	1	1						
2.006 ATN	1	1	1	1	1	1	1	1	1	1	1			
2.007 SCO	9	9	9	9	9	9	9	9	•	•	9			
2.009 OCA		,	1	1	1	1	1	1	1	1	1			
2.010 CIN	15	<u>15</u>	-			-		-						
2.011 CIX		- <u>+</u>		. .										Formatted: Font color: Black
2.012 LCN	+	+										•	1	Formatted: Not Superscript/ Subs
2.013 LCX	+	+											10	Formatted: Centered
2.014 FBI		110	5		5	5	5	5		2	18		1	Formatted: Centered
2.015 SID		510	1		1	1	1				1		Ň	Formatted: Font color: Black
2.016 SOC		411	4	4	4	4	4	4						Formatted: Not Superscript/ Subs
2.017 MNU	4	411	4	4	4	4	4	4 ³						
2.018 NAM		110	1	1	1	1	1	1	1	1	1			
2.019 AKA		1011	10	10	10	10	10	10						
2.020 POB	1	110	1	1	1	1	1	1		1				
2.021 CTZ		111	1	1	1	1	1	1						
2.022 DOB		511	5	5	5	5	5	5	1					
2.023 AGR	1													
2.024 SEX	1	111	1	1	1	1	1	1	1					
2.025 RAC	1	111	1	1	1	1	1	1						
2.026 SMT	10	1011	10	10	10	10	10	10						
2.027 HGT		111	1	1	1	1	1	1						
2.028 HTR	1													
2.029 WGT		111	1	1	1	1	1	1						

D-6

-<u>July 8Sep. 12<mark>May 1327</mark>, 2011</u>

			rences of Ea	1				1			
Tag Elem	LFS	LSR	MAP	MPR	NFAP	NFUE	NFUF	NNDR	RPIS	RPISR	SRE
2.030 WTR	1										
2.031 EYE	1	111	1	1	1	1	1	1			
2.032 HAI	1	111	1	1	1	1	1	1			
2.033 FPC		1									
2.034 PAT	1	111									
2.035 PPA		1									
2.036 PHT		1									
2.037 RFP			1		1	1	1	1			
2.038 DPR		1	1	1	1	1	1	1			
2.039 EAD			1	1	1	1	1	1			1
2.040 OCP			1	1	1	1	1	1			1
2.041 RES			1	1	1	1	1	1			1
2.042 MIL								1			
2.043 TSR					1	1	1	1			
2.044 GEO	5										
2.045 DOA											
2.047 ASL	40 ³										
2.048 CSR				1							
2.051 CSL											
2.052 *tbd											
2.053 OFC	1										
2.054 SSD											
2.055 SLE											
2.056 ICO				1							
2.057 FNR											
2.058 ITD	4										
2.059 SRF		1		1						1	1



1

D-7 13<u>27</u>, 2011

Tag Elem	LFS	LSR	MAP	MPR	NFAP	NFUE	NFUF	NNDR	RPIS	RPISR	SRI
2.060 MSG		1								1	
2.061 CST	1	1									
2.062 IMT	10										
2.064 CAN											
2.067 IMA	1		1	1	1	1	1	1	1	1	
2.070 RAP	1		1	1	1	1	1	1	1		
2.071 ACN		1		1						1	
2.073 CRI	3	3	3	3	3	3	3	3	3	3	3
2.074 FGP	10	10									
2.075 ERS		1								1	1
2.076 PRI	1										
2.081 UCN											
2.083 ULF	1										
2.084 AMP			17	17	17	17	17	17	<u>1</u> ⁷		
2.085 CRN											18
2.087 TAA											1
2.088 NOT	1									1	
2.091 RCD1											
2.092 RCD2											
2.094 CCN											
2.096 RPR									1		
2.098 NDR	<u>+0</u>								<u>10</u> 4		
2.099 SAN											
2.2001 NAM1											
2.2002 NAM2											
2.2003											
NAM3 2.2004											

Formatted Table

	(Maz	kimum Occur	rences of Ea	ach Elen	nent Ioi	Each I	Jogical	Record	Type)		
Tag Elem	LFS	LSR	MAP	MPR	NFAP	NFUE	NFUF	NNDR	RPIS	RPISR	SRE
2.2005 NAM5											
2.2006 CSF											
2.2007 SDOB											
2.2008 SNAM											
2.2009 PTY											
2.2010 NIR											
2.2011 *tbd											
2.2012 IIR											
2.2013 DMI											
2.2014 *tbd											
2.2015 *tbd											
2.2016 DNAF											
2.2017 DORI											
2.2018 DNAC											
2.2019 SEAL											
2.2020 *tbd											
2.2021 IFS					1		[1		
2.2023 SII										1	
2.2030 PPD	<u>10</u>										
2.2031 BIA		4									



- - - Formatted Table

IAFIS-DOC-01078-9.23 Draft

1

D-9 13<u>27</u>, 2011

APPENDIX D REFERENCE NOTES

- 1. For this transaction, this field must contain a "Y."
- 2. The DOO portion of this field is optional, but should be provided if known. ASL is required when the submission contains a RET = Y.
- 3. This field is mandatory for applicant submissions from DIS and OPM.
- 4. It is obviously not expected that full Name and Date of Birth of Unknown Deceased and Amnesia victims will be known.-These fields, however, must be submitted with formatted information.
- 5. FBI number must be present if known for inquiry prints.
- 6. Field is mandatory if fingerprint submission is from an NFF State.
- 7. This field is mandatory if any finger is either amputated or a rolled impression was not made.
- 8. Either an FBI number or a Civil Record Number (CRN) may be returned, but not both, depending upon transaction results.—No number (neither FBI nor CRN) is returned when none is assigned (*e.g.*, Non-Identification with RET = "N").—FBI number will be returned for any submission resulting in an Identification against the Criminal File or when a Non-Identification results in an add to the Criminal File.—CRN will be returned when a submission results in a Non-Identification which causes an add to the Civil file.
- 9. CSL must be included where submission includes SLE.
- 10. This field will be returned in the response if subject identification is made.
- 11. Field is optional unless Identification has been made and subject criminal history was requested in submission.

IAFIS-DOC-01078-9.23 Draft

D-10

-<u>July 8</u>Sep. 12<mark>May 13<u>27</u></mark>, 2011

APPENDIX E - SUMMARY LOGICAL RECORD LAYOUTS FOR TYPE-2 INVESTIGATION, INFORMATION, AND NOTIFICATION TRANSACTIONS

1.0-Introduction

Appendix E presents the summary logical record layouts for all Investigation, Information, and Notification transactions which are currently active.—Table E is the summarized representation of all currently active Investigation and Information transactions.—As the 'Future Capability' transactions are developed they will be added to Table E.—For detailed specifications of individual fields of these record sets, see Appendix C.

2.0-Interpretation of the Tables

The column headers at the top of the page select a particular transaction.—The row headers in the left margin give the tag number and ID for each field.—The cell at the intersection of any given row and column gives summary information about the use of that field (row) in that transaction (column).—If that cell is blank, the field is not used in that record.—Otherwise, the number at the right in the cell gives the maximum number of occurrences of that field for that record.—If the cell is shaded, then the field's inclusion is optional for that record; unshaded cells indicate mandatory inclusion.—The diagonal pattern represents future initiatives, field tags, and type of transactions.—In all cases, the minimum number of occurrences for a mandatory field is one, and zero for an optional field.—Finally, the superscript in the upper left-hand corner of the cell is a reference to any note (see Appendix E Reference Notes following Table E) pertaining to the use of that field in the record.

IAFIS-DOC-01078-9.23 Draft

E-1

-July 8Sep. 12May 1327, 2011

																				Formatted	([121])
																			1	Formatted	([121])
1																		*	í ,	Formatted	([122])
r	Table E	-1 Sun	marv	Field	l Lists (for In	vestiga	tion. I	nforma	tion. a	nd Not	ificatio	n Tra	nsacti	ions (P	art 1 o	f 2)		-/x	Formatted	[[123]]
			-						lement)			Formatted	([125]
Tag Elem	BATQ	BATR	CFS	CPR	EHRR	ELR	EQER	EQHR	EQRR	ERRA	ERRL	ERRR	IRQ	IRR	ISR	LFFS	LFIS	LP	10/	Formatted Table	[[126]]
2.001 LEN	1	<u>1</u>	*	1	1	Å	1	1	1	1	1	1	1	1	1	1	1	K		Formatted	[127]
2.002 IDC	1	1	*	1	1	4	1	1	1	1	1	1	1	1	1	1	1	+1	\mathcal{T}	Formatted	[128]
-	-	-																		Formatted	[129]
2.003 FFN			ŧ.			[‡] ↓					1							-	_	Formatted	[130]
2.004 QDD			A _																-1	Formatted	([131])
2.005 RET			1																	Formatted	[132]
-			*		-																[[133]
2.006 ATN	1	1	*	1		*				1	1		1	1	1	1	1	•1		Formatted Formatted	[[134]]
2.007 SCO	<u>9</u>	<u>9</u>	8	9						9	9		9	9	9	9	9		1	Formatted	([136])
2.009 OCA																				Formatted Table	([137])
2.009 OCA			A -																	Formatted	[135] ([138])
2.010 CIN			á.			Á					5					1	1	1	1	Formatted	[138]
2.011 CIX			á_			á					5					1	1	•1		Formatted	([139])
																		R	\mathcal{H}_{i}	Formatted	[141]
2.012 LCN			*			*					4					+		\neg	<u>(;)</u>	Formatted	[142]
2.013 LCX			*			÷					4					4	4		<u> </u>	Formatted	[[143]]
2.014 FBI	1	1	*	1	1			1	20			1	1,000	1	1,000				11	Formatted Table	[144]
2.015 SID														1	1.000				H	Formatted	[145]
2.015 SID			*												1,000			+-\'	t II I	Formatted	[146]
2.016 SOC			A_					1										۱_	11/	Formatted	[[147]]
2.017 MNU			A			A		4			4								14	Formatted	[148]
-																			 	Formatted	[149]
2.018 NAM			*			-		1	1					1				+-1	77	Formatted	([150])
2.019 AKA			40					10											111	Formatted	[[151]]
2.020 POB			<u>+</u>					1								1	1		111	Formatted Formatted	[152]
						-													\mathbb{H}	Formatted	([153])
2.021 CTZ			*			-		1								<u> </u>		± 1]]]]	Formatted	([154])
																			1441	Formatted	[155]
	I	AFIS-I	DOC-	01078	-9. <mark>2<u>3 Г</u></mark>	Draft			E-2		ե	ıly 8 Se	p. 12 <mark>A</mark>	4ay 1 .	3 <u>27</u> , 20	11			111	Formatted	[156] ([157])
														•					1940	Formatted	[157]
																			111	Formatted	([158])
																			11	Formatted	([160])
																			j,	Formatted	([161])
																			ļ	Formatted	[[162]]
																			1	Formatted	[[163]]
																				Formatted	([164])
																				Formatted	[[165]]

... [166]

Formatted

																				Formatted	[167]
																				Formatted	[168]
1	Fable E	-1 Sum	mary	Field	l Lists	for In	vestiga	tion, I	ıforma	tion, a	nd Not	ificatio	n Tra	nsacti	ions (Pa	art 1 o	f 2)		TX,	Formatted	[169]
	_		(Ma	ximu			ces of l	Each E	lement	for Ea	ch Log	ical Re	ecord	Type)					1	Formatted	[[170]
Tag Elem	BATQ	BATR	CFS_	CPR	EHRR	ELR	EQER	EQHR	EQRR	ERRA	ERRL	ERRR	IRQ	IRR	ISR	LFFS	LFIS	LPNC	٤,	Formatted	[171]
2.022 DOB			Á					1	1									/ .	1	Formatted	[[172]
2.023 AGR			.													1	1	K		Formatted Formatted	[[173]
2.024 SEX																1		<u> </u>	4	Formatted	[174]
•			*			-		1	1							1	1		Ă.	Formatted	[175]
2.025 RAC			*					1	1							1	1	1-	1	Formatted	[178]
2.026 SMT			40					10								10	10	10	-	Formatted	[178]
2.027 HGT			*					1												Formatted	[179]
•			A'A			-												<u> </u>		Formatted	[180]
2.028 HTR			A													1		1-	- '	Formatted	[[181]
2.029 WGT			*					1												Formatted	[182]
2.080 WTR			A -													1	1	1	1	Formatted	[[183]
2.031 EYE																				Formatted Formatted	([184]
2.081 EYE			*			-		1								1	1			Formatted	[185]
2.032 HAI			*					1								1	1	1	~	Formatted	[186]
2.033 FPC			A -			_												<i>``</i> /	$\mathbf{\Lambda}$	Formatted	[188]
2.084 PAT																1	1	11		Formatted	[[189]
•			*			-												- <u>`</u> `		Formatted	[190]
2.085 PPA			*											1				^)	7	Formatted	[[191]
2.036 PHT			*											1				/	'\\	Formatted	[[192]
2.037 RFP			A -																1	Formatted	[[193]
-																		[] //		Formatted	[[194]
2.038 DPR			*		<u> </u>	*				<u> </u>		<u> </u>						<i>−1 j</i> ,	'/'	Formatted	[195]
2.089 EAD			*		ļ							ļ				ļ		\ <i>`</i>	21	Formatted	[196]
2.040 OCP			*																1	Formatted	[197] [198]
2.041 RES																			H.	Formatted	[198]
2.041 KES			*		<u> </u>	-						l						╧┑ᢤ╣	ĄĮ,	Formatted	[199]
																		17	$ _{i}$	Formatted	[[201]
IAFI	S-DOC	-01078	-9. <u>2</u> 3	Draft	t				E-3						Sep. 1	12 July	<mark>/ 8</mark> Ma	y \\	1,1	Formatted	[[202]
I								<u>132</u>	, 2011									1	11	Formatted	[203]
																			19	Formatted	[[204]
																			1	Formatted	[[205]
																			1	Formatted	[[206]

Formatted

Formatted

[... [207]

... [208]

																			/	Formatted	[[209]
																				Formatted	[[210]
	Table E	-1 Sum	mary	Field	l Lists	for In	vestiga	tion, I	nforma	ation, a	nd Not	ificatio	n Tra	nsacti	ons (Pa	art 1 of	f 2)		11	Formatted	[[211]
										for Ea							,		'	Formatted	[212]
Tag Elem	BATQ	BATR	CFS_	CPR	EHRR	ELR	EQER	EQHR	EQRR	ERRA	ERRL	ERRR	IRQ	IRR	ISR	LFFS	LFIS	LPNO	7	Formatted	[213]
2.042 MIL			ŧ.			*		1											Ż	Formatted	[[214]
2.044 GEO						á										5	5	1	4/	Formatted	[[215]
•			A																4	Formatted	[216]
2.045 DOA			ŧ.	1		*														Formatted	[[217]
2.046 DOS			*	1		*													1	Formatted	([218]
2.047 ASL			40			40 ²														Formatted Formatted	[219]
			49			A													1	Formatted	[220]
2.049 ID			. -																1	Formatted	[[221]
2.051 CSL			40°																	Formatted	[222] [223]
2.053 OFC						1													` ,	Formatted	([223]
-			*			*												~	+	Formatted	([224]
2.054 SSD			*																\mathbf{r}	Formatted	[[226]
2.055 SLE			A A ^L A																$\overline{)}$	Formatted	[[227]
2.056 ICO																			1	Formatted	[228]
			×.	-			-	-												Formatted	[229]
2.057 FNR			A -										_13_					- ~ ``	\mathcal{N}	Formatted	[[230]
2.059 SRF			A -															- \\;		Formatted	[[231]
2.060 MSG		1					11			11	11	11								Formatted	[[232]
		1	^ _				_ 11			_ 11	_ 11	11								Formatted	[[233]
2.061 CST			*			*					1							- 1,		Formatted	[234]
2.062 IMT	<u>10</u>		49			40								1	<u>13000</u>					Formatted Table	[[235]
2.063 PTD																			<u>, i</u> ,	Formatted Formatted	[[236]
			*																H'	Formatted	[[237]
2.064 CAN																		//	VV,	Formatted	[[238] [[239]
2.065 RSR																		-	M	Formatted	[239]
2.067 IMA																	1	-11	HI)	Formatted	[240]
2.0p/ IMA			*			*											1		41	Formatted	[[241]
																		18	11	Formatted	[243]
IAF	IS-DOC	C-01078	-9. <u>2</u> 3	Draf	t				E-4						Sep. 1	12 July	8May	≠ \\		Formatted	[[244]
								<u>132'</u>	<mark>7</mark> , 2011											Formatted	[[245]
																		6	194	Formatted	[[246]
																			16	Formatted	[[247]
																			16	Formatted Table	[248]
																				Formatted	[249]
																			- 11	1	

Formatted

Formatted

Formatted

[... [250]

... [251]

[... [252]

																			Fo	ormatted	[253]
																			\sim	ormatted	[253]
r	Table E	-1 Sum	mary	7 Field	d Lists	for In	vestiga	ntion. In	nforma	tion. a	nd Not	ificatio	n Tra	nsacti	ions (Pa	urt 1 o	f 2)	- /	Fo	ormatted	[[255]]
		1 5 4 10			im Occ)		Fo	ormatted	[[256]
Tag Elem	BATQ	BATR	CFS	CPR		Ť.	EQER		EQRR	ERRA	ERRL	ERRR	IRQ	IRR	ISR	LFFS	LFIS	LENQ	Fo	ormatted	[257]
2.069 ETC			A _															11	Fo	ormatted	[[258]
2.070 RAP			*			ŧ		1												ormatted	[[259]
			A'A			A*A														ormatted	[[260]
2.071 ACN			A -															' _	\sim	ormatted	([261])
2.073 CRI	<u>3</u>	<u>3</u>	2	3	1	3	1	1	1	3	3	1	3	3	3	3	3	2	1 🛌	rmatted	([262])
2.074 FGP						A										10	10	10		rmatted	[263]
•	-		A —																	ormatted	([265])
2.075 ERS			^ _		1														Fo	ormatted	[[266]]
2.076 PRI			. -													1	_ 1 _		- Fo	ormatted	[[267]]
2.077 CFS			_																Fo	ormatted	[268]
2.078 PEN																			Fo	ormatted	[[269]]
-	_		* -																	ormatted	[[270]]
2.079 NCR			A _						_ 1							_1	_ 1 _	、`	1.—	ormatted	[[271]]
2.083 ULF			.			. .										_1_	_ 1 _			ormatted	[[272]]
2.084 AMP														13					\sim	ormatted	[[273]]
			A -																1.	rmatted	[274] [275]
2.086 SCNA			A											_ <u>±</u> _				``,	\sim	ormatted	([276]
2.088 NOT			*			*													$\Sigma \geq$	ormatted	[277]
2.089 MSC																			Fo	ormatted	([278])
•			A -																Fo	ormatted	[279]
2.091 RCD1			A -													1	_ 1 _	1, /	Fo	ormatted	[[280]
2.092 RCD2			. _													_1	_ 1 _	1	Fo	ormatted	[[281]
2.093 SPCN																			\sim	ormatted	[[282]
2.095 RFR																				ormatted	[[283]
			A —													4		- <u> \ (</u>) <u>- \ (</u>)	\sim	ormatted	[[284]
2.098 NDR			4													10	<u>10</u>			ormatted	[[285]]
																		189	\sim	ormatted ormatted	([286])
IAF	IS-DOC	C-01078	-9.23	Draf	ť				E-5						Sep. 1	2 July	<mark>- 8Ma</mark>	<u>بال</u>		ormatted	([287])
			<u>-</u>		-				, 2011							,		11		rmatted	([288]) ([289])
•								_	-									1		ormatted	[289]
																		4	11/100	rmatted Table	[201]

... [291]

... [292]

[... [293]

... [294]

... [295]

Formatted Table

Formatted

Formatted

Formatted

Formatted

Т	able E	-1 Sun	-				-	ation, Iı Each E								art 1 of	f 2)		
Tag Elem	BATQ	BATR	CFS.	CPR	EHRR	ELR	EQER	EQHR	EQRR	ERRA	ERRL	ERRR	IRQ	IRR	ISR	LFFS	LFIS	LPNQ	Formatted: No underline, Font color: Red,
2.2006 CSF																			Strikethrough
																			Formatted: Font color: Red, Strikethrough
2.2010 NIR																1			Formatted: No underline, Font color: Red, Strikethrough
2.2022 CIDN			· • -		1		_ 1 _		_ 1			<u> </u>							Formatted: Font color: Red, Strikethrough
2.2024 HTI			A -					1											Formatted: Font color: Red, Strikethrough
2.2028 BID													1000						Formatted: Font color: Red, Strikethrough
2.2028 BID													100202						Formatted: Font color: Red, Strikethrough
2.2029 BSI	<u>1</u>													1	13000				Formatted: Font color: Red, Strikethrough
2.2030 PPD																10	10	10	Formatted Table
																		<u> </u>	Formatted: Font color: Red, Strikethrough
2.2031 BIA														1					Formatted: Font color: Red, Strikethrough
2.2032 ATR		100																	
2.3033 CNL																			

E-6 **13<u>27</u>, 2011**

																		(
																	1	Formatted	
Tabl	le E-1 Su	mmary	Field	Lists fo	r Inve	stigati	on, Inf	ormat	tion, a	nd No	tificat	ion Tra	ansacti	ons (Pa	rt 2 of 2	2) 🔸	٦ /	Formatted	
		(Ma	aximun	n Occu	rences	of Ea	ch Ele	ment	for Ea	ch Lo	gical l	Record	Type)					Formatted	
Tag Elem	LPNR	LRSQ	LRSR	LSMQ.	LSMR.	NAR	PRR	SRL	SRT	TPFS	TPIS	TPRS	TPRR	UHN	ULM	UULD	K/	Formatted	
-																		Formatted	
2.001 LEN	1	1	1	*	<u>A</u>		1	1	1	1	1	1	1	1	1	1	1	Formatted	
2.002– <u>I</u> DC	1	1	1	*	*	*	1	1	1	1	1	1	1	1	1	1	\leq	Formatted	
2.003 FFN				. _		#*												Formatted	
2.004 QDD				*	+												7-7	Formatted	
2.005 RET				. .														Formatted Formatted	
2.006 ATN	1	1	1	÷	÷.		1	1	1	1	1	1	1	1	1	1	1//	Formatted	
2.007 SCO				A	Q	9	9	9	9	9	9	9	9					Formatted	
2.009 OCA									1	1	1	1	1	1			M.	Formatted	
				A					¹	- <u>-</u> -		- <u>- </u>					()	Formatted	
2.010 CIN	1			200 ⁵	<u>200</u>	Á		1							1		<u>-</u> ////-	Formatted	
2.011 CIX	1			2005	<u>200</u>	Á		1							1	1		Formatted	
2.012 LCN				A _				44							4	+		Formatted	
2.013 LCX				A				44							4	+		Formatted	
2.014 FBI				A			1	_ 1 _						_ 1	1			Formatted	
2.015 SID				. .						1	1							Formatted	
2.016 SOC				A _						4	4					1	<u>₩</u> [[]	Formatted	
2.017 MNU						A				4	4	1					1115	Formatted	
2.018 NAM				A -						1	1				1	1	M .	Formatted	
				A						_ <u>_</u> _							14	Formatted Formatted	
2.019 AKA				A -						_10 _	_ <u>10</u>					'	ŧ.	Formatted	
2.020 POB				A -						_ 1 _	1				1	'	161	Formatted	
2.021 CTZ				A						_ 1	1				1			Formatted	
2.022 DOB				. _						_ 5	5				5			Formatted	
2.023 AGR				. _														Formatted	
2.024 SEX				. _						1	1	1			1		ale t	Formatted	
2.025 RAC										1	1				1		抱造	Formatted	
		I	I	▲ _		+			<u> </u>				+	+		<u> </u> ,	귀엽	Formatted	
IAFIS-D	OC-0107	78-9. <u>2</u> 3	Draft					-7						Sep. 1	2 <mark>July 8</mark>	May		Formatted	
l							<u>1327</u> ,	2011									199	Formatted	
																	11.1		

L 1	
<u>327</u> ,	2011

1	Formatted Table	[296]
1	Formatted	[296]
ń /)	Formatted	([297]) ([298])
	Formatted	[299]
V	Formatted	[[300]
	Formatted	[[301]
K	Formatted	[[302]
	Formatted	[[303]
	Formatted	[[304]]
	Formatted	[[305]
1	Formatted	[[306]
\mathcal{N}	Formatted	[307]
<u>)</u> (/)	Formatted	[308]
$(\cdot,)$	Formatted	[309]
	Formatted	[310]
1//	Formatted	[[311]
<u>+</u> ////	Formatted	[[312]
$\mathbf{M}(\mathbf{M})$	Formatted	[[313]
	Formatted	[[314]
	Formatted	[[315]
NW E	Formatted	[316]
TW () ()	Formatted	[317]
//// <i>M</i> E	Formatted	[[318]
	Formatted	([319]
:3 1(4)	Formatted	[[320]]
611	Formatted	([321])
4590	Formatted	[[322])
1996	Formatted	[[323]
	Formatted Formatted	[[324]
	Formatted	[325]
200	Formatted	([326])
방태망	Formatted	[327]
866	Formatted	([328]
1616	Formatted	[329] [330]
	Formatted	[330]
1949	Formatted	[331]
1999	Formatted	([332]
199	Formatted	([333]
199	Formatted	[[335]
111	Formatted	[[336]
11	Formatted	[[337]
1	Formatted	[[338]
ý	Formatted	[[339]
i	Formatted	[[340]
4 4 1	Formatted	[33

Table	E-I Su	•				0	,						ansacti	ons (Pai	t 2 of 2	2) 🔸 🕇	Formatted Table	
		(Ma	ximun	1 Occui	rrences	of Ea	ch Elei	ment f	or Ea	ch Lo	gical I	Record	Type)		r		Formatted: No ur Strikethrough	derline, Font color: Red,
ag Elem	LPNR	LRSQ	LRSR	<u>LSMQ</u>	LSMR	NAR	PRR	SRL	SRT	TPFS	TPIS	TPRS	TPRR	UHN	ULM	UULD		color: Red, Strikethrough
.026 SMT				. _						_10 _	_ 10_						Formatted: No ur Strikethrough	derline, Font color: Red,
027 HGT				. _						_ 1 _	1				1		Formatted: Font	olor: Red, Strikethrough
028 HTR				. _														derline, Font color: Red,
029 WGT				. _	L					_ 1	_ 1				1	\	Strikethrough	alan Dad Chrillathaanah
030 WTR				. _												``	, ', 	color: Red, Strikethrough
031 EYE				. .						1	1				1			color: Red, Strikethrough
032 HAI										1	1				1	<u> </u>		color: Red, Strikethrough
033 FPC				▲ _								·						color: Red, Strikethrough
				▲							14	14				<u>,</u>	`}	color: Red, Strikethrough
034 PAT				- -						_1		<u> </u>				<u></u>	Formatted: Font	color: Red, Strikethrough
035 PPA				A =						1					1	<u></u>)	Formatted: Font	olor: Red, Strikethrough
036 PHT				A -						_ 1 _	1				1		Formatted: Font	olor: Red, Strikethrough
037 RFP				• -													Formatted: Font	olor: Red, Strikethrough
038 DPR				. _										_ 1	1	`\	Formatted: Font	olor: Red, Strikethrough
039 EAD				. .					1	1	1	1	1				Formatted: Font	color: Red, Strikethrough
040 OCP									1	1	1	1	1			· · · · · · · · · · · · · · · · · · ·	Formatted: Font	color: Red, Strikethrough
041 RES									1	1	1	1	1			,	Formatted: Font	color: Red, Strikethrough
				-						- <u>-</u> -						, `		color: Red, Strikethrough
042 MIL				A –									+					color: Red, Strikethrough
044 GEO	_			A -									+					color: Red, Strikethrough
045 DOA				. .			1									`	\. \	color: Red, Strikethrough
046 DOS				. _			1										`	color: Red, Strikethrough
047 ASL				. .														color: Red, Strikethrough
)49 EID				A														color: Red, Strikethrough
051 CSL																		color: Red, Strikethrough
				▲														color: Red, Strikethrough
2.053 OFC				A -													Formatted: Font	

E-8 1327, 2011

																	1	Formatted Table	[34
																	<i>(</i>)	Formatted	([34
Tabl	e E-1 Su													ons (Pa	rt 2 of 2	2) 🔸		Formatted	([34
		(Ma	ximun	1 Occur	rences	of Ea	ch Eler	nent	for Ea	ich Lo	gical l	Record	Type)					Formatted	[[34
Tag Elem	LPNR	LRSQ	LRSR	LSMQ.	LSMR	NAR	PRR	SRL	SRT	TPFS	TPIS	TPRS	TPRR	UHN	ULM	UULD	Y /	Formatted	([34
2.054 SSD																,	1	Formatted	[34 [34
2.055 SLE																	1/	Formatted	[3
2.055 SEE 2.056 ICO				A												/	//	Formatted	[3
				A													//	Formatted	[3
2.057 FNR				A						_13 _	13							Formatted	[3
2.059 SRF				A										1			Ý,	Formatted	[3
2.060 MSG				A											1	11	1/	Formatted	[3
2.061 CST				A		*										/		Formatted	[3
2.062 IMT				A -					L			L				^	1	Formatted	[3
2.063 PTD				A					L									Formatted	[3
2.064 CAN				A				99	25							1	1	Formatted	[
2.065 RSR			1														1	Formatted	([
2.067 IMA			-	A													11	Formatted	[:
2.069 ETC				A	200													Formatted	([: ([:
				A	<u>200</u>											/	1	Formatted	[]
2.070 RAP				A								1					1	Formatted	[[
2.071 ACN				A		*					_							Formatted	[]
2.073 CRI	3	3	3	2	2	2	3	3	3	3	3	3	3	1	3	3	F	Formatted	[[
2.074 FGP				A				_ 99 _							10			Formatted	[3
2.075 ERS				A					L				1				[Formatted	[[3
2.076 PRI				200	200													Formatted	[3
2.077 CFS				200	200													Formatted	[[3
2.077 EFS	1				200													Formatted	[:
	1			A						+								Formatted	[
2.079 NCR				A				_ 1 _		+							$\left(\right)$	Formatted	[:
2.080 EXP				A = -			1									,	$\left[\right]$	Formatted	[:
2.082 REC				A -			1										\sum	Formatted	[3
IAFIS-D	OC-0107	8-9.23	Draft				E	-9						Sen. 1	2 July 8	May	~~	Formatted	<u> </u>

Table	E-1 Su	•		Lists fo n Occu		0	,		,					ons (Pa	rt 2 of 2	2) 🔸		Formatted Table
<u> </u>		· ·			1		1					1	Type)		1		_	
Tag Elem	LPNR	LRSQ	LRSR	<u>LSMO</u>	LSMR	NAR	PRR	SRL	SRT	TPFS	TPIS	TPRS	TPRR	UHN	ULM	UULD		Formatted: No underline, Font color: Red, Strikethrough
2.083 ULF				A -				_ 1 _										Formatted: Font color: Red, Strikethrough
2.084 AMP				_ _					1								<u>fir</u>	Formatted: No underline, Font color: Red,
2.086 SCNA				200	200			_ 1 _							1	1	11h	Strikethrough
2.088 NOT				. -										1			111	Formatted: Font color: Red, Strikethrough
2.089 MSC				A -				_ 99 _								'		Formatted: No underline, Font color: Red, Strikethrough
2.091 RCD1				. .						1	1					, i		Formatted: Font color: Red, Strikethrough
2.092 RCD2										1	1					1	1911	Formatted: Font color: Red, Strikethrough
2.093 SPCN				▲ _													166	Formatted: Font color: Red, Strikethrough
2.093 SPCN 2.098 NDR	10			•	* * * *									** ** ** *	** ** ** *			Formatted: No underline, Font color: Red, Strikethrough
2.2010 NIR																• • • •	67	Formatted: Font color: Red, Strikethrough
2.2022 CIDN				▲														Formatted: No underline, Font color: Red, Strikethrough
2.2024 HTI				. .										_ 1				Formatted: Font color: Red, Strikethrough
2.2028 BID																		Formatted: Font color: Red, Strikethrough
2.2029 BSI										1								Formatted: Font color: Red, Strikethrough
2.2029 BBI 2.2030 PPD															÷ 10			Formatted: Font color: Red, Strikethrough
																		Formatted: Font color: Red, Strikethrough
2.2031 BIA		<u> </u>				<u> </u>	ļ		<u> </u>				ļ	ļ		<u> </u>		Formatted: Font color: Red, Strikethrough
2.2032 ATR																		Formatted: Font color: Red, Strikethrough
2.2033 CNL								<u>99</u>										Formatted Table
2.2033 CNL								22										<u> </u>

IAFIS-DOC-01078-9.23 Draft

E-10 **13<u>27</u>, 2011**

Sep. 12July 8May

Formatted: Font color: Red, Strikethrough

Formatted: Font color: Red, Strikethrough

Formatted Table

Formatted Table

APPENDIX E REFERENCE NOTES

- 1. If the originator of this TOT is the FBI, then the field is mandatory.
- 2. The AOL field for this TOT is optional. If provided, the DOO portion of this field is optional, but should be provided if known.
- 3. Mandatory whenever comparison fingerprints are of a subject.
- 4. If known, mandatory to enter.
- 5. Either CIN/CIX or SCNA is mandatory if QDD = "C."
- 6.5. ASL must be included where submission includes CSL. CSL and ASL must be included where submission includes SLE.

IAFIS-DOC-01078-9.23 Draft

E-11

<u>July 8Sep. 12May 1327</u>, 2011

APPENDIX F - CJIS IMAGE QUALITY SPECIFICATIONS

1.0 Scope and Purpose

These specifications apply to: (1) systems that scan and capture fingerprints¹¹ in digital, softcopy form, including hardcopy scanners such as tenprint card scanners, and live scan devices, altogether called "fingerprint scanners"; and (2) systems utilizing a printer to print digital fingerprint images to hardcopy called "fingerprint printers." These specifications provide criteria for ensuring the image quality of fingerprint scanners and printers that input fingerprint images to, or generate fingerprint images from within, the Integrated Automated Fingerprint Identification System (IAFIS).

Digital softcopy images obtained from fingerprint scanners must have sufficient quality to allow the following functions to be performed: (1) conclusive fingerprint comparisons (identification or non-identification decision), (2) fingerprint classification, (3) automatic feature detection, and (4) overall Automated Fingerprint Identification System (AFIS) search reliability. The fingerprint comparison process requires a high-fidelity image. Finer detail, such as pores and incipient ridges, are needed because they can play an important role in the comparison.

The fingerprint examiners in the CJIS environment will depend upon softcopy-displayed images of scanned fingerprints to make comparisons, but will also need to accept and utilize hardcopy images in certain instances. For example, some contributors may print cards from live scan or card scan systems for submission to the FBI. These hardcopy prints will be obtained from printers that include printing algorithms optimized for fingerprints. The printer's principal function is to produce life-size prints of digital fingerprints that have met CJIS format requirements and provide sufficient print quality to support fingerprint comparisons, *i.e.*, support identification or non-identification decisions.

The image quality requirements covered in the following Section 2 for fingerprint scanners, Section 3 for fingerprint identification flats, Section 4 for fingerprint printers, Section 5 for mobile scanners, and Section 6 for fast-track requirements have associated test procedures that are described in detail in [Test Procedures].

These test procedures will be used by the FBI principally for certification of fingerprint systems; they may also be used in acceptance testing and in performance capability demonstrations as an indication of capability to perform. Equipment shall be tested to meet the requirements in normal operating modes, e.g., scanners shall not be tested at slower-than-normal operating speeds in an attempt to meet geometric accuracy specifications. A vendor may recommend alternate testing methods if the test procedures given in this appendix are not applicable or cannot be applied to the particular system under test.

from other parts of the human body.

IAFIS-DOC-01078-9.23 Draft

¹¹ The term "fingerprint" in this appendix may also include palmprint, whole hand print, or a print

2.0 Fingerprint Scanner

The fingerprint scanner must be capable of producing images that exhibit good geometric fidelity, sharpness, detail rendition, gray-level uniformity, and gray-scale dynamic range, with low noise characteristics. The images must be true representations of the input fingerprints without creating any significant artifacts, anomalies, false detail, or cosmetic image restoration effects.

The scanner's final output resolution in both sensor detector row and column directions shall be in the range: (R-0.01R) to (R+0.01R) and shall be gray-level quantized to eight bits per pixel (256 gray-levels). The magnitude of "R" is either 500 pixels per inch (ppi) or 1,000 ppi; a scanner may be certified at either one or both of these resolution levels. The scanner's true optical resolution shall be greater than or equal to R.

A scanner intended to scan standard 8.0 by 8.0 inch tenprint cards, *e.g.*, applicant fingerprint card type FD-258 or FD-249, shall be capable of capturing an area of at least 5.0 by 8.0 inches, which captures all 14 printblocks, either each printblock as a separate image or all printblocks together as a single image. In terms of individual printblocks, Table F-1 gives the preferred capture sizes applicable to both card scan and live scan systems, with the exception that, when scanning fingerprint cards, the card form dimensions take precedence.

	Preferred Width (inches)	Preferred Height (inches)
roll finger	1.6*	1.5
plain thumb	1.0	2.0
plain 4-fingers	3.2	2.0
(sequence check)		
plain 4-fingers (identification flat)	3.2	3.0
full palm	5.5	8.0
half palm	5.5	5.5
writer's palm	1.75	5.0

Table F-1 Preferred Capture Sizes

* Live scanner must be capable of capturing at least 80% of full roll arc length, where full roll arc length is defined as arc length from nail edge to nail edge.

2.1 Linearity

Requirement:

When measuring a stepped series of uniform target reflectance patches (*e.g.*, step tablet) that substantially cover the scanner's gray range, the average value of each patch shall be within 7.65 gray-levels of a linear, least squares regression line fitted between target reflectance patch values (independent variable) and scanner output gray-levels (dependent variable).

IAFIS-DOC-01078-9.23 Draft

F-2

<u>Sep. 12July 8May 13<u>27</u>, 2011</u>

All targets used in <u>Image Quality Specifications (IQS)</u> compliance verification are expected to be scanned with the scanner operating in a linear input/output mode. Linearity enables valid comparisons of test measurements with requirements, *e.g.*, a system's spatial frequency response in terms of Modulation Transfer Function (<u>MTF</u>) is, strictly speaking, a linear systems concept. Linearity also facilitates comparisons between different scanners through the "common ground" concept. In atypical cases, a small amount of smooth, monotonic nonlinearity may be acceptable for the test target scans, *i.e.*, when it is substantially impractical and unrepresentative of operational use, to force linearity on the scanner under test (*e.g.*, some live scan devices). Linearity is not a requirement for the operational or test fingerprint scans, which allows for processing flexibility to overcome inadequate tonal characteristics of fingerprint samples.

2.2 Geometric Accuracy

Requirement (across-bar):

When scanning a multiple, parallel bar target, in both vertical bar and horizontal bar orientations, the absolute value of the difference between the actual distance across parallel target bars and the corresponding distance measured in the image shall not exceed the following values for at least 99.0 percent of the tested cases in each printblock measurement area and in each of the two orthogonal directions.

For 500-ppi scanner: $D \le 0.0007$, for $0.00 < X \le 0.07$ $D \le 0.01X$, for $0.07 \le X \le 1.50$

for 1,000-ppi scanner: $D \le 0.0005$, for $0.00 < X \le 0.07$

 $D \le 0.0071 X$, for $0.07 \le X \le 1.5$

where:

D = |Y-X|X = actual target distance Y = measured image distance D, X, Y are in inches.

Requirement (along-bar):

When scanning a multiple, parallel bar target, in both vertical bar and horizontal bar orientations, the maximum difference in the horizontal or vertical direction, respectively, between the locations of any two points within a 1.5-inch segment of a given bar image shall not exceed 0.016 inches for at least 99.0 percent of the tested cases in each printblock measurement area and in each of the two orthogonal directions.

IAFIS-DOC-01078-9.23 Draft

In this Section 2.2, the phrase: *multiple, parallel bar target* refers to a Ronchi target, which consists of an equal-width bar and space square wave pattern at 1.0 cy/mm, with high contrast ratio and fine edge definition. This target is also used to verify compliance with the scanner resolution requirement given in Section 2.0 of this appendix.

Across-bar geometric accuracy is measured across the imaged Ronchi target bars that substantially cover the total image capture area. The 500-ppi requirement corresponds to a positional accuracy of \pm 1.0 percent for distances between 0.07 and 1.5 inches and a constant \pm 0.0007 inches (1/3 pixel) for distances less than or equal to 0.07 inches. The 1,000-ppi requirement corresponds to a positional accuracy of \pm 0.71 percent for distances between 0.07 and 1.5 inches and a constant \pm 0.0005 inches (1/2 pixel) for distances less than or equal to 0.07 inches.

This measurement procedure is also used to verify the ppi resolution requirement given in Section 2.0 of this appendix.

Along-bar geometric accuracy is measured along the length of an individual Ronchi target bar in the image. For a given horizontal bar, for example, the maximum difference between bar center locations (in vertical direction), determined from bar locations measured at multiple points along a 1.5" bar segment length, is compared to the maximum allowable difference requirement (analogously for vertical bar). This requirement is to ensure that pincushion or barrel distortion over the primary area of interest, *i.e.*, a single fingerprint, is not too large.

2.3 Spatial Frequency Response

Requirements:

The spatial frequency response shall be measured using a continuous tone sine wave target denoted as Modulation Transfer Function (MTF) measurement unless the scanner cannot obtain adequate tonal response from this target, in which case a bi-tonal bar target shall be used to measure the spatial frequency response, denoted as Contrast Transfer Function (CTF) measurement. When measuring the sine wave MTF, it shall meet or exceed the minimum modulation values given in Table F-2 in both the detector row and detector column directions and over any region of the scanner's field of view. When measuring the bar CTF, it shall meet or exceed the minimum modulation values defined by equation 2-1 or equation 2-2 (whichever applies) in both the detector row and detector column directions and over any region of the scanner's field of view. CTF values computed from equations 2-1 and 2-2 for nominal test frequencies are given in Table F-3. None of the MTF or CTF modulation values measured at specification spatial frequencies shall exceed 1.05.

The output sine wave image or bar target image shall not exhibit any significant amount of aliasing.

Frequency (cy/mm)	Minimum Modulation for 500 ppi Scanner	Minimum Modulation for 1000 ppi Scanner	Maximum Modulation
1	0.905	0.925	
2	0.797	0.856	
3	0.694	0.791	
4	0.598	0.732	
5	0.513	0.677	
6	0.437	0.626	
7	0.371	0.579	1.05
8	0.312	0.536	
9	0.255	0.495	at all frequencies
10	0.200	0.458	
12		0.392	
14		0.336	
16		0.287	
18		0.246	
20		0.210	

Table F-2 MTF Requirement Using Sine Wave Target

Note:-_Testing at 7 and 9 cy/mm is not a requirement if these frequency patterns are absent from the sine wave target.

Frequency (cy/mm)	Minimum Modulation for 500 ppi Scanner	Minimum Modulation for 1000 ppi Scanner	Maximum Modulation
1.0	0.948	0.957	
2.0	0.869	0.904	
3.0	0.791	0.854	
4.0	0.713	0.805	
5.0	0.636	0.760	
6.0	0.559	0.716	
7.0	0.483	0.675	1.05
8.0	0.408	0.636	at all frequencies
9.0	0.333	0.598	at all frequencies
10.0	0.259	0.563	
12.0		0.497	
14.0		0.437	
16.0		0.382	
18.0		0.332	
20.0		0.284	

Table F-3 CTF Requirement Using Bar Target (Nominal Test Frequencies)

Note:-_Testing at or near 7 and 9 cy/mm is a requirement when using a bar target.

IAFIS-DOC-01078-9.23 Draft

F-5

Sep. 12July 8May 1327, 2011

It is not required that the bar target contain the exact frequencies listed in Table F-3; however, the target does need to cover the listed frequency range and contain bar patterns close to each of the listed frequencies. The following equations are used to obtain the specification CTF modulation values when using bar targets that contain frequencies not listed in Table F-3.

500-ppi scanner, for $f = 1.0$ to 10.0 cy/mm:	
$CTF = 3.04105E - 04 * f^2 - 7.99095E - 02 * f + 1.02774$	(eq.2 -1)

1,000-ppi scanner, for f = 1.0 to 20.0 cy/mm: CTF = $-1.85487E-05^{*}f^{3} + 1.41666E-03^{*}f^{2} - 5.73701E-02^{*}f + 1.01341$ (eq.2 - 2)

Background:

For MTF assessment, the single, representative sine wave modulation in each imaged sine wave frequency pattern is determined from the sample modulation values collected from within that pattern. The sample modulation values are computed from the maximum and minimum levels corresponding to the "peak" and adjacent "valley" in each sine wave period. For a sine wave image, these maximum and minimum levels represent the image gray-levels that have been locally averaged in a direction perpendicular to the sinusoidal variation and then mapped through a calibration curve into target reflectance space. Sample image modulation in target reflectance space is then defined as:

modulation = (maximum - minimum) / (maximum + minimum)

The calibration curve is the curve of best fit between the image gray-levels of the density patches in the sine wave target and the corresponding target reflectance values. [It is assumed that sine wave target modulations and target density patch values are supplied by the target manufacturer.] The scanner MTF at each frequency is then defined as:

MTF = peak image modulation / target modulation

For CTF assessment, the modulations are determined directly in image space, normalized by the image modulation at zero frequency, instead of using a calibration curve. The scanner CTF at each frequency is then defined as:

CTF = peak image modulation / (zero frequency image modulation)

The bar target must contain at least 10 parallel bars at each of the higher spatial frequencies (\sim 50% Nyquist to Nyquist frequency), which helps to ensure capture of optimum scanner – target phasing and aids investigation of potential aliasing. The bar target must also contain a very low frequency component, *i.e.*, a large square, bar, or series of bars whose effective frequency is less than 2.5 percent of the scanner's final output resolution. This low frequency component is used in normalizing the CTF; it must have the same density (on the target) as the higher frequency target bars.

The upper limit of 1.05 modulation is to discourage image processing that produces excessive edge sharpening, which can add false detail to an image.

IAFIS-DOC-01078-9.23 Draft

Aliasing on sine wave images or bar images may be investigated by quantitative analysis and from visual observation of the softcopy-displayed image.

2.4 Signal-to-Noise Ratio (SNR)

Requirement:

The white signal-to-noise ratio (SNR) and black signal-to-noise ratio shall each be greater than or equal to 125.0 in at least 97.0 percent of respective cases within each printblock measurement area.

Background:

The signal is defined as the difference between the average output gray-levels obtained from scans of a uniform low reflectance and a uniform high reflectance target, measuring the average values over independent 0.25 by 0.25 inch areas within each printblock area. The noise is defined as the standard deviation of the gray-levels in each of these quarter-inch measurement areas. Therefore, for each high reflectance, low reflectance image pair there are two SNR values, one using the high reflectance standard deviation and one using the low reflectance standard deviation. To obtain a true measure of the standard deviation, the scanner is set up such that the white average gray-level is several gray-levels below the system's highest obtainable gray-level and the black average gray-level is several gray-levels above the system's lowest obtainable gray-level.

2.5 Gray-Level Uniformity

<u>Requirement - adjacent row, column uniformity:</u>

At least 99.0 percent of the average gray-levels between every two adjacent quarter-inch-long rows and 99.0 percent between every two adjacent quarter-inch-long columns within each imaged printblock area shall not differ by more than 1.0 gray-levels when scanning a uniform low-reflectance target and shall not differ by more than 2.0 gray-levels when scanning a uniform high-reflectance target.

<u>Requirement - pixel-to-pixel uniformity</u>:

For at least 99.9 percent of all pixels within every independent 0.25 by 0.25 inch area located within each imaged printblock area, no individual pixel's gray-level shall vary from the average by more than 22.0 gray-levels when scanning a uniform high-reflectance target and shall not vary from the average by more than 8.0 gray-levels when scanning a uniform low-reflectance target.

Requirement - small area uniformity:

For every two independent 0.25 by 0.25 inch areas located within each imaged printblock area, the average gray-levels of the two areas shall not differ by more than 12.0 gray-levels when scanning a uniform high-reflectance target and shall not differ by more than 3.0 gray-levels when scanning a uniform low-reflectance target.

Measurements are made over multiple, independent test areas on a printblock-by-printblock basis. (For a live scanner, the entire capture area is normally considered a single printblock area). To obtain a true measure of the standard deviation, the scanner is set up such that the white average gray-level is several gray-levels below the system's highest obtainable gray-level and the black average gray-level is several gray-levels above the system's lowest obtainable gray-level.

2.6 Fingerprint Image Quality

The scanner shall provide high quality fingerprint images; the quality will be assessed with respect to the following requirements.

<u>Requirement - Fingerprint Gray Range:</u>

At least 80.0 percent of the captured individual fingerprint images shall have a gray-scale dynamic range of at least 200 gray-levels, and at least 99.0 percent shall have a dynamic range of at least 128 gray-levels.

Background:

Card and live scan systems at a booking station have some control over dynamic range on a subject-by-subject or card-by-card basis, *e.g.*, by rolling an inked finger properly or by adjusting gain on a livescanner. However, with central site or file conversion systems where a variety of card types and image qualities are encountered in rapid succession, automated adaptive processing may be necessary. The eight-bits-per-pixel quantization of the gray-scale values for very low contrast fingerprints needs to more optimally represent the reduced gray-scale range of such fingerprints, but without significant saturation. The intent is to avoid excessively low contrast images without adding false detail.

Dynamic range is computed in terms of number of gray-levels present that have signal content, measuring within the fingerprint area and substantially excluding white background and card format lines, boxes, and text.

For card scanners, compliance with these dynamic range requirements will be verified using a statistically stratified sample set of fingerprint cards assembled by the FBI. The test fingerprint card set may include cards with difficult-to-handle properties, *e.g.*, tears, holes, staples, glued-on photos, or lamination, for testing card scanners that have automatic document feeder mechanisms. For live scanners, compliance will be verified with sets of livescans produced by the vendor.

Requirement - Fingerprint Artifacts and Anomalies:

Artifacts or anomalies detected on the fingerprint images that are due to the scanner or image processing shall not significantly adversely impact support to the functions of conclusive fingerprint comparisons (identification or non-identification decision), fingerprint classification, automatic feature detection, or overall Automated Fingerprint Identification System (AFIS) search reliability.

The fingerprint images will be examined to determine the presence of artifacts or anomalies that are due to the scanner or image processing; assessment may include measurements to quantify their degree of severity and significance. Image artifacts or anomalies such as the following non-inclusive list may be investigated.

- jitter noise effects
- sharp truncations in average gray-level between adjacent printblocks
- gaps in the gray-level histograms, *i.e.*, zero pixels in intermediate gray-levels, or clipping to less than 256 possible gray-levels
- imaging detector butt joints
- noise streaks
- card bleed-through
- gray-level saturation

Requirement - Fingerprint Sharpness & Detail Rendition:

The sharpness and detail rendition of the fingerprint images, due to the scanner or image processing, shall be high enough to support the fingerprint functions stated in Section 1, paragraph 2.

Background:

Fingerprint sharpness and detail rendition that is due to the scanner or image processing may be investigated by employing suitable, objective image quality metrics, as well as by visual observation of the softcopy-displayed image.

3.0 Identification Flats

Traditional fingerprint sets contain both rolled and plain fingerprint images. The rolled impressions support the search processing and identification functions and the plain impressions are used primarily for sequence verification. Fingerprinting systems designed for "Identification Flats" civilian background checks capture a single set of plain impressions. This single set of plain impressions must support finger sequence verification, search processing, and identification.

Image quality has historically been a challenge for civil background checks. Some programs require a large number of relatively low-volume capture sites, which makes training difficult. A key goal for identification flats scanners is to reduce the need for training so that inexperienced users consistently capture quality fingerprint images.

The identification flats scanner shall meet all of the requirements stated in Section 2 of this appendix as well as the following requirements.

<u>Requirement – Capture Protocol</u>: The system shall provide a simple capture protocol.

IAFIS-DOC-01078-9.2<u>3 Draft</u>

A simple capture protocol supports the inexperienced user's ability to more consistently capture high quality fingerprints. Identification flats collection systems will be evaluated for their ability to produce a very small rate of failure to enroll in an operational setting. Systems with a minimum capture area of 3.2 inches (width) by 3.0 inches (height) that can capture four fingers simultaneously in an upright position will be considered in compliance with the simple capture protocol requirement. Other capture approaches will require specific testing and documentation.

Requirement - Verifiable Finger Sequence Data:

The method of capturing the fingers shall result in very low probability of error in the finger numbers.

Background:

The fingerprinting system's capture protocol will be evaluated for its ability to capture verifiable finger sequence data. Based on the Ohio WebCheck National trial systems with a minimum capture area of 3.2 inches (width) by 3.0 inches (height) that capture the left four fingers simultaneously, the right four fingers simultaneously and the two thumbs simultaneously (4-4-2) in an upright position will be considered in compliance with the finger sequence requirements. Other capture approaches will require specific testing and documentation.

4.0 Fingerprint Printer

Requirement:

The fingerprint printer, consisting of a printer and specialized print algorithm, must be capable of producing hardcopy images that exhibit good geometric fidelity, sharpness, detail rendition, gray-level uniformity, and gray-scale dynamic range characteristics, with low noise, no significant creation of false detail, and with the capability to support magnified viewing of the print without breakup of the virtual fingerprint image presented to the eye. This printer is expected to provide high throughput, good repeatability, good print permanency characteristics, and low cost per copy. A typical fingerprint printer is a gray-scale laser printer¹² with 1,200 black/white dots per inch resolution combined with a printing algorithm that typically includes image contrast and printer gamma/highlight/lowlight adjustments, image rescaling, and an error diffusion model with randomized dot dither printing applied to the rescaled image.

The print system's principal function is to produce life-size prints of digital fingerprints that have met CJIS format requirements as specified in EBTS and ANSI/NIST-ITL and to provide sufficient print quality to support fingerprint comparisons, *i.e.*, support identification or non-identification decisions. The printer should also have the capability to print gray-scale mugshots and property/evidence photos (not necessarily using a fingerprint printing algorithm), as well as print black & white documents containing text and graphics, onto 8.5 x 11.0 inch paper.

IAFIS-DOC-01078-9.23 Draft

¹² In this appendix, "laser printer" refers to a type of printer in which a laser beam "draws" an electrostatic image of an input signal onto a drum. Toner (typically dry powder) is then transferred to the charged areas of the drum, which then transfers the toner onto paper, where it is fused by heat, creating a black/white/gray image.

<u>A required printer resolution is 500 ppi</u>, which produces the required life-size print when the input digital fingerprint is 500 ppi or when a 1,000-ppi digital fingerprint is down-scaled to 500 ppi prior to printing. In both cases, all other 500-ppi printer requirements must also be met.

Background:

Verification of the specific performance requirements in Section 4 of this appendix is accomplished by evaluating the printer's output print of an FBI-designated test set of digitized fingerprints and FBI-designated digital test target. Requirements compliance verification is performed by a combination of visual assessments of the test prints (aided by visual instruments) and computer-aided assessments of scanned digital images of the test prints. With respect to those requirements that depend on assessments of print scans for compliance verification, the scan resolution is expected to be twice the required gray-scale print resolution, *e.g.*, a print with 500-ppi resolution is scanned at 1,000 ppi, and the scanner is expected to be setup in a calibrated linear input/output, grayscale reflectance capture mode.

4.1 Spatial Frequency Response

Requirement:

The printer shall provide sufficient spatial frequency response to support visually resolving the required printer resolution in orthogonal directions on the print.

Background:

Resolution verification is performed by printing high-contrast digital bar targets and visually inspecting the print under magnification. (When employing a laser printer with a fingerprint printing algorithm, it is recognized and accepted that the effective resolution may vary in complex image areas such as a fingerprint.)

The resolution limit is a single point on the spatial frequency response curve; the entire curve may be measured by scanning the print of an appropriate target, performing appropriate computer-aided assessment on the scan, and comparing results to a minimally acceptable spatial frequency response curve.

4.2 Gray-levels

Requirement:

At least 16 gray-levels shall be visually distinguishable on the print.

Background:

Visual observation of the print of a digital target containing a step tablet is used to verify the 16gray-level requirement. A higher number of gray-levels is expected to be distinguishable by appropriate computer-aided assessment of the scanned image of the print.

IAFIS-DOC-01078-9.23 Draft

4.3 Dynamic Range

Requirement:

The printer shall have the capability to print an input digital image gray range of at least 130, excluding print black saturation and print white saturation.

Background:

The print of a digital step tablet is scanned, each pixel's output gray-level value is converted to the corresponding print reflectance value, and the average print reflectance value within each step is computed. A plot of step average print reflectance versus input digital step tablet gray-level must result in a gray range of at least 130, excluding any saturation on the low end (print black reflectance) and high end (print white reflectance). (The scanner output gray-level to print reflectance conversion is established by generating the scanner's input/output curve using a calibrated step tablet.)

4.4 Geometric Accuracy and Print Scale

Requirement (across-bar):

When printing a digital bar target containing multiple, parallel bars, the absolute value of the difference between the measured distance across parallel bars on the print and the correct distance on the print shall not exceed the values given in Table F-4 for at least 97 percent of the tested "short distance" and "medium distance" cases in each direction (vertical and horizontal).

Table F-4 Printer Geometric Accuracy Requirements

Distance Error (D)	Distance Range (X)	Comment
$D \le 0.001$	$0.00 < X \le 0.07$	short distance
$D \le 0.015 X$	$0.07 < X \le 1.50$	medium distance
$D \le 0.010 X$	$4.75 < X \le 8.00$	long distance

Table Note: D = |Y-X|

X = correct distance = digital target pixels / required print resolution

- Y = measured distance on print
- D, X, Y are in inches

The average of all "medium distance" test cases, in each direction, shall not exceed the corresponding values of D given in Table F-4.

The average of all "long distance" test cases, in each direction, shall not exceed the corresponding values of D given in Table F-4.

Requirement (along-line):

Straight target lines printed parallel to or at a 45-degree angle to the paper or card edges shall be straight on the print with no significant waviness, bow, or "staircasing."

The across-bar requirement corresponds to a positional accuracy of ± 1.5 percent for distances greater than 0.07 inches and less than or equal to 1.5 inches and a constant ± 0.001 inches for distances less than or equal to 0.07 inches. With a 500 ppi-required print resolution, a digital bar target with a period of 18 pixels is used, which corresponds to a bar frequency of 500 / (25.4*18) cy/mm on the print, when printed life-size. The measured distance on the print can be obtained by scanning the print and applying computer-assisted assessment on the resulting digital image. The requirement takes into account the geometric errors inherent in a good quality scanner. For life-size printing, the print scale error is measured over a distance in the 0.07 to 1.50 inch range. Print scale error is equal to: (correct distance - measured distance) / correct distance. For lifesize printing at 500 ppi, a 1.5 percent allowable error in distance, measured in inches, is equivalent to an allowable print ppi error equal to ± 7.5 ppi.

The along-line requirement can be assessed visually, aided, *e.g.*, by a straight-edge and magnifying lens.

4.5 Noise

Requirement:

For a required printer resolution of 500 ppi, the noise magnitude shall be less than 0.120 at each average print reflectance level when noise magnitude is defined as the standard deviation of print reflectance values within an area on the print corresponding to a constant gray-level on the input digital target. (Print reflectance is measured in fractional units: 0.0 to 1.0 range.)

Background:

A digital step tablet is printed, the print is scanned at 1000 ppi, each pixel's output gray-level value is converted to the corresponding print reflectance value, and the standard deviation of print reflectance values within each step is computed. The scanner output gray-level to print reflectance conversion is established by generating the scanner's input/output curve using a calibrated step tablet.

4.6 Print Polarity and Color

Requirement:

The printed fingerprints shall appear as dark gray-to-black ridges on a light gray-to-white background.

4.7 Print Permanence

<u>Requirement</u>: The printed fingerprints shall not smear or smudge with normal handling.

IAFIS-DOC-01078-9.23 Draft

4.8 Print Stability

Requirement:

Both the fingerprints and the card stock or paper on which they are printed shall retain their visually neutral (black, white, gray) color over time.

4.9 Hazardous Materials

Requirement:

The prints shall not produce any health hazard as a result of handling. They shall not produce any noxious, annoying, or unpleasant odors when accumulated in large numbers and handled in areas having limited ventilation.

Background:

Requirements 4.7 (print permanence), 4.8 (print stability), and 4.9 (hazardous materials) are met by standard laser printers.

4.10 Fingerprint Prints

4.10.1 Print Types Requirements

Requirement:

The printer shall have the capability to print a set of individual livescans or previously scanned, individual inked fingerprints, life-size and in their correct printblock locations, onto a standard tenprint fingerprint card (*e.g.*, fingerprint card type FD-258), or print onto blank 8.0 by 8.0 inch card stock, or print onto blank 8.5 x 11.0 inch plain paper. In the case of printing fingerprints onto blank card stock or blank paper, the printer shall also print the printblock boundary lines and labeling that normally appears on a standard tenprint card.

The printer shall have the capability to print a previously scanned tenprint card in its entirety and life-size onto blank 8.0 x 8.0 inch card stock or onto blank 8.5 by 11.0 inch plain paper.

NOTE: Printer margins for any printblock when printed on 8.0 x 8.0 inch card stock may not exceed 10% of the image width dimensions. For an image 1.6 inches wide, this means a margin of 0.16 inches or less. In worst case, truncation of card edges is acceptable. Any shrinkage resulting in image reduction is unacceptable.

The printer shall have the capability to print a single fingerprint magnified up to five times beyond life-size onto 8.5 by 11.0 inch plain paper.

When printing in tenprint card format onto tenprint card stock, blank card stock, or plain paper, the printer shall also have the capability to print labels, bar chart, step tablet, and finger condition codes, all on the same print with the fingerprints. Figure F-1 illustrates the printing of this auxiliary information. Sections 4.10.2 through 4.10.5 of this appendix give the detailed requirements.

IAFIS-DOC-01078-9.23 Draft

4.10.2 Labels

Requirement:

When printing fingerprints in tenprint card format, the printing process shall have the capability to print a character string of scanner information within the left four finger plain impression printblock and a character string of printer information within the right four finger plain impression printblock. Each character string shall be printed along the top inside edge of the respective printblock in a type font and size that is large enough for human readability without the aid of a magnifier and small enough so as not to unduly impinge on fingerprint structure.

The scanner information string shall include the scanner make, model number, and serial number, if available, and/or similar information on the scanner system. The printer information string shall include the printer make, model number, and serial number, if available, and shall include similar information on the fingerprint printing algorithm, if available, and shall include the date and time of printing.

The scanner and printer character strings shall be printed without a background, border, or any other type of added surround.

Background:

Information for the scanner string can typically be obtained from the EBTS Type-2 record field identified as "IMA 2.067 – Image Capture Equipment," which includes scanner system make, model number, and serial number.

A printer is certified as a <u>combination</u> of a specific brand/model printer and fingerprint printing algorithm; the latter may also have a name or version designation.

Character string printing: a solid background (*e.g.*, white) to the character string is unacceptable because it would unnecessarily obliterate some parts of fingerprints on some images. Individual characters with no background that overprint the fingerprint would obliterate a much smaller proportion of the fingerprint and are acceptable. Printing the character strings in an open space created by offsetting printblocks 6-10 from printblocks 11-14 is unacceptable because it changes the dimensions of the standard tenprint card format, and it cannot adequately accommodate fingerprints that stray across printblock boundaries.

Proper text size typically would correspond to a height of a numeral or upper case letter being in the range: 0.067 inches to 0.095 inches.

4.10.3 Bar Chart

Requirement:

When printing fingerprints in tenprint card format, the printing process shall have the capability to print a bar chart consisting of equally spaced horizontal black bars and vertical black bars printed at the required printer resolution.

The bar chart shall be positioned at the top edge within the right thumb plain impression printblock and shall have a maximum width of 0.8 inches and a maximum height of 0.125 inches. The bar chart shall contain at least 10 parallel bars in each direction, vertical and horizontal, with a bar length of at least 0.0625 inches (not necessarily the same number of bars, or same bar length, in the two directions).

An optional, uniform mid-grey-level patch may be included between the horizontal and vertical bar components.

The bar chart shall be printed without border or any other type of added surround.

Background:

For a 500-ppi printer requirement, the limiting frequency is 250 cycles per inch, which implies that 250 black bars per inch are printed, where the 0.002-inch width of an individual bar is equal to the width of the white space between two bars.

If a mid-gray patch between the vertical and horizontal bar patterns appears to have the same overall gray-level on the print as the two bar patterns, then this may indicate that the printer gamma/highlight/lowlight settings are optimum and/or that the printer toner supply was adequate for printing.

4.10.4 Step Tablet

Requirement:

When printing fingerprints in tenprint card format, the printing process shall have the capability to print a step tablet, consisting of two adjacent horizontal bands, each band having 16 gray-levels. The top band should progressively darken from left to right and the bottom band should progressively darken from right to left. The 16 digital input gray-levels corresponding to one band shall be identically the same as for the other band, and both bands shall substantially cover the total gray-level range. This step tablet shall be positioned at the top edge within the left thumb plain impression printblock and shall have a total width between 0.5 inches and 0.8 inches and a total height between 0.0625 inches and 0.125 inches.

The step tablet shall be printed without border or any other type of added surround.

Background:

If the top band and bottom band appear "balanced" on the print, *i.e.*, the same mid-gray level appears in the middle of both the top and bottom bands, then this may indicate that the printer gamma/highlight/lowlight settings are optimum.

IAFIS-DOC-01078-9.23 Draft

4.10.5 Finger Condition Codes

Requirement:

When printing fingerprints in tenprint card format, the printing process shall have the capability to notate the presence of an abnormal finger condition in the appropriate printed fingerprint block for those cases where the EBTS Type-2 record field identified as "AMP" (amputated or bandaged) is available and/or for those cases where similar information is available from other sources, such as a state system (possibly with other notation codes).

4.10.6 Fingerprint Quality

Requirement:

The printer shall produce sufficient print quality to allow usable viewing of life-size fingerprint prints under magnification to support fingerprint comparisons, *i.e.*, identification or non-identification decisions. The print image shall maintain its sharpness and detail rendition structure up to at least 4X magnification to the extent that ridges and ridge joints, bifurcations, and terminations that exist in the input digital image to the printer can be substantially discerned by the human observer on the output print without being "lost in the noise." In addition, the printing process shall not create significant false detail, *e.g.*, it shall not create ridges where none existed in the input digital image.

Background:

Assessment of the requirement is performed by visual inspection of the print augmented by appropriate quantitative analysis of the scanned print.

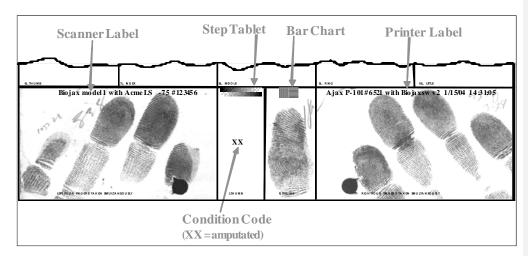


Figure F-1 Auxiliary Information Printed in Tenprint Card Format Print (Example Text)

IAFIS-DOC-01078-9.23 Draft

Sep. 12July 8May 1327, 2011

5.0 Mobile ID

A mobile identification device is a livescanner viewed in the context of a portable biometric acquisition station, i.e. one that is not intended to be stationary and hardwired to a much larger system used for comparing or matching biometric samples.— Since mobile devices may satisfy a variety of collection modalities with differing image size and accuracy requirements, a set of <u>Subject-Fingerprint</u> Acquisition Profiles (<u>SF</u>AP) for fingerprint images has been developed. Table F-5 summarizes the image sizes and IQS specification requirements relevant for each image interchange profile allowed by the FBI for an RPIS transaction.

Requirement - Image Size/Impression Type:

For a given $\underline{SF}AP$, the minimum image dimensions and full range of simultaneous number of fingers specified in Table F-5 shall be met. The device shall be able to collect flat impressions. Rolled acquisition is optional.

Requirement - Image Quality:

As indicated in Table F-5, two IQS specification requirements are supported for mobile ID scanners.—When the IQS specification requirement is PIV, then all requirements in Personal Identity Verification (PIV) Image Quality Specifications for Single Finger Capture Devices shall be met.—When the IQS specification requirement is App F, then all the requirements in Section 2 of this document shall be met.

Background:

SEAP 30 are for single finger sensors, while SEAP 40 and above support simultaneous image capture which is faster, reduces sequence errors and produces higher quality images. For RISC participation, the FBI will require acquisition devices to meet a minimum SEAP 30 to allow the following functions to be performed: (1) automatic feature detection; (2) fingerprint classification; (3) overall AFIS search reliability; and (4) conclusive fingerprint comparisons. Agencies submitting RPIS transactions should select a SEAP level based on their specific requirements.

RISC Conformance:

The FBI is aware that devices with $\underline{SF}AP$ levels 10 and 20 are currently used in conjunction with the RISC pilot. In order to enable this installed base of lower $\underline{SF}AP$ devices to continue to operate, the FBI will grandfather their continued usage in RISC after the NGI RISC deployment. Any new devices acquired after January 1, 2012 will be subjected to the $\underline{SF}AP$ 30 minimum requirement, even if acquired and deployed by RISC pilot agencies.

Table F-5 Mobile ID IQS Requirements

SubjectFingerpintAcquisitionProfile(SFAP)	Minimum Image Dimensions (WxH in inches)	IQS Specification Requirements	Simultaneous # of Fingers	
10	0.5 x 0.65	PIV	1	Formatted: Font color: Auto
20	0.6 x 0.8	PIV	1	

IAFIS-DOC-01078-9.23 Draft

<u>Sep. 12July 8May 13<u>27</u>, 2011</u>

Formatted: Underline

SubjectFingerpintAcquisitionProfile(SFAP)	Minimum Image Dimensions (WxH in inches)	IQS Specification Requirements	Simultaneous # of Fingers
30	0.8 x 1.0	PIV	1
40	1.6 x 1.5	PIV	1-2
45	1.6 x 1.5	App F	1-2
50	2.5 x 1.5	App F	1-3
60	3.2 x 3.0	App F	1-4

NOTE: Although the RISC will accept submissions from Mobile Fingerprint Scanners that don't meet these requirements, the CJIS Division reserves the right to enforce these, or any other, scanner requirements deemed necessary to meet accuracy levels established by the CJIS Division's Advisory Policy Board. NGI RISC participants should refer to the <u>FBI Biometric</u> <u>Specification (</u>www.fbibiospecs.org) IAFIS Certified Products List/Mobile ID Category for a list of mobile identification devices which have been certified by the FBI as tested and in compliance with the FBI's Next Generation Identification (NGI) initiatives and Integrated Automated Fingerprint Identification System (IAFIS) Image Quality Specifications (IQS). The certification process is not intended to endorse one product over a competitor's product but merely to certify that the product meets FBI standards and that, between two products that meet FBI standards, the FBI does not recommend one over the other.

<u>NOTE: CJIS system users should be aware that the use of capture devices providing less than</u> <u>SAP value of 30 may experience degradation in their results, yielding less than optimal matching</u> <u>performance.</u>

6.0 Fast-Track Certification

First, to review, full certification testing is required when:

- An uncertified livescan device is presented together with suitable SW such that the combination prospectively meets all IQS requirements.
- A hardcopy scanner or printer (typically a COTS product) is presented together with suitable SW such that the combination prospectively meets all IQS requirements. (The specific SW may be sold separately from the COTS HW, but only the specific HW/SW combination is certified.)
- Substantive modifications are made to an already-certified device. For example, the sensor or optics is changed, the capture area is expanded, the signal processing is substantively changed, or a 500 ppi-certified device is extended for operation at 1000 ppi.

Fast track certification testing is sufficient when:

<u>Sep. 12July 8May 1327</u>, 2011

Formatted: Font: (Default) Times New Roman

- A vendor adds "value" to an already certified device by, for example, integrating additional SW and/or HW and repackaging the combination to create a <u>Value-Added Reseller (VAR)</u> label system. However, if there is a reasonable expectation that the added SW, HW, or repackaging will affect the image quality performance of the original certified device, then full certification testing would be required.
- A vendor makes relatively minor modifications to a previously certified device. For example, a membrane is added to (or deleted from) a certified livescanner, an automatic document feeder is added to a certified manual-feed cardscanner, or a 1000 ppi-certified scanner is operated at 500 ppi using the same optics, sensor, and illumination.

Table F-6 presents the test data requirements for some common fast track certification scenarios; for test requirements for other scenarios, contact the FBI. In addition to the test data, the vendor seeking fast track certification must provide a written statement to the FBI (letter or e-mail) affirming that the previously certified fingerprint device has not been changed with respect to device functions, hardware, firmware, or software that could reasonably be expected to affect image quality performance.¹³– Specific to a scanner, the optics and optical layout, sensor, illumination, image capture electronics, and signal processing have not been changed and the maximum capture area has not been increased.

No certification testing is necessary when:

- The original recipient of a certification wishes to change the model name and there are no other changes to the certified product.
- The original recipient of a certification wishes to repackage the device if there is a reasonable expectation that the repackaging will not affect the image quality performance of the device. All device HW/SW components that may affect image quality performance must remain the same as they were when originally certified. For example, repackaging a device into a ruggedized cabinet or repackaging a floor-standing device as a desktop device by separating out the host computer would not necessarily require further testing, but changing the optical path or optical train of elements to accommodate the repackaging would normally require retesting.
- A reseller of a certified device wishes to sell the device under its own label or under the original label. The certified device must remain intact, unmodified, and as a stand-alone product with no added HW/SW. If relabeled by reseller, the certification is only valid when that label does in fact contain the originally certified device, *i.e.*, no blanket certification for rebrands.¹⁴

IAFIS-DOC-01078-9.23 Draft

¹³ Except for inherent image quality changes in specific situations, e.g., when recertifying a 1000 ppi scanner at 500 ppi.

¹⁴ If there is no Fast Track testing, the device will not be listed under the resellers name in the FBI certification list.–Instead it will remain listed / certified under the original vendor and device name. A separate reseller listing requires some Fast Track data.

An end user receives a certified device to be used "as is" without modification (an end-user does not need its own certification).

IAFIS-DOC-01078-9.2<u>3 Draft</u>

Fast Track Certification	Туре	Test Data to be Provided to FBI	Requirements • Compliance <u>within</u> Appendix F	Formatted Table
Livescanner	Vendor A incorporates vendor B's certified device into vendor A's value-added system.	Livescans from 5 subjects (10 rolls & 4 plains, each subject)	Section 2.6	-
	Vendor adds (or deletes) platen membrane to certified device.	Sinewave or bar target scans (target supplied by vendor) and livescans from 5 subjects (10 rolls & 4 plains, each subject).	Sections 2.1, 2.3, & 2.6	
Cardscanner	Vendor A incorporates vendor B's certified device into vendor A's value-added system.	aTen 10-print card scans (cards supplied by FBI)	Section 2.6	
Cardscanner with Automatic Document Feeder (ADF)	Vendor recertifies manual card scanner for use with ADF.	b100 10-print card scans (cards supplied by FBI)	Section 2.6	
Printer	Vendor A incorporates vendor B's certified device into vendor A's value-added system.	ePrint of printer test target (target supplied by FBI)	all subsections under section 4.0 pertaining to digital test target	•
1000 ppi fingerprint scanner as 500 ppi fingerprint scanner	Vendor recertifies its own fingerprint scanner in alternate operating mode.	dCardscanner: eSinewave target scans (target supplied by vendor) and ten 10-print card scans (cards supplied by FBI)	Sections 2.1, 2.3, & 2.6	
		Livescanner: <u>f</u> _Sinewave or bar target scans (target supplied by vendor) and livescans from 5 subjects (10 rolls & 4 plains, each subject)		

Table F-6 Fast Track Certification Procedures (Common Scenarios)

IAFIS-DOC-01078-9.23 Draft

F-22

Appendix F Definition of Terms:

HW – Hardware, which may include firmware

SW - Software, which may include firmware

COTS - Commercial-Off-The-Shelf product

Vendor – generic term to include Original Equipment Manufacturer (OEM), reseller, Value Added Reseller (VAR), product assembler, systems integrator, and similar.

Full IQS Certification - a complete set of test data covering all IQS requirements is submitted.

Fast Track IQS Certification – a partial set of test data covering defined IQS requirements is submitted.

Sep. 12July 8May 1327, 2011

APPENDIX F REFERENCES

[MobileID] - *Mobile ID Device Best Practice Recommendation & Specification*, Aug 2009, National Institute of Standards and Technology (NIST), available at http://fingerprint.nist.gov/mobileid

[PIVspec] – Personal Identity Verification (PIV) Image Quality Specifications for Single Finger Capture Devices, FBI Biometric Specifications, 10 July 2006, available at http://www.fbibiospecs.org/fbibiometric/docs/pivspec.pdf

[ANSI/NIST-ITL 1-2007] - American National Standard for Information Systems-Data Format for the Interchange of Fingerprint Facial, & Other Biometric Information – Part 1, April 20, 2007

[TestProcedures] – Test Procedures for Verifying IAFIS Image Quality Requirements for Fingerprint Scanners and Printers, MITRE Technical Report MTR050016R1, September 2008.

IAFIS-DOC-01078-9.23 Draft

APPENDIX G - RESERVED

IAFIS-DOC-01078-9.23 Draft

APPENDIX H - DESCRIPTORS AND FIELD EDIT SPECIFICATIONS FOR TYPE-7 LOGICAL RECORDS

Table H-1 summarizes the content of each of the fields in the Type-7 record.—However, the byte counts do not account for any separator characters.

FGP - Finger Position. – This mandatory, fixed-length field shall occupy the 7th through 12th bytes of a Type-7 record. – It shall contain possible finger positions beginning with the least-most byte of the field (byte seven of the record). – The decimal code number for the known or most probable finger position shall be taken from Table 12 "Finger Position code & maximum size" of the standard "Data Format for the Interchange of Fingerprint, Facial & Scar Mark & Tattoo (SMT) Information," ANSI/NIST-ITL 1-2007. – The number shall be entered as a binary number, right justified, and left zero filled within the eight-bit byte. – Up to five additional finger positions may be referenced by entering the alternate finger positions in the remaining five bytes using the same format. – If fewer than five finger position references are to be used, the unused bytes shall be filled with the binary equivalent of "255." – The code "0" (for unknown finger) shall be used to reference every finger position from one through ten.

<u>GCA</u> – Grayscale Compression Algorithm.– This mandatory, one-byte field shall occupy the 18th byte of a Type-7 record.– It shall be used to specify the type of grayscale compression algorithm used (if any).– A binary "0" denotes no compression.– Otherwise, the content of this byte shall be a binary representation for the number allocated to the particular compression technique used by the interchange parties.– The FBI maintains a registry relating these numbers to the compression algorithms.

<u>HLL</u> - Horizontal Line Length.-_This mandatory, two-byte field shall occupy the 14th and 15th bytes of the Type-7 record.-_It shall be used to specify the number of pixels contained on a single horizontal line of the transmitted image.

IDC – **Image Designation Character.**–This **mandatory**, one-byte binary field shall be used to identify the image data contained in this record.–The IDC contained in this field shall be a binary representation of the IDC found in the file content field of the Type-1 record.

IMG – **Image Data.**– This binary field shall contain all of the high-resolution grayscale image data.– Each pixel of the uncompressed image shall be quantized to eight bits (256 gray-levels) contained in a single byte.– If compression is used, the pixel data shall be compressed in accordance with the compression technique specified in the GCA field.– This completes the high-resolution image description for a single image.

IMP – **Impression Type.**–This **mandatory** one-byte field shall occupy the sixth byte of a Type-7 record.–The code selected from Table 11 "Finger impression type" in the ANSI/NIST-ITL standard referenced above describes the manner by which the fingerprint image information was obtained.

IAFIS-DOC-01078-9.23 Draft

Sep. 12July 8May 1327, 2011

ISR – **Image Scanning Resolution.** This **mandatory**, one-byte field shall occupy the 13th byte of a Type-7 record. It shall contain a binary value of "0" if the minimum scanning resolution is used and a "1" if the native scanning resolution is used.

LEN – Logical Record Length.– This mandatory, four-byte binary field shall contain the length of the logical record specifying the total number of bytes, including every byte of all the fields contained in the record.

<u>VLL</u> – Vertical Line Length.– This mandatory, two-byte field shall occupy the 16th and 17th bytes of the Type-7 record.– It shall be used to specify the number of horizontal lines contained in the transmitted image.

Sep. 12July 8May 1327, 2011

Identifier	Condition Field No.		Field Name	Character Type				ccurrences	Max. No. of Bytes	Example Data	Special Characters Allowed
						Min. Max.	Mi	n.– <u>– – </u> Max.			
LEN	M		LOGICAL RECORD LENGTH	В	4	4	1	1	4		
IDC	М		IMAGE DESIGNATION CHARACTER	В	1	1	1	1	1		
IMP	М		IMPRESSION TYPE	В	1	1	1	1	1		
FGP	М		FINGER POSITION	В	6	6	1	1	6		
ISR	М		IMAGE SCANNING RESOLUTION	В	1	1	1	1	1		
HLL	М		HORIZONTAL LINE LENGTH	В	2	2	1	1	2		
VLL	М		VERTICAL LINE LENGTH	В	2	2	1	1	2		
GCA	М		GRAYSCALE COMPRESSION ALGORITHM	В	1	1	1	1	1		
IMG	М		IMAGE DATA	В	1	6.200.000	1	1	6,200,000		

Under the Condition column:-O = optional; M = mandatory; C = conditional, see notes. Under the Character Type column:-A = alpha; B = binary; N = numeric; S = special characters.

IAFIS-DOC-01078-9.23 Draft

Н-3

APPENDIX I - SUMMARY LOGICAL RECORD LAYOUTS FOR TYPE-2 DATA MANAGEMENT TRANSACTIONS

1.0–Introduction

Appendix I presents the summary of the Type-2 logical record layouts for Data Management transactions.—Table I-1 is a summarization representation of these transactions.—For detailed specifications of individual fields of these record sets, see Appendix C.

2.0-_Interpretation of the Table

The column headers at the top of the page select a particular transaction.—The row headers in the left margin give the tag number and ID for each field.—The cell at the intersection of any given row and column gives summary information about the use of that field (row) in that transaction (column).—If that cell is blank, the field is not used in that record.—Otherwise, the number at the right in the cell gives the maximum number of occurrences of that field for that record.—If the cell is shaded, then the field's inclusion is optional for that record; unshaded cells indicate mandatory inclusion.—The diagonal pattern represents future initiatives, field tags, and type of transactions.—In all cases, the minimum number of occurrences for a mandatory field is one, and zero for an optional field.

IAFIS-DOC-01078-9.23 Draft

														Formatted	[377]
													1	Formatted	[[380]]
		Та	hle I-1 Sr	ımmary Fi	eld Lists	for Data	Manage	ement T	ransacti	ons		*	1	Formatted Table	[[378]
I													ľ	Formatted	[379]
		(M	aximum ()	occurrences	of Each E	clement f	or Each I	logical R	ecord Ty	ype)				Formatted	[381]
		-				1	1		r	r				Formatted	[382]
Tag	BDEC	BDECR	BDEL	BDELR	CPD	PDR	ERRI	FIS	FISR	ULAC	ULAR.	ULD*	//u	Formatted	[383]
2.001 LEN	<u>1</u>	<u>1</u>	<u>1</u>	<u>1</u>	1	1	1	1	1	÷.	÷.	1		Formatted	[384]
2.002 IDC	1	1	<u>1</u>	<u>1</u>	1	1	1	1	1	.	÷.	1	<i>(</i>)	Formatted	[385]
2.003 FFN										.			1	Formatted	[386]
2.004 QDD										A			1	Formatted	[387]
2.005 RET										A			1	Formatted	[388]
2.006 ATN	<u>1</u>	<u>1</u>	<u>1</u>	<u>1</u>	1	1	1	1	1	÷.	÷	1	\vdash	Formatted	[389]
2.007 SCO					9	9	9	9	9	8		9	-	Formatted	[390]
2.010 CIN	1		<u>1</u>							<u>+</u>	÷.	1		Formatted	[391]
2.011 CIX	<u>1</u>		<u>1</u>							.	.	1		Formatted	[392]
2.012 LCN										<u>+</u>	4	+	\sum	Formatted	[393]
2.013 LCX										<u>+</u>		+		Formatted	[394]
2.014 FBI	1	1	1	1	1	5	1	1	1	.			$\chi/$	Formatted	[395]
2.015 SID							1	1	1	A		<u> </u>	14	Formatted	[396]
2.016 SOC										A			1.7	Formatted	[397]
2.017 MN										A			11.	Formatted	[398]
2.018 NAM	1							1	1					Formatted Table	[399]
2.019 AKA										A				Formatted	[400]
2.020 POB										A				Formatted Table	[401]
2.021 CTZ										A		<u></u> `	417	Formatted	[402]
2.022 DOB										A — —		'	444	Formatted	[403]
2.023 AGR	-									A — —				Formatted	[404]
2.024 SEX										A — —			444	Formatted	[405]
2.025 RAC										A			4	Formatted	[406]
2.026 SMT 2.027 HGT										A			<u> </u>	Formatted	[407]
2.027 HG 2.028 HTR										A			<u> </u>	Formatted	[408]
2.028 HTR 2.029 WGI	,									A				Formatted	[409]
2.029 WGI 2.030 WTR										^				Formatted	[410]
2.030 WIN			l	I		l	1	ļ	ļ	▲		· · · · · · · · · · · · · · · · · · ·	4 <u>.</u> 44	Formatted	[411]
	IAFIS-DO	C-01078-9. <mark>2</mark>	<u>3 Draft</u>			I-2				<u>Sep</u>	o. 12 <mark>July</mark> (<mark>SMay</mark>	111	Formatted	[412]
					13	<mark>27</mark> , 2011							111	Formatted	[413]
													11	Formatted	[414]
													11	Formatted	[415]
													N.	Formatted	[416]
														Formatted	[417]

													1	Formatted	[418]
												1		Formatted Table	[419]
		Ta	ble I-1 Sr	ımmary Fi	eld Lists	for Data	Manage	ement T	ransacti	ons		*	.//	Formatted	[[420]
I													///	Formatted	[[421]
		(Ma	aximum ()	ccurrences	of Each F	lement f	or Each I	logical R	ecord Ty	ype)			H	Formatted	[[422]
	1	1					1					/	<u> </u>	Formatted	[423]
Tag	BDEC	BDECR	BDEL	BDELR	CPD	PDR	ERRI	FIS	FISR	ULAC,	ULAR	ULD*	U	Formatted	[424]
2.031 EYE										.		/	Ż	Formatted	[425]
2.032 HAI										A		/	Ż	Formatted	[426]
2.033 FPC										A		/	<u>i</u> (Formatted	[427]
2.034 PAT										A		/	<u>i</u> (Formatted	[428]
2.035 PPA								1		A		//	11	Formatted	[429]
2.036 PHT										A		//	1	Formatted	[430]
2.037 RFP										A — —		/	1	Formatted	[[431]
2.038 DPR								1		A		//	11	Formatted	[432]
2.039 EAD										A — —		/	1	Formatted	[433]
2.040 OCP										A		/	<u></u>	Formatted	[434]
2.041 RES										A		/	<u></u>	Formatted	[435]
2.042 MIL										A		/	<u>/</u>	Formatted	[436]
2.044 GEO										A			11	Formatted	[437]
2.045 DOA					1	1				A		/		Formatted	[438]
2.046 DO\$					1	1				A		/		Formatted	[439]
2.047 ASL								-		A		/	1	Formatted	[440]
2.049 EID										A		/	1	Formatted	[441]
2.051 CSL								-		A		/	4	Formatted	[442]
2.053 OFC								-		A		/	4	Formatted	[443]
2.054 SSD										A		/	4	Formatted	[444]
2.055 SLE										A			4	Formatted	[[445]
2.056 ICO										A		/	4	Formatted	[446]
2.057 FNR										A — —			4	Formatted	[447]
2.059 SRF	<u>_</u>						+			*		<i>-</i> {{		Formatted	[[448]
2.060 MSG		<u>1</u>					11		<u>1</u>	A			1	Formatted	[[449]
2.061 CST										A			1	Formatted	[[450]
2.062 IMT									<u>3</u>	A			1	Formatted	[[451]]
2.063 PTD										A			1	Formatted	[[452]
	IAFIS-DOC	-01078-9. 2	<u>3 Draft</u>		133	I-3 7, 2011				<u>Sep</u>). 12 <mark>July 8</mark> №	Aay	1	Formatted	[[453]

													Formatte	ed	[454]
												1	Formatte	ed Table	[455]
		Tal	ble I-1 Su	ımmary Fi	eld Lists	for Data	Manage	ement T	ransacti	ons		*	/ Formatte	ed	[456]
I				•			U U						Formatte	ed	[457]
		(M:	aximum ()	ccurrences	of Each E	lement f	or Each L	ogical R	ecord Ty	/pe)		1	Formatte	ed	[458]
·												//	/ Formatte	ed	[459]
Tag	BDEC	BDECR	BDEL	BDELR	CPD	PDR	ERRI	FIS	FISR	ULAC	ULAR	ULD*	UL Formatte	ed	[460]
2.064 CAN										A		//	Formatte	ed	[461]
2.065 RSR										A		//	Formatte	ed	[462]
2.067 IMA										A		//	Formatte	ed	[463]
2.069 ETC										A		//	Formatte	ed	[464]
2.070 RAP										A		//	Formatte	ed	[465]
2.071 <u>A</u> CAN										A		//	Formatte	ed	[466]
2.072 FIU									13	A	,	/	Formatte	ed	[467]
2.073 CRI	<u>3</u>	<u>3</u>	<u>3</u>	<u>3</u>	3	3	3	3	3	3	3	3	Formatte	ed	[468]
2.074 FGP										A		/	Formatte	ed	[469]
2.075 ERS										A		/	Formatte	ed	[470]
2.076 PRI										A		/,	Formatte	ed	[[471]
2.077 CFS										A		/,	Formatte	ed	[472]
2.078 PEN										A		/	Formatte	ed	[473]
2.079 NCR										A		/	Formatte	ed	[474]
2.080 EXP						1				A — —		/	Formatte	ed	[475]
2.081 UCN										.			Formatte	ed	[476]
2.082 REC						1				A		/	Formatte	ed	[477]
2.083 ULF										A		',	Formatte	ed	[478]
2.084 AMP								1		A		/	Formatte	ed	[479]
2.086 SCNA	<u><u>+</u></u>	<u><u>+</u></u>								<u>+</u>	_	1	Formatte	ed	[480]
2.088 NOT										A		/	Formatte	ed	[481]
2.089 MSC										A		/	Formatte	ed	[482]
2.091 RCD1										A			Formatte	ed	[[483]
2.092 RCD2	_									A — —		/	Formatte	ed	[[484]
2.095 RFR	_		10					10		A — —			Formatte	ed Table	[[485]
2.098 NDR 2.2009 PTY	_		<u>10</u>					<u>10</u>		A		+	Formatte	ed	[486]
2.2009 PTY 2.2010 NIR										*		*	Formatte	ed Table	[487]
· · ·												×	Formatte	ed	[488]
]	IAFIS-DOC	C-01078-9. <mark>2</mark>	<u>3 Draft</u>		132	I-4 <mark>7</mark> , 2011				<u>Sep</u>	. 12 July (8 <mark>8May</mark>	Formatte	ed	[[489]]

				2	ield Lists : s of Each E									Formatted: Left: 1.42", Right: 1.45", Top: 0.5", Bottom: 0.5"
Tag	BDEC	BDECR	BDEL	BDELR	CPD	PDR	ERRI	FIS	FISR	ULAC,	ULAR	ULD*	_ ₹1Í	Formatted: Font color: Red, Strikethrough
2.2012 IIR												+		Formatted Table
2.2029 BSI	1		1					<u>1</u>	<u>3</u>	•				Formatted: No underline, Font color: Red,
2.2034 ULR	1													Strikethrough
2.2035 EVI								<u>1</u>	<u>1</u>				Ň,	Formatted: No underline, Font color: Red, Strikethrough
													$-\frac{1}{1}$	Formatted: Font color: Red, Strikethrough
													N.	Formatted: Font color: Red, Strikethrough

Formatted Table

IAFIS-DOC-01078-9.23 Draft

I-5 13<u>27</u>, 2011 Sep. 12July 8May

APPENDIX J - DESCRIPTORS AND FIELD EDIT SPECIFICATIONS <u>FOR TYPE-9</u> LOGICAL RECORDS

This appendix provides the field specifications for submitting a Type-9 Image Feature record with a transaction. Along with a detailed explanation of the FBI IAFISCJIS block fields and the Extended Feature Set block that can to be included in this record type, the XML tag name has been included. Specifications for minutiae data are based on the ANSI/NIST-ITL Type-9 Record. As NGI moves forward with replacing latent functionality, CJIS will be adding the 'public' templates (Extended Feature Set). These templates are outlined at the end of the detailed CJIS block fields. This standard has additional requirements for this message and therefore contains a created substitution element for the abstract ANSI/NIST-ITL element <itl:RecordMinutiae>. This standard uses this element, <ebts:Minutiae>, to represent information specific to an FBI Biometric Identification message.

Table J-1 summarizes all possible the content of the fields in the Type-9 according to the ANSI/NIST and includes the IAFIS defined fieldstemprint record and Table J-2 summarizes the content of the latent record types. Table J-3 gives the XML encoding representation for the Type 9 record. The following subsections layout in alphabetically order the complete definition of fields used by NGI while processing a Type-9 record. NGI will allow for both FBI IAFIS Feature Set and the ANSI/NIST Extended Feature Set. When both sets are present, NGI will use the Extended Feature Set. When features are being returned, NGI will place those features in the Extended Feature Set.

1) Common Fields

The following list of fields are those common to both the FBI IAFIS Feature Set and the Extended Feature Set,

FMT 9.004 – Minutiae Format. <ansi-nist:MinutiaeFormatNISTStandardIndicator>

This one-byte field shall be used to indicate whether the remainder of the record adheres to the ANSI/NIST-ITL standard or is user-defined. This field shall contain an "S" to indicate the minutiae are formatted as specified by the ANSI/NIST-ITL standard fields 9.005 to 9.012 or a "U" to indicate user-defined, such as CJIS-defined minutiae. If the minutiae record is formatted in user-defined terms, the remaining fields of the logical record may not be applicable. The XML encoding uses a Boolean value to indicate if the record is "standard" ("true") or not ("false").

IDC 9.002 – Image Designation Character. < ansi-nist: ImageReferenceIdentification >

This two-byte field shall be used for the identification and location of the minutiae data. The IDC contained in this field shall match the IDC found in the file content field of the Type-1 record.

Formatted: Heading 3, Indent: Hanging: 0.7", Outline numbered + Level: 5 + Numbering Style: 1, 2, 3, ... + Start at: 1 + Alignment: Left + Aligned at: 0.4" + Tab after: 0.7" + Indent at: 0.7", Tab stops: 0.25", List tab + Not at 0.7"

Formatted: Font: 12 pt

IMP 9.003 – Impression Type.

<ansi-nist:FingerprintImageImpressionCaptureCategoryCode>

This one-byte binary field describes the manner by which the fingerprint image information was obtained. The allowable codes, as defined by Table 11 of the ANSI/NIST-ITL 1-2007 standard, are as follows.

Description			Code				
		Fing	erprint	Palm	Plantar	<u>Unknown</u> Friction-	
		Plain	Rolled	<u>1 ann</u>	<u>r lantar</u>	ridge	
	Livescan (type unknown or unspecified)	<u>0</u>	<u>1</u>	<u>10</u>	<u>30</u>		
	Vertical Swipe	8			·		
Livescan	Optical contact	<u>20</u>	<u>21</u>	<u>N/A</u>			
	Non-optical contact	22	<u>23</u>				
	Optical contactless	24	<u>25</u>				
	Non-optical contactless	<u>26</u>	<u>27</u>				
Non-livesc	an (e.g. inked)	2	<u>3</u>	<u>11</u>	<u>31</u>		
	Impression		<u>4</u>	<u>12</u>	<u>32</u>	<u>36</u>	
Latant	Tracing		<u>5</u>	<u>13</u>	<u>33</u>	<u>37</u>	
Latent	Photo		<u>6</u>	<u>14</u>	<u>34</u>	<u>38</u>	
1	Lift		7	<u>15</u>	35	<u>39</u>	
Other		<u>28</u>					
Unknown		<u>29</u>					

LEN 9.001 – Logical Record Length. This ASCII field shall contain the length of the logical record specifying the total number of bytes, including every character of all the fields contained in the record. The number of characters added to the record by the LEN field itself shall be included in calculating the value of LEN.

2) FBI IAFIS Feature Set Fields

The following list of fields are those used in the FBI IAFIS Feature Set.

AFV 9.013 – AFIS Feature Vector. <nc:BinaryBase64Object>

This field is a bit-packed field on the minutiae, the nearest neighbors, pattern class, and ridge counts. Its presence in the Type-9 record is allowed by including a "U" in the tagged field 9.004. It possesses sufficient features data to replace the rest of the Type-9 native mode record.

APC 9.017 – AFIS/FBI Pattern Classification. < ebts: Minutiae Finger Pattern>

This field contains one to three subfields. For native encoding, these fields will be separated by the $\frac{R}{S}$ separator with each subfield composed of three information items separated by the $\frac{U}{S}$ separator character. Each subfield reports a possible basic pattern class (APAT) and the ridge counts (RCN1, RCN2) defining its subpattern class. The AFIS/FBI automatic classifier recognizes only four basic pattern classes: arch (AU), left slant loop (LS), right slant loop (RS), and whorl (WU). It further subdivides the basic pattern classes of loops and whorls according to the count of ridges crossed or touched along a straight line joining the core(s) to the delta(s). The count is one more than the number of intervening ridges. For latents, the latent examiner is

IAFIS-DOC-01078-9.2<u>3 Draft</u>

--- Formatted: Keep with next

Formatted: Font: 14 pt, Font color: Auto

Formatted: Font: 14 pt

Formatted: Heading 3, Indent: Hanging: 0.7", Outline numbered + Level: 5 + Numbering Style: 1, 2, 3, ... + Start at: 1 + Alignment: Left + Aligned at: 0.4" + Tab after: 0.7" + Indent at: 0.7", Tab stops: 0.25", List tab + Not at 0.7"

expected to make a best estimate as opposed to a range. AFIS/FBI treats all indicated pattern classes equally (*i.e.*, no significance given to the order of the possible classes provided). AFIS/FBI will apply a suitable tolerance to the specified ridge count for search space penetration.

The tagged field accommodates a primary pattern and up to two reference patterns in the one-to-three subfields. The first information item of a subfield contains the two-character symbol for the pattern being designated. The second and third information items contain the appropriate subpattern class ridge count between the core(s) and the delta(s) with permissible values of 1 to 30 for actual ridge counts. For native encoding, a zero (0) should be entered if a ridge count is not appropriate; a thirty-one (31) if it was appropriate but not counted or indeterminate. For XML encoding, the field is omitted if the value is zero (0). Both information fields in the native encoding are zero for an arch, the second information item in a subfield should be zero if the pattern for the subfield is a loop, and neither information item should be zero for a whorl. If a whorl is indicated in pattern classification, the second information item (RCN1) of a subfield contains the ridge count from the left delta to the downward opening core, and the third information item (RCN2) contains the ridge count from the right delta to the upward opening core. This implies that a central pocket whorl will have both a downward and an upward opening (directed) core generally aligned along the major axis of the innermost ellipse. If the automatic or manual classifier indicates all four basic patterns are possible, then the fingerprint should be designated as "fully referenced" by providing only one subfield with the first information item "UC"; the second and third information items should both be "31." If a particular fingerprint was not characterized for a tenprint native mode search request, no Type-9 logical record should be submitted for that finger position, and the classification code for the missing finger must be placed in the Type-2 pattern class field.

Description	<u>First</u> <u>Information</u> <u>Item</u>	<u>Second</u> <u>Information</u> <u>Item</u>	<u>Third</u> <u>Information</u> <u>Item</u>
Arch (type not designated)	<u>AU</u>	<u>0</u>	<u>0</u>
Left slant loop	LS	<u>1 – 31</u>	<u>0</u>
Right slant loop	<u>RS</u>	<u>1 – 31</u>	<u>0</u>
Whorl (type not designated)	<u>WU</u>	<u>1 – 31</u>	<u>1 - 31</u>
Complete scar	<u>SR</u>	<u>0</u>	<u>0</u>
Amputation	XX	<u>0</u>	<u>0</u>
Unable to classify	<u>UC</u>	<u>0 or 31</u>	<u>0 or 31</u>

CHQ 9.024 - Characterization Quality. <ebts: MinutiaCharacterizationQualityValue>

Formatted: Keep with next

This is a single information item field of three numeric characters with the possible value of 1 to 254. Within AFIS/FBI, the principal quality parameter is the "Equivalent Number of Minutiae." The distribution of the parameter over thousands of fingerprints approximates a Gaussian

IAFIS-DOC-01078-9.23 Draft

distribution with a mean of about 50 and a standard deviation of about 12. The equivalent number of minutiae is calculated as the sum of the weighted normalized quality with the weighting being the number of qualified neighbors for the minutiae divided by the maximum number of neighbors (eight). The normalized minutiae quality ranges from unity (best) to zero (worst). A qualified neighbor would be another minutia with a reliable separating ridge count (less than 14) and within a reliable distance (not more than 1/5 inch).

CLQ 9.025 - Classifier Quality. < ebts: MinutiaClassifierQualityValue>

This is a single information item field of seven characters representing a positive real number between one (1.0000) and 99 (99.9999) indicating the quality or confidence of the automatic classification. The presence of the information item may reduce the AFIS/FBI processing load, but its absence will not degrade AFIS/FBI performance. A value of 1.0000 indicates best possible quality or confidence; increasing values indicate progressively worse quality or confidence. The information item format shall be XX.YYYY in which XX represents the integer portion and YYYY the fractional portion to four decimal places with a decimal point (period) between.

COF 9.019 - Coordinate Offsets. <ebts:MinutiaCoordinateOffsets>

This field allows the recording of translation, rotation, and image cropping employed in the characterization process to allow the examiner or an analyst to overlay onto the original or intermediate image the features reported in this record. The field contains five eight-character information items. For native encoding, each item will be separated by the $\frac{U}{S}$ separator. Unused information items may be empty, but the $\frac{U}{S}$ separators must be included.

For AFIS/FBI, the units are in original image pixels and degrees using standard image processing coordinates; that is, (0,0) origin at the upper left, column index increasing from left to right, and row index increasing from top to bottom. For the native encoding, the column and row coordinate indexes (XYP) shall be coded as a single eight-digit integer number composed of a four-digit column coordinate (X) connected to a four-digit row coordinate (Y) using a format of XXXXYYYY. A minus sign is permitted in the leftmost digit of a four-digit group. For the XML encoding, there will be separate fields for X and Y coordinates.

The five information items are:

- 1. the offset to the upper left corner of a non-rotated sub-image used subsequently in image
- 2. the coordinates of the center of rotation within the sub-image about which the sub-image is rotated
- the clockwise rotation angle (THET) in ten-thousandths of a degree resolution (e.g., 072.2342) including the decimal point
- 4. the coordinates of the center of rotation in the rotated sub-image after the sub-image has been translated to eliminate negative column and row indexes
- 5. the upper-left-corner column and row offsets to a cropped sub-image taken from the rotated image once adjusted to eliminate negative coordinate values.

<u>CRA 9.021 – Core(s) Attribute. <ebts: MinutiaeFingerCoreAttributePosition></u>

IAFIS-DOC-01078-9.23 Draft

J-4

Sep. 12July 8May 13<u>27</u>, 2011

Formatted: Numbered + Level: 1 + Numbering Style: 1, 2, 3, ... + Start at: 1 + Alignment: Left + Aligned at: 0.25" + Indent at: 0.5", Don't keep with next, Don't keep lines together This field is for cores that can be perceived in the fingerprint (both tenprint and latent). If there is no core perceived in the fingerprint image, the tagged field should be omitted. This field contains up to two subfields (one subfield for each core). For native encoding, the subfields will be separated by the $\frac{R}{S}$ separator. Each subfield contains three information items representing the attributes of each core. For native encoding, these information items will be separated by the $\frac{U}{S}$ separator.

- The first information item of a subfield contains the X and Y coordinate position of the core (XYM). The position shall be established either automatically or manually according to the definitions presented in The Science of Fingerprints. The X and Y values shall be coded as a single eight-digit integer number composed of the four-digit X coordinate (column) followed by the four-digit Y coordinate (row) using a format of XXXXYYYY. The X coordinate and Y coordinate are in units of 10 micrometers with the origin at the upper left. Core positions shall be in the same coordinate system as the minutiae. For the XML encoding, there will be separate fields for X and Y coordinates.
- The second information item of a subfield is of three-digit size and contains the direction of the core in integer degrees (DID). The direction is that of the core opening through the center of curvature for the innermost recurve at maximum curvature. The direction angle is positive counterclockwise from the reference horizontal to the right. Direction angles shall be reported between "001" and "360" degrees only. The value "000" shall be reserved for "direction not provided" while "360" shall be equivalent to zero degrees.
- The third information item of a subfield is of four-digit size representing the radius of position uncertainty (PUM) in the manual or automatic placement of the core in integer units of 10 micrometers.

DLA 9.022 – Delta(s) Attributes. < ebts: Minutiae Finger Delta Attribute Position >

This field is for deltas that can be perceived in the fingerprint for both AFIS/FBI latent and tenprint characterizations. If there is no delta perceived in the fingerprint image, the tagged field should be omitted. This field contains up to two subfields (one subfield for each delta). For native encoding, these subfields will be separated by the $\frac{R}{S}$ separator. Each subfield contains five information items representing the attributes of each delta. For native encoding, these information items will be separated by the $\frac{V}{S}$ separator.

- The first information item of a subfield consists of eight characters and contains the X and Y coordinate position (XYM) of the delta(s). The position shall be established either automatically or manually according to the definitions presented in The Science of Fingerprints. The X and Y values shall be coded as a single eight-digit integer number composed of the four-digit X coordinate (column) followed by the four-digit Y coordinate (row) using a format of XXXXYYYY. The X coordinate and Y coordinate are in units of 10 micrometers with the origin at the upper left. For the XML encoding, there will be separate fields for X and Y coordinates. Delta positions shall be in the same coordinate system as the minutiae.
- The next three information items of a subfield shall be of three-digit size each to contain the three directions of ridge flow (DID) outward from the delta in integer degrees.

Formatted: Bulleted + Level: 1 + Aligned at: 0.25" + Indent at: 0.5"

Formatted: Bulleted + Level: 1 + Aligned at: 0.25" + Indent at: 0.5"

IAFIS-DOC-01078-9.23 Draft

- The second information item of a subfield is the direction of the ridge flow upward from the delta.
- <u>o</u> The third information item of a subfield shall be the direction of ridge flow outward from the delta and to the left.
- The fourth information item shall be the direction of the ridge flow outward from the delta to the right. The direction angles are positive counterclockwise from the reference horizontal to the right. Direction angles shall be reported between "001" and "360" degrees only. The value "000" shall be reserved for "direction not provided" while "360" shall be equivalent to zero degrees.
- The fifth subfield of four-digit size represents the radius of position uncertainty (PUM) in
 the manual or automatic placement of the delta in integer units of 10 micrometers.

FCP 9.016 - Fingerprint Characterization Process. < ebts: MinutiaeReadingSystem>

This field of three information items identifies the characterization equipment and the amount of manual intervention employed in the characterization process. For native encoding, the three information items shall be separated by the $\frac{U}{S}$ separator.

- The first information item shall contain the name of the organization (VEN) providing the automatic process software.
- The second information item shall be a vendor-supplied, alphanumeric character pair (VID) representing the model and/or version of the automatic process.
- The third information item (MET) shall be an ordered sequence of three characters selected from the following list indicating the degree of automation in the characterization process.

Description	<u>Code</u>
First (leftmost) character (classification):	
Automatic pattern classification without manual intervention	<u>C</u>
<u>Manually initiated or verified pattern classification</u>	<u>N</u>
Second (middle) character (minutiae generation):	
Minutiae automatically generated, no manual editing or verification	<u>A</u>
Minutiae automatically generated, examiner verified or edited	<u>E</u>
<u>Minutiae manually generated by examiner</u>	<u>M</u>
Third (rightmost) character (ridge count):	
Automatic, synthesized ridge count without manual verification	<u>S</u>
Automatic, actual ridge count without manual verification	<u>T</u>
Automatic ridge count any method, examiner edited or verified	<u>V</u>

Formatted: Bulleted + Level: 2 + Aligned at: 0.75" + Indent at: 1", Tab stops: Not at 2.17"

Formatted: Bulleted + Level: 1 + Aligned at: 0.25" + Indent at: 0.5"

Formatted: Bulleted + Level: 1 + Aligned at: 0.25" + Indent at: 0.5", Tab stops: Not at 0.7"

IAFIS-DOC-01078-9.23 Draft

FGN 9.014 - Finger Number. < ansi-nist: Minutiae Finger Position Code>

This AFIS/FBI two-byte field shall contain a character designating the finger position that produced the information in this Type-9 record. If the exact finger position cannot be determined, "00" shall be entered. Multiple codes are not permitted. Possible finger positions for single latent characterizations are specified in the accompanying Type-2 logical record. If multiple latents from the same person are transmitted, the particular finger position corresponding to the Type-9 record must be identified within the Type-9 record.

Allowable codes are taken from the ANSI/NIST-ITL standards, and are as follows.

Finger Position	Code
Unknown finger	<u>00</u>
Right thumb	<u>01</u>
<u>Right index</u>	<u>02</u>
Right middle	<u>03</u>
<u>Right ring</u>	<u>04</u>
Right little	<u>05</u>
Left thumb	<u>06</u>
Left index	<u>07</u>
Left middle	<u>08</u>
<u>Left ring</u>	<u>09</u>
Left little	<u>10</u>

MAT 9.023 – Minutiae and Ridge Count Data. <ebts: MinutiaDetail>

This AFIS/FBI field shall contain all of the individual minutiae and ridge count data associated with the current fingerprint impression. It shall be composed of as many subfields as there are minutiae stated in the minutiae count in the tagged field 9.015, NMN. Each subfield shall be devoted to a single minutia and shall consist of multiple information items. For native encoding, subfield shall be separated by the $\frac{R}{S}$ separator character and all information items within a subfield shall be separated by the $\frac{R}{S}$ separator character. The minutiae shall be indexed from one to NMN and need not be ordered according to any particular attribute. The first two information items are required, and the others allow AFIS/FBI to achieve best possible candidate list performance. An information item may be omitted, but its separator character must remain, except all ridge count data must be present with special values designating missing or omitted data.

Index number (MDX): The first information item shall be the index number, which shall be initialized to one and incremented by one for each additional minutia in the fingerprint. This index number serves to identify each individual minutia.

IAFIS-DOC-01078-9.23 Draft

X, Y, and theta values (XYT): The X and Y coordinates are values ranging from zero upward, and the theta direction value, between 000 and 360, shall comprise the second required information item. These three values shall be coded and recorded as a single 11-digit integer number corresponding to the connected X, Y, and theta values, in that order. If the minutia is of Type D, the theta value shall be recorded as "000." The origin of the coordinate system shall be the upper left corner of the image with X increasing to the right and Y increasing downward. For XML encoding, this information field is represented in three separate fields for X, Y, and Theta.

The coordinate system units shall be units of 0.01mm (10 micrometers). The direction of an ending shall be into the ending ridge and the direction of a bifurcation shall be into the white space created by the dividing ridge. Angles shall be in integer degrees measured positive counterclockwise from a reference horizontal and to the right. The XY coordinates shall be applied after all rotation and translation of the image has been accomplished.

Quality measure (QMS): If present, the third information item is the minutiae quality measure. The two-digit values shall range from 0 to 63. The value zero shall indicate a manually encoded minutia. The value "1" shall indicate that no method of indicating a confidence level is available. Values between 2 and 63 shall indicate decreasing levels of confidence, with 2 denoting the greatest confidence.

Minutiae type designation (MNT): The fourth information item is the minutiae type designation. This shall be a single character chosen as follows.

Description	<u>Type</u>
Ridge ending	<u>A</u>
Ridge bifurcation	<u>B</u>
Ridge ending or bifurcation, no distinction provided	<u>C</u>
Type other than ending or bifurcation	<u>D</u>

Ridge count data (MRO): The fifth information item is the ridge count data for the nearest neighboring minutia of the indexed minutia. It shall be formatted as a series of eight sub-items, each consisting of a minutiae index number and a ridge count. This information shall be conveyed by combining the identity (MDX) of the neighboring minutia and the ridge count to that of neighboring minutiae into a five digit number. For AFIS/FBI, the minutiae identification index (MDX) shall increase from 1 to 254. The ridge count values (one more than number of intervening ridges) shall range from 0 to 15; with 14 indicating a count greater than 13, and 15 indicating an indeterminate count. Up to eight neighboring minutiae can be recorded, each being the nearest neighbor in an angular sector of 45 degrees (octant) with the zero-th octant centered (+/- 22.5 degrees) and aligned with the direction of the minutiae and increasing in octant index in the counterclockwise direction. If a minutia does not have a neighbor in a particular octant, the value "25515" should be used for the sub-item in native encoding. Fox XML encoding, this information item is represented in separate fields for the index and ridge count.

Octant residuals (RSO): The last information item of eight ASCII characters indicates into which half of the octant each neighboring minutia lies. This subfield is beneficial for performance but

IAFIS-DOC-01078-9.23 Draft

not mandatory. The characters are ordered left to right according to the ascending octant index. The corresponding character shall be 1 if the neighboring minutia lies in the counterclockwise half of the octant. The corresponding character shall be 0 if the neighboring minutia lies in the clockwise half of the octant or if there is no neighboring minutia in the octant.

NMN 9.015 – Number of Minutiae. <ansi-nist:MinutiaeQuantity>

This AFIS/FBI field shall contain the count of the number of minutiae recorded for this fingerprint. For AFIS/FBI, the number should not exceed 254. If the number of minutiae provided in this field exceeds the number of minutiae the system can accommodate, the list will be truncated according to the reported minutiae quality. Minutiae below the proximal crease generally are not included.

ORN 9.020 - Orientation Uncertainty. < ansi-nist: Position Uncertainty Value>

The orientation uncertainty is a substantial contribution for AFIS/FBI latent characterizations and is not used for tenprint searches. This one-to-three-character field contains an estimate of the deviation in degrees of the latent image (after rotation and translation to support editing and characterization) relative to fingertip up. The entry shall be the absolute value of the angular deviation from "tip-up." The uncertainty would be zero if the impression were made with the extended finger aligned with the vertical of the displayed image. It is expected to be a human visual estimate of "the final image is aligned tip up within about X-degrees." If the examiner does not provide an estimate, the default value shall be 180.

ROV 9.018 – Region of Value. < ebts: MinutiaPolygonalVerticesPositions>

This is a field of three to twenty subfields separated by the $\frac{R}{S}$ separator defining the vertices of a polygon that bounds the region of the image from which the characterization products have been extracted. For native encoding, each eight-character subfield consists of the combination of the row and column coordinates (XYM), with the first four digits representing the column and the second four digits representing the row in the XXXXYYYY structure. For the XML encoding, there will be separate fields for X and Y coordinates. The vertices shall be identified in the same coordinate system as the minutiae, cores, and deltas in units of 10 micrometers and padded on the left with zeros as appropriate. The order of the vertices must be in their consecutive order around the perimeter of the polygon, either clockwise or counterclockwise. The polygon side defined by the last subfield and the first subfield shall complete the polygon. The polygon must be a simple, plane figure with no sides crossing and no interior holes. For native encoding, the subfields will be separated by the $\frac{R}{S}$ separator.

3) Extended Feature Set Fields

The following list of fields are those used in the Extended Feature Set.

COM 9.351 - Comment.

This optional text field contains additional information not noted in other fields. This may include unformatted text information such as location, background information, or descriptive information.

IAFIS-DOC-01078-9.23 Draft

Formatted: Font: 14 pt, Font color: Auto

Formatted: Heading 3, Indent: Hanging: 0.7", Outline numbered + Level: 5 + Numbering Style: 1, 2, 3, ... + Start at: 1 + Alignment: Left + Aligned at: 0.4" + Tab after: 0.7" + Indent at: 0.7", Tab stops: 0.25", List tab + Not at 0.7"

Formatted: Font: 14 pt

COR 9.320 - Cores.

A core is located at the focus of the innermost recurving ridge line of a ridge pattern: if the ridge is viewed as a section of a circle, the core is the center of that circle; if the ridge is viewed as an ellipse or parabola, the core is the focal point of that curve. Note that the core is not on the innermost recurving ridgeline itself.

The direction of the core is away from the center of the curve. The core or cores of a fingerprint are defined for all pattern classifications other than plain arches, as shown in the table below. Cores may be marked on tented arches if an innermost recurving ridge is present above the delta, so that each side of the recurving ridge extends to either side of the delta. Plain or central pocket loop whorls will only have one core if the innermost recurving ridge is circular, or two cores if elliptical. A circular whorl only has one core and does not have a defined direction. Accidentals may have any number of cores.

If one or more cores are present and the feature set is from a fingerprint, Field 9.307: EFS pattern classification / PAT should be defined. Note that this does not mean that the classification has to be known definitively, but must at least be known to the extent of excluding plain arches. When no cores are present, this field shall not be used.

For palmprints or other non-fingerprint friction ridge images, any number of core-like patterns may be defined using this field if such structures are present. Each core is defined in a separate subfield.

	Pattern Classification	Cores	Deltas
Arches	- Plain Arch	<u>0</u>	<u>0</u>
Arches	- Tented Arch	<u>0 or 1</u>	<u>0 or 1</u>
<u>Whorls</u>	Plain Whorl	<u>1 or 2</u>	<u>2</u>
	- Central Pocket Loop	<u>1 or 2</u>	<u>2</u>
	- Double Loop	<u>2</u>	<u>2</u>
	- Accidental Whorl	<u>N</u>	<u>N</u>
	Loops	<u>1</u>	<u>1</u>

Number of Cores and Deltas by Pattern Class Table

Each subfield consists of the following information items:

- The first information item ('x' coordinate / CXC) shall be expressed in integer units of 104micrometers (0.01mm).
- The second information item ('y' coordinate / CYC) shall be expressed in integer units of 10 micrometers (0.01mm).
- The third information item (direction / CDI) is optional. This shall be set to the average tangent direction of the two closest ridges as measured 1.63mm (0.064 inches) from the focal point. This is approximately the same as the direction of the directrix of the best

IAFIS-DOC-01078-9.23 Draft

Formatted: Font: Not Bold, No underline

Formatted: Centered

I,	Formatted:	Font:	Bold,	Font	color:	Auto	

Formatted Table

Formatted: Font: Bold

Formatted: Font: Bold, Font color: Auto

Formatted: Font: Bold, Font color: Auto

- Formatted: Font: Bold
- Formatted: Font: Bold

Formatted: List Paragraph, Bulleted + Level: 1 + Aligned at: 0.25" + Indent at: 0.5" Widow/Orphan control, Tab stops: Not at 8.5"

Formatted: Centered, Indent: Left: 0", First line: 0", Widow/Orphan control, Tab stops: Not at 8.5"

Formatted: Centered

Formatted: List Paragraph, Bulleted + Level: 1 + Aligned at: 0.25" + Indent at: 0.5" Widow/Orphan control, Tab stops: Not at 8.5"

Formatted: Centered, Indent: Left: 0", First line: 0", Widow/Orphan control, Tab stops: Not at 8.5"

Formatted: List Paragraph, Bulleted + Level: 1 + Aligned at: 0.25" + Indent at: 0.5" Widow/Orphan control, Tab stops: Not at 8.5"

Formatted: Centered, Indent: Left: 0", First line: 0", Widow/Orphan control, Tab stops: Not at 8.5"

Formatted: List Paragraph, Bulleted + Level: 1 + Aligned at: 0.25" + Indent at: 0.5" Widow/Orphan control, Tab stops: Not at 8.5"

Formatted: Centered, Indent: Left: 0", First line: 0", Widow/Orphan control, Tab stops: Not at 8.5"

Formatted: Centered

Formatted: List Paragraph, Bulleted + Level: 1 + Aligned at: 0.25" + Indent at: 0.5" Widow/Orphan control. Tab stops: Not at 8.5"

Formatted: Centered, Indent: Left: 0", First line: 0", Widow/Orphan control, Tab stops: Not at 8.5"

Formatted: List Paragraph, Bulleted + Level: 1 + Aligned at: 0.25" + Indent at: 0.5" Widow/Orphan control, Tab stops: Not at 8.5"

Formatted: Centered, Indent: Left: 0", First line: 0", Widow/Orphan control, Tab stops: Not at 8.5"

Formatted: Centered

Formatted: Centered, Indent: Left: 0", First line: 0", Widow/Orphan control, Tab stops: Not at 8.5" Formatted

[490]

fitting parabola. The direction shall be omitted (left empty) for circular whorls, or if the direction is unknown.

- The fourth information item (radius of position uncertainty / RPU) defines the radius of a circle centered at the location (X,Y) of the core; the circle is sized to include the area of other possible locations of the core, if the precise location cannot be determined (such as due to poor clarity). If the location is known precisely, the radius of position uncertainty may be omitted or set to 0. The radius of uncertainty is measured in integer units of 10 micrometers (0.01mm), and may overlap the edge of the image.
- The fifth information item (direction uncertainty / DUY) is optional. It contains the uncertainty of the direction of the core, in non-negative integer degrees. Valid values range from "0" to "180": a value of "0" (default) indicates a certain direction, while a value of "180" indicates an unknown orientation.

CPF 9.361 – Corresponding Points or Features.

This optional field is used to label points or features for comparison of the current feature set with other Type-9 feature sets in a transaction, which shows the interrelationships of the CPF labels for three different Type-9 records in a single transaction. This field is to be used only when two or more images contained in a single transaction are compared, either as candidates for individualization (potential mates), or for annotating reasons for exclusion.

For each of the images being compared, specific points or features are marked in each of the Type-9 records, with correspondence indicated by the use of the same label, each in a separate data entry (repeating subfield). Labels within a single Type-9 record shall be unique. For example, if a transaction contains one latent and multiple candidate exemplars, a feature labeled "A" in the latent's Type-9 feature set corresponds with the feature labeled "A" (if present) in all of the exemplar Type-9 feature sets.

Corresponding Points or Features may refer to arbitrary points, or may refer to predefined features (as noted in the table below). The features include point features (such as minutiae, dots, or pores), but also may refer to areas (such as distinctive characteristics), lines (incipient ridges or creases), or paths (ridge path segments). Arbitrary points may be used to indicate characteristics that were not noted during analysis, or to indicate points in an exemplar that was not previously marked up.

Each feature corresponds to a separate subfield, of up to seven information items.

- The first information item (label / COL) is a mandatory 1-3 character alphanumeric label is used to indicate correspondence between CPFs in different Type-9 records. The label names may be selected and assigned at the discretion of the system or the examiner. Labels within a single Type-9 record shall be unique. Note that the use of a given label in one type-9 record means that that point or feature corresponds with any or all other features with the same label in other Type-9 records in the transaction.
- The second information item (type of correspondence / TOC) is a mandatory 1- or 2character information item (code) used to indicate the type of correspondence or noncorrespondence, set to the appropriate "Code" value from the table below.
- The third information item (corresponding field number / CFN) is conditional, used only if TOC = F or DF. The Field Number information item indicates the type of field being

IAFIS-DOC-01078-9.23 Draft

Sep. 12July 8May 1327, 2011

Formatted: Font: Not Bold, No underline

Formatted: Space After: 0 pt, Line spacing: At least 0.05 pt, Bulleted + Level: 1 + Aligned at: 0.25" + Indent at: 0.5"

compared, and shall correspond to the "Field number" column of the table below. This is the Type-9 field number of the compared field.

- The fourth information item (corresponding field occurrence / FOC) is conditional, used only if TOC = F or DF. This information item indicates which repeating subfield of the specified field the label is applied to. Note that this is a 1-based index, not a 0-based index. Occurrences are numbered starting with 1.
- The fifth information item (corresponding 'x' coordinate / CXC) is conditional, used only if TOC = P or DP. It is expressed in units of 10 micrometers (0.01mm).
- The sixth information item (corresponding 'y' coordinate / CYC) is conditional, used only if TOC = P or DP. It is expressed in units of 10 micrometers (0.01mm).
- The seventh information item (comment / COC) is optional and may contain a text comment or description related to the CPF.

EFS Codes for Field Numbers Used for Corresponding Features Table

<u>Field</u> number	Туре	<u>Field</u> - <u>number</u> -	<u>Туре</u>
320	Cores	341	Incipient Ridges
321	Deltas	<u>342</u>	Creases and Linear Discontinuities
<u>324</u>	Distinctive Characteristics	<u>343</u>	Ridge Edge Features
<u>331</u>	Minutiae	345	Pores
<u>340</u>	Dots	<u>373</u>	Ridge Path Segments

EFS Codes for Types of Corresponding Points and Features Table

Category_	<u>Type</u>	Code	<u>Description</u>
Definite	Feature	<u>F</u>	The labeled feature definitely corresponds to the specific <u>feature defined by the Field Number and Field Occurrence</u> information items. (X and Y information items are unused)
<u>correspondence</u>	Point	<u>P</u>	The labeled feature definitely corresponds to the location with The coordinates defined in the X,Y information
<u>Possible or</u> debatable	<u>Debatable</u> <u>Feature</u>	DF	The labeled feature may debatably correspond to the feature defined by the Field Number and Field Occurrence
correspondence	<u>Debatable</u> <u>Point</u>	<u>DP</u>	The labeled feature may debatably correspond to the location with the coordinates defined in the X.Y
Definite lack of correspondence	<u>Does not</u>	<u>X</u>	The labeled feature definitely does not exist in the impression, and the consistency of presentation of the potentially corresponding region is sufficient to

IAFIS-DOC-01078-9.23 Draft

J-12

Formatted	[491]
Formatted	[492]
Formatted	[493]
Formatted Table	[494]
Formatted	[496]
Formatted	[495]
Formatted	
Formatted	[[497]
I}	[499]
Formatted	[[498]]
Formatted	[[500]
Formatted	[[501]]
Formatted	[502]
Formatted	[503]
Formatted	[504]
Formatted	[505]
Formatted	[506]
Formatted	[[508]]
Formatted	[[507]]
Formatted	[509]
Formatted	[510]
Formatted	
Formatted	[[511]
Formatted	[[512]
	[513]
Formatted	[514]
Formatted	[[515]]
Formatted	[516]
Formatted	[517]
Formatted	[518]
Formatted	[519]
Formatted	[520]
Formatted	[521]
Formatted	[522]
Formatted	[523]
Formatted	[524]
Formatted	[[525]]
Formatted	[526]
Formatted	[527]
Formatted	[528]
Formatted	[529]
Formatted	
Formatted	[530]
Formatted	[[531]
Formatted	[532]
	[533]
	[[534]]
Formatted	[535]
Formatted	[536]
Formatted	[537]
Formatted Table	[538]
Formatted	[[539]
Formatted	[540]
Formatted	[541]
Formatted	[542]
Formatted	[545]
Formatted	[546]
Formatted	[[547]]
Formatted	[548]
Formatted	[543]
Formatted	
	[544]

Category_	<u>Type</u>	Code	<u>Description</u>
Inconclusive	<u>Out of</u> region	<u>R</u>	The labeled feature is not visible in the impression because it lies outside of the area of correspondence for this image: the feature may or may not be present, but <u>the impression does not include the relevant area</u> (X, Y, Field Number, and Field Occurrence information items are unused)
	<u>Unclear</u> area	<u>U</u>	The labeled feature is not visible in the impression because the potentially corresponding region is not sufficiently clear: the feature may or may not be present, but <u>local-quality issues prevent a definite</u>

DEL 9.321 – Deltas.

For fingerprints, one or more deltas are defined for all pattern classifications other than plain arches, as shown in the table below. For palmprints or other non-fingerprint friction ridge images, any number of delta-like patterns may be defined using this field if such structures are present. Each delta is defined in a separate subfield.

When no deltas are present, this field shall not be used.

Each subfield consists of the following information items:

- The first information item ('x' coordinate / DXC) is expressed in units of 10 micrometers +--(0.01mm) and is mandatory.
- The second information item ('y' coordinate / DYC) is expressed in units of 10 micrometers (0.01mm) and is mandatory.
- The third information item (direction up / DUP) is optional and is expressed in degrees counterclockwise from the right.
- The fourth information item (direction left / DLF) is optional and is expressed in degrees counterclockwise from the right.
- The fifth information item (direction right / DRT) is optional and is expressed in degrees counterclockwise from the right.
- The sixth information item (type / DTP) is optional and contains the type of delta, as defined in the table below.
- The seventh information item (radius of position uncertainty / RPU) is optional. It defines the radius of a circle centered at the location (X,Y) of the delta; the circle is sized to include the area of other possible locations of the delta, if the precise location cannot be determined (such as due to poor clarity). If the location is known precisely, the radius of position uncertainty may be omitted or set to 0. The radius of uncertainty is measured in integer units of 10 micrometers (0.01mm), and may overlap the edge of the image.
- The eighth information item (direction uncertainty up / DUU) is optional. It contains the uncertainty of the delta angle up. Valid values range from "0" to "180": a value of "0" (default) indicates a certain direction, while a value of "180" indicates an unknown orientation.

IAFIS-DOC-01078-9.23 Draft

J-13

Formatted: Font: Bold
Formatted Table
Formatted: Font: Bold
Formatted: Font: Bold
Formatted: Font: Bold
Formatted: Centered, Indent: Left: 0", First line: 0", Widow/Orphan control, Tab stops: Not at 8.5"
Formatted: Font: 10 pt
Formatted: Font: 10 pt
Formatted: Font: 10 pt
Formatted: Centered
Formatted: Font: 10 pt
Formatted: Centered, Indent: Left: 0", First line: 0", Widow/Orphan control, Tab stops: Not at 8.5"
Formatted: Font: 10 pt
Formatted: Font: 10 pt
Formatted: Font: 10 pt

Formatted: Font: Not Bold, No underline

Formatted: Centered

Formatted: Space After: 0 pt, Line spacing: At least 0.05 pt, Bulleted + Level: 1 + Aligned at: 0.25" + Indent at: 0.5'

- The ninth information item (direction uncertainty left / DUL) is optional. It contains the uncertainty of the delta angle up. Valid values range from "0" to "180": a value of "0" (default) indicates a certain direction, while a value of "180" indicates an unknown orientation.
- The tenth information item (direction uncertainty right / DUR) is optional. It contains the uncertainty of the delta angle up. Valid values range from "0" to "180": a value of "0" (default) indicates a certain direction, while a value of "180" indicates an unknown orientation.

	EFS Delta Code Table			•	Formatted: Centered
Applies to	Code	Name	<u>Description</u>	•	Formatted: Font: Bold
			The delta to the left of the image for	- 22	Formatted: Font: Bold
	Ŧ	Left fingerprint	whorls or right loops. For accidentals		Formatted: Font: Bold
<u>Fingerprint</u>	<u>L</u>	delta	with more than two deltas, this		Formatted Table
			indicates the leftmost delta.	ANN A	Formatted: Font: Bold
			The delta to the right of the image for		Formatted: Centered
Fingerprint	<u>R</u>	<u>Right fingerprint</u> <u>delta</u>	whorls or left loops. For accidentals with more than two deltas, this indicates the rightmost delta.		Formatted: Centered, Indent: Left: 0", First line: 0", Widow/Orphan control, Tab stops: Not at 8.5"
					Formatted: Centered
	<u>100</u> 102		The deltas at the base of the fingers in the interdigital areas. The finger		Formatted: Centered, Indent: Left: 0", First line: 0", Widow/Orphan control, Tab stops: Not at 8.5"
<u>Palm</u>	<u>110</u>	<u>Interdigital delta</u> <u>(with finger</u> <u>number)</u>	number shall be noted if known $(1 - 10)$ or 16, or 17, selected from Friction Ridge Position Code Table), else set to	•	Formatted: Centered, Indent: Left: 0", First line: 0", Widow/Orphan control, Tab stops: Not at 8.5"
	<u>116</u>		0. Note that thumbs do not have	<u>`</u>	Formatted: Centered
	<u>117</u>		interdigital deltas.		
Palm	<u>C</u>	Carpal delta	The delta at the base of the palm where the thenar and hypothenar meet.	•	Formatted: Centered
Fingerprint, Palm, or Foot	<u><empty></empty></u>	Other delta	Any other delta or delta-like structure in a friction ridge impression.		line: 0", Widow/Orphan control, Tab stops: Not at 8.5"

EOF 9.354 – Evidence of Fraud.

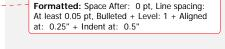
This text field indicates that there is basis for determination that the image may be fraudulent. This field consists of two information items:

- The first information item (type of fraud / FRA) indicates the potential type of fraud attempted as determined from the impression, using the values in the "Code" column from the table below.
- The second information item (comment / CFD) is optional. It contains text that provides clarifying information regarding the assessment of potential evidence of fraud.

EFS Codes for Fraud Type Assessments Table

IAFIS-DOC-01078-9.23 Draft

J-14





NT.	0.1	TT		
<u>Name</u>	<u>Code</u>	Usage •		Formatted: Centered
	<u>EVA</u>	Evasion includes actions that prevent/lessen the		Formatted: Font: Bold
Evidence of evasion		likelihood of matching such as by degrading or		Formatted Table
		obscuring physical characteristics or mutilating		Formatted: Font: Bold
		fingers.		Formatted: Font: Bold
Evidence of spoofing	<u>SPO</u>	Spoofing includes purposefully attempting to be identified as a different person in a biometric system; techniques include modifying	• (Formatted: Centered, line: 0", Widow/Orphar at 8.5"
		biological characteristics and using fabricated characteristics.		Formatted: Centered, line: 0", Widow/Orphar at 8.5"
Evidence of forged	<u>FOR</u>	Forged evidence is forensic evidence that was fraudulently placed on the surface from which it		
evidence		was collected, using another mechanism or device than the natural contact with friction	•	Formatted: Centered, line: 0", Widow/Orphar at 8.5"
		ridge skin. Fabricated evidence is forensic evidence that		
Evidence of fabricated evidence	<u>FAB</u>	never existed on the surface from which it was supposedly collected.		Formatted: Centered, line: 0", Widow/Orphar at 8.5"

FPP 9.302 - Finger-Palm-Plantar Position.

This mandatory field shall contain one or more of the possible physical positions that correspond to the region of interest. For example, a region of interest that includes a finger's medial and proximal segment can note those as multiple data entries, with polygons to indicate the locations.

This field may contain multiple subfields to designate different friction ridge generalized positions and/or finger segments; polygons are required in this case to delineate the locations of the positions. Polygons may overlap if appropriate. A subfield contains the following four information items:

- The first information item (friction ridge generalized position / FGP) contains the code number corresponding to the known or most probable position shall be taken and entered as a one- or two-character value. The codes are listed in Table P-2.
- The second information item (finger segment / FSM) is optional and only applies to fingerprints in which all or part of the medial or proximal segments (lower joints) are present in the image, in which case the 3-character code from Table P-1 is used to indicate the finger segment position (DST, PRX, or MED) UNK for "Unknown" may also be specified. See Figure 1 for the segment positions. This information item defaults to DST if the friction ridge generalized position / FGP indicates a fingerprint and the Finger Segment is not specified; in which case, the impression shall be regarded as including solely the distal segment with no substantive portions of the medial or proximal segments. This information item shall be omitted if the friction ridge generalized position / FGP indicates a palm or plantar.
- The third information item (off-center fingerprint / OCF) is optional and only applies to fingerprints in which the impression does not contain the central area of the fingerprint (i.e. the core or a center point of reference), in which case the 1- character code from

IAFIS-DOC-01078-9.23 Draft

<u>Sep. 12July 8May 1327</u>, 2011

Formatted: Font: Bold				
Formatted Table				
Formatted: Font: Bold				
Formatted: Font: Bold				
Formatted: Centered, Indent: Left: 0", First line: 0", Widow/Orphan control, Tab stops: Not at 8.5"				
Formatted: Centered, Indent: Left: 0", First line: 0", Widow/Orphan control, Tab stops: Not at 8.5"				
Formatted: Centered, Indent: Left: 0", First line: 0", Widow/Orphan control, Tab stops: Not at 8.5"				
Formatted: Centered, Indent: Left: 0", First line: 0", Widow/Orphan control, Tab stops: Not at 8.5"				
Formatted: Space After: 0 pt, Line spacing: At least 0.05 pt				
Formatted: Font: Not Bold, No underline				
Formatted: Keep with next				
Formatted: Font: Not Bold, Font color: Auto				
Formatted: Font: Not Bold, Font color: Auto				
Formatted: Font: Not Bold, Font color: Auto				
Formatted: Font: Not Bold, Font color: Auto				

Formatted: Space After: 0 pt, Line spacing: At least 0.05 pt, Bulleted + Level: 1 + Aligned at: 0.25" + Indent at: 0.5" table below is used to indicate the off-center position of the fingerprint image. This information item shall be omitted if the friction ridge generalized position / FGP indicates a palm or plantar.

The fourth information item (segment polygon / SGP) is optional. It is a closed path polygon that delineates the area that corresponds to the specified position / segment.

Off=Center Fingerprint Positions Table

Name	Code	Description	•	Formatted: Centered
Tip	Т	The plain or rolled tip of the image		Formatted Table
Right Side	<u><u> </u></u>	The right side of the finger or thumb	•	Formatted: Centered, Indent: Left: 0", line: 0", Widow/Orphan control, Tab stop at 8.5"
Left Side	L	The left side of the finger or thumb	•	Formatted: Centered, Indent: Left: 0",

FOM 9.316 – Friction Ridge Quality Metric

This optional field specifies one or more different metrics of friction ridge quality for the friction ridge impression corresponding to this record, as delimited by the region of interest. The meaning attributed to this metric must be defined and interpreted by the producer of the scoring algorithm or by the person or system used to assign the metric to the fingerprint image. The metric may be a predictor of the matcher accuracy performance or a different metric to indicate a value associated with the quality of the fingerprint image for a particular function.

This field may contain up to nine subfields, each consisting of three information items separated by the US separator character.

- The first information item (QVU) shall be a quantitative expression of the predicted matching performance of the biometric sample. This item contains the ASCII representation of the integer image quality score between 0 and 100 assigned to the image data by a quality algorithm. Higher values indicate better quality. An entry of "255" shall indicate a failed attempt to calculate a quality score. An entry of "254" shall indicate that no attempt to calculate a quality score was made. The use of additional values to convey other information should be harmonized with ISO/IEC 19794 standards.
- The second information item (QAV) shall specify the integer value that is the ID of the vendor of the quality algorithm used to calculate the quality score. The IBIA shall maintain the Vendor Registry, which will map the value in this field to a registered organization.
- The third information item (QAP) shall specify a numeric product code assigned by the vendor of the quality algorithm, which may be registered with the IBIA, but registration is not required. It indicates which of the vendor's algorithms was used in the calculation of the quality score. This field contains the ASCII representation of the integer product code and should be within the range 1 to 65,535.

FSP 9.303 - Feature Set Profile.

IAFIS-DOC-01078-9.23 Draft

Formatted: Centered

", First ops: Not

", First line: 0", Widow/Orphan control, Tab stops: Not at 8.5'

Formatted: Centered, Indent: Left: 0", First line: 0", Widow/Orphan control, Tab stops: Not at 8.5"

Formatted: Font: Not Bold, No underline

Formatted: Font: Font color: Auto Formatted: Line spacing: At least 0.05 pt, Bulleted + Level: 1 + Aligned at: 0.25" Indent at: 0.5", Adjust space between Latin and Asian text, Adjust space between Asian text and numbers, Tab stops: -0.75", Left + -0.5", Left + 0", Left + 0.5", Left + 1", Left + 1.5", Left + 2", Left + 2.5", Left + 3", Left + 3.5", Left + 4", Left + 4.5", Left + 5", Left + 5.5", Left + 6", Left + 6.5", Left + 7", Left + 7.5", Left + 8". Left Formatted: Font:

Formatted: Font: Font color: Auto

Formatted: Font:

Formatted: Font: Font color: Auto

Formatted: Space After: 0 pt, Bulleted + Level: 1 + Aligned at: 0.25" + Indent at: 0.5"

Formatted: Font:

Formatted: Space After: 0 pt, Line spacing: single. Don't adjust space between Latin and Asian text, Don't adjust space between Asian text and numbers, Tab stops: Not at -0.75" + + 6.5" + 7" + 7.5" + 8"

Formatted: Font: Not Bold, No underline

This optional numeric field is used to indicate an EFS Profile, which defines the specific set of EFS fields incorporated in a specific ANSI/NIST-ITL transaction. Profiles can be incorporated by reference into the definition of transactions: this decoupling of feature sets from transactions enables different transactions to share a common feature set, aiding in interoperability. If a given ANSI/NIST-ITL transaction is conformant with two or more profiles, the code for each profile is entered in a separate subfield. The valid values for this field are available in the *EFS Profile Specification*, which can be downloaded from http://www.nist.gov/itl/iad/ig/ansi_standard.cfm.

MFD 9.350 – Method of Feature Detection.

This optional field states the method(s) by which the Extended Friction Ridge features were detected and/or edited. Each time that fields are created or modified, the date and name of the automated algorithm or human examiner is noted in a new data entry (repeating subfield). This field consists of nine information items, of which the first two are mandatory.

- The first information item (field / FIE) indicates which fields correspond to the method noted: it shall contain a single field (e.g. "9.331"), a comma-separated list of fields without spaces (e.g. "9.340,9.341,9.343"), or "ALL".
- The second information item (method / FME) shall state the method by which the fingerprint features were detected and encoded, using the values from the "Code" column of the table below.
- The third information item (algorithm vendor / FAV) should identify the vendor of the encoding algorithm if the method is not "MAN".
- The fourth information item (algorithm / FAL) should identify the algorithm by name and version for methods other than "MAN".
- The fifth information item (examiner surname / ESN) should contain the surname (last name) of the fingerprint examiner, for methods other than "AUTO".
- The sixth information item (examiner given name / EGN) should contain the first name (given name, or first and middle names) of the fingerprint examiner for methods other than "AUTO."
- <u>The seventh information item (examiner affiliation / EAF) should contain the employer</u> or organizational affiliation of the examiner, for methods other than "AUTO".
- The eighth information item (date and time / EMT) should contain the date and time that the determination was made, using Greenwich Mean Time (GMT).
- The ninth information item (notes / NTS) is an optional item that may contain text with additional information regarding the detection or modification of features

EFS Codes for Methods of Feature Detection Table

Code	Usage
<u>AUTO</u>	The fingerprint features were detected and encoded by an automated process without any possibility of human editing. The algorithm shall be noted in the appropriate information item.
<u>REV</u>	The fingerprint features were detected and encoded by an automated process, and manually reviewed without the need

IAFIS-DOC-01078-9.2<u>3 Draft</u>

Formatted: Font: Italic, Font color: Auto

Formatted: Font: Not Bold, No underline

Formatted: Don't keep with next, Don't keep lines together

Formatted: Space After: 0 pt, Bulleted + Level: 1 + Aligned at: 0.25" + Indent at: 0.5"

Formatted: Space After: 0 pt, Bulleted + Level: 1 + Aligned at: 0.25" + Indent at: 0.5", Don't keep with next, Don't keep lines together

	Formatted: Space After: 0 pt, Bulleted + Level: 1 + Aligned at: 0.25" + Indent at: 0.5", Don't keep with next, Don't keep lines together		
	Formatted: Space After: 0 pt, Don't keep with next, Don't keep lines together		
	Formatted: Centered, Space After: 0 pt, Don't keep with next, Don't keep lines together		
	Formatted: Centered		
	Formatted Table		
Ň	Formatted: Font: Bold		
	Formatted: Font: Bold		
ì	Formatted: Centered		
	Formatted: Centered		

Code	Usage			
	for manual editing. The algorithm and examiner's name			
	shall be noted in the appropriate information items.			
	The fingerprint features were detected and encoded by an			
EDIT	automated process, but manually edited. The algorithm and			
	examiner's name shall be noted in the appropriate			
	information items.			
	The fingerprint features were manually detected and			
MAN	encoded. The examiner's name shall be noted in the			
	appropriate information item.			

MIN 9.331 – Minutiae.

The type of minutiae shall be marked if clearly identifiable as a ridge ending or bifurcation; otherwise, it shall be marked as unknown type. The location for a bifurcation shall be at the "Y" of the ridge, with the direction running down the valley. The location for a ridge ending or unknown type shall be at the "Y" of the valley, with the direction running up the ridge. If the precise location for a ridge ending cannot be ascertained, a radius of uncertainty shall be marked to include the area of possible locations. If the type is unknown, the radius of uncertainty shall be indicated.

When no minutiae are present, this field shall not be used.

This field consists of multiple subfields, each consisting of six information items:

- The first information item ('x' coordinate / MXC) is expressed in units of 10 micrometers
 (0.01mm).
- The second information item ('y' coordinate / MYC) is expressed in units of 10 micrometers (0.01mm).
- The third information item (theta / MTD) is expressed in degrees.
- The fourth information item (type / MTY) is selected from the "Code" column of the table below.
- The fifth information item (radius of position uncertainty / MRU) defines the radius of a circle centered at the location (X,Y) of the minutia.
- The sixth information item (direction uncertainty / MDU) contains an integer from "0" (default) to "180" indicating the precision in the direction (theta) of the minutia, measured in degrees. The resulting direction is Theta±Uncertainty°.

EFS Codes for Minutia Types Table

Code	Description		
<u>E</u>	Ridge ending		
B	Ridge bifurcation		
<u>X</u>	Ridge ending or bifurcation, no distinction provided		

IAFIS-DOC-01078-9.23 Draft

- {	Formatted: Font: Bold
1	Formatted: Centered
Ì	Formatted: Font: Bold
Ì	Formatted Table

--- Formatted: Centered

Formatted: Centered

- Formatted: Space After: 0 pt, Don't keep with next, Don't keep lines together
 - Formatted: Font: Not Bold, No underline Formatted: Don't keep with next, Don't keep lines together
 - Formatted: Don't keep with next

Formatted: Space After: 0 pt, Bulleted + Level: 1 + Aligned at: 0.25" + Indent at: 0.5", Don't keep with next

1	Formatted: Space After: 0 pt, Bulleted + Level: 1 + Aligned at: 0.25" + Indent at: 0.5", Don't keep with next, Don't keep lines together
1	Formatted: Space After: 0 pt, Don't keep with next, Don't keep lines together
/	Formatted: Centered, Space After: 0 pt, Don't keep with next, Don't keep lines together
,1	Formatted Table
/1	Formatted: Font: Bold
-1	Formatted: Font: Bold
{	Formatted: Centered
{	Formatted: Centered
{	Formatted: Centered
-1	Formatted: Centered
- 1	Formatted: Space After: 0 pt, Don't keep with next, Don't keep lines together
1	Formatted: Font: Not Bold, No underline

ORR 9.363 - Overall Relative Rotation.

This optional field is to be used only when two or more images contained in a single ANSI/NIST-ITL transaction are compared. This field indicates the relative overall rotation necessary for the prints to be compared. For the implementation of this field in the CJIS EBTS, the maximum occurrences of this field will be 1. This field will contain two information items:

- The first information item (Rotation IDC Reference / RIR) indicates the IDC for the target image / Type-9 record for a given RRC.
- The second information item (Relative Overall Rotation / ROR) defines the integer number of degrees the target image/features referenced by RIR must be rotated to correspond to the current print. Positive numbers indicate degrees counterclockwise; negative numbers indicate degrees clockwise. Valid values are in the range (-179 to 180).

TBD....

ORT 9.301 - Orientation.

This optional field allows the orientation (deviation from upright) and its uncertainty to be specified. If this field is omitted, the direction shall default to 0 (upright) and uncertainty shall default to 15, indicating that the image is rotated $0\pm15^\circ$. If orientation cannot be determined, the uncertainty value shall be set to 180. This field contains the following two information items:

- The first information item (direction / EOD) contains the deviation of the region of interest from upright (fingertip up) in integer degrees. Positive angles are counterclockwise, negative angles are clockwise. A value of "0" indicates an upright direction. Valid values range from "-179" through "180".
- The second information item (uncertainty / EUC) contains the uncertainty of the orientation direction, in non-negative integer degrees; the resulting orientation is Direction± Uncertainty°. Valid values range from "0" to "180".

PAT 9.307 – Pattern Classification.

This optional field contains fingerprint classification information for the image. This field shall only be used for fingerprints, and shall be omitted for other friction ridge impressions. The field consists of three information items grouped together in a subfield. There may be up to seven subfields, indicating all possible pattern classifications.

- The first information item (general class / GCF) is the general set of pattern
 classifications (arch, whorl, left & right loop) used by most current automated systems.
 This is a two character value selected from the table below.
- The second information item (subclass / SUB) is the detailed sub-classification of arches and whorls that may optionally be provided by a human examiner or automated system. This information item shall only be included for arches or whorls, and only if the subclassification can be determined precisely. This is a two character value selected from the table below.
- The third information item (whorl delta relationship / WDR) may optionally be used by a human examiner or automated system to provide the relationship between the deltas in a whorl. This information item shall only be included for whorls if the subclass is known,

- - - Formatted: Don't keep lines together

Formatted: Don't keep lines together Formatted: Font: Not Bold, No underline

	Formatted: Font: Not Bold, Font color: Auto
	Formatted: Keep with next
	Formatted: Font: Not Bold, Font color: Auto
	Formatted: Font: Not Bold, Font color: Auto
	Formatted: Font: Not Bold, Font color: Auto
	Formatted: Font: Not Bold, Font color: Auto
١	Formatted: Font: Not Bold
١	Formatted: Font: Not Bold, Font color: Auto
١	Formatted: Space After: 0 pt, Bulleted + Level: 1 + Aligned at: 0.25" + Indent at: 0.5"
۱	Formatted: Font: Not Bold, Font color: Auto
١	Formatted: Font: Not Bold, Font color: Auto
١	Formatted: Font: Not Bold, Font color: Auto
1	Formatted: Font: Not Bold
Ì	Formatted: Font: Not Bold, Font color: Auto
	Formatted: Space After: 0 pt, Bulleted + Level: 1 + Aligned at: 0.25" + Indent at: 0.5", Don't keep with next, Don't keep lines together
Ì	Formatted: Font: Not Bold, Font color: Auto
Ì	Formatted: Font: Not Bold, No underline
	Formatted: Don't keep with next, Don't keep lines together
l	Formatted: No underline, Font color: Auto
l	Formatted: No underline, Font color: Auto
1	Formatted: No underline
	Formatted: Space After: 0 pt, Bulleted + Level: 1 + Aligned at: 0.25" + Indent at: 0.5"
	Formatted: Space After: 0 pt, Bulleted + Level: 1 + Aligned at: 0.25" + Indent at: 0.5",

Formatted: Space After: 0 pt, Bulleted + Level: 1 + Aligned at: 0.25" + Indent at: 0.5", Don't keep with next, Don't keep lines together

IAFIS-DOC-01078-9.23 Draft

J-19

and only if the whorl delta relationship can be determined precisely. This information item shall be set to: I (Inner), O (Outer), or M (Meeting). Pattern Classification Code Table

1]
	Pattern Classification	<u>General</u>	Subclass	Whorl – Delta
	<u>r uttern entesinteutten</u>	<u>Class</u>	Dubblabb	<u>Relationship</u>
	Arch, type not designated			•
Arches	 Plain Arch 	<u>AU</u>	PA	
	- Tented Arch		TA	•
	Whorl, type not designated			•
	<u>- Plain Whorl</u>		PW.	<u>I, O, or M</u>
Whorls	 Central Pocket Loop 	WU	CP	<u>I, O, or M</u>
	 Double Loop 		DL,	<u>I, O, or M</u>
	 Accidental Whorl 		AW	<u>I, O, or M</u>
Loops	Right Slant Loop	RS		
<u>roopa</u>	-Left Slant Loop	<u>LS</u>		
Unable to Print	Amputation.	XX		
	-Temporarily unable to print (e.g., -bandaged) -	<u>UP</u>		
	Unable to Classify	UC		
Unable to classify	- Complete Scar	<u>SR</u>		· · · · · · · · · · · · · · · · · · ·
	 Dissociated Ridges/Dysplasia 	DR		•

ROI 9.300 - Region of Interest.

This field is defined as a rectangle and/or a polygon that bounds the area of the original image containing a single friction ridge impression, and separates it from the background and any other friction ridge data present in the image. All other Extended Friction Ridge Features are in relation to the Region of Interest, not to the original image: all coordinates are relative to the top left corner of the ROI, and may not equal or exceed the width and height of the ROI. The ROI may be identical to the dimensions of the image.

When the ROI is a polygon, the ROI rectangle is simply a bounding box around that polygon: the ROI offset is defined as the minimum of the X and Y coordinates of all ROI vertices, and the ROI width and height are defined as the range (maximum – minimum) of the X and Y coordinates of all ROI vertices. It is permissible for the ROI rectangle to be expanded slightly around the ROI polygon so that its dimensions or offset are evenly divisible by 4 or 8, as long as this does not exceed the bounds of the image itself.

This mandatory field defines a rectangle (and an optional polygon) that bounds the region of the image that contains the fingerprint of interest and separates it from the background and any other fingerprints present in the image. This field contains five information items. Width and height are mandatory. The other items are optional.

- The first information item (width / EWI) is the integer width of the region of interest in units of 10 micrometers (0.01mm)
- The second information item (height / EHI) is the height of the region of interest in units of 10 micrometers (0.01mm).
- The third information item (horizontal offset / EHO) is the horizontal distance in units of 10 micrometers from the left edge of the original image to the left edge of the region of interest. This information item defaults to a value of zero if absent.

IAFIS-DOC-01078-9.23 Draft

J-20

{}	Formatted	[568]
- 4	Formatted	[569]
14	Formatted Table	[[570]
14	Formatted	([573]
<i>" </i>	Formatted	
	Formatted	[[576]
12	Formatted	[[572]
Ľ.		[[575]
	Formatted	[574]
11.1	Formatted	[[577]]
1,1	Formatted	[579]
-1	Formatted	[581]
1	Formatted	[571]
`_1	Formatted	[578]
\mathbb{N}^{1}	Formatted	[580]
111	Formatted	[582]
	Formatted	[584]
111	Formatted	[583]
	Formatted	[585]
0111 J	Formatted	[586]
	Formatted	[589]
	Formatted	
	Formatted	[592]
	·	[[593]
Main	Formatted	[594]
Manut	Formatted	[595]
1 million	Formatted	[596]
al all	Formatted	[597]
1 ant	Formatted	[[587]
	Formatted	[588]
de ann	Formatted	[599]
	Formatted	[600]
Patt	Formatted	[601]
1 anti	Formatted	[602]
Part	Formatted	[590]
Part I	Formatted	[591]
C	Formatted	[598]
Part	Formatted	[[603]
	Formatted	[604]
	Formatted	
1 and	Formatted	[[605]
1 and	Formatted	[[606]
1 al	Formatted	[[607]
1	·	[[608]
10	Formatted	[609]
10	Formatted	[610]
110	Formatted	[611]
12	Formatted	[612]
118	Formatted	[615]
10	Formatted	[616]
10	Formatted	[617]
H	Formatted	[613]
W/	Formatted	[614]
1/	Formatted	([619]
11	Formatted	[620]
11	Formatted	
11	Formatted	[[621]
1	Formatted	[[624]
1	·	[[625]
1	Formatted	[[626]
	Formatted	[[622]
1	Formatted	[623]
1111	Formation	

- The fourth information item (vertical offset / EVO) is the vertical distance in units of 10 micrometers from the top edge of the original image to the top edge of the region of interest. This information item defaults to a value of zero if absent.
- The fifth information item (ROI Polygon / ROP) contains a polygon (closed path) that further defines the friction ridge area under consideration within the ROI. If the polygon is defined, the ROI rectangle shall be the bounding box for the polygon. The vertices of the polygon are relative to the ROI.

SIM 9.372 – Skeletonized Image.

This optional field contains a skeletonized image, also known as a ridge tracing, which reduces the friction ridge impression to an image with thinned representations of each ridge. The skeletonized image is a 2-tone image with a white background and a black single-pixelwide thinned representation of each ridge. Each black pixel may have 1, 2, or 3 neighboring black pixels; other values (0, 4-8) are errors. The same information may alternatively be represented using Field 9.373: EFS ridge path segments / RPS.

The skeletonized image is stored as a 1-bit grayscale PNG compressed image, bit-packed 6 bits per character using Base-64 representation. The entire PNG45-formatted image is included as a single data entry / information item. Interlacing, alpha transparency, and color palettes shall not be used. . The skeletonized image's dimensions shall be identical width and height of the ROI (See Field 9.300: EFS region of interest / ROI). The resolution of the skeletonized image shall be the same as the original image, and shall be set in the PNG header.

The following tables define the "public" templates that are also defined within the LFR ICD of the NGI Internal ICD. NGI uses the Extended Feature Set (EFS) section of the Type-9. The table below defines the fields utilized by NGI in an EBTS request. The second table defines the fields returned by NGI.

Field	<u>Code</u>	<u>Name</u>	Usage Comment	
ROI	<u>9.300</u>	Region of Interest	Mandatory	Defines where within the latent image the feature data has been specified.
<u>ORT</u>	<u>9.301</u>	Orientation Optional		If absent, this means print is assumed to be upright $\pm 15^{\circ}$ orientation must be indicated otherwise.
FPP 9.302 Finger/Palm Position Mandatory		Mandatory	Indicates the source of friction ridge skin (finger or palm); value may be "unknown"	
PAT	<u>9.307</u>	Pattern Classification	<u>Optional</u>	This field is used to specify one or more general pattern classification codes to which the fingerprint may match. Any combinations up to all four possible values are allowed (specifying all four is equivalent to no value and implies "unknown").
COR	<u>9.320</u>	<u>Cores</u>	<u>Optional</u>	All cores must be marked if present in fingerprint images. (Core-like structures in palms may optionally be marked)
DEL	<u>9.321</u>	<u>Deltas</u>	<u>Optional</u>	All deltas must be marked if present in fingerprint images (Delta-like structures in palms may optionally be marked)

Type-9 EFS fields Utilized by NGI in an EBTS Request

IAFIS-DOC-01078-9.23 Draft

Formatted: Font: Not Bold, No underline

Formatted: Space After: 6 pt

0.75"

<u>Field</u>	<u>Code</u>	Name	<u>Usage</u>	<u>Comment</u>	
MIN	<u>9.331</u>	<u>Minutiae</u>	Optional	All minutiae must be marked if present in the image	
<u>SIM</u>	<u>9.372</u>	<u>Skeletonized</u> Image	<u>Optional</u>	Ridges in image may be marked (tracing) for improved accuracy	
The ta	ible belov	w defines the fiel	ds populated b	y NGI in an EBTS response.	
		Type-9 EFS	<u>fields returne</u>	d by NGI in an EBTS Response	
Field	<u>Code</u>	<u>Name</u>	<u>Usage</u>	Comment	
<u>ROI</u>	<u>9.300</u>	Region of Interest	Mandatory	The ROI provided as part of original template submission or the area within the image from which the features were extracted.	
<u>ORT</u>	<u>9.301</u>	Orientation	<u>Optional</u>	The rotation necessary for the probe to produce the resulting match. This may be a negative rotation.	
<u>FPP</u>	<u>9.302</u>	Finger/Palm Position	Mandatory	Indicates the source of friction ridge skin (finger or palm); value may be "unknown"	
<u>PAT</u>	<u>9.307</u>	Pattern Classification	<u>Optional</u>	The classification specified as part of original template or that determined by the encoder; may be "UC" (unable to classify)	
<u>FQM</u>	<u>9.316</u>	Friction Ridge Quality Metric	<u>Optional</u>	Quality specified on original template submission or the quality computed by the encoder	
COR	<u>9.320</u>	Cores	<u>Optional</u>	Any identified cores will be marked; only for fingerprint images.	
DEL	<u>9.321</u>	Deltas	<u>Optional</u>	Any identified deltas will be marked; only for fingerprint images.	
MIN	<u>9.331</u>	<u>Minutiae</u>	Mandatory	All identified minutiae will be marked. Note this field contains ALL minutiae from the original template.	
<u>MFD</u>	<u>9.350</u>	<u>Method of</u> <u>Feature</u> <u>Detection</u>	<u>Optional</u>	The NGI LFR encoder designation if template was created by that algorithm or not given otherwise (externally created)	
<u>COM</u>	<u>9.351</u>	Comment	<u>Optional</u>	Additional information that describes the extractor if this template was automatically generated from image.	
CPF	<u>9.361</u>	<u>Corresponding</u> <u>Points or</u> <u>Features</u>	<u>Optional</u>	Matching Features between probe and candidate when requested. The Type Of Correspondence (TOC) to be used for NGI is 'F' (Feature). Note this field contains the labeled feature that definitely corresponds to the specific feature defined by the Field Number and the Field Occurrence information items	

This appendix provides the field specifications for submitting a Type 9 Image Feature record with a transaction. <u>Along with a detailed explanation of the CJIS block</u> fields to be included in this record type, the XML tag name has been included. <u>Specifications for minutiae data are based on the ANSI/NIST-ITL Type 9 Record</u>. <u>As NGI moves forward with replacing latent functionality</u>, CJIS will be adding the 'public' templates. <u>These templates are outlined at the</u>

IAFIS-DOC-01078-9.23 Draft

11

J-22

<u>end of the detailed CJIS block fields.</u> This standard has additional requirements for this message and therefore contains a created substitution element for the abstract ANSI/NIST-ITL element <itl:RecordMinutiae>. _This standard uses this element, <ebts:Minutiae>, to represent information specific to an FBI Biometric Identification message.

Table J 1 summarizes the content of the fields in the Type 9 tenprint record and Table J 2 summarizes the content of the latent record types. _ Table J 3 gives the XML encoding representation for the Type 9 record.

<u>AFV 9.013 – AFIS Feature Vector. _<ne:BinaryBase64Object></u>

This field is a bit packed field on the minutiae, the nearest neighbors, pattern class, and ridge counts. _Its presence in the Type 9 record is allowed by including a "U" in the tagged field 9.004. _It possesses sufficient features data to replace the rest of the Type 9 native mode record.

<u>APC 9.017 – AFIS/FBI Pattern Classification. _<ebts:MinutiaeFingerPattern></u>

This field contains one to three subfields. For native encoding, these fields will be separated by the $\frac{R}{S}$ separator with each subfield composed of three information items separated by the $\frac{R}{S}$ separator character. Each subfield reports a possible basic pattern class (APAT) and the ridge counts (RCN1, RCN2) defining its subpattern class. The AFIS/FBI automatic classifier recognizes only four basic pattern classes: arch (AU), left slant loop (LS), right slant loop (RS), and whorl (WU). It further subdivides the basic pattern classes of loops and whorls according to the count of ridges crossed or touched along a straight line joining the core(s) to the delta(s). The count is one more than the number of intervening ridges. For latents, the latent examiner is expected to make a best estimate as opposed to a range. AFIS/FBI treats all indicated pattern classes equally (*i.e.*, no significance given to the order of the possible classes provided). AFIS/FBI will apply a suitable tolerance to the specified ridge count for search space penetration.

The tagged field accommodates a primary pattern and up to two reference patterns in the one to three subfields. The first information item of a subfield contains the two character symbol for the pattern being designated. The second and third information items contain the appropriate subpattern class ridge count between the core(s) and the delta(s) with permissible values of 1 to 30 for actual ridge counts. For native encoding, a zero (0) should be entered if a ridge count is not appropriate; a thirty one (31) if it was appropriate but not counted or indeterminate. For XML encoding, the field is omitted if the value is zero (0). Both information fields in the native encoding are zero for an arch, the second information item in a subfield should be zero if the pattern for the subfield is a loop, and neither information item should be zero for a whorl. If a whorl is indicated in pattern classification, the second information item (RCN1) of a subfield contains the ridge count from the left delta to the downward opening core, and the third information item (RCN2) contains the ridge count from the right delta to the upward opening core. _This implies that a central pocket whorl will have both a downward and an upward opening (directed) core generally aligned along the major axis of the innermost ellipse. If the automatic or manual classifier indicates all four basic patterns are possible, then the fingerprint should be designated as "fully referenced" by providing only one subfield with the first information item "UC"; the second and third information items should both be "31." If a particular fingerprint was not characterized for a tenprint native mode search request, no

IAFIS-DOC-01078-9.23 Draft

Type 9 logical record should be submitted for that finger position, and the classification code for the missing finger must be placed in the Type 2 pattern class field.

Description	First Information Item	Second Information Item	Third Information Item
Arch (type not designated)	AU	θ	θ
Left slant loop	LS	1 31	θ
Right slant loop	RS	1 31	θ
Whorl (type not designated)	₩U	1 31	1-31
Complete scar	SR	θ	θ
Amputation	XX	θ	θ
Unable to classify	UC	0 or 31	0 or 31

<u>CHQ 9.024 - Characterization Quality. _<ebts:MinutiaCharacterizationQualityValue></u>

This is a single information item field of three numeric characters with the possible value of 1 to 254. _Within AFIS/FBI, the principal quality parameter is the "Equivalent Number of Minutiae." The distribution of the parameter over thousands of fingerprints approximates a Gaussian distribution with a mean of about 50 and a standard deviation of about 12. _The equivalent number of minutiae is calculated as the sum of the weighted normalized quality with the weighting being the number of qualified neighbors for the minutiae divided by the maximum number of neighbors (eight). _The normalized minutiae quality ranges from unity (best) to zero (worst). _A qualified neighbor would be another minutia with a reliable separating ridge count (less than 14) and within a reliable distance (not more than 1/5 inch).

<u>CLQ 9.025 - Classifier Quality. _<ebts:MinutiaClassifierQualityValue></u>

This is a single information item field of seven characters representing a positive real number between one (1.0000) and 99 (99.9999) indicating the quality or confidence of the automatic classification. _The presence of the information item may reduce the AFIS/FBI processing load, but its absence will not degrade AFIS/FBI performance. _A value of 1.0000 indicates best possible quality or confidence; increasing values indicate progressively worse quality or confidence. _The information item format shall be XX.YYYY in which XX represents the integer portion and YYYY the fractional portion to four decimal places with a decimal point (period) between.

<u>COF 9.019 – Coordinate Offsets. _<ebts:MinutiaCoordinateOffsets></u>

This field allows the recording of translation, rotation, and image cropping employed in the characterization process to allow the examiner or an analyst to overlay onto the original or intermediate image the features reported in this record. The field contains five eight character information items. For native encoding, each item will be separated by the $\frac{U}{S}$ separator. Unused information items may be empty, but the $\frac{U}{S}$ separators must be included.

IAFIS-DOC-01078-9.23 Draft

J-24

For AFIS/FBI, the units are in original image pixels and degrees using standard image processing coordinates; that is, (0,0) origin at the upper left, column index increasing from left to right, and row index increasing from top to bottom. _For the native encoding, the column and row coordinate indexes (XYP) shall be coded as a single eight digit integer number composed of a four digit column coordinate (X) connected to a four digit row coordinate (Y) using a format of XXXYYYYY. _A minus sign is permitted in the leftmost digit of a four digit group. For the XML encoding, there will be separate fields for X and Y coordinates.

The five information items are:

- 1. the offset to the upper left corner of a non-rotated sub-image used subsequently in image processing
- the coordinates of the center of rotation within the sub-image about which the sub-image is rotated
- the clockwise rotation angle (THET) in ten-thousandths of a degree resolution (e.g., 072.2342) including the decimal point
- 4. the coordinates of the center of rotation in the rotated sub-image after the sub-image has been translated to eliminate negative column and row indexes
- 5. the upper left corner column and row offsets to a cropped sub-image taken from the rotated image once adjusted to eliminate negative coordinate values.

<u>CRA 9.021 – Core(s) Attribute. _<ebts:MinutiaeFingerCoreAttributePosition></u>

This field is for cores that can be perceived in the fingerprint (both tenprint and latent). If there is no core perceived in the fingerprint image, the tagged field should be omitted. This field contains up to two subfields (one subfield for each core). For native encoding, the subfields will be separated by the $\frac{R}{S}$ separator. Each subfield contains three information items representing the attributes of each core. For native encoding, these information items will be separated by the $\frac{R}{S}$ separator.

- The first information item of a subfield contains the X and Y coordinate position of the core (XYM). The position shall be established either automatically or manually according to the definitions presented in <u>The Science of Fingerprints</u>. The X and Y values shall be coded as a single eight digit integer number composed of the four digit X coordinate (column) followed by the four digit Y coordinate (row) using a format of XXXYYYY. The X coordinate and Y coordinate are in units of 10 micrometers with the origin at the upper left. Core positions shall be in the same coordinate system as the minutiae. For the XML encoding, there will be separate fields for X and Y coordinates.
- The second information item of a subfield is of three-digit size and contains the direction of the core in integer degrees (DID). _The direction is that of the core opening through the center of curvature for the innermost recurve at maximum curvature. _The direction angle is positive counterclockwise from the reference horizontal to the right. _Direction angles shall be reported between "001" and "360" degrees only. _The value "000" shall be reserved for "direction not provided" while "360" shall be equivalent to zero degrees.

IAFIS-DOC-01078-9.23 Draft

<u>Sep. 12July 8May 13<u>27</u>, 2011</u>

• The third information item of a subfield is of four digit size representing the radius of position uncertainty (PUM) in the manual or automatic placement of the core in integer units of 10 micrometers.

DLA 9.022 – **Delta**(s) Attributes. <*ebts:MinutiaeFingerDeltaAttributePosition*>

This field is for deltas that can be perceived in the fingerprint for both AFIS/FBI latent and tenprint characterizations. If there is no delta perceived in the fingerprint image, the tagged field should be omitted. This field contains up to two subfields (one subfield for each delta). For native encoding, these subfields will be separated by the $\frac{R}{S}$ separator. Each subfield contains five information items representing the attributes of each delta. For native encoding, these information items will be separated by the $\frac{R}{S}$ -separator.

- The first information item of a subfield consists of eight characters and contains the X
 and Y coordinate position (XYM) of the delta(s). The position shall be established either
 automatically or manually according to the definitions presented in <u>The Science of</u>
 <u>Fingerprints</u>. The X and Y values shall be coded as a single eight digit integer number
 composed of the four digit X coordinate (column) followed by the four digit Y
 coordinate (row) using a format of XXXXYYYY. The X coordinate and Y coordinate
 are in units of 10 micrometers with the origin at the upper left. For the XML encoding,
 there will be separate fields for X and Y coordinates. Delta positions shall be in the same
 coordinate system as the minutiae.
- The next three information items of a subfield shall be of three digit size each to contain the three directions of ridge flow (DID) outward from the delta in integer degrees.
 - The second information item of a subfield is the direction of the ridge flow upward from the delta.
 - The third information item of a subfield shall be the direction of ridge flow outward from the delta and to the left.
 - The fourth information item shall be the direction of the ridge flow outward from the delta to the right. The direction angles are positive counterclockwise from the reference horizontal to the right. Direction angles shall be reported between "001" and "360" degrees only. The value "000" shall be reserved for "direction not provided" while "360" shall be equivalent to zero degrees.
- The fifth subfield of four digit size represents the radius of position uncertainty (PUM) in the manual or automatic placement of the delta in integer units of 10 micrometers.

FCP 9.016 - Fingerprint Characterization Process. _<ebts:MinutiaeReadingSystem>

This field of three information items identifies the characterization equipment and the amount of manual intervention employed in the characterization process. For native encoding, the three information items shall be separated by the separator.

- The first information item shall contain the name of the organization (VEN) providing the automatic process software.
- The second information item shall be a vendor supplied, alphanumeric character pair (VID) representing the model and/or version of the automatic process.

• The third information item (MET) shall be an ordered sequence of three characters selected from the following list indicating the degree of automation in the characterization process.

Description	Code
First (leftmost) character (classification):	
Automatic pattern classification without manual intervention	e
Manually initiated or verified pattern classification	N
Second (middle) character (minutiae generation):	
Minutiae automatically generated, no manual editing or verification	A
- <u></u>	E
Minutiae manually generated by examiner	М
Third (rightmost) character (ridge count):	
- <u>Automatic, synthesized ridge count without manual verification</u>	S
Automatic, actual ridge count without manual verification	Ŧ
Automatic ridge count any method, examiner edited or verified	¥

FGN 9.014 - Finger Number. www.ansi-nist:MinutiaeFingerPositionCode

This AFIS/FBI two byte field shall contain a character designating the finger position that produced the information in this Type 9 record. If the exact finger position cannot be determined, "00" shall be entered. Multiple codes are not permitted. Possible finger positions for single latent characterizations are specified in the accompanying Type 2 logical record. If multiple latents from the same person are transmitted, the particular finger position corresponding to the Type 9 record must be identified within the Type 9 record.

Allowable codes are taken from the ANSI/NIST-ITL standards, and are as follows.

Finger Position	Code
Unknown finger	00
Right thumb	01
Right index	02
Right middle	03
Right ring	04
Right little	05

IAFIS-DOC-01078-9.23 Draft

Left thumb	06
Left index	07
Left middle	08
Left ring	09
Left little	10

<u>FMT 9.004 – Minutiae Format. _<ansi-nist:MinutiaeFormatNISTStandardIndicator></u>

This one byte field shall be used to indicate whether the remainder of the record adheres to the ANSI/NIST-ITL standard or is user defined. _This field shall contain an "S" to indicate the minutiae are formatted as specified by the ANSI/NIST-ITL standard or a "U" to indicate user-defined, such as CJIS-defined minutiae. _If the minutiae record is formatted in user-defined terms, the remaining fields of the logical record may not be applicable. _The XML encoding uses a Boolean value to indicate if the record is "standard" ("true") or not ("false").

<u>IDC 9.002 – Image Designation Character. _<ansi-nist:ImageReferenceIdentification></u>

This two byte field shall be used for the identification and location of the minutiae data. _The IDC contained in this field shall match the IDC found in the file content field of the Type 1 record.

<u>IMP 9.003 – Impression Type.</u>

<ansi-nist:FingerprintImageImpressionCaptureCategoryCode>

This one byte binary field describes the manner by which the fingerprint image information was obtained. <u>The allowable codes</u>, as defined by Table 11 of the ANSI/NIST-ITL 1-2007 standard, are as follows.

Description	Code
Live scan plain	θ
Live scan rolled	+
Non-live-scan plain	2
Non-live-scan rolled	3
Latent impression	4
Latent photo	6
Latent lift	7
Live-scan vertical swipe	8
Live scan optical contact plain	20
Live scan optical contact rolled	21

IAFIS-DOC-01078-9.23 Draft

J-28

Description	Code
Live scan non-optical contact	22
plain	
Live-scan non-optical contact	23
rolled	
Live scan optical contactless	24
plain	
Live scan optical contactless	25
rolled	
Live-scan non-optical	26
contactless plain	
Live scan non optical	27
contactless rolled	
Other	28
Unknown	29

LEN 9.001 – Logical Record Length. This ASCII field shall contain the length of the logical record specifying the total number of bytes, including every character of all the fields contained in the record. The number of characters added to the record by the LEN field itself shall be included in calculating the value of LEN.

MAT 9.023 -- Minutiae and Ridge Count Data. _<ebts:MinutiaDetail>

This AFIS/FBI field shall contain all of the individual minutiae and ridge count data associated with the current fingerprint impression. _It shall be composed of as many subfields as there are minutiae stated in the minutiae count in the tagged field 9.015, NMN. _Each subfield shall be devoted to a single minutia and shall consist of multiple information items. _For native encoding, subfields shall be separated by the $\frac{R}{S}$ separator character and all information items within a subfield shall be separated by the $\frac{R}{S}$ separator character. _The minutiae shall be indexed from one to NMN and need not be ordered according to any particular attribute. _The first two information items are required, and the others allow AFIS/FBI to achieve best possible candidate list performance. _An information item may be omitted, but its separator character must remain, except all ridge count data must be present with special values designating missing or omitted data.

<u>Index number</u> (MDX): _The first information item shall be the index number, which shall be initialized to one and incremented by one for each additional minutia in the fingerprint. _This index number serves to identify each individual minutia.

X. Y. and theta values (XYT): __The X and Y coordinates are values ranging from zero upward, and the theta direction value, between 000 and 360, shall comprise the second required information item. _These three values shall be coded and recorded as a single 11 digit integer number corresponding to the connected X, Y, and theta values, in that order. _If the minutia is of Type D, the theta value shall be recorded as "000." _The origin of the coordinate system shall be

IAFIS-DOC-01078-9.23 Draft

J-29

<u>Sep. 12July 8May 13<u>27</u>, 2011</u>

the upper left corner of the image with X increasing to the right and Y increasing downward. For XML encoding, this information field is represented in three separate fields for X, Y, and Theta.

The coordinate system units shall be units of 0.01mm (10 micrometers). The direction of an ending shall be into the ending ridge and the direction of a bifurcation shall be into the white space created by the dividing ridge. Angles shall be in integer degrees measured positive counterclockwise from a reference horizontal and to the right. The XY coordinates shall be applied after all rotation and translation of the image has been accomplished.

<u>Quality measure</u> (QMS): <u>If present, the third information item is the minutiae quality measure.</u> The two digit values shall range from 0 to 63. <u>The value zero shall indicate a manually encoded</u> <u>minutia.</u> <u>The value "1" shall indicate that no method of indicating a confidence level is</u> <u>available.</u> <u>Values between 2 and 63 shall indicate decreasing levels of confidence, with 2</u> <u>denoting the greatest confidence.</u>

<u>Minutiae type designation</u> (MNT): _The fourth information item is the minutiae type designation. _This shall be a single character chosen as follows.

Description	Type
Ridge ending	A
Ridge bifurcation	₿
Ridge ending or bifurcation, no distinction provided	e
Type other than ending or bifurcation	Ð

<u>Ridge count data</u> (MRO): _The fifth information item is the ridge count data for the nearest neighboring minutia of the indexed minutia. _It shall be formatted as a series of eight sub-items, each consisting of a minutiae index number and a ridge count. _This information shall be conveyed by combining the identity (MDX) of the neighboring minutia and the ridge count to that of neighboring minutiae into a five digit number. _For AFIS/FBI, the minutiae identification index (MDX) shall increase from 1 to 254. _The ridge count values (one more than number of intervening ridges) shall range from 0 to 15; with 14 indicating a count greater than 13, and 15 indicating an indeterminate count. _Up to eight neighboring minutiae and increasing in octant index in the counterclockwise direction. _If a minutia does not have a neighbor in a particular octant, the value "25515" should be used for the sub-item in native encoding. _Fox XML encoding, this information item is represented in separate fields for the index and ridge count.

<u>Octant residuals (RSO):</u> <u>The last information item of eight ASCII characters indicates into</u> which half of the octant each neighboring minutia lies. <u>This subfield is beneficial for</u> performance but not mandatory. <u>The characters are ordered left to right according to the</u> ascending octant index. <u>The corresponding character shall be 1 if the neighboring minutia lies</u> in the counterclockwise half of the octant. <u>The corresponding character shall be 0 if the</u> Formatted: Don't keep lines together

Sep. 12July 8May 1327, 2011

IAFIS-DOC-01078-9.23 Draft

neighboring minutia lies in the clockwise half of the octant or if there is no neighboring minutiae in the octant.

<u>NMN 9.015 – Number of Minutiae. _<ansi-nist:MinutiaeQuantity></u>

This AFIS/FBI field shall contain the count of the number of minutiae recorded for this fingerprint. _For AFIS/FBI, the number should not exceed 254. _If the number of minutiae provided in this field exceeds the number of minutiae the system can accommodate, the list will be truncated according to the reported minutiae quality. _Minutiae below the proximal crease generally are not included.

ORN 9.020 - Orientation Uncertainty. _<ansi-nist:PositionUncertaintyValue>

The orientation uncertainty is a substantial contribution for AFIS/FBI latent characterizations and is not used for tenprint searches. _This one to three character field contains an estimate of the deviation in degrees of the latent image (after rotation and translation to support editing and characterization) relative to fingertip up. _The entry shall be the absolute value of the angular deviation from "tip up." _The uncertainty would be zero if the impression were made with the extended finger aligned with the vertical of the displayed image. _It is expected to be a human visual estimate of "the final image is aligned tip up within about X degrees." _If the examiner does not provide an estimate, the default value shall be 180.

<u>ROV 9.018 – Region of Value. _<ebts:MinutiaPolygonalVerticesPositions></u>

This is a field of three to twenty subfields separated by the $\frac{R}{S}$ -separator defining the vertices of a polygon that bounds the region of the image from which the characterization products have been extracted. _For native encoding, each eight character subfield consists of the combination of the row and column coordinates (XYM), with the first four digits representing the column and the second four digits representing the row in the XXXXYYY structure. For the XML encoding, there will be separate fields for X and Y coordinates. The vertices shall be identified in the same coordinate system as the minutiae, cores, and deltas in units of 10 micrometers and padded on the left with zeros as appropriate. _The order of the vertices must be in their consecutive order around the perimeter of the polygon, either clockwise or counterclockwise. _The polygon side defined by the last subfield and the first subfield shall complete the polygon. _The polygon must be a simple, plane figure with no sides crossing and no interior holes. For native encoding, the subfields will be separated by the $\frac{R}{S}$ separator.

The following tables define the "public" templates that are also defined within the LFR ICD of the NGI Internal ICD. NGI uses the Extended Feature Set (EFS) section of the Type 9. The table below defines the fields utilized by NGI in an EBTS request, tThe second table defines the fields is that returned by NGI.

Type-9 FF	S fialds Htilizad	t hy NGI in an	FRTS Request
TYPE D EI	5 Helds StillEet		EDI 3 Nequest

Field	Code	Name	<u>Usage</u>	Comment
<u>ROI</u>	<u>9.300</u>	Region of Interest	Mandatory	Defines where within the latent image the feature data has been specified.
<u>ORT</u>	<u>9.301</u>	<u>Orientation</u>	<u>Optional</u>	If absent, this means print is assumed to be upright ±15° orientation must be indicated otherwise.

IAFIS-DOC-01078-9.23 Draft

Formatted: Don't keep with next, Don't keep lines together

Field	Code	Name	<u>Usage</u>	Comment
<u>FPP</u>	<u>9.302</u>	Finger/Palm Position	Mandatory	Indicates the source of friction ridge skin (finger or palm); value may be "unknown"
PAT	<u>9.307</u>	Pattern Classification	<u>Optional</u>	This field is used to specify one or more generalMark if a) pattern classification codes to which the fingerprint may match. Any combinations up to all four possible values are allowed (specifying all four is equivalent to no value and implies "unknown") is known, or b) any pattern classes can be excluded. This only applies to traditional fingerprints.
COR	<u>9.320</u>	<u>Cores</u>	<u>Optional</u>	All cores must be marked if present in fingerprint images. (Core-like structures in palms may optionally be marked)
ĐEL	<u>9.321</u>	<u>Deltas</u>	Optional	All deltas must be marked if present in fingerprint images (Delta-like structures in palms may optionally be marked)
MIN	9.331	<u>Minutiae</u>	<u>Optional</u>	All minutiae must be marked if present in the image
<u>SIM</u>	<u>9.372</u>	Skeletonized Image	<u>Optional</u>	Ridges in image may be marked (tracing) for improved accuracy
The ta	ble belov	w defines the field	ds populated b	<u>y NGI in an EBTS response.</u> ◆
	Type	e-9 EFS fields <u>Ap</u>r	olicablereturne	dPopulated by NGI in an EBTS Response
Field	Code	Name	Usage	<u>Comment</u>
ROI	9.300	Region of Interest	Mandatory	The ROI provided as part of original template submission or the area within the image from which the features were extracted.
<u>ORT</u>	<u>9.301</u>	Orientation	Optional	The retation necessary for the probe to produce the resulting match. This may be a negative rotation.
<u>FPP</u>	<u>9.302</u>	<u>Finger/Palm</u> Position	Mandatory	Indicates the source of friction ridge skin (finger or palm); value may be "unknown"
PAT	<u>9.307</u>	Pattern Classification	<u>Optional</u>	The classification specified as part of original template or that determined by the encoder; may be <u>"UC" (unable to classify)</u>
FQM	<u>9.316</u>	Friction Ridge Quality Metric	<u>Optional</u>	Quality specified on original template submission or the quality computed by the encoder
COR	<u>9.320</u>	<u>Cores</u>	<u>Optional</u>	Any identified cores will be marked; only for fingerprint images.
DEL	<u>9.321</u>	Deltas	<u>Optional</u>	Any identified deltas will be marked; only for fingerprint images.
MIN	<u>9.331</u>	Minutiae	Mandatory	All identified minutiae will be marked. Note this field contains ALL minutiae from the original template.
MFD	<u>9.350</u>	Method of Feature Detection	<u>Optional</u>	The NGI LFR encoder designation if template was created by that algorithm or not given otherwise (externally created)

Formatted: Keep with next

IAFIS-DOC-01078-9.2<u>3 Draft</u>

Field	Code	Name	Usage	Comment
COM	<u>9.351</u>	<u>Comment</u>	<u>Optional</u>	Additional information that describes the extractor if this template was automatically generated from image.
CPF	<u>9.361</u>	Corresponding Points or Features	<u>Optional</u>	Matching Featuresminutiae between probe and candidate when requested. The Type Of Correspondence (TOC) to be used for NGI is 'FEL' (FeatureExternal Location). Note this field contains ONLY the labeled featuresfeature that definitely corresponds to the specific feature defined by the Field Number and the Field Occurrence information items. of the candidate and the XY pointsminutiae of the probe that were determined to be associated between the probe and matched template.

Identifier	Condition	<u>Applicable</u>	Field No.	Field Name	Character Type	Field Size Per Occurrence MinMax.		Occurrences Min.		Max. No. of Bytes Including Character Separator s and Field	Example Data	Special Characters Allowed
								М	ax.	Number		
LEN	M		9.001	LOGICAL RECORD LENGTH	N	2	5	1	1	12	9.001:3144 <gs></gs>	
DC	М		9.002	IMAGE DESIGNATION CHARACTER	N	2	2	1	1	9	9.002:02 <gs></gs>	
IMP	М		9.003	IMPRESSION TYPE	В	1	1	1	1	8	9.003:00000010 <gs></gs>	
FMT	М		9.004	MINUTIAE FORMAT	A	1	1	1	1	8	9.004:U <gs></gs>	
AFV	C 7		9.013	AFIS FEATURE VECTOR	В	2,048	2,048	0	1	2,055	9.013:binary data <gs></gs>	
FGN	M		9.014	FINGER NUMBER	N	2	2	1	1	9	9.014:04 <gs></gs>	
NMN	M 8		9.015	NUMBER OF MINUTIAE	N	2	3	1	1	10	9.015:96 <gs></gs>	
FCP	M 8		9.016	FINGERPRINT CHARACTERIZATION PROCESS				1	1	26	9.016:AFISFBI <us>R 2<us>CAV<gs></gs></us></us>	
VEN	M			EQUIPMENT (VEN)	A	3	12	1	1			
<u>VID</u> MET	M			VERSION IDENTIFIER (VID)	AN	2	2	1	1			
MET	M			METHOD (MET)	A	3	3	1	1			
APC	0		9.017	AFIS/FBI PATTERN CLASSIFICATION				0	3	33	9.017:LS <us>9<us> 0<rs>RS<us>13</us></rs></us></us>	
<u>APAT</u>	М			PATTERN CLASSIFICATION (APAT)	A	2	2	1	1			
RCN1	C 1			FIRST SUBPATTERN RIDGE COUNT (RCN1)	N	1	2	0	1			
RCN2	C 1			SECOND SUBPATTERN RIDGE COUNT (RCN2)	N	1	2	0	1			
COF	0		9.019	COORDINATE OFFSETS				0	1	51	9.019:01230444 <us> 04650433<us><us> <us><rs></rs></us></us></us></us>	
<u>XYFU</u>	М			OFFSET TO UL CORNER SUBIMAGE (XXXXYYYY) (XYP)	N	8	8	1	1			

IAFIS-DOC-01078-9.23 Draft

J-34

		Т	able J-	1 Field List for Type-	9 (Minutia	ae) Na	tive-Mo	de Ter	print	Logical R	ecord	•	Formatte
Identifier	Condition	<u>Applicable</u>	Field No.	Field Name	Character Type	Field Size Per Occurrence MinMax.		Occurrences Min. Max.		Max. No. of Bytes Including Character Separator s and Field	Example Data	Special Characters Allowed	
0	C ²				N		0			Number			
<u>XYFC</u>	C2			CENTER OF ROTATION IN SUBIMAGE (XXXXYYYY) (XYP)	N	8	8	0	1				
<u>THET</u>	C ²			ROTATION ANGLE CW DEGREES (III.FFFF) (THET)	N	8	8	0	1				
<u>XYFR</u>	C 2			ROTATION CENTER IN ROTATED SUBIMAGE (XXXXYYYY) (XYP)	N	8	8	0	1				
<u>XYPF</u>	C 3			OFFSET TO UL CORNER FINAL SUBIMAGE (XXXXYYYY) (XYP)	N	8	8	0	1				
<u>ORN</u>	<u>M³</u>		<u>9.020</u>		<u>N</u>	<u>1</u>	<u>3</u>	1	1				
CRA	0		9.021	CORE ATTRIBUTES				0	2	4 2	9.021:07612387 <us> 265<us>0175<rs></rs></us></us>		
XYN	C 4			LOCATION (XXXXYYYY) (XYM)	N	8	8	0	1				
DID	C 4			DIRECTION IN DEGREES (DDD) (DDD)	N	3	3	0	1				
PUN	C 4			POSITION UNCERTAINTY (RRRR) (PUM)	N	4	4	0	1				
DLA	0		9.022	DELTA ATTRIBUTES				0	2	58	9.022:07612387 <us> 078<us>210<us></us></us></us>		
XYN	C 5			LOCATION (XXXXYYYY) (XYM)	N	8	8	0	1				
<u>LDID</u>	C 5			UPWARD FLOW DIRECTION (DDD) (DID)	N	3	3	0	1				
DID_	C 5			LEFTWARD FLOW DIRECTION (DDD) (DID)	N	3	3	0	1				
<u>DIDR</u>	C 5			RIGHTWARD FLOW DIRECTION (DDD) -(DID)	N	3	3	0	1				

IAFIS-DOC-01078-9.23 Draft

J-35

	Table J-1 Field List for Type-9 (Minutiae) Native-Mode Tenprint Logical Record												
Identifier	Condition	<u>Applicable</u>	Field No.	Field Name	Character Type	Field Size Per Occurrence MinMax.		Occurrences Min.		Max. No. of Bytes Including Character Separator s and Field	Example Data	Special Characters Allowed	
	- (ax.	Number			
PUM	C 5			POSITION UNCERTAINTY (RRRR) (PUM)	N	4	4	0	1				
MAT	M 8		9.023	MINUTIAE AND RIDGE COUNT DATA				1	254	19,818	9.023:001 <us>XXXX YYYYTT-US>QO-U S>A<us>NNNCC<us NNNCC<us>NNNC C<us>NNNCC<us> NNNCC-US>NNNCC <us>NNNCCSUS>NNNCC SOS NNCC-GS></us></us></us></us></us </us></us>		
MDX	М			MINUTIAE INDEX NUMBER (III) (MDX)	Ν	3	3	1	1		11100<032		
XYT	М			LOCATION DIRECTION (XXXXYYYY) (XYT)	Ν	11	11	1	1				
QMS	0			QUALITY MEASURE (QMS)	Ν	2	2	1	1				
MN MRO	0 C%			MINUTIAE TYPE-(MNT) MINUTIAE INDEX AND RIDGE COUNT OCTANT 0	A N	1 5	1 5	1	1 1				
<u>MR01</u>	C9			(NNNCC) (MRO) MINUTIAE INDEX AND RIDGE COUNT OCTANT 1 (NNNCC) (MRO)	Ν	5	5	1	1				
<u>MR02</u>	C9			MINUTIAE INDEX AND RIDGE COUNT OCTANT 2 (NNNCC) (MRO)	N	5	5	1	1				
<u>MRQ3</u>	C9			MINUTIAE INDEX AND RIDGE COUNT OCTANT 3 (NNNCC) (MRO)	N	5	5	1	1				
<u>MR04</u>	C9			MINUTIAE INDEX AND RIDGE COUNT OCTANT 4 (NNNCC) (MRO)	N	5	5	1	1				

IAFIS-DOC-01078-9.23 Draft

J-36

													← ·	Formatted Table
			Т	able J	•1 Field List for Type-	-9 (Minutia	ie) Na	tive-Mo	de Ter	iprint	Logical R	ecord		
lder	ntifier	Condition	<u>Applicable</u>	Field No.	Field Name	Character Type	Осс	Size Per urrence	м	rences in. ax.	Max. No. of Bytes Including Character Separator s and Field Number	Example Data	Special Characters Allowed	
MRC	1 <u>5</u>	C ⁹			MINUTIAE INDEX AND RIDGE COUNT OCTANT 5	Ν	5	5	1	1				
MRC	1 <u>6</u>	C ⁹			(NNNCC) (MRO) MINUTIAE INDEX AND RIDGE COUNT OCTANT 6 (NNNCC) (MRO)	N	5	5	1	1				
MRC	1 <u>7</u>	C9			(NNNCC) (MRC) MINUTIAE INDEX AND RIDGE COUNT OCTANT 7 (NNNCC) (MRC)	Ν	5	5	1	1				
<u>RSO</u>		<u>0</u>			OCTANT RESIDUALS (RRRRRRRR)	<u>N</u>	<u>8</u>	<u>8</u>	<u>0</u>	1				
		θ			OCTANT RESIDUALS (RRRRRRRR) (RSO)	N	o b	8	θ	4				
СНФ		0		9.024	CHARACTERIZATION QUALITY	N	1	3	0	1	10	9.024:73 <gs></gs>		
CLC		0		9.025	CLASSIFIER QUALITY	N	6	7	0	1	14	9.025:1.0525 <gs></gs>		1
<u>RSV</u>				<u>9.026</u> <u>-</u> 9.030	RESERVED FOR FBI IAFIS FEATURE SET									
<u>RSV</u>				<u>9.031</u> - 9.055	RESERVED FOR COGENT FEATURE SET									
<u>RSV</u>				<u>9.056</u> - 9.070	RESERVED FOR MOTOROLA FEATURE SET									
<u>RSV</u>				<u>9.071</u> - 9.099	RESERVED FOR SAGEM MORPHO FEATURE SET									
<u>RSV</u>				<u>9.100</u> <u>-</u> 9.125	RESERVED FOR NEC FEATURE SET									

I

J-37

		T	able J-	1 Field List for Type-	9 (Minutia	ne) Na	tive-Mo	de Ter	iprint	Logical Re	ecord	+	Formatted Table
Identifier	Condition	<u>Applicable</u>	Field No.	Field Name	Character Type	Occi	Size Per urrence Max.	Occur M M		Max. No. of Bytes Including Character Separator s and Field Number	Example Data	Special Characters Allowed	
RSV			<u>9.126</u> - 9.150	<u>RESER VED FOR M1-378</u> FIELDS									
RSV			<u>9.151</u> <u>-</u> 9.175	RESERVED FOR IDENTIX FEATURE SET									
RSV			<u>9.176</u> - 9.225	OTHER FEATURE SETS - DEFINED FIELDS									
<u>RSV</u>			<u>9.266</u> - 9.299	RESERVED FOR FUTURE USE BY ANSI/NIST-ITL									
ROI EWI EHI EHO	M M O O	Inbound/ Outbound	<u>9.300</u>	REGION OF INTEREST Region of Interest Width Region of Interest Height Region of Interest Horizontal Offset Region of Interest Vertical	<u>SET</u> N N N	1 1 1 1	5 5 5 5	<u>1</u>	1			<u>Maximum of 50,000</u> – <u>Maximum of 50,000</u> <u>Maximum of 50,000</u> Maximum of 50,000	Formatted: Indent: Left: 0", First line: 0", Widow/Orphan control, Tab stops: 0.16", Left + Not at -0.75" + -0.5" + 1" + 2" + 2.5" + 3" + 3.5" + 4" + 4.5" + 5" + 6" + 6.5" + 7" + 7.5" + 8"
ROP				Offset Region of Interest Polygon	<u>NS</u>	<u>-</u> 1	<u> </u>						Formatted: Centered, Indent: Left: 0", First line: 0", Widow/Orphan control, Tab stops: Not
	0 <u>M</u> 0	Inbound/ Outbound	<u>9.301</u>	ORIENTATION Orientation Direction Orientation Uncertainty	<u>SET</u> <u>NS</u> <u>N</u>	<u>1</u> <u>1</u>	<u>4</u> <u>3</u>	<u>0</u>	1			<u>Valid values: -179 – 180</u> <u>Valid Values: 0 – 180</u>	$ \begin{array}{l} \text{Intervel} 0 \ , \text{ widow or priar control, rad sobps: Not} \\ \text{at} \ -0.75^{*} + 0.5^{*} + 1^{*} + 2^{*} + 2.5^{*} + 3^{*} + \\ 3.5^{*} + 4^{*} + 4.5^{*} + 5^{*} + 6^{*} + 6.5^{*} + 7^{*} + \\ 7.5^{*} + 8^{*} \end{array} $

J-38

													*	Formatted Table
			Т	able J-	1 Field List for Type-	9 (Minutia	ne) Na	tive-Mo	de Ter	iprint	Logical Re	ecord		
Ide	ntifier	Condition	<u>Applicable</u>	Field No.	Field Name	Character Type	Occ	Size Per urrence Max.	м	rences	Max. No. of Bytes Including Character Separator S and Field	Example Data	Special Characters Allowed	
FPP		M		9.302	FINGER, PALM, PLANTAR	SET			Ma 1	ax.	Number			-
FGF FSN		M Q Q	Inbound/ Outbound	<u>7.302</u>	POSITION Friction Ridge Generalized Position Finger Segment Off-Center Fingerprint	N A A	<u>1</u> <u>3</u>	<u>2</u> <u>3</u>		20			Valid values: DST. PRX, MED or UNK Valid values: T, R, or L	Formatted: Indent: Left: 0", First line: 0", Widow/Orphan control, Tab stops: 0.05", Left + Not at -0.75" + -0.5" + 1" + 2" + 2.5" + 3" + 3.5" + 4" + 4.5" + 5" + 6" + 6.5" + 7" + 7.5" + 8"
SGF		0			Segment Polygon	<u>NS</u>	$\frac{1}{1}$	<u>1,188</u>						Formatted: Font: Arial Narrow, 9 pt, Font
<u>FSP</u>		<u>0</u>	Inbound/ Outbound	<u>9.303</u>	FEATURE SET PROFILE	<u>N</u>	1	2	<u>0</u>	<u>9</u>				color: Black Formatted: Indent: Left: 0", First line: 0"
<u>RS</u> \	sv			9.304	Reserved for Future Use by									Formatted: Font: Arial Narrow, 9 pt
				<u>-</u> 9.306	ANSI/NIST-ITL	057	_						N N	Formatted: Font: Arial Narrow, 9 pt, Font color: Black
PAI GCF		D M		<u>9.307</u>	PATTERN CLASSIFICATION General Class	<u>SET</u> <u>A</u>	<u>2</u>	<u>2</u>	<u>0</u>	1				Formatted: Font: Arial Narrow, 9 pt
<u>SUE</u> WD	R	D D	Outbound		Subclass Whorl-Delta Relationship	A	<u>2</u> 1	<u>2</u> 1					Valid values: I. O or M	
RQI	1	0		9.308	RIDGE QUALITY MAP	AN	1	50,000	0	1				
RQF	ł	<u>0</u>		<u>9.309</u>	RIDGE QUALITY MAP FORMAT	<u>SET</u>			<u>0</u>	1				
<u>gs</u> z RDF		M M			Grid Size Ridge Quality Data Format	N A	<u>1</u> <u>3</u>	<u>2</u> <u>3</u>					<u>Valid values: 1 – 41</u> <u>ValidValid</u> Values: <u>UNC or RLE</u>	
RFN	1	<u>0</u>		<u>9.310</u>	RIDGE FLOW MAP	<u>AN</u>	1	<u>100,000</u>	<u>0</u>	1			Hexidecimal Malvalues	
RFF SFC RDF				<u>9.311</u>	RIDGE FLOW MAP FORMAT Sampling Frequency Ridge Quality Data Format	<u>SET</u> <u>N</u> <u>AN</u>	13	<u>2</u> <u>3</u>	<u>0</u>	1			Valid Values: 1 – 41 Valid Values: UNC or B64	
RW	Λ	0		9.312	RIDGE WAVELNGTH MAP	AN	1	100,000	0	1				

I

J-39

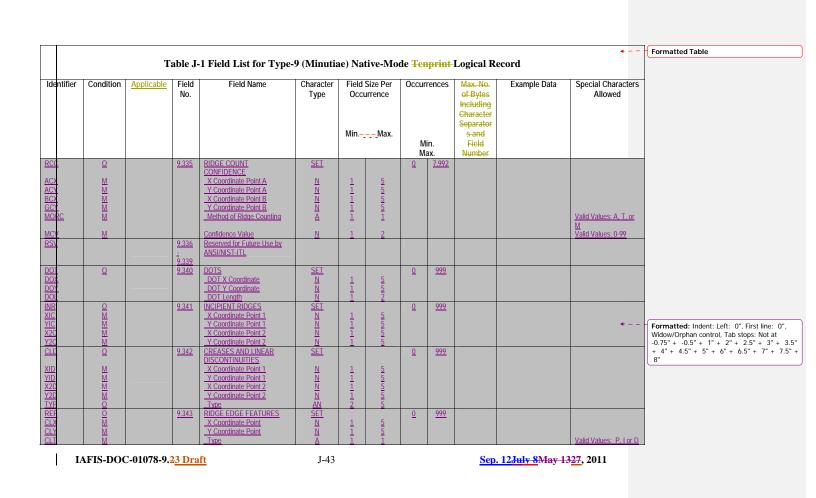
			Т	able J-	1 Field List for Type	-9 (Minutia	e) Na	tive-Mo	de Ter	print	Logical Re	cord	* = = ·	Formatted Table
lde	ntifier	Condition	Applicable	Field No.	Field Name	Character Type	Осси	Size Per urrence Max.	Occur M M	in.	Max. No. of Bytes Including Character Separator S and Field Number	Example Data	Special Characters Allowed	
W	-	<u>0</u>		<u>9.313</u>	RIDGE WAVELENGTH MAP FORMAT	<u>SET</u>			<u>0</u>	1				
W9 DF	5	M			Sampling Frequency Data Format	<u>N</u> AN	$\frac{1}{3}$	<u>2</u> <u>3</u>					Valid Value: UNC	
R\		0		9.314 9.315	TONAL REVERSAL POSSIBLE LATERAL	A	1	1	<u>0</u> 0	1			Valid Values: N or P Valid Values: L or U	
					REVERSAL		±	-		_			valia values. E or o	
QN	1	<u>0</u>		<u>9.316</u>	FRICTION RIDGE QUALITY METRIC	<u>SET</u>			<u>0</u>	<u>9</u>				
νι	Į	M			Quality Value	<u>N</u>	1	<u>3</u>					<u>Valid Values: 0 – 100,</u> 254 or 255	
)A\	<u>.</u>	M	Outbound		Algorithm Vendor	H	<u>4</u>	<u>4</u>					<u>234 01 235</u>	
) AP		M			Identification Algorithm Product	N		5					Valid values: 1 –	Formatted: Left
				0.017	Identification POSSIBLE GROWTH OR				0	1			<u>65,534</u> +	Formatted: Left
GS	2	<u>0</u>		<u>9.317</u>	SHRINKAGE	<u>SET</u>			<u>0</u>	1				
GS GS		M			Growth or Shrinkage Type Growth or Shrinkage	ANS	$\frac{1}{1}$	<u>1</u> 1,000						
	<u> </u>			0.010	Comment		<u> </u>						+	Formatted: Left
<u> </u>				<u>9.318</u> <u>-</u> 9.319	Reserved for Future Use by ANSI/NIST-ITL									
	2			<u>9.320</u>	CORES X Coordinate	<u>SET</u> <u>N</u> <u>N</u>	1	5	<u>0</u>	<u>15</u>				
YC		M			Y Coordinate	N	$\frac{1}{1}$	<u>5</u> 5						
DI		<u>0</u>	Inbound/ Outbound		<u>Direction</u>	<u>NS</u>	1	<u>4</u>					Valid Values: -179 – 180	Formattade Indonts Laft, O" First line, O"
ינ	1	<u>0</u>			Radius of Position	<u>N</u>	<u>1</u>	<u>3</u>					Valid Values: 1 – 999	Formatted: Indent: Left: 0", First line: 0", Widow/Orphan control, Tab stops: Not at
UY		<u>0</u>			Direction Uncertainty	N	1	3					Valid Values: 0 -359	-0.75" + -0.5" + 1" + 2" + 2.5" + 3" + 3. + 4" + 4.5" + 5" + 6" + 6.5" + 7" + 7.5

J-40

		Т	able J-	1 Field List for Type	-9 (Minutia	e) Na	tive-Mo	de Ter	ıprint	Logical Re	ecord	4	Formatted Table
Identifier	Condition	<u>Applicable</u>	Field No.	Field Name	Character Type	Occ	Size Per urrence	м	rences lin. ax.	Max. No. of Bytes Including Character Separator s and Field Number	Example Data	Special Characters Allowed	
D <u>EL</u> DXC DVC DUP DLF DRT DTF RPU		Inbound/ Outbound	<u>9.321</u>	DELTAS X Coordinate Y Coordinate Direction Up Direction Left Direction Right _Delta Type	SET N N N N AN N	1 1 1 1 1 1	5 5 3 3 3 3	<u>0</u>	<u>15</u>			Valid Values: 0 – 180 Valid Values: 0 – 180 Valid Values: 0 – 180 Valid Values: 0 – 180 Valid Values: 1 – 799 Valid Values: 1 – 999	Formatted: Left
RPU DUU DUR DUR	0		9.322	Radius of Position Uncertainty Direction Uncertainty Up Direction Uncertainty Left Direction Uncertainty Right CORE-DELTA RIDGE	N N N SET	1 1 1 1	3 3 3 3 3	0	255			Valid Values: 0 – 180 Valid Values: 0 – 180 Valid Values: 0 – 180 Valid Values: 0 – 180 –	Formatted: Indent: Left: 0", First line: 0", Widow/Orphan control, Tab stops: Not at
<u>IX</u>	M		1.522	COUNTS Core Index	AN	<u>1</u>	2	<u>v</u>	200			Valid Values: 1-99, L	$ \begin{array}{c} \text{Widdow/Orbital control }, \text{ tab stops: Not at} \\ -0.75^{+} + -0.5^{+} + 1^{+} + 2^{+} + 2.5^{+} + 3^{+} + 3.5^{+} \\ + 4^{+} + 4.5^{+} + 5^{+} + 6^{+} + 6.5^{+} + 7^{+} + 7.5^{+} \\ 8^{+} \end{array} $
<u>IX</u> NRC XRC	<u>M</u> <u>M</u> <u>O</u>			Delta Index Min Ridge Count Max Ridge Count	AN N N	1 1 1	$\frac{2}{\frac{2}{2}}$					Valid Values: 1-99, L or R Valid Values: 1-99 Valid Values: 1-99	Formatted: Indent: Left: 0", First line: 0", Widow/Orphan control, Tab stops: Not at -0.75" + -0.5" + 1" + 2" + 2.5" + 3" + 3.1 + 4" + 4.5" + 5" + 6" + 6.5" + 7" + 7.5"
<u>PR</u> PM	<u>0</u> <u>M</u>		<u>9.323</u>	CENTER POINT OF REFERENCE Method	<u>SET</u> <u>AN</u>	<u>1</u>	1	<u>0</u>	<u>3</u>			Valid Values: L or 0 or 1	8" Formatted: Indent: Left: 0", First line: 0", Widow/Orphan control, Tab stops: Not at 0.75" 0.5" 0.5" 0.5"
<u>XC</u> YC PU	<u>M</u> <u>M</u> <u>O</u>			X Coordinate Y Coordinate Radius of Position Uncertainty	<u>N</u> <u>N</u>	1 1 1	5 5 3					Valid Values: 1-999	$\begin{array}{c} -0.75"+ -0.5"+1"+2"+2.5"+3"+3!\\ +4"+4.5"+5"+6"+6.5"+7"+7.5"\\ 8"\end{array}$

J-41

Condition	Т	able J-	1 Field List for Type-									
Condition			I FICIU LISTION Type-	9 (Minutia	ie) Nat	tive-Mo	de <mark>Ten</mark>	print	Logical Re	cord		
Condition	Applicable	Field No.	Field Name	Character Type	Осси	Size Per irrence - <u>-</u> Max.		n.	MaxNo. of Bytes Including Character Separator S and Field Number	Example Data	Special Characters Allowed	
		<u>9.324</u>	Distinctive Feature Type Distinctive Features Polygon Distinctive Features	<u>SET</u> <u>A</u> <u>NS</u> <u>ANS</u>	<u>4</u> <u>11</u> <u>1</u>	<u>11</u> <u>1,188</u> <u>1.000</u>	<u>0</u>	<u>99</u>				
<u>D</u> D D		9.325 9.326 9.327	NO CORES PRESENT NO DELTAS PRESENT NO DISTINCTIVE FEATURES PRESENT	<u>A</u> <u>A</u>	<u>1</u> <u>1</u> <u>1</u>	<u>1</u> <u>1</u> <u>1</u>	<u>0</u> <u>0</u> <u>0</u>	<u>1</u> <u>1</u> <u>1</u>			Valid Value: Y Valid Value: Y Valid Value: Y	
		<u>9.328</u> - 9.330	Reserved for Future Use by ANSI/NIST-ITL									
O M M M		9.331	MINUTIAE X Coordinate Y Coordinate Theta Degrees Minutia Type	<u>SET</u> N N A	1 1 1 1	5 5 3 1	<u>0</u>	<u>999</u>			Valid Values: 0 – 180 Valid Values: E, B, or	
<u>0</u>	OUTBOOND		<u>Radius of Position</u> <u>Uncertainty</u>	<u>N</u>	1	<u>3</u>					∆ Valid Values: 0 – 999	
		9.332	Uncertainty		<u>1</u> 5	<u>3</u> 6	0	1				-
 		<u>9.333</u>	ALGORITHM MINUTIAE RIDGE COUNTS Minutia Index A	<u>SET</u> <u>N</u>	1	4	<u>0</u>	<u>-</u> <u>7,992</u>			or EFTS7 Valid Values: 1 – 9999	
		0.224	Ridge Count Reference Number Residual		11111	<u>2</u> <u>1</u> <u>1</u>	0	1			Valid Values: 1 – 99 Valid Values: 1 – 8 Valid Values: 0 or 1	Formatted: Indent: Left: 0", First line: 0", Widow/Orphan control, Tab stops: Not at -0.75" + -0.5" + 1" + 2" + 2.5" + 3" + 3.5" + 4" + 4.5" + 5" + 6" + 6.5" + 7" + 7.5" +
		M Q Q Q D D D D D D D D D D D D D D D D	M 9.325 D 9.325 D 9.326 D 9.327 Q 9.327 Q 9.327 Q 9.326 9.330 9.330 Q 9.331 M NBOUND/ OUTBOUND Q 9.332 Q 9.332 Q 9.333 M M M 9.333	M Distinctive Feature Type Distinctive Features Polyoon Distinctive Features Comment D 9.325 D 9.325 NO DELTAS PRESENT D 9.327 NO DESTINCTIVE FEATURES PRESENT D 9.327 NO DESTINCTIVE FEATURES PRESENT D 9.327 NO DISTINCTIVE FEATURES PRESENT Q 9.330 O 9.330 M NUNTIAE M V.Coordinate Y.Coordinate M Numula Direction of Uncertainty Q 9.332 M NUTIAE M 9.333 M Multia Direction of Uncertainty Q 9.333 MINUTIAE RIDGE COUNT ALGORITHM Q 8.331 MINUTIAE RIDGE COUNT ALGORITHM Q 8.332 MINUTIAE RIDGE COUNT ALGORITHM Q 8.332	M Distinctive Feature Type Distinctive Features Polyoon Distinctive Features Comment Ass ANS D 9.325 NO CORES PRESENT A D 9.326 NO DELTAS PRESENT A D 9.327 NO DISTINCTIVE FEATURES PRESENT A D 9.327 NO DISTINCTIVE FEATURES A P 9.327 NO DISTINCTIVE FEATURES A P 9.327 NO DISTINCTIVE FEATURES A P 9.328 Reserved for Future Use by ANSI/NIST-ITL A 9.330 9.331 MINUTIAE X Coordinate N M N N Y Coordinate N M N N N M Q 0 Radius of Position Uncertainty N N Q 9.333 MINUTIAE RIDGE COUNT ALGORTHM AN M 9.333 MINUTIA RIDGE COUNT ANUITA RIDGE COUNT Nutura Index & N N M PRESERCONT N N M Ridge Count Ridge Count N N N	Q 9.324 DISTINCTIVE FEATURES Distinctive Features Polycon Obstinctive Features Polycon Distinctive Features Polycon Obstinctive Features Polycon Ob	O Distinctive Features NS 11 1188 O Distinctive Features ANS 1 1080 D 9.325 NO CORES PRESENT A 1 1000 D 9.325 NO CORES PRESENT A 1 1 D 9.326 NO DISTINCTIVE FEATURES A 1 1 D 9.327 NO DISTINCTIVE FEATURES A 1 1 PRESENT A 1 1 1 1 Q 9.328 Reserved for Future Use by ANSI/NIST-ITL A 1 5 M NSI/NIST-ITL Y Coordinate N 1 5 M NSI/NIST-ITL X Coordinate N 1 3 M NEOUND/ MINUTIAE X Coordinate N 1 3 M INEOUND/ MINUTIAE MINUTIAE N 1 3 Q O 9.333 MINUTIAE SET MINUTIAE 6 <td>$\begin{array}{c c c c c c c c c c c c c c c c c c c$</td> <td>$\begin{array}{c c c c c c c c c c c c c c c c c c c$</td> <td>O 9.324 DISTINCTIVE FEATURES Distinctive Feature Type Distinctive Features Polycon Distinctive Features Polycon Distin</td> <td>$\begin{array}{ c c c c c c c c c c c c c c c c c c c$</td> <td>Image: Second second</td>	$ \begin{array}{c c c c c c c c c c c c c c c c c c c $	$ \begin{array}{c c c c c c c c c c c c c c c c c c c $	O 9.324 DISTINCTIVE FEATURES Distinctive Feature Type Distinctive Features Polycon Distinctive Features Polycon Distin	$ \begin{array}{ c c c c c c c c c c c c c c c c c c c$	Image: Second



			Т	able J.	1 Field List for Type-	9 (Minutia	ae) Na	tive-Mo	de Te	nprint	Logical Re	ecord	+
Iden	tifier	Condition	Applicable	Field No.	Field Name	Character Type	Осс	Size Per urrence Max.	N	rrences	Max. No. of Bytes Including Character Separator S-and Field Number	Example Data	Special Characters Allowed
NPOF	2	<u>D</u>		<u>9.344</u> 9.345	NO PORES PRESENT PORES	A	<u>1</u>	1	0	<u>1</u> 9,999			Valid Value: Y
POR POX POY		O M M		7.343	X Coordinate Point	<u>SET</u> N	1	5	<u>0</u>	2,777			
POY					Y Coordinate Point	N	1	5					
ND01		<u>D</u>		<u>9.346</u> 9.347	NO DOTS PRESENT NO INCIPIENT RIDGES	<u>A</u>	1	1	0	1			Valid Value: Y Valid Value: Y
ININK		D		9.347	PRESENT	A	<u>+</u>	±	<u>0</u>	±			<u>valiu value. r</u>
NCLD		D		9.348	NO CREASES PRESENT	A	1	1	<u>0</u>	1			Valid Value: Y
NREF		<u>D</u>		<u>9.349</u>	NO RIDGE EDGE FEATURES PRESENT	<u>A</u>	_1_	<u>1</u>	<u>0</u>	_1_			Valid Value: Y
MFD		<u>0</u>		<u>9.350</u>	METHOD OF FEATURE DETECTION	<u>SET</u>			<u>0</u>	<u>99</u>			
FIE		M			Field	A	3	<u>999</u>					
FME		M			Method	ANS	3	4					
FIE FME FAV FAL ESN EGN EAF EMT		MMDDDDD			Algorithm Vendor Algorithm	A ANS ANS ANS ANS ANS ANS ANS	3 3 1 1 1 1	<u>999</u> <u>4</u> <u>40</u> <u>40</u> <u>40</u> <u>40</u> <u>99</u>					
ESN		D			Examiner Surname	ANS	1	40					
EGN		D			Examiner Given Name	ANS	1	40					
EAF		D			Examiner Affiliation	ANS	1	99					
EMT		<u>0</u>			Date and Time (GMT)	<u>AN</u>	<u>15</u>	<u>15</u>					Use Greenwich Mean
NTS		0			Notes	ANS	1	99					Time
COM		0	Outbound	9.351	COMMENT	ANS	1	126	0	1			
LPN		0		3.352	LATENT PROCESSING	A	3	3	0	9			
					METHOD								

J-44

			Т	able J-	1 Field List for Type	-9 (Minutia	e) Na	tive-Mo	de Ten	print	Logical Re	cord	←	Formatted Table
lde	ntifier	Condition	Applicable	Field No.	Field Name	Character Type	Field	Size Per urrence Max.		rences	Max. No. of Bytes Including Character Separator s-and Field Number	Example Data	Special Characters Allowed	
AA		<u>0</u>		<u>9.353</u>	EXAMINER ANALYSIS	<u>SET</u>			<u>0</u>	<u>1</u>			• ·	Formatted: Indent: Left: 0", First line: 0",
.AV .LN .FN .AF		M M M			ASSESSMENT Value Examiner Last Name Examiner First Name Examiner Affiliation	<u>A</u> <u>ANS</u> <u>ANS</u> <u>ANS</u>	5 1 1 1 15	8 40 40 99 15						Widow/Orphan control, Tab stops: 0.14", Centered + Not at $-0.75^{\circ} + -0.5^{\circ} + 1^{\circ} + 2^{\circ}$ 2.5" + 3" + 3.5" + 4" + 4.5" + 5" + 6" + 6.5" + 7" + 7.5" + 8"
		M			Date and Time (GMT)	AN	<u>15</u>						Use Greenwich Mean Time Format	Formatted: Indent: Left: 0", First line: 0",
CN XF	1	<u>0</u> 0			Comment Analysis Complexity Flag	ANS A	$\frac{1}{7}$	<u>200</u> <u>7</u>					Valid Value:	Widow/Orphan control, Tab stops: Not at $-0.75^{"} + -0.5^{"} + 1^{"} + 2^{"} + 2.5^{"} + 3^{"} + 3.$ $+ 4^{"} + 4.5^{"} + 5^{"} + 6^{"} + 6.5^{"} + 7^{"} + 7.5^{"}$
OF		0		9.354	EVIDENCE OF FRAUD	<u>SET</u>			0	4			COMPLEX `\	8" Formatted: Indent: Left: 0", First line: 0",
R/ FE			INBOUND	9.504	Fraud Type Comment	<u>ANS</u>	$\frac{3}{1}$	<u>3</u> 200	<u>0</u>	<u>4</u>			•	Widow/Orphan control, Tab stops: Not at -0.75" + -0.5" + 1" + 2" + 2.5" + 3" + 3.
SB LS		<u>0</u> <u>M</u>		<u>9.355</u>	LATENT SUBSTRATE Code	<u>SET</u> <u>N</u>	<u>1</u>	2	<u>0</u>	<u>3</u>			N	+ 4" + 4.5" + 5" + 6" + 6.5" + 7" + 7.5" 8"
SE MT)	<u>0</u> 0		9.356	Comment LATENT MATRIX	ANS SET	1	<u>1,000</u>	0	3			1	Formatted: Indent: Left: 0", First line: 0", Widow/Orphan control, Tab stops: Not at
ON LA	1	0 <u>M</u> 0			Code Comment	<u>SET</u> <u>N</u> <u>ANS</u>	$\frac{1}{1}$	<u>2</u> 1,000	_					$\begin{array}{rrrrrrrrrrrrrrrrrrrrrrrrrrrrrrrrrrrr$
<u>)</u> כד		<u>0</u> <u>M</u>		<u>9.357</u>	LOCAL QUALITY ISSUES Type	<u>SET</u> <u>N</u>	4	<u>10</u>	<u>0</u>	<u>*</u>			i la construction de la construc	
2F 2C		M			Polygon Comment	<u>NS</u> ANS	<u>11</u> 1	<u>1,188</u> 1,000					N N	Formatted: Indent: Left: 0", First line: 0", Widow/Orphan control, Tab stops: Not at -0.75" + -0.5" + 1" + 2" + 2.5" + 3" + 3.
S١				<u>9.358</u> -	Reserved for future use by ANSI/NIST-ITL								1	+ 4" + 4.5" + 5" + 6" + 6.5" + 7" + 7.5' 8"
				9.359										Formatted: Indent: Left: 0", First line: 0", Widow/Orphan control, Tab stops: Not at -0.75" + -0.5" + 1" + 2" + 2.5" + 3" + 3. + 4" + 4.5" + 5" + 6" + 6.5" + 7" + 7.5' 8"

J-45

					1 Field List for Type-	9 (Minutia	ae) Na	tive-Mo	de Tei	print	Logical Re	ecord	•
Ide	ntifier	Condition	<u>Applicable</u>	Field No.	Field Name	Character Type	Occi	Size Per urrence Max.	м	rences in. ax.	Max. No. of Bytes Including Character Separator s and Field Number	Example Data	Special Characters Allowed
AOC CIR AOF CAC		O M M O		<u>9.360</u>	AREA OF CORRESPONDENCE IDC Reference Polygon (Closed Path) Comment	<u>SET</u> <u>N</u> <u>NS</u> <u>ANS</u>	1 11 1	<u>2</u> <u>1,188</u> <u>1,000</u>	<u>0</u>	<u> </u>			Valid Values: 0 - 99
COL TOC CFN FOC			Outbound	<u>3.361</u>	CORRESPONDING POINTS OR FEATURES Label Type of Correspondence Corresponding Field Number Corresponding Field Occurrence	<u>SET</u> AN A N N	1 1 1 1	3 2 3 3	<u>0</u>	<u> </u>			Valid Values: 0 – 999
<u>CX0</u> <u>CY0</u> <u>C00</u> <u>ECE</u>		D D 0 0		<u>9,362</u>	Corresponding X Coordinate Corresponding Y Coordinate Comment EXAMINER COMPARISON	N N ANS SET	1 1 1	<u>5</u> <u>5</u> <u>1,000</u>	<u>0</u>	*			*
<u>edo</u> Ede Wip		M M M			DETERMINATION IDC Reference Determination Work in Progress	N AS A	1 4 5	2 6 11					Valid Values: 0 – 255 Valid Values: Preliminary or Fi n al-
ELN EFN EAF DTC		M M M			Examiner Last Name Examiner First Name Examiner Affiliation Date and Time (GMT)	ANS ANS ANS AN	1 1 15	<u>40</u> <u>40</u> <u>99</u> <u>15</u>					Use Greenwich Mean Time Format
<u>CZZ</u> <u>CCF</u>	•	<u>0</u> 0			Comment Complex Comparison Flag	ANS A	<u>1</u> <u>7</u>	<u>200</u> <u>7</u>					Valid Value: COMPLEX

J-46

		Т	able J-	1 Field List for Type-	9 (Minutia	ne) Nat	tive-Mo	de Ter	print	Logical Re	cord	+	Formatted Table
Identifie	er Condition	<u>Applicable</u>	Field No.	Field Name	Character Type	Осси	Size Per urrence Max.	Occur M M		Max. No. of Bytes Including Character Separator s and Field Number	Example Data	Special Characters Allowed	
<u>RRC</u> RIR ROR	<u>O</u> <u>M</u>	Outbound	<u>9.363</u>	RELATIVE ROTATION OF CORRESPONDING PRINT IDC Reference Relative Overall Rotation	<u>SET</u> <u>N</u> <u>NS</u>	<u>1</u> <u>1</u>	<u>2</u> <u>4</u>	<u>0</u>	<u>1</u>			<u>Valid Values: -179 -</u> 180	
RSV			<u>9.364</u> - 9.371	Reserved for future use by ANSI/NIST-ITL			•						-
<u>SIM</u> RPS RSV	<u> 0 0 0 </u>	Inbound	<u>9.372</u> <u>9.373</u> <u>9.374</u> <u>-</u> <u>9.399</u>	SKELETONIZED IMAGE RIDGE PATH SEGMENTS Reserved for future use by ANSI/NIST-ITL	<u>B</u> <u>NS</u>	<u>8</u> <u>11</u>	<u>1,188</u>	<u>0</u> <u>0</u>	-				
RSV			<u>9.400</u> <u>-</u> 9.900	Reserved for future use by ANSI/NIST-ITL									
JLA	<u>0</u> <u>0</u>		<u>9.901</u> <u>9,902</u>	UNIVERSAL LATENT ANNOTATION ANNOTATED INFORMATION	ANS SET	<u>22</u>	<u>300</u>	<u>1</u> <u>0</u>	*				
<u>GMT</u> NAV	MM			Greenwich Mean Time Processing Algorithm Name/Version	ANS ANS	<u>15</u> <u>1</u>	<u>15</u> 64						
<u>own</u> Pro Dui	<u>M</u> <u>M</u>		<u>9.903</u>	Algorithm Owner Process Description DEVICE UNIQUE IDENTIFIER	ANS ANS ANS	<u>1</u> <u>1</u> <u>13</u>	<u>64</u> 255 16	<u>0</u>	1			+ = =	Formatted: Indent: Left: 0", First line: 0", Widow/Orphan control, Tab stops: Not at
<u>Mak</u> Mod Ser	<u>О</u> М М		<u>9.904</u>	MAKE/MODEL/SERIAL NUMBER Make Model Serial Number	<u>SET</u> <u>ANS</u> <u>ANS</u> <u>ANS</u>	1 1 1	<u>50</u> 50 50	<u>0</u>	1				$\begin{array}{c} -0.75" + -0.5" + 1" + 2" + 2.5" + 3" + 3.5" \\ + 4" + 4.5" + 5" + 6" + 6.5" + 7" + 7.5" + 8" \end{array}$

J-47

1	Canditian			1 Field List for Type-	-	,	•	0		Creatial Charge	4	Formatted Table
lentifier	Condition	<u>Applicable</u>	Field No.	Field Name	Character Type	Field Size Per Occurrence Min <u></u> Max.	Occurrences Min. Max.	Max. No. of Bytes Including Character Separator S-and Field Number	Example Data	Special Charac Allowed	ters	
N.			<u>9.905</u> <u>-</u> 9.999	Reserved for future use by ANSI/NIST-ITL								
D Appli	icable	Dependent Mandatory	<u>upon cer</u> for NGI	tain conditions stated in the on request (Inbound) and re	<u>e text</u> esponse (Outl	oound)				*	 S	Formatted: Left, Tab stops: 0.5", Left + 1 Left Formatted: Left
	ed cells			implementation						•	\mathbb{R}^{n}	
										1	1.1	Formatted Table
										,		Formatted Table
												Formatted: Left Formatted: Left, Indent: Left: 0", First line 0", Widow/Orphan control, Tab stops: Not at -0.75" + -0.5" + 1" + 2" + 2.5" + 3" + 3
										, , , , , , , , , , , , , , , , , , ,		Formatted: Left Formatted: Left, Indent: Left: 0", First line 0", Widow/Orphan control, Tab stops: Not at -0.75" + -0.5" + 1" + 2" + 2.5" + 3" + 3 + 4" + 4.5" + 5" + 55" + 6" + 6.5" + 7
												Formatted: Left Formatted: Left, Indent: Left: 0", First line 0", Widow/Orphan control, Tab stops: Not al -0.75" + -0.5" + 1" + 2" + 2.5" + 3" + 2 + 4" + 4.5" + 5" + 5.5" + 6" + 6.5" + 4 7.5" + 8" + 8.5"
												$\begin{tabular}{ c c c c c c c c c c c c c c c c c c c$
												$\begin{tabular}{ c c c c c c c c c c c c c c c c c c c$
												$\begin{tabular}{ c c c c c c c c c c c c c c c c c c c$

Identifier	Condition	Field No.	Field Name	Character Type	Occui	I-Size er trence in. ax.	м	in. ax.	Max. No. of Bytes Including Character Separators and Field Number	Example Data	Special Character Allowed
LEN	M	9.001	LOGICAL RECORD LENGTH	N	2	5	1	1	12	9.001:3144 <gs></gs>	
IDC	м	9.002	IMAGE DESIGNATION CHARACTER	N	2	2	4	4	9	9.002:00<gs></gs>	
IMP.	M	9.003	IMPRESSION TYPE	₿	1	1	1	1	8	9.003:0000010 <gs></gs>	
EMT	M	9.004	MINUTIAE FORMAT	A	- 1	1	4	4	\$	9.004:U<gs></gs>	
AFV	C-7	9.013	AFIS FEATURE VECTOR	₿	2,048	2,048	θ	4	2,055	9.013:binary data <gs></gs>	
FGN	C-6	9.014	FINGER NUMBER	N	2	2	θ	4	9	9.014:04<gs></gs>	
NMN	M- [₽]	9.015	NUMBER OF MINUTIAE	₩	2	3	4	1	10	9.015:17<gs></gs>	
FCP	₩.ª	9.016	FINGERPRINT CHARACTERIZATION PROCESS				4	4	26	9.016:AFISEBI <us>R2 <us>CAV<gs></gs></us></us>	
	M		EQUIPMENT (VEN)	A	3	12	4	4			
	M		VERSION IDENTIFIER (VID)	AN	2	2	4	4			
	M		METHOD (MET)	A	3	3	4	4			
APC	θ	9.017	AFIS/FBI PATTERN CLASSIFICATION				θ	3	33	9.017:LS <us>9<us>0 <rs>RS<us>13</us></rs></us></us>	
	м		PATTERN CLASSIFICATION (APAT)	A	2	2	4	4			
	C-1		FIRST SUBPATTERN RIDGE COUNT (RCN1)	N	4	2	θ	4			
	6-1		SECOND SUBPATTERN RIDGE COUNT (RCN2)	N	4	2	θ	4			
ROV	θ	9.018	REGION OF VALUE POLYGON				θ	4	-186	9.018:10160508<rs>2</rs> 4 131016<rs>2032</rs>	
	M		VERTEX (XXXXYYYY) (XYM)	N	8	8	3	20			
COF -	0	9.019	COORDINATE OFFSETS				θ	4	51	9.019:01230444<us>0</us> 4650433<us></us>	
	м		OFFSET TO UL CORNER SUBIMAGE (XXXXYYYY) (XYP)	N	8	8	4	4			

J-49

		Ŧ	ible J-2 Field List for T	' уре-9 (Мі н	utiac)	Nativ	e-Mod	le Late	ent Logical	Record	
Identifier	Condition	Field No.	Field Name	Character Type	P Occu	I Size er r rence i n.		i n.	Max. No. of Bytes Including Character Separators and Field Number	Example Data	Special Characters Allowed
					Max.		Max.		L		
	€²		CENTER OF ROTATION IN SUBIMAGE (XXXXYYYY) (XYP)	N	8	8	θ	4			
	C- 2		ROTÁTION ANGLE CW DEGREES (III.FFFF) (THET)	N	8	8	θ	4			
	C. ²		ROTATION CENTER IN ROTATED SUBIMAGE (XXXXYYYY) (XYP)	N	8	8	θ	1			
	C-2		OFFSET TO UL CORNER FINAL SUBIMAGE (XXXXYYYY) (XYP)	N	8	8	θ	4			
ORN	M. [₽]	9.020	ORIENTATION UNCERTAINTY	N	4	3	4	4	10	9.020:25 <gs></gs>	
GRA	θ	9.021	CORE ATTRIBUTES			J	Ð	2	42	9.021:07612387 <us>2 65<us>0175<rs></rs></us></us>	
	C-4		LOCATION (XXXXYYYY) (XYM)	N	8	8	θ	4			
	C- 4		DIRECTION IN DEGREES	N	3	3	θ	4			
	C- 4		POSITION UNCERTAINTY (RRRR) (PUM)	N	4	4	θ	4			
DLA	θ	9.022	DELTA ATTRIBUTES				θ	2	58	9.022:07612387<us>0</us> 78<us>210<us></us></us>	
	C-F		LOCATION (XXXXYYYY) (XYM)	N	8	8	θ	4			
	C-F		UPWARD FLOW DIRECTION (DDD) (DID)	N	3	3	θ	4			
	€_⊧		LEFTWARD FLOW DIRECTION (XXXXYYYY) (XYM)	N	3	3	θ	4			
	C-F		RIGHTWARD FLOW DIRECTION (DDD) (DID)	N	3	3	θ	4			

J-50

Identifier	Condition	Field No.	Field Name	Character Type	P Occui	Field Size Per Occurrence		rences	Max. No. of Bytes Including Character Separators and Field Number	Example Data	Special Characters Allowed
	C. ⁵		POSITION UNCERTAINTY		4 4		<u>Μах.</u> θ 1				
	<u> </u>		(RRR) (PUM)		•		0				
MAT	M. [₽]	9.023	MINUTIAE AND RIDGE				4	254	19,818	9.023:001 <us>XXXXY</us>	
	м		COUNT DATA MINUTIAE INDEX NUMBER	N	3	3	4	1		YYY <us>QQ</us>	
	- Wi		(III) (MDX)	**	÷	÷	+	+			
	M		LOCATION DIRECTION	N	11	-11	4	4			
			(XXXXYYYY) (XYT)								
	θ		QUALITY MEASURE (QMS)	N	2	2	4	4			
	0		MINUTIAE TYPE (MNT)	A	1	4	4	4			
	ۻ		MINUTIAE INDEX AND RIDGE COUNT OCTANT 0 (NNNCC) (MRO)	N	5	5	4	4			
	ۻ		MINUTIAE INDEX AND RIDGE COUNT OCTANT 1 (NNNCC) (MRO)	N	5	5	4	1			
	ۻ		MINUTIAE INDEX AND RIDGE COUNT OCTANT 2 (NNNCC) (MRO)	N	5	5	4	1			
	ۻ		MINUTIAE INDEX AND RIDGE COUNT OCTANT 3 (NNNCC) (MRO)	N	5	5	4	1			
	ۼ		MINUTIAE INDEX AND RIDGE COUNT OCTANT 4 (NNNCC) (MRO)	N	5	5	4	4			
	C 4		MINUTIAE INDEX AND RIDGE COUNT OCTANT 5 (NNNCC) (MRO)	N	5	5	4	4			
	₩		MINUTIAE INDEX AND RIDGE COUNT OCTANT 6 (NNNCC) (MRO)	N	5	5	4	1			

I

J-51

ion Field No.	Field Name	Character	Field			rences	Max. No.	Example Data	Special
		Type	P	er	0000		of Bytes	Example Bata	Character
			Occur	rence			Including		Allowed
							Character		
							Number		
	MINUTIAE INDEX AND RIDGE COUNT OCTANT 7 (NNNCC)	N	5	5	4	4			
		N	8	8	θ	1			
			COUNT OCTANT 7 (NNNCC) (MRO) OCTANT RESIDUALS N	Minutrae index and ridge M COUNT OCTANT 7 (NNNCC) (MRO) 5 OCTANT RESIDUALS N	COUNT OCTANT 7 (NNNCC) (MRO) OCTANT RESIDUALS N 8 8	MINUTIAE INDEX AND RIDGE COUNT OCTANT 7 (NNNCC) (MRO) OCTANT RESIDUALS N 5 5 1	MINUTIAE INDEX AND RIDCE COUNT OCTANT 7 (NNNCC) (MRO) N 5 5 1 OCTANT RESIDUALS N 8 8 0 1	Minutiae index and Ridge count octant 7 (NNNCC) (MRO) OCTANT RESIDUALS Max. Max. Max.	MINUTIAE INDEX AND RIDCE (OUNT-OCTANT-7 (NNNCC) (MRO) N 5 5 1 1 OCTANT RESIDUALS N 8 8 9 1

J-52

<u> </u>	Table J-2 - Type-9 Record Hierarchical Model for XML Encoding							
lement Tag	XML Representation	Min	Ma					
	<itl:packageminutiaerecord></itl:packageminutiaerecord>		_					
<u> </u>	<pre><ansi-nist:recordcategorycode></ansi-nist:recordcategorycode></pre>	1						
DC 9.002	<pre><ansi-nist:imagereferenceidentification>_</ansi-nist:imagereferenceidentification></pre>	1						
	<nc:identificationid></nc:identificationid>		_					
MP 9.003	<ansi-nist:minutiaeimpressioncapturecategorycode></ansi-nist:minutiaeimpressioncapturecategorycode>	1						
MT 9.004		<u>1</u>						
	<pre></pre>	<u>0</u>						
OI 9.300	<ansi-nist:frictionridgeimageregionofinterest></ansi-nist:frictionridgeimageregionofinterest>	1						
<u>EWI</u>		1						
<u>EHI</u>	<ansi-nist:imagesegmentheightmeasure></ansi-nist:imagesegmentheightmeasure>	<u>1</u>						
<u>EHO</u>	<ansi-nist:imagesegmenthorizontaloffsetmeasure></ansi-nist:imagesegmenthorizontaloffsetmeasure>	<u>0</u>						
EVO	<ansi-nist:imagesegmentverticaloffsetmeasure></ansi-nist:imagesegmentverticaloffsetmeasure>	<u>0</u>						
ROP	<ansi-nist:imagesegmentpolygon></ansi-nist:imagesegmentpolygon>	<u>0</u>						
_	<pre><ansi-nist:imagesegmentvertex></ansi-nist:imagesegmentvertex></pre>	<u>3</u>	9					
<u>HPO</u>	<ansi-nist:imagelocationhorizontalcoordinatemeasure></ansi-nist:imagelocationhorizontalcoordinatemeasure>	1						
VPO	<ansi-nist:imagelocationverticalcoordinatemeasure></ansi-nist:imagelocationverticalcoordinatemeasure>	1						
RT 9.301	<ansi-nist:fingerprintimagefingerprintorientation></ansi-nist:fingerprintimagefingerprintorientation>	0						
EOD	<ansi-nist:orientationanglevalue></ansi-nist:orientationanglevalue>	1						
EUC	<ansi-nist:orientationangleuncertaintyvalue></ansi-nist:orientationangleuncertaintyvalue>	0						
PP 9.302	<ansi-nist:minutiaefingerlocation></ansi-nist:minutiaefingerlocation>	1	*					
FGP	<ansi-nist:fingerpositioncode></ansi-nist:fingerpositioncode>	1	_					
FSM	<ansi-nist:segmentlocationcode></ansi-nist:segmentlocationcode>	0						
OCF	<ansi-nist:fingerprintoffcentercode></ansi-nist:fingerprintoffcentercode>	0						
SGP	<ansi-nist:imagesegmentpolygon></ansi-nist:imagesegmentpolygon>	0						
00,	<ansi-nist:imagesegmentvertex></ansi-nist:imagesegmentvertex>	3	9					
HPO		1						
VPO	<ansi-nist:imagelocationhorizontalcoordinatemeasure></ansi-nist:imagelocationhorizontalcoordinatemeasure>	1						
PP 9.302	<ansi-nist:minutiaepalmlocation></ansi-nist:minutiaepalmlocation>	1	*					
FGP	<a>sansi-nist:PalmPositionCode>	1	_					
SGP	<pre><ansi-nist:imagesegmentpolygon></ansi-nist:imagesegmentpolygon></pre>	0						
<u>307</u>	<pre> cansi-nist:ImageSegmentVertex></pre>	3	9					
HPO	<ansi-nist:imagelocationhorizontalcoordinatemeasure></ansi-nist:imagelocationhorizontalcoordinatemeasure>	1	<u> </u>					
VPO	<pre><ansi-nist:imagelocationhorizontalcoordinatemeasure></ansi-nist:imagelocationhorizontalcoordinatemeasure></pre>	1						
PP 9.302	<ansi-nist:minutiaeplantarlocation></ansi-nist:minutiaeplantarlocation>	1	*					
FGP	<pre></pre>	1						
SGP	<pre></pre>	0						
365	calibration-list-linageSegmentVertex>	3	9					
HDO	<a>ansi-nist:ImageSegmentVertex>	1	_					
HPO VBO	<ansi-nist:imagelocationhorizontalcoordinateweasure></ansi-nist:imagelocationhorizontalcoordinateweasure>	1						
<u>VPO</u> AT 9.307	<ansi-nist:fingerprintpatternclassification></ansi-nist:fingerprintpatternclassification>	0						
		1						
GCF	<ansi-nist:fingerprintpatterngeneralclasscode></ansi-nist:fingerprintpatterngeneralclasscode>							
<u>SUB</u>	<ansi-nist:fingerprintpatternsubclasscode></ansi-nist:fingerprintpatternsubclasscode>	0						
WDR	<ansi-nist:fingerprintpatternwhorldeltarelationshipcode></ansi-nist:fingerprintpatternwhorldeltarelationshipcode>	0						
<u>QM 9.316</u>	<ansi-nist:imagequality></ansi-nist:imagequality>	0						
QAP	<ansi-nist:qualityalgorithmproductidentification></ansi-nist:qualityalgorithmproductidentification>	<u>1</u>						

Formatted Table

IAFIS-DOC-01078-9.23 Draft

lement Tag	XML Representation	Min	Ma
QVU	<pre><ansi-nist:qualityvalue></ansi-nist:qualityvalue></pre>	1	IVICA
QAV	<pre></pre>	1	
	<pre></pre>	<u> </u>	
OR 9.320	<a><a><a><a><a><a><a><a><a><a><a><a><a><	0	- 1
1	<pre> <ansi-nist: imdiaecore=""> </ansi-nist:></pre> <ansi-nist: magelocationhorizontalcoordinatemeasure=""></ansi-nist:>	1	
<u>CXC</u>	<pre><ansi-nist.imagelocationhonzontaicoordinatemeasure> <ansi-nist.imagelocationverticalcoordinatemeasure></ansi-nist.imagelocationverticalcoordinatemeasure></ansi-nist.imagelocationhonzontaicoordinatemeasure></pre>	1	_
<u>CYC</u>		0	
<u>CDI</u>	<ansi-nist:minutiaecoredirectionmeasure></ansi-nist:minutiaecoredirectionmeasure>	0	
<u>RPU</u>	<ansi-nist:imagelocationuncertaintyradiusmeasure></ansi-nist:imagelocationuncertaintyradiusmeasure>	0	
	<pre><ansi-nist:minutiaecoredirectionuncertaintyvalue></ansi-nist:minutiaecoredirectionuncertaintyvalue></pre>		
EL 9.321	<ansi-nist:minutiaedelta></ansi-nist:minutiaedelta>	<u>0</u>	1
<u>DXC</u>	<ansi-nist:imagelocationhorizontalcoordinatemeasure></ansi-nist:imagelocationhorizontalcoordinatemeasure>	1	
DYC	<ansi-nist:imagelocationverticalcoordinatemeasure></ansi-nist:imagelocationverticalcoordinatemeasure>	<u>1</u>	
DUP	<ansi-nist:minutiaedeltadirectionupmeasure></ansi-nist:minutiaedeltadirectionupmeasure>	<u>0</u>	
DLF	<ansi-nist:minutiaedeltadirectionleftmeasure></ansi-nist:minutiaedeltadirectionleftmeasure>	<u>0</u>	
<u>DRT</u>	<pre><ansi-nist:minutiaedeltadirectionrightmeasure></ansi-nist:minutiaedeltadirectionrightmeasure></pre>	<u>0</u>	
<u>DTP</u>	<pre><ansi-nist:minutiaedeltacategorycode></ansi-nist:minutiaedeltacategorycode></pre>	<u>0</u>	
<u>RPU</u>		<u>0</u>	
DUU		<u>0</u>	
DUL	<ansi-nist:minutiaedeltadirectionleftuncertaintyvalue></ansi-nist:minutiaedeltadirectionleftuncertaintyvalue>	<u>0</u>	
DUR	<ansi-nist:minutiaedeltadirectionrightuncertaintyvalue></ansi-nist:minutiaedeltadirectionrightuncertaintyvalue>	<u>0</u>	
IIN 9.331	<ansi-nist:efsminutia></ansi-nist:efsminutia>	<u>0</u>	99
<u>MXC</u>	<ansi-nist:imagelocationhorizontalcoordinatemeasure></ansi-nist:imagelocationhorizontalcoordinatemeasure>	1	
MYC	<ansi-nist:imagelocationverticalcoordinatemeasure></ansi-nist:imagelocationverticalcoordinatemeasure>	1	
MTD	<ansi-nist:imagelocationthetaanglemeasure></ansi-nist:imagelocationthetaanglemeasure>	1	
MTY	<ansi-nist:efsminutiacategorycode></ansi-nist:efsminutiacategorycode>	<u>1</u>	
<u>MRU</u>	<ansi-nist:imagelocationuncertaintyradiusmeasure></ansi-nist:imagelocationuncertaintyradiusmeasure>	<u>0</u>	
<u>MDU</u>		<u>0</u>	
FD 9.350	<pre><ansi-nist:minutiaefeaturedetection></ansi-nist:minutiaefeaturedetection></pre>	<u>0</u>	9
<u>FIE</u>		1	
FME	<ansi-nist:minutiaefeaturedetectionmethodcode></ansi-nist:minutiaefeaturedetectionmethodcode>	1	
FAV	<ansi-nist:minutiaealgorithmvendoridentification></ansi-nist:minutiaealgorithmvendoridentification>	0	
	<nc:identificationid></nc:identificationid>		
FAL	<ansi-nist:minutiaealgorithmidentification></ansi-nist:minutiaealgorithmidentification>	0	
	<nc:identificationid></nc:identificationid>		
_	<ansi-nist:minutiaeexaminer></ansi-nist:minutiaeexaminer>	0	-
-	<nc:personname></nc:personname>	0	
EGN	<nc:persongivenname></nc:persongivenname>	0	
ESN	<nc:personsurname></nc:personsurname>	0	
	<ansi-nist:minutiaeexamineraffiliation></ansi-nist:minutiaeexamineraffiliation>	0	
EAF	<pre></pre>	0	
EAF EMT	<a>sansi-nist:MinutiaeFeatureDetectionDateTime>	0	+
	<pre> cansi-institutidaer eardireDetectionDate rime></pre>	<u>U</u>	+
		0	
<u>NTS</u>	<pre><ansi-nist:minutiaecommenttext></ansi-nist:minutiaecommenttext></pre>		
OM 9.351	<ansi-nist:minutiaecommenttext></ansi-nist:minutiaecommenttext>	0	•
<u>PF 9.361</u>	<ansi-nist:minutiaefeaturecorrespondence> <ansi-nist:minutiaefeatureidentification></ansi-nist:minutiaefeatureidentification></ansi-nist:minutiaefeaturecorrespondence>	<u>0</u> 1	12

Formatted Table

IAFIS-DOC-01078-9.23 Draft

<u> </u>	Table J-2 - Type-9 Record Hierarchical Model for XML Encoding							
Element Tag	XML Representation	Min	Max					
	<pre><nc:identificationid></nc:identificationid></pre>							
<u>TOC</u>		<u>1</u>	1					
<u>CFN</u>		<u>0</u>	1					
<u>FOC</u>	<ansi-nist:minutiaefeaturereferenceidentification></ansi-nist:minutiaefeaturereferenceidentification>	<u>0</u>	1					
	<nc:identificationid></nc:identificationid>							
CXC	<ansi-nist:imagelocationhorizontalcoordinatemeasure></ansi-nist:imagelocationhorizontalcoordinatemeasure>	<u>0</u>	1					
CYC	<ansi-nist:imagelocationverticalcoordinatemeasure></ansi-nist:imagelocationverticalcoordinatemeasure>	<u>0</u>	1					
<u>COC</u>	<pre><ansi-nist:minutiaecommenttext></ansi-nist:minutiaecommenttext></pre>	<u>0</u>	1					
<u>SIM 9.372</u>	<ansi-nist:frictionridgeskeletonizedimagebinaryobject></ansi-nist:frictionridgeskeletonizedimagebinaryobject>	<u>0</u>	1					
_	<pre><ebts:minutiae></ebts:minutiae></pre>	<u>1</u>	1					
FGN 9.014	<ansi-nist:minutiaefingerpositioncode></ansi-nist:minutiaefingerpositioncode>	<u>1</u> 0	1					
_	<pre><ebts:minutiaefbistandard></ebts:minutiaefbistandard></pre>	1	1					
MAT 9.023	<pre><ebts:minutiadetail></ebts:minutiadetail></pre>	1	254					
MDX 9.023A	<ansi-nist:minutialdentification></ansi-nist:minutialdentification>	1	1					
	<nc:identificationid></nc:identificationid>							
XYT 9.023B	<ansi-nist:positionhorizontalcoordinatevalue></ansi-nist:positionhorizontalcoordinatevalue>	1	1					
	<ansi-nist:positionverticalcoordinatevalue></ansi-nist:positionverticalcoordinatevalue>	1	1					
1 -	<ansi-nist:positionthetaanglemeasure></ansi-nist:positionthetaanglemeasure>	1	1					
QMS 9.023C	<ansi-nist:minutiaqualityvalue></ansi-nist:minutiaqualityvalue>	1	1					
MRO 9.023E-L	<ebts:minutiaridgecount></ebts:minutiaridgecount>	8	8					
	<ansi-nist:ridgecountreferenceidentification></ansi-nist:ridgecountreferenceidentification>	1	1					
-	<nc:identificationid></nc:identificationid>							
-	<ansi-nist:ridgecountvalue></ansi-nist:ridgecountvalue>	1	1					
-	<pre><ebts:minutiaoctantnumeric></ebts:minutiaoctantnumeric></pre>	1	1					
RSO 9.023M	ebts:MinutiaOctantResidualNumeric>	0	1					
MNT 9.023D	<ebts:minutiatypecode></ebts:minutiatypecode>	0	1					
NMN 9.015	<ansi-nist:minutiaequantity></ansi-nist:minutiaequantity>	1	1					
FCP 9.016	<pre><ebts:minutiaereadingsystem></ebts:minutiaereadingsystem></pre>	1	1					
VEN 9.016A	<pre><ansi-nist:readingsystemname></ansi-nist:readingsystemname></pre>	1	1					
VID 9.016B	<ansi-nist:readingsystemsubsystemidentification></ansi-nist:readingsystemsubsystemidentification>	1	1					
	<nc:identificationid></nc:identificationid>							
<u>MET 9.016C</u>	<pre><ebts:readingsystemcodingmethodcode></ebts:readingsystemcodingmethodcode></pre>	1	1					
AFV 9.013	<pre><nc:binarybase64object></nc:binarybase64object></pre>	0 ^V	1					
COF 9.019	<pre><ebts:minutiacoordinateoffsets></ebts:minutiacoordinateoffsets></pre>	0	1					
XYP 9.019A	<pre><ebts:offsetupperleftcoordinates></ebts:offsetupperleftcoordinates></pre>	1	1					
<u>X11 3.013A</u>	<a>sinit: PositionHorizontalCoordinateValue>	1	1					
	<ansi-nist:positionverticalcoordinatevalue></ansi-nist:positionverticalcoordinatevalue>	1	1					
XYP 9.019B	<ebts:offsetcenterofrotation></ebts:offsetcenterofrotation>	0	-					
<u>XII 3.013D</u>	<pre></pre>	1	1					
	<pre></pre>	1	1					
	<pre></pre>	0	1					
<u>XYP 9.019D</u>	<pre><ebts:offsettranslatedcenterofrotation></ebts:offsettranslatedcenterofrotation></pre>	0	1					
<u>AIF 3.019D</u>	<pre> <ebis:onsermansatedcenteronotation2 <ansi-nist:positionhorizontalcoordinatevalue=""></ebis:onsermansatedcenteronotation2></pre>	1	1					
	<a>sinist-nist: Ostion Infi20ntaleOordinateValue>	1	1					
XYP 9.019E	<pre><ebts:offsettranslatedupperleftcoordinates></ebts:offsettranslatedupperleftcoordinates></pre>	0	1					
<u>x TP 9.019E</u>	<pre> <ebis:onsermansatedopperlencoordinates> </ebis:onsermansatedopperlencoordinates></pre>	1	1					

Formatted Table

IAFIS-DOC-01078-9.23 Draft

	Table J-2 - Type-9 Record Hierarchical Model for XML Encoding		-
Element Tag	XML Representation	Min	Max
_	<ansi-nist:positionverticalcoordinatevalue></ansi-nist:positionverticalcoordinatevalue>	1	1
ROV 9.018	<ebts:minutiapolygonalverticespositions></ebts:minutiapolygonalverticespositions>	<u>0</u>	1
_	<itl:positionpolygonvertex></itl:positionpolygonvertex>	<u>3</u>	8
_	<ansi-nist:positionhorizontalcoordinatevalue></ansi-nist:positionhorizontalcoordinatevalue>	1	1
_	<ansi-nist:positionverticalcoordinatevalue></ansi-nist:positionverticalcoordinatevalue>	1	1
<u>CRA 9.021</u>	<ebts:minutiaefingercoreattributeposition></ebts:minutiaefingercoreattributeposition>	<u>0</u>	2
<u>DID 9.021B</u>	<pre><ansi-nist:positiondirectiondegreevalue></ansi-nist:positiondirectiondegreevalue></pre>	<u>1</u>	1
XYM 9.021A	<ansi-nist:positionhorizontalcoordinatevalue></ansi-nist:positionhorizontalcoordinatevalue>	<u>1</u>	1
<u>PUM 9.021C</u>	<pre><ansi-nist:positionuncertaintyvalue></ansi-nist:positionuncertaintyvalue></pre>	<u>1</u>	1
<u>XYM 9.021A</u>	<pre><ansi-nist:positionverticalcoordinatevalue></ansi-nist:positionverticalcoordinatevalue></pre>	1	1
DLA 9.022	<ebts:minutiaefingerdeltaattributeposition></ebts:minutiaefingerdeltaattributeposition>	<u>0</u>	2
<u>DID 9.022B</u>	<pre><ansi-nist:positiondirectiondegreevalue></ansi-nist:positiondirectiondegreevalue></pre>	<u>1</u>	1
DID 9.022C	<pre><ansi-nist:positiondirectiondegreevalue></ansi-nist:positiondirectiondegreevalue></pre>	<u>1</u>	1
<u>DID 9.022D</u>	<pre><ansi-nist:positiondirectiondegreevalue></ansi-nist:positiondirectiondegreevalue></pre>	<u>1</u>	1
<u>XYM 9.022A</u>	<ansi-nist:positionhorizontalcoordinatevalue></ansi-nist:positionhorizontalcoordinatevalue>	1	
<u>PUM 9.022E</u>	<pre><ansi-nist:positionuncertaintyvalue></ansi-nist:positionuncertaintyvalue></pre>	1	1
<u>XYM 9.022A</u>	<pre><ansi-nist:positionverticalcoordinatevalue></ansi-nist:positionverticalcoordinatevalue></pre>	1	1
APC 9.017	<ebts:minutiaefingerpattern></ebts:minutiaefingerpattern>	<u>0</u>	
APAT 9.017A	<ebts:fingerprintpatternclassificationcode></ebts:fingerprintpatternclassificationcode>	<u>1</u>	1
<u>RCN1 9.017B</u>	<pre><ansi-nist:ridgecountvalue></ansi-nist:ridgecountvalue></pre>	<u>0</u>	
RCN2 9.017C	<pre><ansi-nist:ridgecountvalue></ansi-nist:ridgecountvalue></pre>	<u>0</u>	1
OHQ 9.024	<ebts:minutiacharacterizationqualityvalue></ebts:minutiacharacterizationqualityvalue>	0	1
CLQ 9.025	<pre><ebts:minutiaclassifierqualityvalue></ebts:minutiaclassifierqualityvalue></pre>	0	1
ORN 9.020	<ansi-nist:positionuncertaintyvalue></ansi-nist:positionuncertaintyvalue>	1 ^L	1

Formatted Table

In the presence of field 9.013, only fields 9.001-9.004 are Mandatory; all other fields are optional.
 Optional for Single-finger Latent Search Requests
 Mandatory for Latent Records Only.

Table J-3 _Type	a-9 Record Hierarchical Model for XML Encoding		
Element Tag	XML Representation	Min	Max
-	<itl:packageminutiaerecord></itl:packageminutiaerecord>	-	-
RCC		1	4
IDC 9.002		1	4
-	<pre><nc:identificationid></nc:identificationid></pre>	-	-
IMP 9.003	<ansi-nist:minutiaeimpressioncapturecategorycode></ansi-nist:minutiaeimpressioncapturecategorycode>	4	4
FMT 9.004		4	4
-	<-ebts:Minutiae>	4	4
FGN 9.014	ansi nist:MinutiaeFingerPositionCode>	1 ⁴⁵	4

45 -Optional for Single-finger Latent Search Requests

IAFIS-DOC-01078-9.23 Draft

Element Tag	XML Representation	Min	Max				
_							
MAT 9.023		4	254				
MDX 9.023A		4	4				
-		-	-				
XYT 9.023B		4	4				
-		1	4				
-		4	+				
QMS 9.023C	<pre></pre>	4	4				
MRO 9.023E-L	< <u>ebts:MinutiaRidgeCount></u>	8	8				
-		4	4				
-	<nc:identificationid></nc:identificationid>	-	-				
-	<pre></pre>	4	4				
-	<ebts:minutiaoctantnumeric></ebts:minutiaoctantnumeric>	4	4				
RSO 9.023M		0	4				
MNT 9.023D		0	4				
NMN 9.015	<pre></pre>	4	4				
FCP 9.016		4	4				
VEN 9.016A		4	4				
VID 9.016B	<pre><ansi-nist:readingsystemsubsystemidentification></ansi-nist:readingsystemsubsystemidentification></pre>	4	4				
-	<nc:identificationid></nc:identificationid>	-	-				
MET 9.016C		4	4				
AFV 9.013		0^{16}	4				
COF 9.019		θ	4				
XYP 9.019A		1	4				
-		4	4				
_		4	4				
XYP 9.019B		θ	4				
-		1	+				
_		1	4				
THET 9.019C		0	+				
XYP 9.019D		0	4				
-	<a>ansi-nist:PositionHorizontalCoordinateValue>	4	+				
_	<pre></pre>	1	1				
XYP 9.019E		θ	4				
-		4	1				
-	<pre></pre>	4	+				
ROV 9.018		θ	1				
-	<pre></pre>	3	8				
	<asin of="" second="" second<="" td="" the="" year=""><td>4</td><td>4</td></asin>	4	4				
		т 1	т 4				
- CRA 9.021		+ θ	+ 2				
DID 9.021B		0	±				
XYM 9.021A		0	+				

¹⁶ In the presence of field 9.013, only fields 9.001-9.004 are Mandatory; all other fields are optional.

IAFIS-DOC-01078-9.23 Draft

Table J-3 _Typ	e-9 Record Hierarchical Model for XML Encoding		
Element Tag	XML Representation	Min	Max
PUM 9.021C	<pre><ansi-nist:positionuncertaintyvalue></ansi-nist:positionuncertaintyvalue></pre>	θ	4
XYM 9.021A	<pre></pre>	θ	4
DLA 9.022		θ	2
DID 9.022B		θ	4
DID 9.022C	<ansi-nist:positiondirectiondegreevalue></ansi-nist:positiondirectiondegreevalue>	θ	4
DID 9.022D		θ	4
XYM 9.022A		θ	4
PUM 9.022E		θ	4
XYM 9.022A		θ	4
APC 9.017		θ	3
APAT 9.017A	<ebts:fingerprintpatternclassificationcode></ebts:fingerprintpatternclassificationcode>	4	4
RCN1 9.017B	<pre></pre>	θ	4
RCN2 9.017C	<pre> <ansi-nist:ridgecountvalue></ansi-nist:ridgecountvalue></pre>	θ	4
CHQ 9.024		θ	4
CLQ 9.025	<ebts:minutiaclassifierqualityvalue></ebts:minutiaclassifierqualityvalue>	θ	4
ORN 9.020	(ansi nist: Position Uncertainty Value)	4 ⁴⁷	4

17-Mandatory for Latent Records Only.

IAFIS-DOC-01078-9.23 Draft

APPENDIX J REFERENCE NOTES

- 1.– If tagged field 9.017 "APC" is present, at least one pattern classification must be provided. Up to two additional reference classes may be provided for a maximum of three total possible patterns.
- 2.– If no rotation has been applied, the second, third, and fourth information item positions may be empty, but the intervening ^U/_S separators must remain.
- 3.– If no second sub-image is generated, the fifth information item position may be empty.
- 4.– Maximum of two cores reported.– If only one core, the first subfield shall be terminated with the ^G_S separator instead of the ^R_S separator, and the second subfield shall be deleted.
- 5.– Maximum of two deltas reported.– If only one delta, the first subfield shall be terminated with the $\frac{G}{S}$ separator instead of the $\frac{R}{S}$ separator, and the second subfield shall be deleted.
- 6.- Mandatory only for multiple-finger latent search request to specify the finger characterized herein.

7.– Tagged field 9.04='U' indicates that a Native Mode AFIS/FBI format is being provided in this Type-9 record.– If the AFV field (9.013) is not present, the following ANSI/NIST-ITL standard Type-9 record will be parsed for sufficient features information.– The Type-9 in Table J-1 defines the ANSI/NIST-ITL standard logical record sequence for a native mode tenprint search request.– "9.001:" + LEN + $\langle GS \rangle$ + "9.002:" + IDC + $\langle GS \rangle$ + "9.003:" + IMP + $\langle GS \rangle$ + "9.004:" + FMT + ($\langle GS \rangle$ + "9.013:" + AFV) + $\langle GS \rangle$ + "9.014:" + FGN + $\langle GS \rangle$ + "9.015:" + NMN + $\langle GS \rangle$ + "9.016:" + FCP + ($\langle GS \rangle$ + "9.017:" + APC) + ($\langle GS \rangle$ + "9.019:" + COF) + $\langle GS \rangle$ + "9.021:" + CRA + $\langle GS \rangle$ + "9.022:" + DLA + $\langle GS \rangle$ + "9.023:" + MAT + ($\langle GS \rangle$ + "9.024:" + CHQ) + ($\langle GS \rangle$ + "9.022:" + DLA + $\langle GS \rangle$ - "1DC + $\langle GS \rangle$ + "9.003:" + IMP + $\langle GS \rangle$ + "9.024:" + CHQ) + ($\langle GS \rangle$ + "9.022:" + DLA + $\langle GS \rangle$ + "9.023:" + MAT + ($\langle GS \rangle$ + "9.001:" + LEN + $\langle GS \rangle$ + "9.002:" + IDC + $\langle GS \rangle$ + "9.003:" + IMP + $\langle GS \rangle$ + "9.004:" + FMT + ($\langle GS \rangle$ + "9.013:" + AFV) + $\langle GS \rangle$ + "9.014:" + FGN + $\langle GS \rangle$ + "9.015:" + NMN + $\langle GS \rangle$ + "9.013:" + AFV) + $\langle GS \rangle$ + "9.014:" + FGN + $\langle GS \rangle$ + "9.015:" + NMN + $\langle GS \rangle$ + "9.013:" + AFV) + $\langle GS \rangle$ + "9.014:" + FGN + $\langle GS \rangle$ + "9.015:" + NMN + $\langle GS \rangle$ + "9.013:" + AFV) + $\langle GS \rangle$ + "9.014:" + FGN + $\langle GS \rangle$ + "9.015:" + NMN + $\langle GS \rangle$ + "9.016:" + FCP + ($\langle GS \rangle$ + "9.014:" + FGN + $\langle GS \rangle$ + "9.015:" + NMN + $\langle GS \rangle$ + "9.016:" + FCP + ($\langle GS \rangle$ + "9.017:" + APC) + ($\langle GS \rangle$ + "9.018:" + ROV) + ($\langle GS \rangle$ + "9.019:" + COF) + $\langle GS \rangle$ + "9.020:" + ORN + $\langle GS \rangle$ + "9.018:" + ROV) + ($\langle GS \rangle$ + "9.019:" + COF) + $\langle GS \rangle$ + "9.023:" + MAT + $\langle FS \rangle$.

8.– This field is optional if the feature vector, field 9.013, has been provided.

9.- This field is required when special values for missing or omitted data is specified.

-<u>Sep. 12July 8May 1327</u>, 2011

APPENDIX K - DESCRIPTORS AND FIELD EDIT SPECIFICATIONS FOR TYPE-10 LOGICAL RECORDS

Type-10 records shall contain facial and/or SMT image data and related ASCII information pertaining to the specific image contained in this record.–_It shall be used to exchange both grayscale and color image data in a compressed or uncompressed form.–_Appendix K provides the <u>Photo/SMT</u> Type-10 image record field descriptions. For complete description of the Type-10 record fields, see ANSI/NIST-ITL <u>1–2007</u>.

- 1.- DOA must be present to obtain a specific set of photos, otherwise the latest set of photos will be sent.
- 2.- CRI field required only for a photo delete request.
- 3.-_ Response code will contain a value to indicate the condition of the request "Y" for successful, "N" for rejected.
- 4.- DOA must be present to request a delete action.
 - 5.– FBI <u>number (UCN)</u> is mandatory in the Type-2 record if the photo requested is associated with a<u>n existing criminal</u> record.
 - 6. <u>UCN is mandatory in the Type 2 record if the photo requested is associated with other than a criminal record (*e.g.*, civil record), but optionally may contain an FBI number.</u>

IAFIS-DOC-01078-9.23 Draft

<u>Sep. 12July 8May 1327</u>, 2011

		Ta	ble K-1 Field List for Typ	e-10 (Subj	ject Photo	o) Logica	l Reco	rds	* *.	0.5", Bottom: 0.5"
Identifier	Condition	Field No.	Field Name	Character Type		ize Per rrence	Occur	rences	Example Data	- \ Formatted Table
					Min	Max.	Min	Max.		
LEN	M	10.001	LOGICAL RECORD LENGTH	N	4	8	1	1	10.001:909 <gs></gs>	
IDC	М	10.002	IMAGE DESIGNATION CHARACTER	N	<u>1</u> 2	<u>2</u> 5	1	1	10.002:0200 <gs></gs>	
IMT	М	10.003	IMAGE TYPE	A <u>S</u>	<u>14</u> 5	<u>11</u> 7	1	1	10.003:FACE <gs></gs>	
SRCORI	М	10.004	SOURCE AGENCY/ORI Originating Agency Identifier Originating Agency Name	<u>SET</u> AN AN	<u>9</u> 10	<u>9</u> 36	$1 \\ \frac{1}{0}$	1 <u>1</u> 1	10.004:NY0303000S <gs></gs>	
PHD	М	10.005	PHOTO DATE	N	9 8	98	1	1	10.005:19960201 <gs></gs>	
HLL	M	10.006	HORIZONTAL LINE LENGTH	N	42	5	1	1	10.006:480 <gs></gs>	
VLL	М	10.007	VERTICAL LINE LENGTH	N	42	5	1	1	10.007:600 <gs></gs>	
SLC	М	10.008	SCALE UNITS	N	21	21	1	1	10.008:0 <gs></gs>	
<u>T</u> HPS	М	10.009	TRANSMITTED HORIZONTAL PIXEL SCALE	N	2 <u>1</u>	5	1	1	10.009:01 <gs></gs>	
<u>T</u> VPS	М	10.010	TRANSMITTED VERTICAL PIXEL SCALE	N	2 <u>1</u>	5	1	1	10.010:01 <gs></gs>	
CGA	М	10.011	COMPRESSION ALGORITHM	AN	34	56	1	1	10.011:JPEGB <gs></gs>	
CSP	М	10.012	COLOR SPACE	A	<u>3</u> 4	45	1	1	10.012:YCC <gs></gs>	1
SAP 2	C 2	10.013	SUBJECT ACQUISITION PROFILE	N	12	<u>32</u> 4	1	1	10.013:11 <gs></gs>	1
SHPS	0	10.016	SCAN HORIZONTAL PIXEL SCALE	N	12	4 5 5	0	1	10.016: <gs></gs>	
SVPS	0	10.017	SCAN VERTICAL PIXEL SCALE	N	12	45 5	0	1	10.017: <gs></gs>	
POS	0	10.020	SUBJECT POSE	A	<u>1</u> 2	<u>1</u> 2	0	1	10.020:L <gs></gs>	
POA	0	10.021	POSE OFFSET ANGLE	N <u>S</u>	<u>1</u> 2	<u>4</u> 5	0	1	10.021:45 <gs></gs>	
PXS	0	10.022	PHOTO DESCRIPTION18	A	4	21	0	9	10.022:GLASSES <gs></gs>	
PAS	0	10.023	PHOTO ACQUISITION SOURCE Photo Attribute Code Vendor-specific Description	A <u>SET</u> <u>AS</u> <u>ANS</u>	<u>6</u> 7 1	1 <u>3514</u> 64	0 1 0	1 <u>1</u> 1	10.023: <gs></gs>	
SQS	0	10.024	SUBJECT OUALITY SCORES <u>Ouality Value</u> <u>Algorithm Vendor Identification</u> <u>Algorithm Produce Identification</u>	<u>SET</u> N H N	10 4	35 <u>4</u> 5	0 <u>1</u> <u>1</u>	9 1 1	10.024: <gs></gs>	

¹⁸ <u>Deprecated – Not to be used in new transactions</u>. IAFIS-DOC-01078-9.2<u>3 Draft</u>

K-2 1327, 2011

Sep. 12July 8May

Formatted: Font: 9 pt

Identifier	Condition	Field	Table K-1 Field List for Type-10 (Sector			• • •															
	ier Condition Field No.		Condition	Condition	Condition	Condition	Condition	Contantion						Field Name	Character Type		Size Per Irrence	Occu	rences	Example Data	
					Min	Мах.	Min	Max.													
SPA	0	10.025	SUBJECT POSE ANGLES YAW Angle Pitch Angle Roll Angle Uncertainty in Degrees for YAW Uncertainty in Degrees for Pitch	SET NS NS N N	9 1 1 1 1 1 1	23 4 3 4 2 2	0 1 1 0 0	1 1 1 1 1	10.025: <gs></gs>												
21/2	0	10.00/	Uncertainty in Degrees for Roll	N	1	<u> </u>	0	1	10.00/ 00												
SXS SEC	0	10.026	SUBJECT FACIAL DESCRIPTION SUBJECT EYE COLOR	A	<u>3</u> 6	2 <u>0</u> 1	0	50	10.026: <gs> 10.027:<gs></gs></gs>												
SEC	0	10.027	SUBJECT EYE COLOR SUBJECT HAIR COLOR	A	<u>3</u> 4 34	<u>3</u> 4 38	0	1	10.027: <gs> 10.028:<gs></gs></gs>												
SFP	0	10.028	SUBJECT FEATURE POINTS Feature Point Type	<u>SET</u> N	<u>3</u> 4 10	<u>38</u> 18	0	88	10.028: <gs></gs>												
			Feature Point Code X Coordinate Y Coordinate	ANS N	$\frac{\frac{3}{1}}{\frac{1}{1}}$	<u>5</u> 5	1 1 1	$\frac{\frac{1}{1}}{\frac{1}{1}}$													
DMM	0	10.030	DEVICE MONITORING MODE	Ā	78	101	0	1	10.030: <gs></gs>												
TMC	<u>0</u>	10.031	TIERED MARKUP COLLECTION	N	1	3	<u>0</u>	1													
<u>3DF</u>	<u>0</u>	<u>10.032</u>	3D FACIAL FEATURE POINTS Feature Point Type Feature Point Code X Coordinate Y Coordinate Z Coordinate	SET N ANS N N N	1 <u>3</u> 111	1 <u>45</u> 5 5 5 5	0 1 1 1 1 1	88 1 1 1 1 1 1													
FEC	<u>0</u>	10.033	FEATURE CONTOURS Feature Contour Code Number of Points (NOP) Horizontal Pixel Offset Vertical Pixel Offset	<u>SET</u> <u>A</u> N N N	$\frac{\frac{4}{1}}{\frac{1}{1}}$	<u>14</u> <u>2</u> <u>5</u> <u>5</u>	0 1 3 3	<u>12</u> <u>1</u> <u>NOP</u> <u>NOP</u>													
		10.03 <u>4</u> 4 - 10.03 <u>7</u> 9	Reserved for future use by ANSI/NIST-ITL						← = -	- Formatted Table											
COM	0	10.038	COMMENT	ANS	1	126	0	1													
T <u>10</u>	<u>0</u>	<u>10.039</u>	TYPE-10 REFERENCE NUMBER	N	1	3	<u>0</u>	1													
SMT	C 1	10.040	NCIC DESIGNATION CODE	A <u>N</u>	4 <u>3</u>	<u>1110</u>	1	3	10.040:XXXXX< <gs> +</gs>	- Formatted Table											
SMS	0	10.041	SCAR/MARK/TATTOO SIZE Height Width	SET N N	4 1	4 3 3	0 1	1 <u>1</u> 1	10.041:20 <us>40<gs></gs></us>												

K-3 1327, 2011 Sep. 12July 8May

		Tal	ble K-1 Field List for Ty	pe-10 (Subj	ject Phot	o) Logica	l Reco	ords	4 = -	- Formatted Table
Identifier	Condition	Field No.	Field Name	Character Type		Size Per rrence	Occur	rences	Example Data	
					Min	Мах.	Min.– <u>-</u>	_Max.		
SMD	0	10.042	SMT DESCRIPTORS <u>SMT Code Indicator</u> <u>Tattoo Class</u> <u>Tattoo Subclass</u> <u>Tattoo Description</u>	AN <u>SET</u> A A A ANS	16 3 4 3 1	51 <u>208</u> <u>8</u> <u>9</u> <u>256</u>	0 1 0 0 0	9 <u>1</u> <u>1</u> <u>1</u> <u>1</u>	10.042:TATTOO <us>SYMBO L<us>GANG<us>MS13<gs ></gs </us></us></us>	
COL	0	10.043	TATTOO_COLORS_PRESENT Tattoo Color Code 1 Tattoo Color Code 2 Tattoo Color Code 2 Tattoo Color Code 3 Tattoo Color Code 5 Tattoo Color Code 5 Tattoo Color Code 6	A A A A A A	4 <u>3 3 3 3</u> 3 3 3	21 7 7 7 7 7 7		9 <u>1</u> <u>1</u> <u>1</u> <u>1</u> <u>1</u> <u>1</u> <u>1</u>	10.043:BLACK <gs></gs>	
<u>ITX</u> OCC	<u>0</u> <u>0</u>	<u>10.044</u> <u>10.045</u>	IMAGE TRANSFORM OCCLUSIONS Occlusion Opacity Occlusion Type Number of Points (NOP) Horizontal Pixel Offset Vertical Pixel Offset	A SET A A A N N	<u>1</u> <u>1</u> <u>1</u> <u>1</u> <u>1</u>	<u>11</u> <u>1</u> <u>2</u> <u>5</u> <u>5</u>	0 1 1 2 2	18 16 1 1 <u>1</u> <u>1</u> <u>NOP</u> <u>NOP</u>		
		10.04 <u>6</u> 4 - 10.199 10.200 - 10.9 <u>0098</u> <u>10.901 -</u> 10.998	Reserved for future use by ANSI/NIST-ITL Reserved for user defined fields Reserved for future use by ANSI/NIST-ITL						4	- Formatted Table
DAT	М	10.999	IMAGE DATA	В	2	5,000,000	1	1	10.999:image data <fs> 🖛 – –</fs>	- Formatted Table

K-4 13<u>27</u>, 2011 Sep. 12July 8May

APPENDIX K REFERENCE NOTES

- 1.– SMT (NCIC designation code) is mandatory if the image type is SMT.– The Subject Acquisition Profile (SAP) is a mandatory ASCII text field when field 10.003 contains "FACE".
- -2.-_SAP values of 40 and above are preferred by IAFIS/NGI for facial photo enrollment. See ANSI/NIST-ITL for more definition.

APPENDIX L _- SUMMARY TABLES

This appendix contains summary tables that collect information otherwise dispersed through the EBTS document.—Tables L-1 and L-2 cross-reference all currently used EBTS elements from their Element IDs to their Tag Numbers.—The cross-references appear in two ways.—Table L-1 lists the fields in Element ID order.—Table L-2 lists them in Tag Number order.

In several instances, Tag Numbers shown have alpha suffixes.—These suffixes are given only to make the list complete (*i.e.*, to include subfields as well as simple elements in the list) and to aid in determination of what the parent field is in such cases.—For example, the field tag 2.084A identifies this (FGP) as a subfield of AMP (2.084).—*Under no circumstance is a subfield tag to be used in formatting any legacy EBTS electronic message.*—*Subfields do not have independent tags, either with or without an alpha suffix.*

Tables L-3 and L-4 list record set requirements for each EBTS transaction type.—Table L-3 lists the record set requirements for each type of submission.—Table L-4 lists record set requirements for each response type.—In instances where these requirements differ depending upon which submission the response is made for, several entries will be present.—Note that the Type-4 requirements for tenprint submissions are stated to be 14 while Type-14 is 3.—If fewer images are submitted, each missing image must be noted in the AMP field of the accompanying Type-2 record.—The TPIS and TPFS indicate that N-10 Type-4/14 or Type-9 records, respectively, are to be submitted.—N is the minimum number of fingers required by AFIS for a search, and N = 2 for CJIS. Table L-5 shows the correlation of EBTS TOTs and their responses, including error responses. The columns and values for Table-L-5 were taken from the previous versions of Tables L-3 and L-4 (Tables L-3 and L-4 have been expanded to show separate values for Type-4 and Type-13 records for each TOT).

IAFIS-DOC-01078-9.23 Draft

-<u>Sep. 12July 8May 1327</u>, 2011

Table L-1 Complete Element Cross-Reference List by Element ID

Identity Number Recourser Name Titbd 2052 RECOURSET FOR RAP BACK SERVICE (Forume Capability) Titbd 22011 RAP BACK VERIFICATION STATUS (Forume Capability) Titbd 22015 RAP BACK NERIFICATION STATUS (Forume Capability) Titbd 22015 RAP BACK NERIFICATION ONTE (Forume Capability) Titbd 22020 RAP BACK NERIFICATION ONTE (Forume Capability) Titbd 22020 RAP BACK NERIFICATION ONTE (Forume Capability) ADM 2021 ACTION TO BE TAKEN ACN 2071 ACTION TO BE TAKEN AFM 4024 ATTERNATE FINGERRINT QUALITY METRIC APV 9013 AFIS FEATURE VECTOR AGR 2021 AGE RANGE AKA 2019 ALLASES AMPC 2084 AMPUTATED OR BANDAGED CODE (AMPCD) ANN 1902 ANNOTATED INFORMATION ANN 1902 ANNOTATED INFORMATION ANN 13902 ANNOTATED INFORMATION ANN 14902 ANNOTATED INFORMATION ANN 15902	Element ID	<u>EBTS</u> <u>Tag</u> Number	Element Nome
*thd22011RAP BACK VERIFICATION STATUS (Future Capability)*thd22014RAP BACK ELGIBILITY (Future Capability)*thd22015RAP BACK EXPIRATION DATE (Future Capability)*thd22020RAP BACK RECIPIENT (Future Capability)*thd22020BACK RECIPIENT (Future Capability)DE10.0323D FACIAL FEATURE POINTSACN2071ACTION TO BE TAKENAFM14.024ALTERNATE FINGERRINT OUALITY METRICAFV9.013AFIS FEATURE VECTORAGR2023AGE RANGEAKA2.019ALIASESAMP2.084AMPUTATED OR BANDAGEDANN19.002ANNOTATED INFORMATIONANN19.002ANNOTATED INFORMATIONANC2.017AFISFBI PONTERNEL (AGL)AGE0.017AFISFBI PONTERNEL (AGL)AGE10.022ANOTATED INFORMATIONASC19.95ASSOCIATED CO		· · · · · · · · · · · · · · · · · · ·	
thd2.2014RAP BACK ELIGIBILITY (Future Capability)thd2.2015RAP BACK EXPIRATION DATE (Future Capability)thd2.2020RAP BACK RECIPIENT (future Capability)3DE10.0323D FACIAL FEATURE POINTSACN2.071ACTION TO BE TAKENAFM14.024ALTERNATE FINGERPRINT QUALITY METRICAFY9.013AFIS FEATURE VECTORAGR2.023AGE RANGEAKA2.019ALIASESAMP2.084AMPUTATED OR BANDAGEDANN10.902ANNOTATED INFORMATIONANN13.902ANNOTATED INFORMATIONANN14.902ANNOTATED INFORMATIONANN14.902ANNOTATED INFORMATIONANN14.902ANNOTATED INFORMATIONANN15.902ANNOTATED INFORMATIONANN15.902ANNOTATED INFORMATIONANN15.902ANNOTATED INFORMATIONASC10.995ASSOCIATED CONTEXTASC10.995ASSOCIATED CONTEXTASC13.995ASSOCIATED CONTEXTASC14.995ASSOCIATED CONTEXTASC14.995ASSOCIATED CONTEXTASC15.995ASSOCIATED CONTEXTASC15.995ASSOCIATED CONTEXTASC15.995ASSOCIATED CONTEXTASC15.995ASSOCIATED CONTEXTASC15.995ASSOCIATED CONTEXTASC15.995ASSOCIATED CONTEXTASC15.995ASSOCIATED CONTEXTASC15.995ASSOCIATED CONTEXT			
*thd2.2015RAP BACK EXPIRATION DATE (Future Capability)*thd2.2020RAP BACK RECIPIENT (Future Capability)BDE10.0323D FACIAL FEATURE POINTSACN2.071ACTION TO BE TAKENACN2.071ACTION TO BE TAKENAFM14.024ALTERNATE FINGERRINT OUALITY METRICAFW9.013AFIS FEATURE VECTORAGR2.023AGE RANCEAKA2.019ALLASESAMP2.084AMPUTATED OR BANDAGEDAMPCD2.084B*AMPUTATED OR BANDAGED CODE (AMPCD)ANN10.902ANNOTATED INFORMATIONANN15.902ANNOTATED INFORMATIONANN15.902ANNOTATED INFORMATIONANN15.902ANNOTATED INFORMATIONANC2.047B*ARREST OFFENSE LITERAL (AOL)ACC9.017AFIS/FBI PATTERN CLASSIFICATIONASC10.992ASSOCIATED CONTEXTASC10.992ASSOCIATED CONTEXTASC15.995ASSOCIATED CONTEXTASC15.995ASSOCIATED CONTEXTASC15.995ASSOCIATED CONTEXTASL2.001TRENTICI MAGE AVAILABLE (NGI Increment 3)BIA2.2031#BIOMETRIC IMAGE AVAILABLE (NGI Increment 3)BIA2.2032#BIOMETRIC MAGE DESCRIPTION (NGI Increment 3)BIA2.2032#BIOMETRIC SET IDENTIFIER (NGI Increment 3)BIA2.2032#BIOMETRIC SET IDENTIFIER (NGI Increment 3)BIA2.2032#BIOMETRIC SET IDENTIFIER (NGI Increment 3)BIA2			
thd2.000RAP BACK RECIPIENT (Future Capability)3DF10.0323D FACIAL FEATURE POINTSACN2.071ACTION TO BE TAKENAFM14.024ALTERNATE FINGERPRINT QUALITY METRICAFV9.013AFIS FEATURE VECTORAGR2.022AGE RANGEAKA2.019ALIASESAMP2.084AMPUTATED OR BANDAGEDANPCD2.084B*AMPUTATED OR BANDAGED CODE (AMPCD)ANN10.902ANNOTATED INFORMATIONANN10.902ANNOTATED INFORMATIONANN14.902ANNOTATED INFORMATIONANN15.902ANNOTATED INFORMATIONANN15.902ANNOTATED INFORMATIONANN15.902ANNOTATED INFORMATIONANN15.902ANNOTATED INFORMATIONANN15.902ANNOTATED INFORMATIONANN15.902ANSOTATED INFORMATIONANN15.902ANSOTATED INFORMATIONANN15.902ANSOTATED INFORMATIONACC9.30AREA OF CORRESPONDENCEAOL2.047B*AREST OFFENSE LITERAL (AOL)ASC15.995ASSOCIATED CONTEXTASC14.995ASSOCIATED CONTEXTASL2.047AREST SEGMENT LITERALATN2.066ATTENTION INDICATORATR2.021BIOMETRIC IMAGE AVAILABLE (NGI Increment 3)BIA2.033H*BIOMETRIC IMAGE AVAILABLE (NGI Increment 3)BIA2.0228BIOMETRIC SET IDENTIFIER (NGI Increment 3)BIA2.02204BIOMETRIC SET			
3DE10.0323D FACIAL FEATURE POINTSACN2.071ACTION TO BE TAKENAFM14.024ALTERNATE FINGERRINT OUALITY METRICAFY9.013AFIS FEATURE VECTORAGR2.023AGE RANCEAKA2.019ALLASESAMP2.084AMPUTATED OR BANDAGEDAMPCD2.084B*AMPUTATED OR BANDAGED CODE (AMPCD)ANN10.902ANNOTATED INFORMATIONANN10.902ANNOTATED INFORMATIONANN15.902ANNOTATED INFORMATIONANN15.902ANNOTATED INFORMATIONANN15.902ANNOTATED INFORMATIONANN15.902ANNOTATED INFORMATIONANN15.902ANNOTATED INFORMATIONANN15.902ANNOTATED INFORMATIONANN15.902ANNOTATED INFORMATIONACC9.360AREA OF CORRESPONDENCEAOL2.047B*AREST OFFENSE LITERAL (AOL)ASC10.995ASSOCIATED CONTEXTASC13.995ASSOCIATED CONTEXTASC14.995ASSOCIATED CONTEXTASC14.995ASSOCIATED CONTEXTASL2.047AREST SEGMENT LITERALATR2.2032AUDIT TRAIL RECORD (NGI Increment 3)BIA2.0314*BIOMETRIC IMAGE AVAILABLE (NGI Increment 3)BIA2.2032BIOMETRIC IMAGE AVAILABLE (NGI Increment 3)BID2.2028BIOMETRIC SET IDENTIFIER (NGI Increment 3)BIA2.2020*BIOMETRIC SET IDENTIFIER (NGI Increment 3)BSI2.20202* </td <td></td> <td></td> <td></td>			
ACN2.071ACTION TO BE TAKENAFM14.024ALTERNATE FINGERPRINT QUALITY METRICAFM9.013AFIS FEATURE VECTORAGR2.023AGE RANGEAKA2.019ALIASESAMP2.084AMPUTATED OR BANDAGEDAMPCD2.084B*AMPUTATED OR BANDAGED CODE (AMPCD)ANN10.902ANNOTATED INFORMATIONANN13.902ANNOTATED INFORMATIONANN14.902ANNOTATED INFORMATIONANN14.902ANNOTATED INFORMATIONANN14.902ANNOTATED INFORMATIONANN14.902ANNOTATED INFORMATIONANN14.902ANNOTATED INFORMATIONANC2.947B*ARREST OFFENSE LITERAL(AOL)ACC9.260AER A.OF CORRESPONDENCEAOL2.047B*ARREST OFFENSE LITERAL(AOL)ASC10.995ASSOCIATED CONTEXTASC13.995ASSOCIATED CONTEXTASC15.995ASSOCIATED CONTEXTASC15.995ASSOCIATED CONTEXTASL2.047ARREST SEGMENT LITERALATN2.006ATTENTION INDICATORATR2.2031BIOMETRIC IMAGE AVAILABLE (NGI Increment 3)BIA2.2031BIOMETRIC IMAGE AVAILABLE (NGI Increment 3)BIA2.2032BIOMETRIC IMAGE EXCENTION (NGI Increment 3)BID2.022BIOMETRIC SET IDENTIFIER (NGI Increment 3)BID2.022BIOMETRIC SET IDENTIFIER (NGI Increment 3)BIN2.2032CBIOMETRIC SET IDENTIFIER (NGI Increment 3)<			
AFM14.04ALTERNATE FINGERPRINT QUALITY METRICAFV9.013AFIS FEATURE VECTORAGR2.023AGE RANGEAKA2.019ALIASSSAMP2.084AMPUTATED OR BANDAGED CODE (AMPCD)AMPCD2.084MMPUTATED OR BANDAGED CODE (AMPCD)ANN19.002ANNOTATED INFORMATIONANN19.002ANNOTATED INFORMATIONASC19.012ASSOCIATED CON			
AFY9.013AFIS FEATURE VECTORAGR2.023AGE RANGEAKA2.019ALLASESAMP2.084AMPUTATED OR BANDAGEDAMPCD2.0849AMPUTATED OR BANDAGED CODE (AMPCD)AMPCD2.0849AMPOTATED INFORMATIONANN15.002ANNOTATED INFORMATIONANN15.002ANNOTATED INFORMATIONANN15.002ANNOTATED INFORMATIONANN15.002ANNOTATED INFORMATIONANN15.002ANNOTATED INFORMATIONANN15.002ANNOTATED INFORMATIONAOC9.360AREA OF CORRESPONDENCEAOL2.0478*ARREST OFFENSE LITERAL (AOL)ASC10.995ASSOCIATED CONTEXTASC10.995ASSOCIATED CONTEXTASC15.995ASSOCIATED CONTEXTASC15.995ASSOCIATED CONTEXTASL2.047ARREST SEGMENT LITERALATN2.006ATTENTION INDICATORATR2.2031BIOMETRIC IMAGE AVAILABLE (NGI Increment 3)BIA2.2031BIOMETRIC IMAGE AVAILABLE (NGI Increment 3)BIA2.2031BIOMETRIC IMAGE DESCRIPTION (NGI Increment 3)BIA2.2022BIOMETRIC IST IDENTIFIER (NGI Increment 3)BIA2.2022BIOMETRIC SET IDENTIFIER (NGI Increment 3)BIA2.2022BIOM			
AGR2.023AGE RANGEAKA2.019ALIASESAMP2.084AMPUTATED OR BANDAGEDAMPCD2.084B*AMPUTATED OR BANDAGED CODE (AMPCD)ANN10.902ANNOTATED INFORMATIONANN13.902ANNOTATED INFORMATIONANN14.902ANNOTATED INFORMATIONANN15.902ANNOTATED INFORMATIONAOC9.360AREA OF CORRESPONDENCEAOL2.047B*ARREST OFFENSE LITERAL (AOL)APC9.017AFISTEI PATTERN CLASSIFICATIONASC19.995ASSOCIATED CONTEXTASC19.995ASSOCIATED CONTEXTASC15.995ASSOCIATED CONTEXTASC15.995ASSOCIATED CONTEXTASC15.995ASSOCIATED CONTEXTASC15.995ASSOCIATED CONTEXTASL2.047ARREST SEGMENT LITERALATN2.006ATTENTION INDICATORATR2.2031BIOMETRIC IMAGE AVAILABLE (NGI Increment 3)BIA2.2031HBIOMETRIC IMAGE AVAILABLE (NGI Increment 3)BIA2.0031HBIOMETRIC IMAGE AVAILABLE (NGI Increment 3)BIA2.0028BIOMETRIC IMAGE DESCRIPTION (NGI Increment 3)BIA2.0028BIOMETRIC IMAGE AVAILABLE (NGI Increment 3)BIA2.0028BIOMETRIC SET IDENTIFIER (NGI Increment 3)BIA2.0028BIOMETRIC SET IDENTIFIER (NGI Increment 3)BIA2.0028BIOMETRIC SET IDENTIFIER (NGI Increment 3)BIS2.0028C*BIOMETRIC SET IDENTIFIER (NGI Increment 3)			
AKA2.019ALLASESAMP2.084AMPUTATED OR BANDAGEDAMPCD2.084B*AMPUTATED OR BANDAGED CODE (AMPCD)ANN10.902ANNOTATED INFORMATIONANN13.902ANNOTATED INFORMATIONANN14.902ANNOTATED INFORMATIONANN15.902ANNOTATED INFORMATIONAOC9.360AREA OF CORRESPONDENCEAOL2.047B*ARREST OFFENSE LITERAL (AOL)APC9.017AFIS/FBI PATTERN CLASSIFICATIONASC10.995ASSOCIATED CONTEXTASC10.995ASSOCIATED CONTEXTASC15.995ASSOCIATED CONTEXTASC15.995ASSOCIATED CONTEXTASC15.995ASSOCIATED CONTEXTASC16.995ASSOCIATED CONTEXTASC16.995ASSOCIATED CONTEXTASC15.995ASSOCIATED CONTEXTASC15.995ASSOCIATED CONTEXTASC15.995ASSOCIATED CONTEXTASC15.995ASSOCIATED CONTEXTASL2.047ARREST SEGMENT LITERALATN2.006ATTENTION INDICATORATR2.0031BIOMETRIC IMAGE AVAILABLE (NGI Increment 3)BIA2.2032BIOMETRIC IMAGE AVAILABLE (NGI Increment 3)BIA2.20331H*BIOMETRIC IMAGE AVAILABLE (NGI Increment 3)BIA2.2022BIOMETRIC SET IDENTIFIER (NGI Increment 3)BIA2.2022C*BIOMETRIC SET IDENTIFIER (NGI Increment 3)BSI2.2022C*BIOMETRIC SET IDENTIFIER (NGI Increment 3) <td< td=""><td></td><td></td><td></td></td<>			
AMP204AMPUTATED OR BANDAGEDAMPCD2084B*AMPUTATED OR BANDAGED CODE (AMPCD)ANN10.902ANNOTATED INFORMATIONANN13.902ANNOTATED INFORMATIONANN14.902ANNOTATED INFORMATIONANN15.902ANNOTATED INFORMATIONAOC9.360AREA OF CORRESPONDENCEAOL2.047B*ARREST OFFENSE LITERAL (AOL)APC9.017AFIS/FBI PATTERN CLASSIFICATIONASC10.995ASSOCIATED CONTEXTASC11.995ASSOCIATED CONTEXTASC15.995ASSOCIATED CONTEXTASC15.995ASSOCIATED CONTEXTASL2.047ARREST SEGMENT LITERALATN2.006ATTENTION INDICATORATR2.2032AUDIT TRAIL RECORD (NGI Increment 3)BIA2.2031H*BIOMETRIC IMAGE AVAILABLE (NGI Increment 3)BIA2.2033H*BIOMETRIC IMAGE DESCRIPTION (NGI Increment 3)BIA2.2028BIOMETRIC IMAGE DESCRIPTION (NGI Increment 3)BIA2.2028BIOMETRIC IMAGE DESCRIPTION (NGI Increment 3)BIA2.2028BIOMETRIC SET IDENTIFIER (NGI Increment 3)BIA2.2029BIOMETRIC SET IDENTIFIER (NGI Increment 3)BIA2.2029BIOMETRIC SET IDENTIFIER (NGI Increment 3)BIA2.2020EBIOMETRIC SET IDENTIFIER (NGI Inc			
AMPCD2.084B2AMPUTATED OR BANDAGED CODE (AMPCD)ANN10.902ANNOTATED INFORMATIONANN13.902ANNOTATED INFORMATIONANN14.902ANNOTATED INFORMATIONANN15.902ANNOTATED INFORMATIONAOC9.360AREA OF CORRESPONDENCEAOL2.047B2ARREST OFFENSE LITERAL (AOL)APC9.017AFIS/FBI PATTERN CLASSIFICATIONASC10.995ASSOCIATED CONTEXTASC11.995ASSOCIATED CONTEXTASC15.995ASSOCIATED CONTEXTASC15.995ASSOCIATED CONTEXTASL2.047ARREST SEGMENT LITERALATN2.006ATTENTION INDICATORATR2.2032AUDIT TRAIL RECORD (NGI Increment 3)BIA2.2031BIOMETRIC IMAGE AVAILABLE (NGI Increment 3)BIA2.20331H*BIOMETRIC IMAGE DESCRIPTION (NGI Increment 3)BIA2.2028BIOMETRIC IMAGE DESCRIPTION (NGI Increment 3)BIA2.2028BIOMETRIC IMAGE DESCRIPTION (NGI Increment 3)BIA2.2028BIOMETRIC SET IDENTIFIER (NGI Increment 3)BIA2.2029BIOMETRIC SET IDENTIFIER (NGI Increment 3)BIA2.2028BIOMETRIC SET IDENTIFIER (NGI Increment 3)BIA2.2028BIOMETRIC SET IDENTIFIER (NGI Increment 3)BIA2.2028BIOMETRIC SET IDENTIFIER (NGI Increment 3)BIA2.2029BIOMETRIC SET IDENTIFIER (NGI Increment 3)BIA2.2020BIOMETRIC SET IDENTIFIER (NGI Increment 3)BIA2.2020BIOMETRIC			
ANN10.902ANNOTATED INFORMATIONANN13.902ANNOTATED INFORMATIONANN14.902ANNOTATED INFORMATIONANN15.902ANNOTATED INFORMATIONANN15.902ANNOTATED INFORMATIONAOC9.360AREA OF CORRESPONDENCEAOL2.047B*ARREST OFFENSE LITERAL (AOL)APC9.017AFIS/FBI PATTERN CLASSIFICATIONASC10.995ASSOCIATED CONTEXTASC13.995ASSOCIATED CONTEXTASC14.995ASSOCIATED CONTEXTASC15.995ASSOCIATED CONTEXTASL2.047ARREST SEGMENT LITERALATN2.006ATTENTION INDICATORATR2.2032AUDIT TRAIL RECORD (NGI Increment 3)BIA2.2031H*BIOMETRIC IMAGE AVAILABLE (NGI Increment 3)BIA2.2033H*BIOMETRIC IMAGE DESCRIPTION (NGI Increment 3)BID2.2028BIOMETRIC IMAGE DESCRIPTION (NGI Increment 3)BID2.2028BIOMETRIC IMAGE AVAILABLE (NGI Increment 3)BID2.2028BIOMETRIC SET IDENTIFIERBYX15.012BITS PER PIXELBSI2.2028BIOMETRIC SET IDENTIFIER (NGI Increment 3)BSI2.2032*BIOMETRIC SET IDENTIFIER (NGI Increment 3)BSI			
ANN13 902ANNOTATED INFORMATIONANN14 902ANNOTATED INFORMATIONANN15 902ANNOTATED INFORMATIONAOC9.360AREA OF CORRESPONDENCEAOL2.047B*ARREST OFFENSE LITERAL (AOL)APC9.017AFIS/FBI PATTERN CLASSIFICATIONASC10 995ASSOCIATED CONTEXTASC13 995ASSOCIATED CONTEXTASC14 995ASSOCIATED CONTEXTASC15 995ASSOCIATED CONTEXTASL2.047ARREST SEGMENT LITERALATN2.006ATTENTION INDICATORATR2.2032AUDIT TRAIL RECORD (NGI Increment 3)BIA2.2031BIOMETRIC IMAGE AVAILABLE (NGI Increment 3)BIA2.2031BIOMETRIC IMAGE AVAILABLE (NGI Increment 3)BID2.0208BIOMETRIC IMAGE ESSCRIPTION (NGI Increment 3)BID2.0208BIOMETRIC IMAGE TESSCRIPTION (NGI Increment 3)BID2.0208BIOMETRIC IMAGE DESSCRIPTION (NGI Increment 3)BID2.0208BIOMETRIC IMAGE DESSCRIPTION (NGI Increment 3)BID2.0208BIOMETRIC SET IDENTIFIER (NGI Increment 3)BISI2.0208BIOMETRIC SET IDENTIFIER (NGI Increment 3)BSI2.0208BIOMETRIC SET IDENTIFIER (NGI Increment 3)BSI2.0208BIOMETRIC SET IDENTIFIER (NGI Increment 3)BSI2.0208BIOMETRIC SET IDENTIFIER (NGI Increment 3)BSI2.0203BIOMETRIC SET IDENTIFIER (NGI Increment 3)BSI2.0231BIOMETRIC SET IDENTIFIER (NGI Increment 3)BSI <td></td> <td></td> <td></td>			
ANN14902ANNOTATED INFORMATIONANN15902ANNOTATED INFORMATIONAOC9.360AREA OF CORRESPONDENCEAOL2.047B*ARREST OFFENSE LITERAL (AOL)APC9.017AFIS/FBI PATTERN CLASSIFICATIONASC10.995ASSOCIATED CONTEXTASC13.995ASSOCIATED CONTEXTASC14.995ASSOCIATED CONTEXTASC15.995ASSOCIATED CONTEXTASL2.047ARREST SEGMENT LITERALATN2.006ATTENTION INDICATORATR2.2032AUDIT TRAIL RECORD (NGI Increment 3)BIA2.2031BIOMETRIC IMAGE AVAILABLE (NGI Increment 3)BIA2.2033BIOMETRIC IMAGE AVAILABLE (NGI Increment 3)BIA2.2028BIOMETRIC IMAGE DESCRIPTION (NGI Increment 3)BIA2.2029BIOMETRIC IMAGE DESCRIPTION (NGI Increment 3)BIA2.2029BIOMETRIC SET IDENTIFIER (NGI Increment 3)BIA2.2029BIOMETRIC SET IDENTIFIER (NGI Increment 3)BIX2.2028C*BIOMETRIC SET IDENTIFIER (NGI Increment 3)BSI2.2028C*BIOMETRIC SET IDENTIFIER (NGI Increment 3)BSI2.2032C*BIOMETRIC SET IDENTIFIER (NGI Increment 3			
AOC9.360AREA OF CORRESPONDENCEAOL2.047B*ARREST OFFENSE LITERAL (AOL)APC9.017AFIS/FBI PATTERN CLASSIFICATIONASC10.995ASSOCIATED CONTEXTASC13.995ASSOCIATED CONTEXTASC14.995ASSOCIATED CONTEXTASC15.995ASSOCIATED CONTEXTASC15.995ASSOCIATED CONTEXTASL2.047ARREST SEGMENT LITERALATN2.006ATTENTION INDICATORATR2.2032AUDIT TRAIL RECORD (NGI Increment 3)BIA2.2031BIOMETRIC IMAGE AVAILABLE (NGI Increment 3)BIA2.2038BIOMETRIC IMAGE DESCRIPTION (NGI Increment 3)BID2.028BIOMETRIC IMAGE DESCRIPTION (NGI Increment 3)BPX13.012BITS PER PIXELBPX15.012BITS PER PIXELBPX15.012BITS PER PIXELBSI2.2028BIOMETRIC SET IDENTIFIER (NGI Increment 3)BSI2.2028BIOMETRIC SET IDENTIFIER (NGI Increment 3)BSI2.2028BIOMETRIC SET IDENTIFIER (NGI Increment 3)BSI2.2028BIOMETRIC SET IDENTIFIER (NGI Increment 3)BSI2.20320*BIOMETRIC SET IDENTIFIER (NGI Increment 3)BSI2.003C*BIOMETRIC SET IDENTIFIER (NGI Increment 3)BSI2.003C*BIOMETRIC SET IDENTIFIER (
AOL2.047B*ARREST OFFENSE LITERAL (AOL)APC9.017AFIS/FBI PATTERN CLASSIFICATIONASC10.995ASSOCIATED CONTEXTASC13.995ASSOCIATED CONTEXTASC14.995ASSOCIATED CONTEXTASC15.995ASSOCIATED CONTEXTASC15.995ASSOCIATED CONTEXTASL2.047ARREST SEGMENT LITERALATN2.006ATTENTION INDICATORATR2.2032AUDIT TRAIL RECORD (NGI Increment 3)BIA2.2031BIOMETRIC IMAGE AVAILABLE (NGI Increment 3)BIA2.2033H*BIOMETRIC IMAGE DESCRIPTION (NGI Increment 3)BID2.2028BIOMETRIC IMAGE DESCRIPTION (NGI Increment 3)BID2.2028BIOMETRIC IMAGE DESCRIPTION (NGI Increment 3)BID2.2028BIOMETRIC SET IDENTIFIER (NGI Increment 3)BID2.2029BIOMETRIC SET IDENTIFIER (NGI Increment 3)BSI2.2029BIOMETRIC SET IDENTIFIER (NGI Increment 3)BSI2.20220*BIOMETRIC SET IDENTIFIER (NGI Increment 3)BSI2.20220*BIOMETRIC SET IDENTIFIER (NGI Increment 3)BSI2.2033C*BIOMETRIC SET IDENTIFIER (NGI Increment 3)BSI2.033C*BIOMETRIC SET IDENTIFIER (NGI Increment 3)BSI2.033C*BIOMETRIC SET IDENTIFIER (NGI Increment 3)BSI2.064 <td< td=""><td>ANN</td><td>15.902</td><td>ANNOTATED INFORMATION</td></td<>	ANN	15.902	ANNOTATED INFORMATION
APC9.017AFIS/FBI PATTERN CLASSIFICATIONASC10.995ASSOCIATED CONTEXTASC13.995ASSOCIATED CONTEXTASC14.995ASSOCIATED CONTEXTASC15.995ASSOCIATED CONTEXTASL2.047ARREST SEGMENT LITERALATN2.006ATTENTION INDICATORATR2.2032AUDIT TRAIL RECORD (NGI Increment 3)BIA2.2031BIOMETRIC IMAGE AVAILABLE (NGI Increment 3)BIA2.2033H*BIOMETRIC IMAGE DESCRIPTION (NGI Increment 3)BID2.2028BIOMETRIC IMAGE DESCRIPTION (NGI Increment 3)BIPX13.012BITS PER PIXELBPX15.012BITS PER PIXELBSI2.2028BIOMETRIC SET IDENTIFIER (NGI Increment 3)BSI2.2028/*BIOMETRIC SET IDENTIFIER (NGI Increment 3)BSI2.2028/*BIOMETRIC SET IDENTIFIER (NGI Increment 3)BSI2.2032/*BIOMETRIC SET IDENTIFIER (NGI Increment 3)BSI2.2033/*BIOMETRIC	AOC	9.360	AREA OF CORRESPONDENCE
ASC10.995ASSOCIATED CONTEXTASC13.995ASSOCIATED CONTEXTASC14.995ASSOCIATED CONTEXTASC15.995ASSOCIATED CONTEXTASL2.047ARREST SEGMENT LITERALATN2.006ATTENTION INDICATORATR2.2032AUDIT TRAIL RECORD (NGI Increment 3)BIA2.2031BIOMETRIC IMAGE AVAILABLE (NGI Increment 3)BIA2.2038BIOMETRIC IMAGE AVAILABLE (NGI Increment 3)BID2.2028BIOMETRIC IMAGE DESCRIPTION (NGI Increment 3)BID2.2028BIOMETRIC IMAGE DESCRIPTION (NGI Increment 3)BID2.2028BIOMETRIC SET IDENTIFIER (NGI Increment 3)BIX15.012BITS PER PIXELBYX15.012BITS PER PIXELBSI2.2028BIOMETRIC SET IDENTIFIER (NGI Increment 3)BSI2.2028BIOMETRIC SET IDENTIFIER (NGI Increment 3)BSI2.20320*BIOMETRIC SET IDENTIFIER (NGI Increment 3)BSI2.20320*BIOMETRIC SET IDENTIFIER (NGI Increment 3)BSI2.2032*BIOMETRIC SET IDENTIFIER (NGI Increment 3)BSI2.064CANDIDATE LIST	AOL	<u>2.047B*</u>	ARREST OFFENSE LITERAL (AOL)
ASC13.995ASSOCIATED CONTEXTASC14.995ASSOCIATED CONTEXTASC15.995ASSOCIATED CONTEXTASL2.047ARREST SEGMENT LITERALATN2.006ATTENTION INDICATORATR2.2032AUDIT TRAIL RECORD (NGI Increment 3)BIA2.2031BIOMETRIC IMAGE AVAILABLE (NGI Increment 3)BIA2.2038BIOMETRIC IMAGE AVAILABLE (NGI Increment 3)BID2.2028BIOMETRIC IMAGE DESCRIPTION (NGI Increment 3)BPX13.012BITS PER PIXELBPX15.012BITS PER PIXELBPX15.012BITS PER PIXELBSI2.2028BIOMETRIC SET IDENTIFIER (NGI Increment 3)BSI2.2032*BIOMETRIC SET IDENTIFIER (NGI Increment 3)BSI2.2033C*BIOMETRIC SET IDENTIFIER (NGI Increment 3)BSI2.2033C*BIOMETRIC SET IDENTIFIER (NGI Increment 3)BSI2.2033C*BIOMETRIC SET IDENTIFIER (NGI Increment 3)BSI2.2034*BIOMETRIC SET IDENTIFIER (NGI Increment 3)BSI2.2033C*BIOMETRIC SET IDENTIFIER (NGI Increment 3)BSI2.064CANDIDATE LIST<	APC	<u>9.017</u>	AFIS/FBI PATTERN CLASSIFICATION
ASC14.995ASSOCIATED CONTEXTASC15.995ASSOCIATED CONTEXTASL2.047ARREST SEGMENT LITERALATN2.006ATTENTION INDICATORATR2.2032AUDIT TRAIL RECORD (NGI Increment 3)BIA2.2031BIOMETRIC IMAGE AVAILABLE (NGI Increment 3)BIA2.2038BIOMETRIC IMAGE AVAILABLE (NGI Increment 3)BID2.2028BIOMETRIC IMAGE DESCRIPTION (NGI Increment 3)BPX13.012BITS PER PIXELBPX15.012BITS PER PIXELBPX15.012BITS PER PIXELBSI2.2028*BIOMETRIC SET IDENTIFIER (NGI Increment 3)BSI2.2032D*BIOMETRIC SET IDENTIFIER (NGI Increment 3)BSI2.2033C*BIOMETRIC SET IDENTIFIER (NGI Increment 3)BSI2.2033C*BIOMETRIC SET IDENTIFIER (NGI Increment 3)BSI2.003C*BIOMETRIC SET IDENTIFIER (NGI Increment 3)BSI2.004CANDIDATE LIST	ASC	<u>10.995</u>	ASSOCIATED CONTEXT
ASC15.995ASSOCIATED CONTEXTASL2.047ARREST SEGMENT LITERALATN2.006ATTENTION INDICATORATR2.2032AUDIT TRAIL RECORD (NGI Increment 3)BIA2.2031BIOMETRIC IMAGE AVAILABLE (NGI Increment 3)BIA2.2033H*BIOMETRIC IMAGE DESCRIPTION (NGI Increment 3)BID2.2028BIOMETRIC IMAGE DESCRIPTION (NGI Increment 3)BPX13.012BITS PER PIXELBPX15.012BITS PER PIXELBPX15.012BITS PER PIXELBSI2.2028C*BIOMETRIC SET IDENTIFIER (NGI Increment 3)BSI2.2032D*BIOMETRIC SET IDENTIFIER (NGI Increment 3)BSI2.2033C*BIOMETRIC SET IDENTIFIER (NGI Increment 3)BSI2.064CANDIDATE LIST	ASC	13.995	ASSOCIATED CONTEXT
ASL2.047ARREST SEGMENT LITERALATN2.006ATTENTION INDICATORATR2.2032AUDIT TRAIL RECORD (NGI Increment 3)BIA2.2031BIOMETRIC IMAGE AVAILABLE (NGI Increment 3)BIA2.2033H*BIOMETRIC IMAGE AVAILABLE (NGI Increment 3)BID2.2028BIOMETRIC IMAGE DESCRIPTION (NGI Increment 3)BPX13.012BITS PER PIXELBPX14.012BITS PER PIXELBPX15.012BITS PER PIXELBSI2.2028BIOMETRIC SET IDENTIFIER (NGI Increment 3)BSI2.2028C*BIOMETRIC SET IDENTIFIER (NGI Increment 3)BSI2.2032D*BIOMETRIC SET IDENTIFIER (NGI Increment 3)BSI2.2033C*BIOMETRIC SET IDENTIFIER (NGI Increment 3)BSI2.2033C*BIOMETRIC SET IDENTIFIER (NGI Increment 3)BSI2.2033C*BIOMETRIC SET IDENTIFIER (NGI Increment 3)BSI2.064CANDIDATE LIST	ASC	<u>14.995</u>	ASSOCIATED CONTEXT
ATN2.006ATTENTION INDICATORATR2.2032AUDIT TRAIL RECORD (NGI Increment 3)BIA2.2031BIOMETRIC IMAGE AVAILABLE (NGI Increment 3)BIA2.2033H*BIOMETRIC IMAGE AVAILABLE (NGI Increment 3)BID2.2028BIOMETRIC IMAGE DESCRIPTION (NGI Increment 3)BID2.2028BIOMETRIC IMAGE DESCRIPTION (NGI Increment 3)BPX13.012BITS PER PIXELBPX14.012BITS PER PIXELBPX15.012BITS PER PIXELBSI2.2029BIOMETRIC SET IDENTIFIER (NGI Increment 3)BSI2.2032C*BIOMETRIC SET IDENTIFIER (NGI Increment 3)BSI2.2033C*BIOMETRIC SET IDENTIFIER (NGI Increment 3)BSI2.064CANDIDATE LIST	ASC	<u>15.995</u>	ASSOCIATED CONTEXT
ATR2.2032AUDIT TRAIL RECORD (NGI Increment 3)BIA2.2031BIOMETRIC IMAGE AVAILABLE (NGI Increment 3)BIA2.2033H*BIOMETRIC IMAGE AVAILABLE (NGI Increment 3)BID2.2028BIOMETRIC IMAGE DESCRIPTION (NGI Increment 3)BPX13.012BITS PER PIXELBPX14.012BITS PER PIXELBPX15.012BITS PER PIXELBSI2.2028BIOMETRIC SET IDENTIFIER (NGI Increment 3)BSI2.2028C*BIOMETRIC SET IDENTIFIER (NGI Increment 3)BSI2.2032D*BIOMETRIC SET IDENTIFIER (NGI Increment 3)BSI2.2033C*BIOMETRIC SET IDENTIFIER (NGI Increment 3)BSI2.2033C*BIOMETRIC SET IDENTIFIER (NGI Increment 3)CAN2.064CANDIDATE LIST	ASL	2.047	ARREST SEGMENT LITERAL
BIA2.2031BIOMETRIC IMAGE AVAILABLE (NGI Increment 3)BIA2.2033H*BIOMETRIC IMAGE AVAILABLE (NGI Increment 3)BID2.2028BIOMETRIC IMAGE DESCRIPTION (NGI Increment 3)BPX13.012BITS PER PIXELBPX14.012BITS PER PIXELBSI2.2029BIOMETRIC SET IDENTIFIER (NGI Increment 3)BSI2.2032C*BIOMETRIC SET IDENTIFIER (NGI Increment 3)BSI2.2032C*BIOMETRIC SET IDENTIFIER (NGI Increment 3)BSI2.2033C*BIOMETRIC SET IDENTIFIER (NGI Increment 3)BSI2.2033C*BIOMETRIC SET IDENTIFIER (NGI Increment 3)BSI2.2033C*BIOMETRIC SET IDENTIFIER (NGI Increment 3)BSI2.2034CANDIDATE LIST	ATN	<u>2.006</u>	ATTENTION INDICATOR
BIA2.2033H*BIOMETRIC IMAGE AVAILABLE (NGI Increment 3)BID2.2028BIOMETRIC IMAGE DESCRIPTION (NGI Increment 3)BPX13.012BITS PER PIXELBPX14.012BITS PER PIXELBPX15.012BITS PER PIXELBSI2.2029BIOMETRIC SET IDENTIFIER (NGI Increment 3)BSI2.2032C*BIOMETRIC SET IDENTIFIER (NGI Increment 3)BSI2.2033C*BIOMETRIC SET IDENTIFIER (NGI Increment 3)BSI2.2033C*BIOMETRIC SET IDENTIFIER (NGI Increment 3)CAN2.064CANDIDATE LIST	ATR	<u>2.2032</u>	AUDIT TRAIL RECORD (NGI Increment 3)
BID2.2028BIOMETRIC IMAGE DESCRIPTION (NGI Increment 3)BPX13.012BITS PER PIXELBPX14.012BITS PER PIXELBPX15.012BITS PER PIXELBSI2.2029BIOMETRIC SET IDENTIFIER (NGI Increment 3)BSI2.2032D*BIOMETRIC SET IDENTIFIER (NGI Increment 3)BSI2.2033C*BIOMETRIC SET IDENTIFIER (NGI Increment 3)BSI2.2033C*BIOMETRIC SET IDENTIFIER (NGI Increment 3)CAN2.064CANDIDATE LIST	BIA	<u>2.2031</u>	BIOMETRIC IMAGE AVAILABLE (NGI Increment 3)
BPX13.012BITS PER PIXELBPX14.012BITS PER PIXELBPX15.012BITS PER PIXELBSI2.2029BIOMETRIC SET IDENTIFIER (NGI Increment 3)BSI2.2032C*BIOMETRIC SET IDENTIFIER (NGI Increment 3)BSI2.2032D*BIOMETRIC SET IDENTIFIER (NGI Increment 3)BSI2.2033C*BIOMETRIC SET IDENTIFIER (NGI Increment 3)CAN2.064CANDIDATE LIST	BIA	<u>2.2033H*</u>	BIOMETRIC IMAGE AVAILABLE (NGI Increment 3)
BPX14.012BITS PER PIXELBPX15.012BITS PER PIXELBSI2.2029BIOMETRIC SET IDENTIFIER (NGI Increment 3)BSI2.2032C*BIOMETRIC SET IDENTIFIER (NGI Increment 3)BSI2.2032D*BIOMETRIC SET IDENTIFIER DISSEMINATED (NGI Increment 3)BSI2.2033C*BIOMETRIC SET IDENTIFIER (NGI Increment 3)CAN2.064CANDIDATE LIST	BID	<u>2.2028</u>	BIOMETRIC IMAGE DESCRIPTION (NGI Increment 3)
BPX15.012BITS PER PIXELBSI2.2029BIOMETRIC SET IDENTIFIER (NGI Increment 3)BSI2.2028C*BIOMETRIC SET IDENTIFIER (NGI Increment 3)BSI2.2032D*BIOMETRIC SET IDENTIFIER DISSEMINATED (NGI Increment 3)BSI2.2033C*BIOMETRIC SET IDENTIFIER (NGI Increment 3)CAN2.064CANDIDATE LIST	BPX	13.012	BITS PER PIXEL
BSI2.2029BIOMETRIC SET IDENTIFIER (NGI Increment 3)BSI2.2028C*BIOMETRIC SET IDENTIFIER (NGI Increment 3)BSI2.2032D*BIOMETRIC SET IDENTIFIER DISSEMINATED (NGI Increment 3)BSI2.2033C*BIOMETRIC SET IDENTIFIER (NGI Increment 3)CAN2.064CANDIDATE LIST	<u>BPX</u>	<u>14.012</u>	BITS PER PIXEL
BSI2.2028C*BIOMETRIC SET IDENTIFIER (NGI Increment 3)BSI2.2032D*BIOMETRIC SET IDENTIFIER DISSEMINATED (NGI Increment 3)BSI2.2033C*BIOMETRIC SET IDENTIFIER (NGI Increment 3)CAN2.064CANDIDATE LIST	BPX	<u>15.012</u>	BITS PER PIXEL
BSI 2.2032D* BIOMETRIC SET IDENTIFIER DISSEMINATED (NGI Increment 3) BSI 2.2033C* BIOMETRIC SET IDENTIFIER (NGI Increment 3) CAN 2.064 CANDIDATE LIST	BSI	2.2029	BIOMETRIC SET IDENTIFIER (NGI Increment 3)
BSI 2.2033C* BIOMETRIC SET IDENTIFIER (NGI Increment 3) CAN 2.064 CANDIDATE LIST	BSI	<u>2.2028C*</u>	BIOMETRIC SET IDENTIFIER (NGI Increment 3)
CAN 2.064 CANDIDATE LIST	BSI	<u>2.2032D*</u>	BIOMETRIC SET IDENTIFIER DISSEMINATED (NGI Increment 3)
	BSI	<u>2.2033C*</u>	BIOMETRIC SET IDENTIFIER (NGI Increment 3)
CCN 2.094 COURT CASE NUMBER (Future Capability)	CAN	<u>2.064</u>	CANDIDATE LIST
	CCN	<u>2.094</u>	COURT CASE NUMBER (Future Capability)

IAFIS-DOC-01078-9.23 Draft

	<u>EBTS</u> Tag	
Element ID	<u>Number</u>	Element Name
<u>CDD</u>	<u>2.051A*</u>	COURT DISPOSITION DATE (CDD)
<u>CDR</u>	<u>9.322</u>	CORE-DELTA RIDGE COUNTS
<u>CGA</u>	<u>10.011</u>	COMPRESSION ALGORITHM
<u>CGA</u>	<u>13.011</u>	COMPRESSION ALGORITHM
<u>CGA</u>	<u>14.011</u>	COMPRESSION ALGORITHM
<u>CGA</u>	<u>15.011</u>	COMPRESSION ALGORITHM
<u>CHQ</u>	<u>9.024</u>	CHARACTERIZATION QUALITY
<u>CIDN</u>	2.2022	CONTRIBUTOR ASSIGNED IDENTIFICATION NUMBER
<u>CIN</u>	<u>2.010</u>	CONTRIBUTOR CASE IDENTIFIER NUMBER
<u>CIN_ID</u>	<u>2.010B*</u>	CONTRIBUTOR CASE ID (CIN_ID)
<u>CIN_PRE</u>	<u>2.010A*</u>	CONTRIBUTOR CASE PREFIX (CIN_PRE)
<u>CIX</u>	<u>2.011</u>	CONTRIBUTOR CASE IDENTIFIER EXTENSION
<u>CLD</u>	<u>9.342</u>	CREASES AND LINEAR DISCONTINUITIES
<u>CLQ</u>	<u>9.025</u>	CLASSIFIER QUALITY
CNL	<u>2.2033</u>	CANDIDATE INVESTIGATIVE LIST (NGI Increment 3)
<u>CNT</u>	<u>1.003</u>	FILE CONTENT
<u>COF</u>	<u>9.019</u>	COORDINATE OFFSETS
<u>COL</u>	<u>2.051B*</u>	COURT OFFENSE LITERAL (COL)
<u>COL</u>	<u>10.043</u>	TATTOO COLORS
<u>COM</u>	<u>9.351</u>	COMMENT
<u>COM</u>	<u>10.038</u>	COMMENT
<u>COM</u>	<u>13.020</u>	COMMENT
<u>COM</u>	<u>14.020</u>	COMMENT
<u>COM</u>	15.020	COMMENT
COR	<u>9.320</u>	CORES
<u>CPF</u>	<u>9.361</u>	CORRESPONDING POINTS OR FEATURES
<u>CPL</u>	2.051C*	OTHER COURT SENTENCE PROVISION LITERAL (CPL)
<u>CPR</u>	<u>9.323</u>	CENTER POINT OF REFERENCE
<u>CRA</u>	<u>9.021</u>	CORE ATTRIBUTES
<u>CRI</u>	<u>2.073</u>	CONTROLLING AGENCY IDENTIFIER
<u>CRN</u>	<u>2.085</u>	CIVIL RECORD NUMBER
<u>CSF</u>	<u>2.2006</u>	CASCADED SEARCH FLAG (Future Capability)
<u>CSL</u>	2.051	COURT SEGMENT LITERAL
<u>CSP</u>	<u>10.012</u>	COLOR SPACE
<u>CSR</u>	<u>2.048</u>	CIVIL SEARCH REQUESTED INDICATOR
<u>CST</u>	<u>2.061</u>	CASE TITLE
<u>CTZ</u>	<u>2.021</u>	COUNTRY OF CITIZENSHIP
DAI	<u>1.007</u>	DESTINATION AGENCY IDENTIFIER
DAT	<u>1.005</u>	DATE
DAT	10.999	IMAGE DATA
DAT		

Element ID	<u>EBTS</u> <u>Tag</u> Number	Element Name
DAT	14.999	IMAGE DATA
DAT	15.999	IMAGE DATA
DAT	<u>2.2032B*</u>	DATE OF DISSEMINATION (NGI Increment 3)
DATUM_ID	2.2027	GEOGRAPHIC COORDINATE DATUM (Future Capability)
DCS	<u>1.015</u>	DIRECTORY OF CHARACTER SETS
DEL	<u>9.321</u>	DELTAS
DIS	<u>9.324</u>	DISTINCTIVE FEATURES
DIST	<u>10.018</u>	DISTORATION
<u>DLA</u>	9.022	DELTA ATTRIBUTES
<u>DMI</u>	<u>2.2013</u>	DISPOSITION MAINTENANCE INDICATOR (Future Capability)
DMM	10.030	DEVICE MONITORING MODE
DMM	14.030	DEVICE MONITORING MODE
DMM	<u>15.030</u>	DEVICE MONITORING MODE
<u>DNAC</u>	<u>2.2018</u>	DNA IN CODIS FLAG (Future Capability)
DNAF	<u>2.2016</u>	DNA FLAG (Future Capability)
DOA	<u>2.045</u>	DATE OF ARREST
DOB	2.022	DATE OF BIRTH
DOM	<u>1.013</u>	DOMAIN NAME
DOO	<u>2.047A*</u>	DATE OF OFFENSE (DOO)
DORI	<u>2.2017</u>	DNA LOCATION (Future Capability)
DOS	2.046	DATE OF ARREST-SUFFIX
<u>DOT</u>	<u>9.340</u>	DOTS
DPR	<u>2.038</u>	DATE PRINTED
DTX	<u>9.179</u>	<u>OTHER FEATURE SETS – CONTACT INFORMATION AND DESCRIPTIVE</u> <u>TEXT</u>
DUI	<u>10.903</u>	DEVICE UNIQUE IDENTIFIER
DUI	<u>13.903</u>	DEVICE UNIQUE IDENTIFIER
DUI	<u>14.903</u>	DEVICE UNIQUE IDENTIFIER
DUI	<u>15.903</u>	DEVICE UNIQUE IDENTIFIER
<u>EAA</u>	<u>9.353</u>	EXAMINER ANALYSIS ASSESSMENT
EAD	<u>2.039</u>	EMPLOYER AND ADDRESS
ECD	<u>9.362</u>	EXAMINER COMPARISON DETERMINATION
EID	<u>2.049</u>	EMPLOYEE IDENTIFICATION NUMBER
EOF	<u>9.354</u>	EVIDENCE OF FRAUD
ERS	<u>2.075</u>	ELECTRONIC RAP SHEET
<u>EVI</u>	<u>2.2035</u>	EVENT IDENTIFIER (NGI Increment 3)
EXP	<u>2.080</u>	RESPONSE EXPLANATION
EYE	<u>2.031</u>	<u>COLOR EYES</u>
FAP	<u>14.031</u>	SUBJECT ACQUISITION PROFILE – FINGERPRINT
FBI	2.014	FBI NUMBER
<u>TDI</u>	2.014	I DI NOMBER

Element ID	<u>EBTS</u> <u>Tag</u> Number	Element Name
FCD	14.005	FINGERPRINT CAPTURE DATE
FCP	<u>9.016</u>	FINGERPRINT CHARACTERIZATION PROCESS
<u>FEC</u>	<u>10.033</u>	FEATURE CONTOURS
FFN	<u>2.003</u>	FBI FILE NUMBER
FFP	<u>10.029</u>	2D FACIAL FEATURE POINTS
<u>FGN</u>	<u>9.014</u>	FINGER NUMBER
FGP	<u>2.074</u>	FINGER POSITION
FGP	7.004	FINGER POSITION
<u>FGP</u>	<u>13.013</u>	FINGER/PALM POSITION
FGP	14.013	FINGER POSITION
<u>FGP</u>	<u>2.034A*</u>	FINGER NUMBER (FGP)
FGP	2.084A*	FINGER NUMBER (FGP)
FGP	2.091A*	FINGER NUMBER (FGP)
FGP	2.092A*	FINGER NUMBER (FGP)
<u>FGP</u>	<u>2.2030A*</u>	FRICTION RIDGE GENERALIZED POSITION (NGI Increment 3)
<u>FGP</u>	2.2033E*	FRICTION RIDGE GENERALIZED POSITION (NGI Increment 3)
<u>FIC</u>	<u>2.2030B*</u>	FINGER IMAGE CODE (NGI Increment 3)
FIP	<u>10.014</u>	FACE IMAGE BOUNDING BOX COORDINATES IN FULL IMAGE
FIU	<u>2.072</u>	FINGERPRINT IMAGE(S) UPDATED
<u>FMT</u>	<u>9.004</u>	MINUTIAE FORMAT
<u>FNR</u>	<u>2.057</u>	FINGER NUMBER(S) REQUESTED
<u>FNR</u>	<u>2.2028D*</u>	FINGER NUMBER REQUESTED (NGI Increment 3)
<u>FNR</u>	<u>2.2032F*</u>	FRICTION RIDGE POSITION REQUESTED (NGI Increment 3)
FPC	<u>2.033</u>	NCIC FINGERPRINT CLASSIFICATION
<u>FPFI</u>	<u>10.015</u>	FACE IMAGE PATH COORDINATES IN FULL IMAGE
FPP	<u>9.302</u>	FINGER, PALM, PLANTAR POSITION
FQM	<u>9.316</u>	FRICTION RIDGE QUALITY METRIC
FSP	<u>9.303</u>	FEATURE SET PROFILE
GCA	7.008	GRAYSCALE COMPRESSION ALGORITHM
<u>GEO</u>	<u>2.044</u>	GEOGRAPHICAL AREA OF SEARCH
GEO	<u>10.998</u>	GEOGRAPHIC SAMPLE ACQUISITION LOCATION
GEO	<u>13.998</u>	GEOGRAPHIC SAMPLE ACQUISITION LOCATION
GEO	<u>14.998</u>	GEOGRAPHIC SAMPLE ACQUISITION LOCATION
GEO	<u>15.998</u>	GEOGRAPHIC SAMPLE ACQUISITION LOCATION
GEO_CORD	<u>2.2026</u>	GEOGRAPHIC COORDINATE LOCATION (Future Capability)
<u>GEO_TIME</u>	<u>2.2025</u>	GEOGRAPHIC COORDINATE DATE TIME STAMP (Future Capability)
<u>GMT</u>	<u>1.014</u>	GREENWICH MEAN TIME
HAI	<u>2.032</u>	HAIR COLOR
HAS		HASH
HAS	<u>13.996</u>	HASH
HAS	<u>14.996</u>	HASH

L-5

Element ID	<u>EBTS</u> <u>Tag</u> Number	Element Name
<u>Element ID</u> HAS	15.996	Element Name HASH
HGT	2.027	HEIGHT
HLL	7.006	HORIZONTAL LINE LENGTH
HLL	10.006	HORIZONTAL LINE LENGTH
HLL	13.006	HORIZONTAL LINE LENGTH
HLL	14.006	HORIZONTAL LINE LENGTH
HLL	15.006	HORIZONTAL LINE LENGTH
HPS	13.009	HORIZONTAL PIXEL SCALE
<u>HPS</u>	14.009	HORIZONTAL PIXEL SCALE
<u>HPS</u>	15.009	HORIZONTAL PIXEL SCALE
HTI	2.2024	HIT TYPE INDICATOR
HTR	2.028	HEIGHT RANGE
<u>ICO</u>	2.056	IDENTIFICATION COMMENTS
<u>IDC</u>	2.002	IMAGE DESIGNATION CHARACTER
<u>IDC</u>	7.002	IMAGE DESIGNATION CHARACTER
IDC	<u>9.002</u>	IMAGE DESIGNATION CHARACTER
IDC	10.002	IMAGE DESIGNATION CHARACTER
<u>IDC</u>	13.002	IMAGE DESIGNATION CHARACTER
IDC	14.002	IMAGE DESIGNATION CHARACTER
IDC	15.002	IMAGE DESIGNATION CHARACTER
<u>IDC</u>	<u>2.2033J*</u>	IMAGE DESIGNATION CHARACTER (NGI Increment 3)
<u>IFS</u>	<u>2.2021</u>	IDENTIFICATION FIREARMS SALES (Future Capability)
IIR	<u>2.2012</u>	IRIS IMAGES REQUESTED (Future Capability)
IMA	<u>2.067</u>	IMAGE CAPTURE EQUIPMENT
IMG	7.009	IMAGE DATA
IMP	7.003	IMPRESSION TYPE
IMP	<u>9.003</u>	IMPRESSION TYPE
IMP	13.003	IMPRESSION TYPE
<u>IMP</u>	14.003	IMPRESSION TYPE
<u>IMP</u>	15.003	IMPRESSION TYPE
<u>IMT</u>	2.062	IMAGE TYPE (IF TYPE -7 or 13 IMAGES)
<u>IMT</u>	10.003	IMAGE TYPE
<u>IMT</u>	<u>2.2028B*</u>	IMAGE TYPE (NGI Increment 3)
<u>IMT</u>	2.2032E*	IMAGE TYPE DISEMINATED (NGI Increment 3)
IMT	<u>2.2033D*</u>	IMAGE TYPE (NGI Increment 3)
INR	<u>9.341</u>	INCIPIENT RIDGES
<u>ISC</u>	<u>14.200</u>	IMAGE SOURCE CODE (NGI Increment 3)
<u>ISC</u>	<u>15.200</u>	IMAGE SOURCE CODE (NGI Increment 3)
ISR	<u>7.005</u>	IMAGE SCANNING RESOLUTION
ITX	<u>10.044</u>	IMAGE TRANSFORM
LAF	10.019	LIGHTING ARTFACTS

<u>Sep. 12July 8May 1327</u>, 2011

	<u>EBTS</u> Tag	
Element ID	Number	Element Name
LATD	<u>2.2026A*</u>	LATITUDE DEGREE (Future Capability)
LATM	<u>2.2026B*</u>	LATITUDE MINUTE (Future Capability)
LATS	<u>2.2026C*</u>	LATITUDE SECOND (Future Capability)
LCD	<u>13.005</u>	LATENT CAPTURE DATE
<u>LEN</u>	<u>1.001</u>	LOGICAL RECORD LENGTH
<u>LEN</u>	<u>2.001</u>	LOGICAL RECORD LENGTH
LEN LEN	<u>7.001</u>	LOGICAL RECORD LENGTH
<u>LEN</u>	<u>9.001</u>	LOGICAL RECORD LENGTH
<u>LEN</u>	<u>10.001</u>	LOGICAL RECORD LENGTH
<u>LEN</u>	<u>13.001</u>	LOGICAL RECORD LENGTH
<u>LEN</u>	<u>14.001</u>	LOGICAL RECORD LENGTH
<u>LEN</u>	<u>15.001</u>	LOGICAL RECORD LENGTH
<u>LMT</u>	<u>9.356</u>	LATENT MATRIX
LOND	<u>2.2026D*</u>	LONGITUDE DEGREE (Future Capability)
LONM	<u>2.2026E*</u>	LONGITUDE MINUTE (Future Capability)
LONS	<u>2.2026F*</u>	LONGITUDE SECOND (Future Capability)
LPM	<u>9.352</u>	LATENT PROCESSING METHOD
LQI	<u>9.357</u>	LOCAL QUALITY ISSUES
LQM	<u>13.024</u>	LATENT QUALITY METRIC
LSB	<u>9.355</u>	LATENT SUBSTRATE
MAK	<u>2.067A*</u>	ORIGINATING FINGERPRINT READING SYSTEM MAKE (MAK)
MAT	<u>9.023</u>	MINUTIAE AND RIDGE COUNT DATA
MFD	<u>9.350</u>	METHOD OF FEATURE DETECTION
MIL	<u>2.042</u>	MILITARY CODE
MIN	<u>9.331</u>	MINUTIAE
MMS	<u>10.904</u>	MAKE/MODEL/SERIAL NUMBER
MMS	<u>13.904</u>	MAKE/MODEL/SERIAL NUMBER
MMS	<u>14.904</u>	MAKE/MODEL/SERIAL NUMBER
MMS	<u>15.904</u>	MAKE/MODEL/SERIAL NUMBER
MNU	<u>2.017</u>	MISCELLANEOUS IDENTIFICATION NUMBER
MODL	<u>2.067B*</u>	ORIGINATING FINGERPRINT READING SYSTEM MODEL (MODL)
MRA	<u>9.332</u>	MINUTIAE RIDGE COUNT ALGORITHM
MRC	<u>9.333</u>	MINUTIAE RIDGE COUNTS
<u>MSC</u>	<u>2.089</u>	MATCHSCORE
MSC	<u>2.2033G*</u>	MATCH SCORE (NGI Increment 3)
<u>MSG</u>	<u>2.060</u>	STATUS/ERROR MESSAGE
NAM	<u>2.018</u>	NAME
NAM	<u>2.064B*</u>	NAME (NAM)
NAM	<u>2.2033B*</u>	MASTER NAME (NGI Increment 3)
NAM1	<u>2.2001</u>	NAME-ONE (Future Capability)
NAM2	<u>2.2002</u>	NAME-TWO (Future Capability)

L-7

	<u>EBTS</u> Tag	
Element ID	Number	Element Name
NAM3	<u>2.2003</u>	NAME-THREE (Future Capability)
NAM4	<u>2.2004</u>	NAME-FOUR (Future Capability)
NAM5	<u>2.2005</u>	NAME-FIVE (Future Capability)
<u>NCLD</u>	<u>9.348</u>	NO CEASES PRESENT
NCOR	<u>9.325</u>	NO CORES PRESENT
<u>NCR</u>	<u>2.079</u>	NUMBER OF CANDIDATES' IMAGES RETURNED
NDEL	<u>9.326</u>	NO DELTAS PRESENT
NDIS	<u>9.327</u>	NO DISTINCTIVE FEATURES PRESENT
<u>NDOT</u>	<u>9.346</u>	NO DOTS PRESENT
<u>NDR</u>	<u>2.098</u>	NAME OF DESIGNATED REPOSITORY
<u>NDR</u>	<u>2.2033I*</u>	NAME OF DESIGNATED REPOSITORY (NGI Increment 3)
<u>NINR</u>	<u>9.347</u>	NO INCIPIENT RIDGES PRESENT
NIR	<u>2.2010</u>	NUMBER OF IMAGES REQUESTED (NGI Increment 3)
<u>NMIN</u>	<u>9.334</u>	NO MINUTIA PRESENT
<u>NMN</u>	<u>9.015</u>	NUMBER OF MINUTIAE
<u>NOT</u>	2.088	NOTE FIELD
NOT	<u>2.2033K*</u>	NOTE FIELD (NGI Increment 3)
<u>NPOR</u>	<u>9.344</u>	NO PORES PRESENT
<u>NQM</u>	14.022	NIST QUALITY METRIC
NREF	<u>9.349</u>	NO RIDGE EDGE FEATURES PRESENT
<u>NSR</u>	<u>1.011</u>	NATIVE SCANNING RESOLUTION
NTR	1.012	NOMINAL TRANSMITTING RESOLUTION
<u>OCA</u>	2.009	ORIGINATING AGENCY CASE NUMBER
<u>OCC</u>	10.045	OCCLUSIONS
OCP	2.040	OCCUPATION
ODD	9.176	OTHER FEATURE SET OWNER OR DEVELOPER
OFC	2.053	OFFENSE CATEGORY
ORI	1.008	ORIGINATING AGENCY IDENTIFIER
ORI	2.2032A*	ORIGINATING AGENCY IDENTIFIER (NGI Increment 3)
<u>ORN</u>	9.020	ORIENTATION UNCERTAINTY
ORT	9.301	ORIENTATION
PAG	9.177	OTHER FEATURE SETS - PROCESSING ALGORITHM
PAS	10.023	PHOTO ACQUISITION SOURCE
PAT	2.034	PATTERN LEVEL CLASSIFICATIONS
PAT	9.307	PATTERN CLASSIFICATION
PATCL	2.034B*	PATTERN CLASSIFICATION CODE (PATCL)
PCD	<u>15.005</u>	PALMPRINT CAPTURE DATE
PEN	<u>2.078</u>	PENETRATION OUERY RESPONSE
PGS	<u>9.317</u>	POSSIBLE GROWTH OR SHRINKAGE
PHD	<u>10.005</u>	PHOTO DATE
PLP	<u>15.013</u>	PALMPRINT POSITION
1.1.1	15.015	TALMI KINT I VOITIVIN

L-8

Element ID	<u>Tag</u> Number	Element Name
PLR	<u>9.315</u>	POSSIBLE LATERAL REVERSAL
POA	10.021	POSE OFFSET ANGLE
POB	2.020	PLACE OF BIRTH
POR	9.345	PORES
POS	10.020	SUBJECT POSE
PPC	13.015	PRINT POSITION COORDINATES
PPC	14.015	PRINT POSITION COORDINATES
PPD	2.2030	PRINT POSITION DESCRIPTOR (NGI Increment 3)
PPD	14.014	PRINT POSITION DESCIPTORS
<u>PPD</u>	2.2028E*	PRINT POSITION DESCRIPTOR (NGI Increment 3)
PPD	<u>2.2032G*</u>	PRINT POSITION DESCRIPTION (NGI Increment 3)
PPD	2.2033F*	PRINT POSITION DESCRIPTOR (NGI Increment 3)
PQM	15.024	PALMPRINT QUALITY METRIC
PRI	2.076	PRIORITY
PRY	<u>1.006</u>	TRANSACTION PRIORITY
PTD	2.063	PERSON TYPE DESIGNATOR
PXS	10.022	PHOTO DESCRIPTION
RAC	2.025	RACE
RAP	2.070	REQUEST FOR ELECTRONIC RAP SHEET
<u>RCC</u>	<u>9.335</u>	RIDGE COUNT CONFIDENCE
RCD1	2.091	RIDGE CORE DELTA ONE FOR SUBPATTERN CLASSIFICATION
RCD2	2.092	RIDGE CORE DELTA TWO FOR SUBPATTERN CLASSIFICATION
RCN1	<u>2.091B*</u>	RIDGE COUNT NUMBER 1 (RCN1)
RCN2	<u>2.092B*</u>	RIDGE COUNT NUMBER 2 (RCN2)
<u>REC</u>	2.082	RESPONSE CODE
REF	<u>9.343</u>	RIDGE EDGE FEATURES
RES	<u>2.041</u>	RESIDENCE OF PERSON FINGERPRINTED
<u>RET</u>	2.005	RETENTION CODE
<u>RFF</u>	<u>9.311</u>	RIDGE FLOW MAP FORMAT
<u>RFM</u>	<u>9.310</u>	RIDGE FLOW MAP
RFP	2.037	REASON FINGERPRINTED
<u>RFR</u>	<u>2.095</u>	REQUEST FEATURES RECORD (NGI Increment 3)
ROI	<u>9.300</u>	REGION OF INTEREST
ROV	<u>9.018</u>	REGION OF VALUE
<u>RPR</u>	<u>2.096</u>	REQUEST PHOTO RECORD
RPS	<u>9.373</u>	RIDGE PATH SEGMENTS
RQF	<u>9.309</u>	RIDGE QUALITY MAP FORMAT
<u>RQM</u>	<u>9.308</u>	RIDGE QUALITY MAP
<u>RSR</u>	2.065	REPOSITORY STATISTICS RESPONSE
RSV	10.901	RESERVED FOR FUTURE DEFINITION by ANSI/NIST-ITL only
RSV	<u>13.901</u>	RESERVED FOR FUTURE DEFINITION by ANSI/NIST-ITL only

<u>Sep. 12July 8May 1327</u>, 2011

	<u>EBTS</u> Tag	
Element ID	Number	Element Name
RSV	<u>14.901</u>	RESERVED FOR FUTURE DEFINITION by ANSI/NIST-ITL only
RSV	<u>15.901</u>	RESERVED FOR FUTURE DEFINITION by ANSI/NIST-ITL only
<u>RSV</u>	$\frac{10.034}{10.037}$	Reserved for future use by ANSI/NIST-ITL
<u>RSV</u>	<u>10.046 -</u> <u>10.199</u>	Reserved for future use by ANSI/NIST-ITL
RSV	<u>10.905 –</u> <u>10.994</u>	RESERVED FOR FUTURE DEFINITION by ANSI/NIST-ITL only
RSV	<u>13.025 -</u> <u>13.199</u>	RESERVED FOR FUTURE DEFINITION by ANSI/NIST-ITL only
RSV	<u>13.905 –</u> <u>13.994</u>	RESERVED FOR FUTURE DEFINITION by ANSI/NIST-ITL only
RSV	<u>14.032-</u> <u>14.199</u>	RESERVED FOR FUTURE DEFINITION by ANSI/NIST-ITL only
RSV	<u>14.905 –</u> <u>14.994</u>	RESERVED FOR FUTURE DEFINITION by ANSI/NIST-ITL only
RSV	<u>15.031 -</u> <u>15.199</u>	RESERVED FOR FUTURE DEFINITION by ANSI/NIST-ITL only
RSV	<u>15.905 –</u> <u>15.994</u>	RESERVED FOR FUTURE DEFINITION by ANSI/NIST-ITL only
RSV	<u>9.026 -</u> <u>9.030</u>	RESERVED FOR FBI IAFIS FEATURE SET
RSV	<u>9.031 -</u> <u>9.055</u>	RESERVED FOR COGENT FEATURE SET
RSV	<u>9.056 -</u> <u>9.070</u>	RESERVED FOR MOTOROLA FEATURE SET
RSV	<u>9.071 -</u> <u>9.099</u>	RESERVED FOR SAGEM MORPPHO FEATURE SET
RSV	<u>9.100 -</u> <u>9.125</u>	RESERVED FOR NEC FEATURE SET
<u>RSV</u>	<u>9.125 -</u> <u>9.150</u>	RESERVED FOR MI-378 FIELDS
RSV	<u>9.151 -</u> <u>9.175</u>	RESERVED FOR IDENTIX FEATURE SET
RSV	<u>9.180 -</u> <u>9.225</u>	OTHER FEATURE SET DEFINED FIELDS
RSV	<u>9.226 -</u> <u>9.299</u>	Reserved for future use by ANSI/NIST-ITL
RSV	<u>9.304 -</u> <u>9.306</u>	Reserved for future use by ANSI/NIST-ITL
RSV	<u>9.318 -</u> <u>9.319</u>	Reserved for future use by ANSI/NIST-ITL
RSV	<u>9.328 -</u> <u>9.330</u>	Reserved for future use by ANSI/NIST-ITL
RSV	<u>9.336 -</u> <u>9.339</u>	Reserved for future use by ANSI/NIST-ITL
RSV	<u>9.358 -</u> <u>9.359</u>	Reserved for future use by ANSI/NIST-ITL
RSV	<u>9.363 -</u> <u>9.371</u>	Reserved for future use by ANSI/NIST-ITL

Element ID	<u>EBTS</u> <u>Tag</u> Number	Element Name
RSV	9.374 -	Reserved for future use by ANSI/NIST-ITL
RWF	<u>9.399</u> 9.313	RIDGE WAVELENGTH MAP FORMAT
RWM	9.312	RIDGE WAVELENGTH MAP
SAN	2.099	STATE ARREST NUMBER (Future Capability)
SAP	10.013	SUBJECT ACQUISITION PROFILE
SCNA	2.086	AFIS SEGMENT CONTROL NUMBER
SCO	2.007	SEND COPY TO
<u>SDOB</u>	<u>2.2007</u>	SUBMITTED DATE OF BIRTH (Future Capability)
<u>SEAL</u>	2.2019	SEAL ARREST FLAG (Future Capability)
<u>SEC</u>	10.027	SUBJECT EYE COLOR
<u>SEG</u>	14.021	FINGERPRINT SEGMENT POSITION(S)
<u>SERNO</u>	2.067C*	ORIGINATING FINGERPRINT READING SYSTEM SERIAL NUMBER (SERNO)
<u>SEX</u>	2.024	<u>SEX</u>
<u>SHC</u>	10.028	SUBJECT HAIR COLOR
<u>SHPS</u>	<u>10.016</u>	SCAN HORIZONTAL PIXEL SCALE
<u>SHPS</u>	<u>13.016</u>	SCANNED HORIZONTAL PIXEL SCALE
<u>SHPS</u>	14.016	SCAN HOR PIXEL SCALE
<u>SHPS</u>	<u>15.016</u>	SCAN HOR PIXEL SCALE
<u>SID</u>	<u>2.015</u>	STATE IDENTIFICATION NUMBER
<u>SII</u>	<u>2.2023</u>	SUPPLEMENTARY IDENTITY INFORMATION
<u>SIM</u>	<u>9.372</u>	SKELETONIZED IMAGE
<u>SLC</u>	10.008	SCALE UNITS
<u>SLC</u>	<u>13.008</u>	SCALE UNITS
<u>SLC</u>	14.008	SCALE UNITS
<u>SLC</u>	<u>15.008</u>	SCALE UNITS
<u>SLE</u>	<u>2.055</u>	CUSTODY OR SUPERVISORY STATUS LITERAL
<u>SMD</u>	10.042	SMT DESCRIPTORS
<u>SMS</u>	10.041	SCAR/MARK/TATTOO SIZE
<u>SMT</u>	<u>2.026</u>	SCARS, MARKS, AND TATTOOS
<u>SMT</u>	<u>10.040</u>	NCIC DESIGNATION CODE
<u>SNAM</u>	<u>2.2008</u>	SUBMITTED NAME (Future Capability)
SOC	<u>2.016</u>	SOCIAL SECURITY ACCOUNT NUMBER
SOD	<u>9.178</u>	OTHER VENDOR SETS - SYSTEM OR DEVICE
SOR	<u>10.997</u>	SOURCE REPRESENTATION
SOR	<u>13.997</u>	SOURCE REPRESENTATION
SOR	<u>14.997</u>	SOURCE REPRESENTATION
SOR	<u>15.997</u>	SOURCE REPRESENTATION
<u>SPA</u>	<u>10.025</u>	SUBJECT POSE ANGLES
<u>SPCN</u>	<u>2.093</u>	SPECIAL POPULATION COGNIZANT FILE NUMBER (Future Capability)
<u>SPD</u>	<u>13.014</u>	SEARCH POSITION DESCRIPTORS

	<u>EBTS</u> Tag	
Element ID	Number	Element Name
<u>SQM</u>	<u>14.023</u>	SEGMENTATION QUALITY METRIC
<u>SQS</u>	<u>10.024</u>	SUBJECT QUALITY SCORES
SRC	10.004	SOURCE AGENCY/ORI
SRC	13.004	SOURCE AGENCY/ORI
SRC	<u>14.004</u>	SOURCE AGENCY/ORI
SRC	<u>15.004</u>	SOURCE AGENCY/ORI
SRF	<u>2.059</u>	SEARCH RESULTS FINDINGS
SSD	2.054	CUSTODY OR SUPERVISORY STATUS - START DATE
<u>SVPS</u>	<u>10.017</u>	SCAN VERTICAL PIXEL SCALE
<u>SVPS</u>	13.017	SCANNED VERTICAL PIXEL SCALE
<u>SVPS</u>	14.017	SCAN VERT PIXEL SCALE
<u>SVPS</u>	15.017	SCAN VERT PIXEL SCALE
SXS	<u>10.026</u>	SUBJECT FACIAL DESCRIPTION
<u>T10</u>	<u>10.039</u>	TYPE-10 REFERENCE NUMBER
TAA	<u>2.087</u>	TREAT AS ADULT
<u>TCN</u>	<u>1.009</u>	TRANSACTION CONTROL NUMBER
TCR	<u>1.010</u>	TRANSACTION CONTROL REFERENCE
THPS	<u>10.009</u>	TRANSMITTED HORIZONTAL PIXEL SCALE
<u>TMC</u>	10.031	TIERED MARKUP COLLECTION
<u>TOT</u>	<u>1.004</u>	TYPE OF TRANSACTION
TOT	<u>2.2032C*</u>	TOT OF DISSEMINATION (NGI Increment 3)
TRV	<u>9.314</u>	TONAL REVERSAL
<u>TSR</u>	2.043	TYPE OF SEARCH REQUESTED
<u>TVPS</u>	<u>10.010</u>	TRANSMITTED VERTICAL PIXEL SCALE
<u>UCN</u>	2.064A*	UNIVERSAL CONTROL (UCN) NUMBER
UCN	<u>2.2033A*</u>	FBI NUMBER/UCN (NGI Increment 3)
UDF	<u>10.200-</u> <u>10.900</u>	USER-DEFINED FIELDS
UDF	<u>13.200-</u> <u>13.900</u>	USER-DEFINED FIELDS
<u>UDF</u>	<u>14.201-</u> <u>14.900</u>	USER-DEFINED FIELDS
<u>UDF</u>	<u>15.201-</u> <u>15.900</u>	USER-DEFINED FIELDS
ULF	<u>2.083</u>	UNSOLVED LATENT FILE
ULR	<u>2.2034</u>	UNSOLVED LATENT RETAINED (NGI Increment 3)
VER	<u>1.002</u>	VERSION
<u>VLL</u>	<u>7.007</u>	VERTICAL LINE LENGTH
VLL	10.007	VERTICAL LINE LENGTH
<u>VLL</u>	13.007	VERTICAL LINE LENGTH
VLL	14.007	VERTICAL LINE LENGTH
VLL	15.007	VERTICAL LINE LENGTH

	<u>EBTS</u> Tag						
Element ID	Number	Element Name		,	Formatted: Indent: Left: 0", First li		
VPS	<u>13.010</u>	VERTICAL PIXEL SCALE		- /	Space Before: 0.4 line, Widow/Orpha Tab stops: Not at -0.75" + -0.5" +		
VPS	<u>14.010</u>	VERTICAL PIXEL SCALE		1	2.5" + 3" + 3.5" + 4" + 4.5" + 5 + 6" + 6.5" + 7" + 7.5" + 8" + 3		
VPS	<u>15.010</u>	VERTICAL PIXEL SCALE		/ /	Formatted: Indent: Left: 0", First li)
WGT	<u>2.029</u>	<u>WEIGHT</u>	1	' ,'	Space Before: 0.4 line, Widow/Orpha	an control,	
WTR	<u>2.030</u>	WEIGHT RANGE	i i	1	Tab stops: Not at -0.75" + -0.5" + 2.5" + 3" + 3.5" + 4" + 4.5" + 5		
Element ID	EBTS Tag	Element Name	<u>ج</u> ا	/ /	+ 6" + 6.5" + 7" + 7.5" + 8" + 4 Formatted: Indent: Left: 0", First li	8.5"	
	Number		4	1	Space Before: 0.4 line, Widow/Orpha	an control,	
ACN	2.071	ACTION TO BE TAKEN		í.	Tab stops: Not at -0.75" + -0.5" + 2.5" + 3" + 3.5" + 4" + 4.5" + 5		
AFM	14.02 4	ALTERNATE FINGERPRINT QUALITY METRIC			+ 6" + 6.5" + 7" + 7.5" + 8" + 8	8.5"	ļ
AFV	9.013	AFIS FEATURE VECTOR		{	Formatted	[647]	ļ
AGR	2.023	AGE RANGE			Formatted	[648]	ļ
AKA	2.019	ALIASES		{	Formatted	[[649]	ļ
AMP	2.084	AMPUTATED OR BANDAGED		{	Formatted	[650]	ļ
AMPCD	2.084B [™]	AMPUTATED OR BANDAGED CODE		{	Formatted	[[651]	J
AOL	2.047B[*]	ARREST OFFENSE LITERAL		{	Formatted	[[652]	J
APAT	9.017A [*]	PATTERN CLASSIFICATION	•	{	Formatted	[[653]	J
APC	9.017	AFIS/FBI PATTERN CLASSIFICATION	•	{	Formatted	[654]	J
ASL	2.047	ARREST SEGMENT LITERAL	•	{	Formatted	[[655]	J
ATR	<u>2.2032</u>	AUDIT TRAIL RECORD	•~.	{	Formatted	[656]	J
ATN	2.006	"ATTENTION" INDICATOR	* ~.	{	Formatted	[657]	J
BCD	99.005	BIOMETRIC CAPTURE DATE	* ~.	{	Formatted	[658]	J
BDB	99.999	BIOMETRIC DATA BLOCK	* ~.	{	Formatted	[659]	J
BDQ	99.102	BIOMETRIC DATA QUALITY	* ~.	{	Formatted	[660]	J
BFO	99.103	BDB FORMAT OWNER	4 ~.	{	Formatted	[[661]	J
BFT	99.104	BIOMETRIC FORMAT TYPE	4 ~.	{	Formatted	[[662]	J
BPX	13.012	BITS PER PIXEL	* ~ .	{	Formatted	[[663]]
BIA	<u>2.2031</u>	BIOMETRIC IMAGE AVAILABLE	* ~.	{	Formatted	[[664]]
BIA	2.2033H*	BIOMETRIC IMAGE AVAILABLE	4		Formatted	[665]	}
BID	<u>2.2028</u>	BIOMETRIC IMAGE DESCRIPTION	4		Formatted	[666]	1
BPX	14.012	BITS PER PIXEL	4 ~ .		Formatted	[667]	1
BPX	15.012	BITS PER PIXEL	* ~.		Formatted	[668]	1
BPX	16.012	BITS PER PIXEL	* ~ .		Formatted	[669]	1
BPX	17.012	BITS PER PIXEL	4 ~ .		Formatted	[[670]	1
<u>BSI</u>	2.2029	BIOMETRIC SET IDENTIFIER	4~.		Formatted	([671]	1
<u>BSI</u>	2.2028C*	BIOMETRIC SET IDENTIFIER	4~.		Formatted	([671]	1
<u>BSI</u>	<u>2.2032D*</u>	BIOMETRIC SET IDENTIFIER	4 - ,		Formatted	[672]	1
BSI	2.2033C*	BIOMETRIC SET IDENTIFIER	4 - ,		Formatted		1
BTY	99.101	BIOMETRIC TYPE	4 ~.		Formatted	[674]	1
CAN	2.064	CANDIDATE LIST	* ~.		Formatted	[[675]	1
CCN	2.094	COURT CASE NUMBER	* ~.		Formatted	[676]	j
					i viniatteu	[[677]	J

L-13

Sep. 12July 8May 1327, 2011

IAFIS-DOC-01078-9.2<u>3 Draft</u>

Sen.	12 July	8May	1327	2011
Dep.	120 uly	UTTTU.	10419	AOII

Element ID	<u>EBTS</u> <u>Tag</u>	El mont Norre
Element ID	2.051A*	Element Name
CES		COURT DISPOSITION DATE
CFS	2.077	CANCEL FRICTION RIDGE SEARCH
CGA	10.011	COMPRESSION ALGORITHM
CGA	13.011	COMPRESSION ALGORITHM
CGA	14.011	COMPRESSION ALGORITHM
CGA	15.011	COMPRESSION ALGORITHM
CGA	16.011	COMPRESSION ALGORITHM
CGA	17.011	COMPRESSION ALGORITHM
CHQ	9.02 4	CHARACTERIZATION QUALITY
CIDN	2.2022	CONTRIBUTOR ASSIGNED IDENTIFICATION NUMBER
CIN	2.010	CONTRIBUTOR CASE IDENTIFIER NUMBER
CIN_ID	2.010B*	CONTRIBUTOR CASE ID
CIN_PRE	2.010A[*]	CONTRIBUTOR CASE PREFIX
CIX	2.011	CONTRIBUTOR CASE IDENTIFIER EXTENSION
CLQ	9.025	CLASSIFIER QUALITY
CNL	<u>2.2033</u>	CANDIDATE INVESTIGATIVE LIST
CNT	1.003	FILE CONTENT
COF	9.019	COORDINATE OFFSETS
COL	2.051₿ *	COURT OFFENSE LITERAL
COL	10.043	COLORS PRESENT
COM	13.020	COMMENT
COM	14.020	COMMENT
COM	15.020	COMMENT
COM	16.020	COMMENT
CPL	2.051C*	OTHER COURT SENTENCE PROVISION LITERAL
CRA	9.021	CORE ATTRIBUTES
CRI	2.073	CONTROLLING AGENCY IDENTIFIER
CRN	2.085	CIVIL RECORD NUMBER
CSF	2.2006	CASCADED SEARCH FLAG
CSL	2.051	COURT SEGMENT LITERAL
CSP	10.012	COLOR SPACE
CSP	16.013	COLOR SPACE
CSP	17.013	COLOR SPACE
CSR	2.048	CIVIL SEARCH REQUESTED INDICATOR
CST	2.061	CASE TITLE
CTZ	2.021	COUNTRY OF CITIZENSHIP
DAI	1.007	DESTINATION AGENCY IDENTIFIER
DAT	1.005	DATE
DAT	<u>2.2032B*</u>	DATE OF DISSEMINATION
DAT	13.999	IMAGE DATA
1		

	Formatted: Indent: Left: 0", First Space Before: 0.4 line, Widow/Orpl Tab stops: Not at -0.75" + -0.5" + 2.5" + 3" + 3.5" + 4" + 4.5" + + 6" + 6.5" + 7" + 7.5" + 8" +	han control
	Formatted	[678]
	Formatted	[679]
	Formatted	[[680]
	Formatted	[681]
	Formatted	[[682]
	Formatted	[683]
	Formatted	[684]
	Formatted	[685]
	Formatted	[686]
	Formatted	[687]
	Formatted	[688]
	Formatted	[689]
	Formatted	[690]
	Formatted	[691]
	Formatted	[692]
	Formatted	[693]
	Formatted	[694]
	Formatted	[695]
	Formatted	[696]
	Formatted	[697]
	Formatted	[698]
	Formatted	[699]
	Formatted	[700]
	Formatted	[701]
	Formatted	[[702]
	Formatted	[703]
	Formatted	[[704]]
-]]	Formatted	[[705]
-]]	Formatted	[706]
-] -	Formatted	[[707]
	Formatted	[708]
	Formatted	[709]
- []	Formatted	[710]
	Formatted	[711]
	Formatted	[[712]]
	Formatted	[[713]
-	Formatted	[714]
	Formatted	[[715]
	Formatted	[716]

* - * - * - * -

--

٠.

< . < . < .

• .

٠.

Element ID	<u>EBTS</u> <u>Tag</u> Number	Element Name
ĐAT	10.999	IMAGE DATA
DAT	13.999	IMAGE DATA
DAT	14.999	IMAGE DATA
DAT	15.999	IMAGE DATA
DAT	16.999	IMAGE DATA
DATUM_ID	2. 2027	GEOGRAPHIC COORDINATE DATUM
DCS	1.015	DIRECTORY OF CHARACTER SETS
ÐÐ	<u>9.021₿</u> *	DIRECTION IN DEGREES (DDD)
ÐIÐ	9.022₿ *	UPWARD FLOW DIRECTION (DDD)
ÐIÐ	9.022C*	LEFTWARD FLOW DIRECTION (DDD)
ÐIÐ	9.022D*	RIGHTWARD FLOW DIRECTION (DDD)
DLA	9.022	DELTA ATTRIBUTES
DMI	2.2013	DISPOSITION MAINTENANCE INDICATOR
DMM	10.030	DEVICE MONITORING MODE
DMM	14.030	DEVICE MONITORING MODE
ÐMM	15.030	DEVICE MONITORING MODE
ÐMM	16.030	DEVICE MONITORING MODE
DMM	17.030	DEVICE MONITORING MODE
DNAC	2.2018	DNA CODIS FLAG
DNAF	2.2016	DNA FLAG
DOA	2.045	DATE OF ARREST
DOB	2.022	DATE OF BIRTH
DOM	1.013	DOMAIN NAME
DOO	2.047A [≛]	DATE OF OFFENSE
DORI	2.2017	DNA LOCATION
DOS	2.046	DATE OF ARREST-SUFFIX
DPR	2.038	DATE PRINTED
ÐUI	17.017	DEVICE UNIQUE IDENTIFIER
EAD	2.039	EMPLOYER AND ADDRESS
ECL	17.020	EYE COLOR
EID	2.049	EMPLOYEE IDENTIFICATION NUMBER
ERS	2.075	ELECTRONIC RAP SHEET
ETC	2.069	ESTIMATED TIME TO COMPLETE
EXP	2.080	RESPONSE EXPLANATION
EYE	2.031	COLOR EYES
<u>EVI</u>	<u>2.2035</u>	<u>EVENT IDENTIFIER</u>
FBI/UCN	2.014	FBI NUMBER (UCN)
FBI/UCN	<u>2.2028A*</u>	<u>FBI NUMBER (UCN)</u>
FBI/UCN	<u>2.2033A*</u>	<u>FBI NUMBER (UCN)</u>
FCD	14.005	FINGERPRINT CAPTURE DATE

	Formatted: Indent: Left: 0", First Space Before: 0.4 line, Widow/Orph Tab stops: Not at -0.75" + -0.5" + 2.5" + 3" + 3.5" + 4" + 4.5" +	nan control.
*	2.5" + 3" + 3.5" + 4" + 4.5" + + 6" + 6.5" + 7" + 7.5" + 8" +	5" + 5.5" 8.5"
*	Formatted	[717]
	Formatted	[[718]]
	Formatted	[719]
11	Formatted	[[720]
1	Formatted	[721]
11	Formatted	[[722]
	Formatted	[[723]
	Formatted	[724]
	Formatted	[725]
	Formatted	[[726]
	Formatted	[727]
	Formatted	[728]
	Formatted	[729]
	Formatted	[730]
4	Formatted	[731]
	Formatted	[732]
+	Formatted	[733]
+	Formatted	[734]
+	Formatted	[735]
4	Formatted	[736]
4	Formatted	[737]
+	Formatted	[738]
+	Formatted	[739]
+	Formatted	[740]
+	Formatted	[[741]]
+	Formatted	[742]
+	Formatted	[743]
+	Formatted	[744]
+	Formatted	[745]
+	Formatted	[746]
*	Formatted	[747]
+	Formatted	[748]
+	Formatted	[749]
*	Formatted	[[750]
+	Formatted	[751]
* · · ·	Formatted	[[752]
+	Formatted	([753])
+	Formatted	[[754]]
	Formatted	([755])

L-15

Sep. 12July 8May 1327, 2011

Sep. 12July 8May 1327, 2011

	<u>EBTS</u> Tag	
Element ID	Number	Element Name
FCP	9.016	FINGERPRINT CHARACTERIZATION PROCESS
FFN	2.003	FBI FILE NUMBER
FGN	9.014	FRICTION RIDGE GENERALIZED POSITION FINGER NUMBER
FGP	2.034A *	FRICTION RIDGE GENERALIZED POSITION FINGER NUMBER
FGP	<u>2.074</u>	<u>FRICTION INGERRIDGE GENERALIZED POSITION</u>
FGP	2.084 Å [≛]	FINGER NUMBER FRICTION RIDGE GENERALIZED POSITION
FGP	2.091A [*]	FRICTION RIDGE GENERALIZED POSITION FINGER NUMBER
FGP	2.092A *	FRICTION RIDGE GENERALIZED POSITION FINGER NUMBER
FGP	2.074	FINGER POSITION
<u>FGP</u>	<u>2.2039A*</u>	FRICTION RIDGE GENERALIZED POSITION
FGP	<u>2.2033E</u>	FRICTION RIDGE GENERALIZED POSITION
FGP	7.004	FRICTION RIDGE GENERALIZED INGER POSITION
FGP	9.006	F <u>RICTION RIDGE GENERALIZEDINGER POSITION</u>
FGP	13.013	FINGER/PALM POSITION
FGP	14.013	FINGER POSITION
<u>FIC</u>	<u>2.2030B*</u>	FINGER IMAGE CODE
FID	17.003	FEATURE IDENTIFIER
FIU	2.072	FINGERPRINT IMAGE(S) UPDATED
FMT	9.004	MINUTIAE FORMAT
FNR	2.057	FINGER NUMBER(S) REQUESTED
FNR	<u>2.2028D*</u>	FRICTION RIDGE POSITION REQUESTED
FNR	2.2032F*	FRICTION RIDGE POSITION REQUESTED
FNU	2.064 Å [≛]	FBI NUMBER
FPC	2.033	NCIC FINGERPRINT CLASSIFICATION
FPC	9.007	FINGERPRINT PATTERN CLASSIFICATION
GCA	7.008	GRAYSCALE COMPRESSION ALGORITHM
GEO	2.044	GEOGRAPHICAL AREA OF SEARCH
GEO_CORD	2. 2026	GEOGRAPHIC COORDINATE LOCATOR
GEO_TIME	2. 2025	GEOGRAPHIC COORDINATE DATE TIME STAMP
GMT	1.014	GREENWICH MEAN TIME
GUI	17.018	GLOBAL UNIQUE IDENTIFIER
HAI	2.032	HAIR COLOR
HDV	99.100	CBEFF HEADER VERSION
HGT	2.027	HEIGHT
HLL	7.006	HORIZONTAL LINE LENGTH
HLL	10.006	HORIZONTAL LINE LENGTH
HLL	13.006	HORIZONTAL LINE LENGTH
HLL	14.006	HORIZONTAL LINE LENGTH
HLL	15.006	HORIZONTAL LINE LENGTH
HLL	16.006	HORIZONTAL LINE LENGTH
	010 5 0 C *	

	Formatted: Indent: Left: 0", First lin Space Before: 0.4 line, Widow/Orpha Tab stops: Not at -0.75" + -0.5" + 2.5" + 3" + 3.5" + 4" + 4.5" + 5 + 6" + 6.5" + 7" + 7.5" + 8" + 8	n control, 1" + 2" + " + 5.5"
	Formatted	
	Formatted	[[756]]
	Formatted	[[757]]
	Formatted	[[758]]
	Formatted	[[759]]
	Formatted	[[760]]
	Formatted	[[761]]
	Formatted	[[762]]
	Formatted	<u>[[763]</u> [[764]]
	Formatted	
· · · .	Formatted	[765]
· · · .	Formatted	[767]
	Formatted	[[768]
	Formatted	[769]
	Formatted	[[770]
	Formatted	([771])
	Formatted	[[772]
	Formatted	[[773]
	Formatted	[774]
	Formatted	[[775]
[]	Formatted	[776]
[]	Formatted	[777]
	Formatted	[[778]]
	Formatted	[[779]]
	Formatted	[780]
	Formatted	[781]
	Formatted	[782]
	Formatted	[783]
	Formatted	[784]
	Formatted	[[785]
	Formatted	[[786]]
11-	Formatted	[787]
	Formatted	[788]
	Formatted	[789]
	Formatted	[790]
	Formatted	[791]
	Formatted	[792]
	Formatted	[793]
	Formatted	[794]

*' *:

* * *

۰.

•

* * * * * * * * * *

*

* * * * * *

* * * * * * * * *

Element ID	<u>EBTS</u> <u>Tag</u> <u>Number</u>	Element Name
HLL	17.006	HORIZONTAL LINE LENGTH
HPS	10.009	HORIZONTAL PIXEL SCALE
HPS	13.009	HORIZONTAL PIXEL SCALE
HPS	14.009	HORIZONTAL PIXEL SCALE
HPS	15.009	HORIZONTAL PIXEL SCALE
HPS	16.009	HORIZONTAL PIXEL SCALE
IPS	17.009	HORIZONTAL PIXEL SCALE
ITI	2.2024	HIT TYPE INDICATOR
HTR	2.028	HEIGHT RANGE
CO	2.056	IDENTIFICATION COMMENTS
ÐC	2.002	IMAGE DESIGNATION CHARACTER
DC	<u>2.2033I*</u>	IMAGE DESIGNATION CHARACTER
ĐC	7.002	IMAGE DESIGNATION CHARACTER
ĐC	9.002	IMAGE DESIGNATION CHARACTER
ÐC	10.002	IMAGE DESIGNATION CHARACTER
ĐC	13.002	IMAGE DESIGNATION CHARACTER
ĐC	14.002	IMAGE DESIGNATION CHARACTER
ĐC	15.002	IMAGE DESIGNATION CHARACTER
ĐC	16.002	IMAGE DESIGNATION CHARACTER
ĐC	17.002	IMAGE DESIGNATION CHARACTER
ĐC	99.002	IMAGE DESIGNATION CHARACTER
FS	2.2021	IDENTIFICATION FIREARMS SALES
Ð	17.999	IRIS IMAGE DATA
IR	2.2012	IRIS IMAGES REQUESTED
MA	2.067	IMAGE CAPTURE EQUIPMENT
MG	7.009	IMAGE DATA
MP	7.003	IMPRESSION TYPE
MP	9.003	IMPRESSION TYPE
MP	13.003	IMPRESSION TYPE
MP	14.003	IMPRESSION TYPE
MP	15.003	IMPRESSION TYPE
MT	2.062	IMAGE TYPE (IF TYPE -7 IMAGES)
MT	2.2028B*	IMAGE TYPE
MT	2.2032E*	IMAGE TYPE DISSEMINATED
MT	<u>2.2033D</u>	IMAGE TYPE
MT	10.003	IMAGE TYPE
₽C	17.016	IMAGE PROPERTY CODE
IQS	17.024	IMAGE QUALITY SCORE
RD	17.005	IRIS CAPTURE DATE
I SR	7.005	IMAGE SCANNING RESOLUTION

1	Formatted: Indent: Left: 0", First li	
1	Space Before: 0.4 line, Widow/Orpha Tab stops: Not at -0.75" + -0.5" +	
	2.5" + 3" + 3.5" + 4" + 4.5" + 5	" + 5.5"
	+ 6" + 6.5" + 7" + 7.5" + 8" + 8	3.5"
	Formatted	([795])
	Formatted	[796]
	Formatted	[797]
	Formatted	[798]
	Formatted	[[799]]
	Formatted	[[800]
	Formatted	[801]
	Formatted	[[802]
	Formatted	[803]
	Formatted	[[804]]
	Formatted	[[805]
	Formatted	[[806]
	Formatted	[[807]]
	Formatted	[[808]
	Formatted	[809]
	Formatted	[[810]
	Formatted	[811]
	Formatted	[812]
	Formatted	[813]
	Formatted	[814]
	Formatted	[815]
	Formatted	[[816]]
	Formatted	[[817]
	Formatted	[818]
	Formatted	[[819]]
	Formatted	[[820]
	Formatted	[[821]]
	Formatted	[[822]
	Formatted	[[823]
	Formatted	[[824]
	Formatted	[[825]
	Formatted	[[826]
	Formatted	[[827]
	Formatted	[828]
	Formatted	[[829]
	Formatted	[830]
	Formatted	[831]
1	Formatted	[832]
-	Formatted	[[833]

•

۰.

* . * .

IAFIS-DOC-01078-9.23 Draft

L-17

Element ID	<u>EBTS</u> <u>Tag</u> Number	Element Name
HTD	2.058	IMAGE RECORD TYPE DESIRED
LATD		LATITUDE DEGREE
LATM		LATITUDE MINUTE
LATS		LATITUDE SECOND
LCD	13.005	LATENT CAPTURE DATE
LCN	2.012	FBI LATENT CASE NUMBER
LCX	2.013	FBI LATENT CASE EXTENSION
LEN	1.001	LOGICAL RECORD LENGTH
LEN	2.001	LOGICAL RECORD LENGTH
LEN	7.001	LOGICAL RECORD LENGTH
LEN	9.001	LOGICAL RECORD LENGTH
LEN	10.001	LOGICAL RECORD LENGTH
LEN	13.001	LOGICAL RECORD LENGTH
LEN	14.001	LOGICAL RECORD LENGTH
LEN	15.001	LOGICAL RECORD LENGTH
LEN	16.001	LOGICAL RECORD LENGTH
LEN	17.001	LOGICAL RECORD LENGTH
LEN	99.001	LOGICAL RECORD LENGTH
LOND	2. 2026D*	LONGITUDE DEGREE
LONM	2. 2026E*	LONGITUDE MINUTE
LONS	2. 2026F*	LONGITUDESECOND
LQM	13.024	LATENT QUALITY METRIC
MAK	2.067A *	ORIGINATING FINGERPRINT READING SYSTEM MAKE
MAT	9.023	MINUTIAE AND RIDGE COUNT DATA
MDX	9.023A *	MINUTIAE INDEX NUMBER (III)
MET	9.016C*	METHOD
MIL	2.042	MILITARY CODE
MMS	17.019	MAKE/MODEL/SERIAL NUMBER
MNT	9.023D*	MINUTIA TYPE
MNU	2.017	MISCELLANEOUS IDENTIFICATION NUMBER
MODL	2.067B *	ORIGINATING FINGERPRINT READING SYSTEM MODEL
MRO	9.023E *	MINUTIA INDEX AND RIDGE COUNT OCTANT 0 (NNNCC)
MRO	9.023F *	MINUTIA INDEX AND RIDGE COUNT OCTANT 1 (NNNCC)
MRO	9.023G[*]	MINUTIA INDEX AND RIDGE COUNT OCTANT 2 (NNNCC)
MRO	9.023 ₩ [≛]	MINUTIA INDEX AND RIDGE COUNT OCTANT 3 (NNNCC)
MRO	9.0231*	MINUTIA INDEX AND RIDGE COUNT OCTANT 4 (NNNCC)
MRO	9.023J *	MINUTIA INDEX AND RIDGE COUNT OCTANT 5 (NNNCC)
MRO	9.023K *	MINUTIA INDEX AND RIDGE COUNT OCTANT 6 (NNNCC)
MRO	9.023L*	MINUTIA INDEX AND RIDGE COUNT OCTANT 7 (NNNCC)
MSC	2.089	MATCH SCORE

	Formatted: Indent: Left: 0", First Space Before: 0.4 line, Widow/Orpl Tab stops: Not at -0.75" + -0.5" + 2.5" + 3" + 3.5" + 4" + 4.5" + + 6" + 6.5" + 7" + 7.5" + 8" +	han control, 1" + 2" + 5" + 5.5"
	Formatted	[[834]
	Formatted	[835]
	Formatted	[836]
	Formatted	[[837]
	Formatted	[838]
	Formatted	[839]
	Formatted	[840]
	Formatted	[841]
	Formatted	[842]
	Formatted	[843]
	Formatted	[844]
	Formatted	[845]
	Formatted	[846]
	Formatted	[847]
	Formatted	[848]
	Formatted	[849]
	Formatted	[850]
	Formatted	[851]
	Formatted	[852]
	Formatted	[[853]
	Formatted	[[854]
	Formatted	[855]
	Formatted	[[856]
	Formatted	[[857]
	Formatted	[[858]
	Formatted	[859]
	Formatted	[860]
	Formatted	([861]
	Formatted	[862]
	Formatted	[[863]
	Formatted	[864]
	Formatted	([865]
	Formatted	[866]
· • • •	Formatted	
·	Formatted	[[867]
	Formatted	[[868]
·	Formatted	[[869]
·	Formatted	[[870]
·	Formatted	[871]
	([[872]
e n. 1	2. July 8May 1327, 2011	

◆ . ◆ .

IAFIS-DOC-01078-9.2<u>3 Draft</u>

	EBTS					
Element ID	<u>Tag</u> Number	Element Name		, l	Formatted	[873]
MSC	2.2033G*	MATCH SCORE	*/]_{	Formatted	[874]
MSG	2.060	STATUS/ERROR MESSAGE	*/ [*]	[]	Formatted	[875]
NAM	2.000	NAME	*/ [/]	[]]	Formatted	[876]
NAM	2.064B*	NAME	**************************************	[]]	Formatted	[877]
NAM	2.018	NAME	*/ [*]	[[Formatted	[878]
NAM	2.2033B*	MASTER NAME	*/	{	Formatted: Font: Bold)
NAM1	2.20031	NAME-ONE	•] - {	Formatted	[879]
NAM2	2.2001	NAME-TWO	4.		Formatted	[880]
NAM3	2.2002	NAME-THREE	4.		Formatted	[881]
NAM4	2.2003	NAME FOUR	4.] - {	Formatted	[882]
NAM5	2.2005	NAME-FIVE	.		Formatted	[883]
NCR	2.079	NUMBER OF CANDIDATES / IMAGES RETURNED	4 ر	{	Formatted	[884]
NDR	2.098	NAME OF DESIGNATED REPOSITORY	4 .	- {	Formatted	[885]
NIR	2.2010	NUMBER OF IMAGES REQUESTED	.] - {	Formatted	[886]
NMN	9.015	NUMBER OF MINUTIAE	.	- {	Formatted	[887]
NOT	2.088	NOTE FIELD	<u>+ _</u>	- {	Formatted	[888]
NOT	2.2033J*	NOTE FIELD	4 ر] - {	Formatted	[889]
NQM	<u>14.022</u>	NIST QUALITY METRIC	.] - {	Formatted	[890]
NSR	1.011	NATIVE SCANNING RESOLUTION	* . j	- {	Formatted	[891]
NTR	1.012	NOMINAL TRANSMITTING RESOLUTION	4 ر] -{	Formatted	[892]
OCA	2.009	ORIGINATING AGENCY CASE NUMBER	.] - {	Formatted	[893]
OCP	2.040	OCCUPATION	.] - {	Formatted	[894]
OFC	2.053	OFFENSE CATEGORY	*.] - {	Formatted	[895]
ORI	1.008	ORIGINATING AGENCY IDENTIFIER	* . j] - {	Formatted	[896]
ORI	2.2032A*	ORIGINATING AGENCY IDENTIFIER	<u>+</u>] - {	Formatted	[897]
ORN	<u>9.020</u>	ORIENTATION UNCERTAINTY	.] - {	Formatted	[898]
PAS	10.023	PHOTO ACQUISITION SOURCE	.] -{	Formatted	[899]
PAT	2.03 4	PATTERN LEVEL CLASSIFICATIONS	.] - {	Formatted	[900]
PATCL	2.034B[*]	PATTERN CLASSIFICATION CODE	4.	[] {	Formatted	[901]
PCD	15.005	PALMPRINT CAPTURE DATE	.] -{	Formatted	[902]
PEN	2.078	PENETRATION QUERY RESPONSE	.] - {	Formatted	[903]
PHD	10.005	PHOTO DATE	4] -{	Formatted	[904]
PHT	2.036	"PHOTO AVAILABLE" INDICATOR	.] {	Formatted	[905]
PLP	15.013	PALMPRINT POSITION	+	$\left(\right)$	Formatted	[906]
POA	10.021	POSE OFFSET ANGLE	+	$\left(\right)$	Formatted	[907]
POB	2.020	PLACE OF BIRTH	*	-{	Formatted	[908]
POS	10.020	SUBJECT POSE	+		Formatted	[909]
PPA	2.035	"PALMPRINTS AVAILABLE" INDICATOR	+	-{	Formatted	[910]
PPC	13.015	PRINT POSITION COORDINATES	+	- {	Formatted	[911]
PPC	14.015	PRINT POSITION COORDINATES	* .	$\left(\right)$	Formatted	[912]
				- {	Formatted	[913]

L-19

	<u>EBTS</u> <u>Tag</u>	
Element ID	Number	Element Name
PPD	<u>2.2030</u>	PRINT POSITION DESCRIPTORS
PPD	2.2028E*	PRINT POSITION DESCRIPTORS
PPD	2.2032G*	PRINT POSITION DESCRIPTORS
PPD	2.2033F*	PRINT POSITION DESCRIPTORS
PPD	14.014	PRINT POSITION DECSRIPTORS
PQM	15.024	PALMPRINT QUALITY METRIC
PRI	2.076	PRIORITY
PRY	1.006	TRANSACTION PRIORITY
PTD	2.063	PERSON TYPE DESIGNATOR
PTY	2.2009	PHOTO TYPE
PUM	9.021C*	POSITION UNCERTAINTY (RRRR)
PUM	9.022E*	POSITION UNCERTAINTY (RRRR)
PXS	10.022	PHOTO DESCRIPTION
QDD	2.004	QUERY DEPTH OF DETAIL
QMS	9.023C *	QUALITY MEASURE
RAC	2.025	RACE
RAE	17.014	ROTATION ANGLE OF EYE
RAP	2.070	REQUEST FOR ELECTRONIC RAP SHEET
RAU	17.015	ROTATION UNCERTAINTY
*tbd	2.052	RAP BACK REQUEST
*tbd	2.2014	RAP BACK ELIGIBILITY
*tbd	2.2015	RAP BACK EXPIRATION DATE
*tbd	2.2011	RAP BACK VERIFICATION STATUS
*tbd	2.2020	RAP BACK RECIPIENT
RCD1	2.091	RIDGE CORE DELTA ONE FOR SUBPATTERN
RCD2	2.092	RIDGE CORE DELTA TWO FOR SUBPATTERN
RCN1	2.091B[*]	RIDGE COUNT NUMBER 1
RCN1	<u>9.017₿</u> *	FIRST SUBPATTERN RIDGE COUNT
RCN2	2.092B[*]	RIDGE COUNT NUMBER 2
RCN2	9.017C*	SECOND SUBPATTERN RIDGE COUNT
REC	2.082	RESPONSE CODE
RES	2.041	RESIDENCE OF PERSON FINGERPRINTED
RET	2.005	RETENTION CODE
RFP	2.037	REASON FINGERPRINTED
RFR	2.095	REQUEST FEATURES RECORD
ROV	9.018	REGION OF VALUE POLYGON
RPR	2.096	REQUEST PHOTO RECORD
RSO	9.023M*	OCTANT RESIDUALS (RRRRRRR)
RSR	2.065	REPOSITORY STATISTICS RESPONSE
SAN	2.099	STATE ARREST NUMBER

	Formattade Indants Lafts O" First li	no. 0"
1	Formatted: Indent: Left: 0", First li Space Before: 0.4 line, Widow/Orpha	
1	Tab stops: Not at -0.75" + -0.5" +	1" + 2" +
	2.5" + 3" + 3.5" + 4" + 4.5" + 5 + 6" + 6.5" + 7" + 7.5" + 8" + 8	" + 5.5" 3.5"
	Formatted	[914]
	Formatted	([915])
	Formatted	[[916]
	Formatted	[[917]
	Formatted	[[918]
	Formatted	[[919]
	Formatted	[[920]
	Formatted	[921]
	Formatted	[922]
11	Formatted	[923]
11	Formatted	[924]
	Formatted	[925]
]_+	Formatted	[926]
]]	Formatted	[927]
	Formatted	[928]
	Formatted	[929]
	Formatted	[930]
	Formatted	[931]
	Formatted	[932]
	Formatted	[933]
	Formatted	[934]
	Formatted	[935]
	Formatted	[936]
	Formatted	[[937]]
	Formatted	[938]
	Formatted	[939]
	Formatted	[940]
	Formatted	[941]
	Formatted	[942]
	Formatted	[943]
	Formatted	[944]
	Formatted	[945]
	Formatted	[[946]]
	Formatted	[947]
-	Formatted	[948]
	Formatted	[[949]]
	Formatted	[[950]]
	Formatted	<u>[[951]</u>
	Formatted	[[952]

< . < .

IAFIS-DOC-01078-9.23 Draft

L-20

Element ID	<u>EBTS</u> <u>Tag</u> Number	Element Name
SAP	10.013	SUBJECT ACQUISITION PROFILE
SCNA	2.086	AFIS SEGMENT CONTROL NUMBER
SCNA	2.2028F*	SEGMENT CONTROL NUMBER
SCO	2.007	SEND COPY TO
SDOB	2.2007	SUBMITTED DATE OF BIRTH
SEAL	2.2019	SEAL ARREST FLAG
SEC	10.027	SUBJECT EYE COLOR
SEG	14.021	FINGERPRINT SEGMENT POSITION(S)
SERNO	2.067C*	ORIGINATING FINGERPRINT READING SYSTEM SERIAL
SEX	2.024	SEX
SFP	10.029	SUBJECT FEATURE POINTS
SHC	10.028	SUBJECT HAIR COLOR
SHPS	13.016	SCANNED HORIZONTAL SCALE
SHPS	14.016	SCAN HOR PIXEL SCALE
SHPS	15.016	SCAN HOR PIXEL SCALE
SHPS	16.016	SCAN HOR PIXEL SCALE
SID	2.015	STATE IDENTIFICATION NUMBER
SII	2.2023	SUPPLEMENTARY IDENTITY INFORMATION
SLC	10.008	SCALE UNITS
SLC	13.008	SCALE UNITS
SLC	14.008	SCALE UNITS
SLC	15.008	SCALE UNITS
SLC	16.008	SCALE UNITS
SLC	17.008	SCALE UNITS
SLE	2.055	CUSTODY OR SUPERVISORY STATUS LITERAL
SMD	10.042	SMT DESCRIPTORS
SMS	10.041	SCAR/MARK/TATTOO SIZE
SMT	2.026	SCARS, MARKS, AND TATTOOS
SMT	10.040	NCIC DESIGNATION CODE
SNAM	2.2008	SUBMITTED NAME
SOC	2.016	SOCIAL SECURITY ACCOUNT NUMBER
SPA	10.025	SUBJECT POSE ANGLES
SPCN	2.093	SPECIAL POPULATION COGNIZANT FILE NUMBER
SPD	13.014	SEARCH POSITION DESCRIPTORS
SQM	14.023	SEGMENTATION QUALITY METRIC
SQS	10.024	SUBJECT QUALITY SCORE
SRC	10.004	SOURCE AGENCY/ORI
SRC	13.004	SOURCE AGENCY/ORI
SRC	14.004	SOURCE AGENCY/ORI
SRC	15.004	SOURCE AGENCY/ORI

•	Formatted: Indent: Left: 0", First II Space Before: 0.4 line, Widow/Orph: Tab stops: Not at -0.75" + -0.5" + 2.5" + 3" + 3.5" + 4" + 4.5" + 5	an control, 1" + 2" + 5" + 5.5"
4	+ 6" + 6.5" + 7" + 7.5" + 8" + 8	B.5"
	Formatted	[953]
	Formatted	[954]
	Formatted	[955]
	Formatted	[956]
	Formatted	[957]
	Formatted	[958]
	Formatted	[959]
	Formatted	[960]
	Formatted	[961]
	Formatted	[962]
	Formatted	[963]
	Formatted	[964]
	Formatted	[965]
	Formatted	[[966]
	Formatted	[[967]]
	Formatted	[968]
	Formatted	[969]
	Formatted	[970]
	Formatted	[971]
	Formatted	[972]
	Formatted	[973]
	Formatted	[974]
	Formatted	[975]
	Formatted	[976]
	Formatted	[977]
	Formatted	[978]
	Formatted	[979]
	Formatted	[980]
	Formatted	[981]
	Formatted	[982]
	Formatted	[983]
	Formatted	[984]
	Formatted	[985]
	Formatted	[986]
	Formatted	[987]
	Formatted	[[988]
	Formatted	[[989]
	Formatted	[[989]
111	Formatted	[990]
		[77]

IAFIS-DOC-01078-9.23 Draft

L-21

Element ID	<u>EBTS</u> <u>Tag</u> Number	Element Name
SRC	16.004	SOURCE AGENCY/ORI
SRC	17.004	SOURCE AGENCY/ORI
SRC	99.004	SOURCE AGENCY/ORI
SRF	2.059	SEARCH RESULTS FINDINGS
SSD	2.05 4	CUSTODY OR SUPERVISORY STATUS – START DATE
SVPS	13.017	SCANNED VERTICAL PIXEL SCALE
SVPS	14.017	SCAN VERT PIXEL SCALE
SVPS	15.017	SCAN VERT PIXEL SCALE
SVPS	16.017	SCAN VERT PIXEL SCALE
SXS	10.026	SUBJECT FACIAL DESCRIPTION
TAA	2.087	TREAT AS ADULT
TCN	1.009	TRANSACTION CONTROL NUMBER
TCR	1.010	TRANSACTION CONTROL REFERENCE
THET	9.019C ≛	ROTATION ANGLE CW DEGREES (III.FFFF)
TOT	1.004	TYPE OF TRANSACTION
TOT	2.2032C*	TOT OF DISSEMINATION
TSR	2.043	TYPE OF SEARCH REQUESTED
UCN	2.081	UNIVERSAL CONTROL NUMBER
UDI	16.003	USER-DEFINED IMAGE
ULF	2.083	UNSOLVED LATENT FILE
<u>ULR</u>	<u>2.2034</u>	UNSOLVED LATENT RETAINED
UTD	16.005	USER-DEFINED TESTING DATE
VEN	9.016A *	EQUIPMENT
VER	1.002	VERSION
VID	9.016B*	VERSION IDENTIFIER
VLL	7.007	VERTICAL LINE LENGTH
VLL	10.007	VERTICAL LINE LENGTH
VLL	13.007	VERTICAL LINE LENGTH
VLL	14.007	VERTICAL LINE LENGTH
VLL	15.007	VERTICAL LINE LENGTH
VLL	16.007	VERTICAL LINE LENGTH
VLL	17.007	VERTICAL LINE LENGTH
VPS	10.010	VERTICAL PIXEL SCALE
VPS	13.010	VERTICAL PIXEL SCALE
VPS	14.010	VERTICAL PIXEL SCALE
VPS	15.010	VERTICAL PIXEL SCALE
VPS	16.010	VERTICAL PIXEL SCALE
VPS	17.010	VERTICAL PIXEL SCALE
WGT	2.029	WEIGHT
WTR	2.030	WEIGHT RANGE

• ¹	Formatted: Indent: Left: 0", First Space Before: 0.4 line, Widow/Orpt Tab stops: Not at -0.75" + -0.5" + 2.5" + 3" + 3.5" + 4" + 4.5" + + 6" + 6.5" + 7" + 7.5" + 8" +	nan control
+		
+	Formatted	[[992]]
+	Formatted	[993]
+	Formatted	<u> ([994])</u>
+	Formatted	<u> ([995])</u>
+	Formatted	[996])
+	Formatted	[[997]]
+	Formatted	[998]]
4	Formatted	[999]
4	Formatted	[1000]
+	Formatted	[1001]
+	Formatted	[[1002]]
4	Formatted	[1003]
4	Formatted	[1004]
4	Formatted	[1005]
4	Formatted	[1006]
4	Formatted	[1007]
4	Formatted	[1008]
4	Formatted	[1009]
	Formatted	[1010]
	Formatted	[1011]
+	Formatted	[1012]
+	Formatted	[1013]
+	Formatted	[1014]
+	Formatted	[[1015]]
+	Formatted	[1016]
+	Formatted	[1017]
	Formatted	[1018]
	Formatted	[1019]
	Formatted	[1020]
	Formatted	[1021]
	Formatted	[1022]
11-	Formatted	[1023]
1	Formatted	[1024]
	Formatted	([1024]
	Formatted	([1025]) ([1026])
	Formatted	([1028])
	Formatted	
11	Formatted	[1028]
· · · ·	Formatted	[[1029]
	I Unilatted	([1030])

<u>Element ID</u>	<u>EBTS</u> <u>Tag</u> <u>Number</u>	Element Name		
XYM	9.018A *	VERTEX (XXXXYYYY)	*	Formatted: Indent: Left: 0", First line: 0",
XYM	9.021A[*]	LOCATION (XXXXYYYY)	•	Space Before: 0.4 line, Widow/Orphan control, Tab stops: Not at $-0.75" + -0.5" + 1" + 2" +$
XYM	9.022A*	LOCATION (XXXXYYYY)	•	2.5" + 3" + 3.5" + 4" + 4.5" + 5" + 5.5" + 6" + 6.5" + 7" + 7.5" + 8" + 8.5"
XYP	9.019A *	OFFSET TO UL CORNER SUBIMAGE (XXXXYYYY)	4/ `	Formatted: Indent: Left: 0". First line: 0".
XYP	9.019B *	CENTER OF ROTATION IN SUBIMAGE (XXXXYYYY)	<i \<="" td=""><td>Space Before: 0.4 line, Widow/Orphan control,</td></i>	Space Before: 0.4 line, Widow/Orphan control,
XYP	9.019D *	ROTATION CENTER IN ROTATED SUBIMAGE (XXXXYYYY)		Tab stops: Not at $-0.75" + -0.5" + 1" + 2" + 2.5" + 3" + 3.5" + 4" + 4.5" + 5" + 5.5"$
XYP	9.019E*	OFFSET TO UL CORNER FINAL SUBIMAGE (XXXXYYYY)		+ 6" + 6.5" + 7" + 7.5" + 8" + 8.5"
XYT	9.023B *	LOCATION DIRECTION (XXXXYYYY)	•	Formatted: Indent: Left: 0", First line: 0", Space Before: 0.4 line, Widow/Orphan control,

IAFIS-DOC-01078-9.2<u>3 Draft</u>

Sep. 12July 8May 1327, 2011

+ 6" + 6.5" + 7" + 7.5" + 8" + 8.5"Formatted: Indent: Left: 0", First line: 0", Space Before: 0.4 line, Widow/Orphan control, Tab stops: Not at -0.75" + -0.5" + 1" + 2" + 2.5" + 3" + 3.5" + 4" + 4.5" + 5" + 5.5" + 6" + 6.5" + 7" + 7.5" + 8" + 8.5"

Formatted: Indent: Left: 0", First line: 0", Space Before: 0.4 line, Widow/Orphan control, Tab stops: Not at -0.75" + -0.5" + 1" + 2" + 2.5" + 3" + 3.5" + 4" + 4.5" + 5" + 5.5" + 6" + 6.5" + 7" + 7.5" + 8" + 8.5"

 $\begin{aligned} & \text{Formatted: Indent: Left: 0", First line: 0",} \\ & \text{Formatted: Indent: Left: 0", First line: 0",} \\ & \text{Formatted: Indent: Left: 0", First line: 0",} \\ & \text{Formatted: Indent: Left: 0", First line: 0",} \\ & \text{Formatted: Indent: Left: 0", First line: 0",} \\ & \text{Formatted: Indent: Left: 0", First line: 0",} \\ & \text{Formatted: Indent: Left: 0", First line: 0",} \\ & \text{Formatted: Indent: Left: 0", First line: 0",} \\ & \text{Formatted: Indent: Left: 0", First line: 0",} \\ & \text{Formatted: Indent: Left: 0", First line: 0",} \\ & \text{Formatted: Indent: Left: 0", First line: 0",} \\ & \text{Formatted: Indent: Left: 0", First line: 0",} \\ & \text{Formatted: Indent: Left: 0", First line: 0",} \\ & \text{Formatted: Indent: Left: 0", First line: 0",} \\ & \text{Formatted: Indent: Left: 0", First line: 0",} \\ & \text{Formatted: Indent: Left: 0", First line: 0",} \\ & \text{Formatted: Indent: Left: 0", First line: 0",} \\ & \text{Formatted: Indent: Left: 0", First line: 0",} \\ & \text{Formatted: Indent: Left: 0", First line: 0",} \\ & \text{Formatted: Indent: Left: 0", First line: 0",} \\ & \text{Formatted: Indent: Left: 0", First line: 0",} \\ & \text{Formatted: Indent: Left: 0", First line: 0",} \\ & \text{Formatted: Indent: Left: 0", First line: 0",} \\ & \text{Formatted: Indent: Left: 0", First line: 0",} \\ & \text{Formatted: Indent: Left: 0", First line: 0",} \\ & \text{Formatted: Indent: Left: 0", First line: 0",} \\ & \text{Formatted: Indent: Left: 0", First line: 0",} \\ & \text{Formatted: Indent: Left: 0", First line: 0",} \\ & \text{Formatted: Indent: Left: 0", First line: 0",} \\ & \text{Formatted: Indent: Left: 0", First line: 0",} \\ & \text{Formatted: Indent: Left: 0", First line: 0",} \\ & \text{Formatted: Indent: Left: 0", First line: 0",} \\ & \text{Formatted: Indent: Left: 0", First line: 0",} \\ & \text{Formatted: Indent: Left: 0", First line: 0",} \\ & \text{Formatted: Indent: Left: 0", First line: 0",} \\ & \text{Formatted: Indent: Left: 0", First line: 0",} \\ & \text{Formatted: Indent: Left: 0", First line: 0",} \\ & \text{Formatted: Indent: Left: 0", First line: 0, First line$

Tab stops: Not at $-0.75^{\circ} + -0.5^{\circ} + 1^{\circ} + 2^{\circ} + 2.5^{\circ} + 3^{\circ} + 3.5^{\circ} + 4^{\circ} + 4.5^{\circ} + 5^{\circ} + 5.5^{\circ} + 6^{\circ} + 6.5^{\circ} + 7^{\circ} + 7.5^{\circ} + 8^{\circ} + 8.5^{\circ}$

Formatted: Indent: Left: 0", First line: 0", Space Before: 0.4 line, Widow/Orphan control, Tab stops: Not at -0.75" + -0.5" + 1" + 2" + 2.5" + 3" + 3.5" + 4" + 4.5" + 5" + 5.5" + 6" + 6.5" + 7" + 7.5" + 8" + 8.5"Formatted: Indent: Left: 0", First line: 0",Space Before: 0.4 line, Widow/Orphan control,

EBTS		
<u>Tag</u> Number	Element ID	Element Name
1.001	LEN	LOGICAL RECORD LENGTH
<u>1.002</u>	VER	VERSION
<u>1.003</u>	<u>CNT</u>	FILE CONTENT
1.004	<u>TOT</u>	TYPE OF TRANSACTION
<u>1.005</u>	DAT	DATE
1.006	PRY	TRANSACTION PRIORITY
1.007	DAI	DESTINATION AGENCY IDENTIFIER
<u>1.008</u>	<u>ORI</u>	ORIGINATING AGENCY IDENTIFIER
<u>1.009</u>	<u>TCN</u>	TRANSACTION CONTROL NUMBER
<u>1.010</u>	TCR	TRANSACTION CONTROL REFERENCE
<u>1.011</u>	<u>NSR</u>	NATIVE SCANNING RESOLUTION
<u>1.012</u>	NTR	NOMINAL TRANSMITTING RESOLUTION
<u>1.013</u>	DOM	DOMAIN NAME
<u>1.014</u>	<u>GMT</u>	GREENWICH MEAN TIME
<u>1.015</u>	DCS	DIRECTORY OF CHARACTER SETS
<u>2.001</u>	<u>LEN</u>	LOGICAL RECORD LENGTH
<u>2.002</u>	<u>IDC</u>	IMAGE DESIGNATION CHARACTER
<u>2.003</u>	<u>FFN</u>	FBI FILE NUMBER
<u>2.005</u>	<u>RET</u>	RETENTION CODE
<u>2.006</u>	ATN	ATTENTION INDICATOR
<u>2.007</u>	<u>SCO</u>	SEND COPY TO
<u>2.009</u>	<u>OCA</u>	ORIGINATING AGENCY CASE NUMBER
<u>2.010</u>	<u>CIN</u>	CONTRIBUTOR CASE IDENTIFIER NUMBER
<u>2.010A*</u>	<u>CIN_PRE</u>	CONTRIBUTOR CASE PREFIX (CIN_PRE)
<u>2.010B*</u>	<u>CIN_ID</u>	CONTRIBUTOR CASE ID (CIN_ID)
<u>2.011</u>	<u>CIX</u>	CONTRIBUTOR CASE IDENTIFIER EXTENSION
<u>2.014</u>	<u>FBI</u>	FBI NUMBER
<u>2.015</u>	<u>SID</u>	STATE IDENTIFICATION NUMBER
<u>2.016</u>	SOC	SOCIAL SECURITY ACCOUNT NUMBER
<u>2.017</u>	<u>MNU</u>	MISCELLANEOUS IDENTIFICATION NUMBER
<u>2.018</u>	NAM	NAME
<u>2.019</u>	AKA	ALIASES
<u>2.020</u>	POB	PLACE OF BIRTH
2.021	CTZ	COUNTRY OF CITIZENSHIP
<u>2.022</u>	DOB	DATE OF BIRTH
<u>2.023</u>	AGR	AGE RANGE
<u>2.024</u>	<u>SEX</u>	<u>SEX</u>
2.025	RAC	RACE

Table L-2 Complete Element Cross-Reference List by Tag Number

IAFIS-DOC-01078-9.23 Draft

II	Element Name SCARS, MARKS, AND TATTOOS HEIGHT HEIGHT RANGE WEIGHT RANGE COLOR EYES HAIR COLOR NCIC FINGERPRINT CLASSIFICATION
T	HEIGHT HEIGHT RANGE WEIGHT RANGE COLOR EYES HAIR COLOR
R 1 ST 1 E 1 L 1 C 1 T 1	HEIGHT RANGE WEIGHT WEIGHT RANGE COLOR EYES HAIR COLOR
<u>51</u> <u>E</u> <u>1</u>	WEIGHT WEIGHT RANGE COLOR EYES HAIR COLOR
Image: CR Image: CR Image: CR	WEIGHT RANGE COLOR EYES HAIR COLOR
<u>E</u> 9 <u>1</u> 1 <u>C</u> 1 <u>T</u> 1	COLOR EYES HAIR COLOR
<u>I</u>] <u>C</u>] <u>T</u>]	HAIR COLOR
<u>C</u> <u>]</u> T]	
<u>T</u>	NCIC FINGERPRINT CLASSIFICATION
<u>P</u>	PATTERN LEVEL CLASSIFICATIONS
	FINGER NUMBER (FGP)
TCL 1	PATTERN CLASSIFICATION CODE (PATCL)
<u>P</u>	REASON FINGERPRINTED
<u>R</u>	DATE PRINTED
<u>D</u>	EMPLOYER AND ADDRESS
<u>P</u>	OCCUPATION
<u>s</u>	RESIDENCE OF PERSON FINGERPRINTED
<u>L</u> !	MILITARY CODE
<u>R</u> (TYPE OF SEARCH REQUESTED
<u>0</u>	GEOGRAPHICAL AREA OF SEARCH
<u>DA</u>	DATE OF ARREST
<u>)S</u>	DATE OF ARREST-SUFFIX
<u>L</u>	ARREST SEGMENT LITERAL
<u>)0</u>	DATE OF OFFENSE (DOO)
<u>)L</u>	ARREST OFFENSE LITERAL (AOL)
<u>R</u> 9	CIVIL SEARCH REQUESTED INDICATOR
<u>)</u>	EMPLOYEE IDENTIFICATION NUMBER
<u>L</u> 9	COURT SEGMENT LITERAL
<u>D</u>	COURT DISPOSITION DATE (CDD)
<u>PL</u>	COURT OFFENSE LITERAL (COL)
<u>L</u> 9	OTHER COURT SENTENCE PROVISION LITERAL (CPL)
<u>d</u>]	REQUEST FOR RAP BACK SERVICE (FUTURE CAPABILITY)
<u>C</u>	OFFENSE CATEGORY
<u>D</u>	CUSTODY OR SUPERVISORY STATUS - START DATE
<u>E</u> <u>9</u>	CUSTODY OR SUPERVISORY STATUS LITERAL
<u>2</u>	IDENTIFICATION COMMENTS
<u>R</u>	FINGER NUMBER(S) REQUESTED
<u>F</u>	SEARCH RESULTS FINDINGS
<u>SG</u>	STATUS/ERROR MESSAGE
<u>T</u> !	CASE TITLE
<u>T</u>	IMAGE TYPE (IF TYPE -7 or 13 IMAGES)
D I	PERSON TYPE DESIGNATOR

<u>Sep. 12July 8May 1327</u>, 2011

IAFIS-DOC-01078-9.2<u>3 Draft</u>

EBTS		
<u>Tag</u> Number	Element ID	Element Name
2.064	CAN	CANDIDATE LIST
2.064A*	<u>UCN</u>	UNIVERSAL CONTROL (UCN) NUMBER
2.064B*	NAM	NAME (NAM)
2.065	<u>RSR</u>	REPOSITORY STATISTICS RESPONSE
2.067	<u>IMA</u>	IMAGE CAPTURE EQUIPMENT
2.067A*	MAK	ORIGINATING FINGERPRINT READING SYSTEM MAKE (MAK)
<u>2.067B*</u>	MODL	ORIGINATING FINGERPRINT READING SYSTEM MODEL (MODL)
2.067C*	<u>SERNO</u>	ORIGINATING FINGERPRINT READING SYSTEM SERIAL NUMBER (SERNO)
2.070	RAP	REQUEST FOR ELECTRONIC RAP SHEET
2.071	ACN	ACTION TO BE TAKEN
2.072	<u>FIU</u>	FINGERPRINT IMAGE(S) UPDATED
2.073	CRI	CONTROLLING AGENCY IDENTIFIER
2.074	FGP	FINGER POSITION
2.075	ERS	ELECTRONIC RAP SHEET
2.076	PRI	PRIORITY
<u>2.078</u>	PEN	PENETRATION QUERY RESPONSE
<u>2.079</u>	<u>NCR</u>	NUMBER OF CANDIDATES' IMAGES RETURNED
2.080	EXP	RESPONSE EXPLANATION
2.082	<u>REC</u>	<u>RESPONSE CODE</u>
2.083	ULF	UNSOLVED LATENT FILE
2.084	AMP	AMPUTATED OR BANDAGED
2.084A*	<u>FGP</u>	FINGER NUMBER (FGP)
2.084B*	AMPCD	AMPUTATED OR BANDAGED CODE (AMPCD)
2.085	<u>CRN</u>	CIVIL RECORD NUMBER
2.086	<u>SCNA</u>	AFIS SEGMENT CONTROL NUMBER
<u>2.087</u>	<u>TAA</u>	TREAT AS ADULT
<u>2.088</u>	<u>NOT</u>	NOTE FIELD
<u>2.089</u>	<u>MSC</u>	MATCHSCORE
2.091	<u>RCD1</u>	RIDGE CORE DELTA ONE FOR SUBPATTERN CLASSIFICATION
<u>2.091A*</u>	<u>FGP</u>	FINGER NUMBER (FGP)
<u>2.091B*</u>	<u>RCN1</u>	RIDGE COUNT NUMBER 1 (RCN1)
<u>2.092</u>	RCD2	RIDGE CORE DELTA TWO FOR SUBPATTERN CLASSIFICATION
<u>2.092A*</u>	<u>FGP</u>	FINGER NUMBER (FGP)
<u>2.092B*</u>	<u>RCN2</u>	RIDGE COUNT NUMBER 2 (RCN2)
<u>2.093</u>	<u>SPCN</u>	SPECIAL POPULATION COGNIZANT FILE NUMBER (Future Capability)
<u>2.094</u>	<u>CCN</u>	COURT CASE NUMBER (Future Capability)
<u>2.095</u>	<u>RFR</u>	REQUEST FEATURES RECORD (NGI Increment 3)
<u>2.096</u>	<u>RPR</u>	REQUEST PHOTO RECORD
<u>2.098</u>	<u>NDR</u>	NAME OF DESIGNATED REPOSITORY
<u>2.099</u>	<u>SAN</u>	STATE ARREST NUMBER (Future Capability)

EBTS Tag	Element ID	Thereast Name
<u>Number</u> 2.2001	Element ID NAM1	Element Name NAME-ONE (Future Capability)
2.2001	NAM2	NAME-TWO (Future Capability)
2.2002	NAM3	NAME-THREE (Future Capability)
2.2003	NAM4	NAME-FOUR (Future Capability)
2.2004	NAM5	NAME-FIVE (Future Capability)
2.2005	CSF	CASCADED SEARCH FLAG (Future Capability)
2.2007	SDOB	SUBMITTED DATE OF BIRTH (Future Capability)
2.2007	SNAM	SUBMITTED NAME (Future Capability)
2.2000	NIR	NUMBER OF IMAGES REQUESTED (NGI Increment 3)
2.2011	*tbd	RAP BACK VERIFICATION STATUS (Future Capability)
<u>2.2011</u> <u>2.2012</u>	IIR	IRIS IMAGES REQUESTED (Future Capability)
<u>2.2012</u> 2.2013	DMI	DISPOSITION MAINTENANCE INDICATOR (Future Capability)
2.2013	*tbd	RAP BACK ELIGIBILITY (Future Capability)
<u>2.2014</u> <u>2.2015</u>	*tbd	RAP BACK EXPIRATION DATE (Future Capability)
<u>2.2015</u> <u>2.2016</u>	DNAF	DNA FLAG (Future Capability)
2.2010	DORI	DNA LOCATION (Future Capability)
2.2017	DNAC	
2.2018	<u>SEAL</u>	DNA IN CODIS FLAG (Future Capability)
2.2019	*tbd	SEAL ARREST FLAG (Future Capability) RAP BACK RECIPIENT (Future Capability)
<u>2.2020</u> <u>2.2021</u>	IFS	
2.2021	CIDN	IDENTIFICATION FIREARMS SALES (Future Capability) CONTRIBUTOR ASSIGNED IDENTIFICATION NUMBER
2.2022		
2.2025	<u>SII</u> UTI	SUPPLEMENTARY IDENTITY INFORMATION
	HTI CEO TIME	HIT TYPE INDICATOR
<u>2.2025</u>	<u>GEO_TIME</u>	GEOGRAPHIC COORDINATE LOCATION (Future Capability)
<u>2.2026</u>	GEO_CORD	GEOGRAPHIC COORDINATE LOCATION (Future Capability)
<u>2 2026A*</u>	LATD	LATITUDE DEGREE (Future Capability)
<u>2.2026B*</u>	LATM	LATITUDE MINUTE (Future Capability)
<u>2.2026C*</u>	LATS	LATITUDE SECOND (Future Capability)
2.2026D*	LONM	LONGITUDE DEGREE (Future Capability)
<u>2.2026E*</u>	LONS	LONGITUDE MINUTE (Future Capability)
2.2026F*	LONS DATUM ID	LONGITUDE SECOND (Future Capability)
<u>2.2027</u>	DATUM_ID	GEOGRAPHIC COORDINATE DATUM (Future Capability)
<u>2.2028</u>	BID	BIOMETRIC IMAGE DESCRIPTION (NGI Increment 3)
2.2028A*	FBI/UCN	FBI NUMBER/UCN (NGI Increment 3)
<u>2.2028B*</u>	<u>IMT</u>	IMAGE TYPE (NGI Increment 3)
<u>2.2028C*</u>	BSI	BIOMETRIC SET IDENTIFIER (NGI Increment 3)
<u>2.2028D*</u>	FNR	FINGER NUMBER REQUESTED (NGI Increment 3)
2.2028E*	<u>PPD</u>	PRINT POSITION DESCRIPTOR (NGI Increment 3)
<u>2.2029</u>	BSI	BIOMETRIC SET IDENTIFIER (NGI Increment 3)
<u>2.2030</u>	<u>PPD</u>	PRINT POSITION DESCRIPTOR (NGI Increment 3)
<u>2.2030A*</u>	<u>FGP</u>	FRICTION RIDGE GENERALIZED POSITION (NGI Increment 3)

IAFIS-DOC-01078-9.2<u>3 Draft</u>

L-27

Number	Element ID	Element Name
2.2030B*	<u>FIC</u>	FINGER IMAGE CODE (NGI Increment 3)
2.2031	BIA	BIOMETRIC IMAGE AVAILABLE (NGI Increment 3)
2.2032	ATR	AUDIT TRAIL RECORD (NGI Increment 3)
2.2032A*	<u>ORI</u>	ORIGINATING AGENCY IDENTIFIER (NGI Increment 3)
2.2032B*	<u>DAT</u>	DATE OF DISSEMINATION (NGI Increment 3)
2.2032C*	<u>TOT</u>	TOT OF DISSEMINATION (NGI Increment 3)
2.2032D*	<u>BSI</u>	BIOMETRIC SET IDENTIFIER DISSEMINATED (NGI Increment 3)
2.2032E*	<u>IMT</u>	IMAGE TYPE DISEMINATED (NGI Increment 3)
2.2032F*	<u>FNR</u>	FRICTION RIDGE POSITION REQUESTED (NGI Increment 3)
2.2032G*	<u>PPD</u>	PRINT POSITION DESCRIPTION (NGI Increment 3)
2.2033	<u>CNL</u>	CANDIDATE INVESTIGATIVE LIST (NGI Increment 3)
2.2033A*	<u>UCN</u>	FBI NUMBER/UCN (NGI Increment 3)
2.2033B*	<u>NAM</u>	MASTER NAME (NGI Increment 3)
2.2033C*	<u>BSI</u>	BIOMETRIC SET IDENTIFIER (NGI Increment 3)
2.2033D*	<u>IMT</u>	IMAGE TYPE (NGI Increment 3)
2.2033E*	<u>FGP</u>	FRICTION RIDGE GENERALIZED POSITION (NGI Increment 3)
2.2033F*	<u>PPD</u>	PRINT POSITION DESCRIPTOR (NGI Increment 3)
2.2033G*	<u>MSC</u>	MATCH SCORE (NGI Increment 3)
2.2033H*	BIA	BIOMETRIC IMAGE AVAILABLE (NGI Increment 3)
2.2033I*	<u>NDR</u>	NAME OF DESIGNATED REPOSITORY (NGI Increment 3)
2.2033J*	<u>IDC</u>	IMAGE DESIGNATION CHARACTER (NGI Increment 3)
2.2033K*	<u>NOT</u>	NOTE FIELD (NGI Increment 3)
2.2034	<u>ULR</u>	UNSOLVED LATENT RETAINED (NGI Increment 3)
2.2035	<u>EVI</u>	EVENT IDENTIFIER (NGI Increment 3)
7.001	<u>LEN</u>	LOGICAL RECORD LENGTH
7.002	<u>IDC</u>	IMAGE DESIGNATION CHARACTER
7.003	IMP	IMPRESSION TYPE
7.004	<u>FGP</u>	FINGER POSITION
7.005	ISR	IMAGE SCANNING RESOLUTION
7.006	<u>HLL</u>	HORIZONTAL LINE LENGTH
7.007	VLL	VERTICAL LINE LENGTH
7.008	<u>GCA</u>	GRAYSCALE COMPRESSION ALGORITHM
7.009	<u>IMG</u>	IMAGE DATA
<u>9.001</u>	<u>LEN</u>	LOGICAL RECORD LENGTH
9.002	<u>IDC</u>	IMAGE DESIGNATION CHARACTER
<u>9.003</u>	IMP	IMPRESSION TYPE
<u>9.004</u>	<u>FMT</u>	MINUTIAE FORMAT
9.013	AFV	AFIS FEATURE VECTOR
9.014	<u>FGN</u>	FINGER NUMBER

<u>EBTS</u> Tag		
<u>Number</u>	Element ID	Element Name
9.015	NMN	NUMBER OF MINUTIAE
<u>9.016</u>	FCP	FINGERPRINT CHARACTERIZATION PROCESS
<u>9.017</u>	APC	AFIS/FBI PATTERN CLASSIFICATION
<u>9.018</u>	ROV	REGION OF VALUE
<u>9.019</u>	COF	COORDINATE OFFSETS
9.020	<u>ORN</u>	ORIENTATION UNCERTAINTY
<u>9.021</u>	CRA	CORE ATTRIBUTES
9.022	DLA	DELTA ATTRIBUTES
9.023	MAT	MINUTIAE AND RIDGE COUNT DATA
9.024	<u>CHQ</u>	CHARACTERIZATION QUALITY
9.025	CLQ	CLASSIFIER QUALITY
<u>9.026 -</u> <u>9.030</u>	<u>RSV</u>	RESERVED FOR FBI IAFIS FEATURE SET
<u>9.031 -</u> <u>9.055</u>	<u>RSV</u>	RESERVED FOR COGENT FEATURE SET
<u>9.056 -</u> <u>9.070</u>	<u>RSV</u>	RESERVED FOR MOTOROLA FEATURE SET
<u>9.071 -</u> <u>9.099</u>	<u>RSV</u>	RESERVED FOR SAGEM MORPPHO FEATURE SET
<u>9.100 -</u> <u>9.125</u>	<u>RSV</u>	RESERVED FOR NEC FEATURE SET
<u>9.125 -</u> <u>9.150</u>	<u>RSV</u>	RESERVED FOR MI-378 FIELDS
<u>9.151 -</u> <u>9.175</u>	<u>RSV</u>	RESERVED FOR IDENTIX FEATURE SET
<u>9.176</u>	<u>ODD</u>	OTHER FEATURE SET OWNER OR DEVELOPER
<u>9.177</u>	PAG	OTHER FEATURE SETS - PROCESSING ALGORITHM
<u>9.178</u>	SOD	OTHER VENDOR SETS - SYSTEM OR DEVICE
<u>9.179</u>	<u>DTX</u>	<u>OTHER FEATURE SETS – CONTACT INFORMATION AND DESCRIPTIVE</u> <u>TEXT</u>
<u>9.180 -</u> <u>9.225</u>	<u>RSV</u>	OTHER FEATURE SET DEFINED FIELDS
<u>9.226 -</u> <u>9.299</u>	<u>RSV</u>	Reserved for future use by ANSI/NIST-ITL
<u>9.300</u>	<u>ROI</u>	REGION OF INTEREST
<u>9.301</u>	ORT	ORIENTATION
<u>9.302</u>	<u>FPP</u>	FINGER, PALM, PLANTAR POSITION
<u>9.303</u>	<u>FSP</u>	FEATURE SET PROFILE
<u>9.304 -</u> <u>9.306</u>	<u>RSV</u>	Reserved for future use by ANSI/NIST-ITL
<u>9.307</u>	<u>PAT</u>	PATTERN CLASSIFICATION
<u>9.308</u>	<u>RQM</u>	RIDGE QUALITY MAP
<u>9.309</u>	<u>RQF</u>	RIDGE QUALITY MAP FORMAT
<u>9.310</u>	<u>RFM</u>	RIDGE FLOW MAP
<u>9.311</u>	<u>RFF</u>	<u>RIDGE FLOW MAP FORMAT</u>

<u>EBTS</u> Tag		
Number	Element ID	Element Name
<u>9.312</u>	<u>RWM</u>	RIDGE WAVELENGTH MAP
<u>9.313</u>	<u>RWF</u>	RIDGE WAVELENGTH MAP FORMAT
<u>9.314</u>	<u>TRV</u>	TONAL REVERSAL
<u>9.315</u>	<u>PLR</u>	POSSIBLE LATERAL REVERSAL
<u>9.316</u>	<u>FQM</u>	FRICTION RIDGE QUALITY METRIC
<u>9.317</u>	<u>PGS</u>	POSSIBLE GROWTH OR SHRINKAGE
<u>9.318 -</u> <u>9.319</u>	<u>RSV</u>	Reserved for future use by ANSI/NIST-ITL
<u>9.320</u>	<u>COR</u>	CORES
<u>9.321</u>	<u>DEL</u>	DELTAS
<u>9.322</u>	<u>CDR</u>	CORE-DELTA RIDGE COUNTS
<u>9.323</u>	<u>CPR</u>	CENTER POINT OF REFERENCE
<u>9.324</u>	DIS	DISTINCTIVE FEATURES
<u>9.325</u>	<u>NCOR</u>	NO CORES PRESENT
<u>9.326</u>	<u>NDEL</u>	NO DELTAS PRESENT
9.327	<u>NDIS</u>	NO DISTINCTIVE FEATURES PRESENT
<u>9.328 -</u> <u>9.330</u>	<u>RSV</u>	Reserved for future use by ANSI/NIST-ITL
<u>9.331</u>	MIN	MINUTIAE
<u>9.332</u>	MRA	MINUTIAE RIDGE COUNT ALGORITHM
<u>9.333</u>	<u>MRC</u>	MINUTIAE RIDGE COUNTS
<u>9.334</u>	<u>NMIN</u>	NO MINUTIA PRESENT
<u>9.335</u>	<u>RCC</u>	RIDGE COUNT CONFIDENCE
<u>9.336 -</u> <u>9.339</u>	RSV	Reserved for future use by ANSI/NIST-ITL
<u>9.340</u>	<u>DOT</u>	DOTS
<u>9.341</u>	INR	INCIPIENT RIDGES
<u>9.342</u>	<u>CLD</u>	CREASES AND LINEAR DISCONTINUITIES
<u>9.343</u>	<u>REF</u>	RIDGE EDGE FEATURES
<u>9.344</u>	<u>NPOR</u>	NO PORES PRESENT
<u>9.345</u>	POR	PORES
<u>9.346</u>	<u>NDOT</u>	NO DOTS PRESENT
<u>9.347</u>	<u>NINR</u>	NO INCIPIENT RIDGES PRESENT
<u>9.348</u>	<u>NCLD</u>	NO CEASES PRESENT
<u>9.349</u>	<u>NREF</u>	NO RIDGE EDGE FEATURES PRESENT
<u>9.350</u>	MFD	METHOD OF FEATURE DETECTION
<u>9.351</u>	<u>COM</u>	<u>COMMENT</u>
<u>9.352</u>	<u>LPM</u>	LATENT PROCESSING METHOD
<u>9.353</u>	EAA	EXAMINER ANALYSIS ASSESSMENT
<u>9.354</u>	EOF	EVIDENCE OF FRAUD
<u>9.355</u>	LSB	LATENT SUBSTRATE
<u>9.356</u>	<u>LMT</u>	LATENT MATRIX

<u>EBTS</u> Tag		
Number	Element ID	Element Name
<u>9.357</u>	LQI	LOCAL QUALITY ISSUES
<u>9.358 -</u> <u>9.359</u>	<u>RSV</u>	Reserved for future use by ANSI/NIST-ITL
<u>9.360</u>	AOC	AREA OF CORRESPONDENCE
<u>9.361</u>	<u>CPF</u>	CORRESPONDING POINTS OR FEATURES
9.362	ECD	EXAMINER COMPARISON DETERMINATION
<u>9.363 -</u> <u>9.371</u>	RSV	Reserved for future use by ANSI/NIST-ITL
<u>9.372</u>	<u>SIM</u>	SKELETONIZED IMAGE
<u>9.373</u>	<u>RPS</u>	RIDGE PATH SEGMENTS
<u>9.374 -</u> <u>9.399</u>	<u>RSV</u>	Reserved for future use by ANSI/NIST-ITL
<u>10.001</u>	<u>LEN</u>	LOGICAL RECORD LENGTH
<u>10.002</u>	<u>IDC</u>	IMAGE DESIGNATION CHARACTER
<u>10.003</u>	<u>IMT</u>	IMAGE TYPE
<u>10.004</u>	<u>SRC</u>	SOURCE AGENCY/ORI
<u>10.005</u>	<u>PHD</u>	PHOTO DATE
<u>10.006</u>	HLL	HORIZONTAL LINE LENGTH
<u>10.007</u>	<u>VLL</u>	VERTICAL LINE LENGTH
<u>10.008</u>	<u>SLC</u>	SCALE UNITS
<u>10.009</u>	<u>THPS</u>	TRANSMITTED HORIZONTAL PIXEL SCALE
<u>10.010</u>	<u>TVPS</u>	TRANSMITTED VERTICAL PIXEL SCALE
<u>10.011</u>	<u>CGA</u>	COMPRESSION ALGORITHM
<u>10.012</u>	CSP	COLOR SPACE
<u>10.013</u>	SAP	SUBJECT ACQUISITION PROFILE
<u>10.014</u>	FIP	FACE IMAGE BOUNDING BOX COORDINATES IN FULL IMAGE
<u>10.015</u>	<u>FPFI</u>	FACE IMAGE PATH COORDINATES IN FULL IMAGE
<u>10.016</u>	<u>SHPS</u>	SCAN HORIZONTAL PIXEL SCALE
<u>10.017</u>	<u>SVPS</u>	SCAN VERTICAL PIXEL SCALE
<u>10.018</u>	DIST	DISTORATION
<u>10.019</u>	LAF	LIGHTING ARTFACTS
<u>10.020</u>	POS	SUBJECT POSE
<u>10.021</u>	POA	POSE OFFSET ANGLE
<u>10.022</u>	PXS	PHOTO DESCRIPTION
<u>10.023</u>	PAS	PHOTO ACQUISITION SOURCE
<u>10.024</u>	<u>SQS</u>	SUBJECT QUALITY SCORES
<u>10.025</u>	<u>SPA</u>	SUBJECT POSE ANGLES
<u>10.026</u>	<u>SXS</u>	SUBJECT FACIAL DESCRIPTION
<u>10.027</u>	<u>SEC</u>	SUBJECT EYE COLOR
<u>10.028</u>	<u>SHC</u>	SUBJECT HAIR COLOR
<u>10.029</u>	<u>FFP</u>	2D FACIAL FEATURE POINTS

<u>EBTS</u> <u>Tag</u> Number	Element ID	Element Name
10.030	DMM	DEVICE MONITORING MODE
10.031	<u>TMC</u>	TIERED MARKUP COLLECTION
10.032	<u>3DF</u>	<u>3D FACIAL FEATURE POINTS</u>
<u>10.033</u>	<u>FEC</u>	FEATURE CONTOURS
<u>10.034 –</u> <u>10.037</u>	RSV	Reserved for future use by ANSI/NIST-ITL
<u>10.038</u>	COM	<u>COMMENT</u>
<u>10.039</u>	<u>T10</u>	TYPE-10 REFERENCE NUMBER
<u>10.040</u>	<u>SMT</u>	NCIC DESIGNATION CODE
<u>10.041</u>	<u>SMS</u>	SCAR/MARK/TATTOO SIZE
<u>10.042</u>	<u>SMD</u>	SMT DESCRIPTORS
<u>10.043</u>	COL	TATTOO COLORS
<u>10.044</u>	<u>ITX</u>	IMAGE TRANSFORM
<u>10.045</u>	<u>OCC</u>	OCCLUSIONS
<u>10.046 -</u> <u>10.199</u>	RSV	Reserved for future use by ANSI/NIST-ITL
<u>10.200-</u> <u>10.900</u>	<u>UDF</u>	USER-DEFINED FIELDS
<u>10.901</u>	<u>RSV</u>	RESERVED FOR FUTURE DEFINITION by ANSI/NIST-ITL only
<u>10.902</u>	ANN	ANNOTATED INFORMATION
<u>10.903</u>	DUI	DEVICE UNIQUE IDENTIFIER
<u>10.904</u>	<u>MMS</u>	MAKE/MODEL/SERIAL NUMBER
<u>10.905 –</u> <u>10.994</u>	<u>RSV</u>	RESERVED FOR FUTURE DEFINITION by ANSI/NIST-ITL only
<u>10.995</u>	<u>ASC</u>	ASSOCIATED CONTEXT
<u>10.996</u>	HAS	HASH
<u>10.997</u>	SOR	SOURCE REPRESENTATION
<u>10.998</u>	<u>GEO</u>	GEOGRAPHIC SAMPLE ACQUISITION LOCATION
<u>10.999</u>	<u>DAT</u>	IMAGE DATA
<u>13.001</u>	LEN	LOGICAL RECORD LENGTH
<u>13.002</u>	<u>IDC</u>	IMAGE DESIGNATION CHARACTER
<u>13.003</u>	IMP	IMPRESSION TYPE
<u>13.004</u>	<u>SRC</u>	SOURCE AGENCY/ORI
<u>13.005</u>	LCD	LATENT CAPTURE DATE
<u>13.006</u>	HLL	HORIZONTAL LINE LENGTH
<u>13.007</u>	<u>VLL</u>	VERTICAL LINE LENGTH
<u>13.008</u>	<u>SLC</u>	SCALE UNITS
<u>13.009</u>	<u>HPS</u>	HORIZONTAL PIXEL SCALE
<u>13.010</u>	<u>VPS</u>	VERTICAL PIXEL SCALE
<u>13.011</u>	<u>CGA</u>	COMPRESSION ALGORITHM
<u>13.012</u>	<u>BPX</u>	BITS PER PIXEL

EBTS		
<u>Tag</u> Number	Element ID	Element Name
13.013	FGP	FINGER/PALM POSITION
13.014	<u>SPD</u>	SEARCH POSITION DESCRIPTORS
<u>13.015</u>	<u>PPC</u>	PRINT POSITION COORDINATES
<u>13.016</u>	<u>SHPS</u>	SCANNED HORIZONTAL PIXEL SCALE
<u>13.017</u>	<u>SVPS</u>	SCANNED VERTICAL PIXEL SCALE
13.020	COM	COMMENT
13.024	<u>LQM</u>	LATENT QUALITY METRIC
<u>13.025 -</u> <u>13.199</u>	<u>RSV</u>	RESERVED FOR FUTURE DEFINITION by ANSI/NIST-ITL only
<u>13.200-</u> <u>13.900</u>	UDF	USER-DEFINED FIELDS
<u>13.901</u>	<u>RSV</u>	RESERVED FOR FUTURE DEFINITION by ANSI/NIST-ITL only
<u>13.902</u>	ANN	ANNOTATED INFORMATION
<u>13.903</u>	DUI	DEVICE UNIQUE IDENTIFIER
<u>13.904</u>	<u>MMS</u>	MAKE/MODEL/SERIAL NUMBER
<u>13.905 –</u> <u>13.994</u>	RSV	RESERVED FOR FUTURE DEFINITION by ANSI/NIST-ITL only
<u>13.995</u>	<u>ASC</u>	ASSOCIATED CONTEXT
<u>13.996</u>	HAS	HASH
<u>13.997</u>	<u>SOR</u>	SOURCE REPRESENTATION
13.998	<u>GEO</u>	GEOGRAPHIC SAMPLE ACQUISITION LOCATION
<u>13.999</u>	<u>DAT</u>	IMAGE DATA
<u>14.001</u>	LEN	LOGICAL RECORD LENGTH
14.002	IDC	IMAGE DESIGNATION CHARACTER
14.003	IMP	IMPRESSION TYPE
14.004	<u>SRC</u>	SOURCE AGENCY/ORI
<u>14.005</u>	FCD	FINGERPRINT CAPTURE DATE
<u>14.006</u>	HLL	HORIZONTAL LINE LENGTH
14.007	<u>VLL</u>	VERTICAL LINE LENGTH
14.008	<u>SLC</u>	SCALE UNITS
14.009	<u>HPS</u>	HORIZONTAL PIXEL SCALE
<u>14.010</u>	<u>VPS</u>	VERTICAL PIXEL SCALE
<u>14.011</u>	<u>CGA</u>	COMPRESSION ALGORITHM
<u>14.012</u>	<u>BPX</u>	BITS PER PIXEL
<u>14.013</u>	<u>FGP</u>	FINGER POSITION
<u>14.014</u>	<u>PPD</u>	PRINT POSITION DESCIPTORS
<u>14.015</u>	<u>PPC</u>	PRINT POSITION COORDINATES
<u>14.016</u>	<u>SHPS</u>	SCAN HOR PIXEL SCALE
<u>14.017</u>	<u>SVPS</u>	SCAN VERT PIXEL SCALE
14.020	COM	COMMENT
<u>14.021</u>	<u>SEG</u>	FINGERPRINT SEGMENT POSITION(S)

IAFIS-DOC-01078-9.2<u>3 Draft</u>

L-33

EBTS		
<u>Tag</u> Number	Element ID	Element Name
14.022	NQM	NIST QUALITY METRIC
14.023	<u>SQM</u>	SEGMENTATION QUALITY METRIC
14.024	AFM	ALTERNATE FINGERPRINT QUALITY METRIC
14.030	DMM	DEVICE MONITORING MODE
<u>14.031</u>	FAP	SUBJECT ACQUISITION PROFILE – FINGERPRINT
<u>14.032-</u> <u>14.199</u>	<u>RSV</u>	RESERVED FOR FUTURE DEFINITION by ANSI/NIST-ITL only
14.200	<u>ISC</u>	IMAGE SOURCE CODE
<u>14.201-</u> 14.900	<u>UDF</u>	USER-DEFINED FIELDS
<u>14.901</u>	RSV	RESERVED FOR FUTURE DEFINITION by ANSI/NIST-ITL only
<u>14.902</u>	ANN	ANNOTATED INFORMATION
<u>14.903</u>	<u>DUI</u>	DEVICE UNIQUE IDENTIFIER
<u>14.904</u>	MMS	MAKE/MODEL/SERIAL NUMBER
<u>14.905 –</u> <u>14.994</u>	<u>RSV</u>	RESERVED FOR FUTURE DEFINITION by ANSI/NIST-ITL only
<u>14.995</u>	<u>ASC</u>	ASSOCIATED CONTEXT
<u>14.996</u>	HAS	HASH
<u>14.997</u>	<u>SOR</u>	SOURCE REPRESENTATION
14.998	<u>GEO</u>	GEOGRAPHIC SAMPLE ACQUISITION LOCATION
14.999	DAT	IMAGE DATA
15.001	LEN	LOGICAL RECORD LENGTH
15.002	<u>IDC</u>	IMAGE DESIGNATION CHARACTER
15.003	IMP	IMPRESSION TYPE
<u>15.004</u>	<u>SRC</u>	SOURCE AGENCY/ORI
<u>15.005</u>	<u>PCD</u>	PALMPRINT CAPTURE DATE
<u>15.006</u>	HLL	HORIZONTAL LINE LENGTH
15.007	VLL	VERTICAL LINE LENGTH
<u>15.008</u>	<u>SLC</u>	SCALE UNITS
<u>15.009</u>	<u>HPS</u>	HORIZONTAL PIXEL SCALE
<u>15.010</u>	VPS	VERTICAL PIXEL SCALE
<u>15.011</u>	<u>CGA</u>	COMPRESSION ALGORITHM
<u>15.012</u>	<u>BPX</u>	BITS PER PIXEL
<u>15.013</u>	<u>PLP</u>	PALMPRINT POSITION
<u>15.016</u>	<u>SHPS</u>	SCAN HOR PIXEL SCALE
<u>15.017</u>	<u>SVPS</u>	SCAN VERT PIXEL SCALE
<u>15.020</u>	COM	COMMENT
15.024	<u>PQM</u>	PALMPRINT QUALITY METRIC
15.030	<u>DMM</u>	DEVICE MONITORING MODE
<u>15.031 -</u> <u>15.199</u>	RSV	RESERVED FOR FUTURE DEFINITION by ANSI/NIST-ITL only

L-34

<u>EBTS</u> Tag		
Number	Element ID	Element Name
15.200	<u>ISC</u>	IMAGE SOURCE CODE
<u>15.201-</u> <u>15.900</u>	<u>UDF</u>	USER-DEFINED FIELDS
<u>15.901</u>	<u>RSV</u>	RESERVED FOR FUTURE DEFINITION by ANSI/NIST-ITL only
<u>15.902</u>	ANN	ANNOTATED INFORMATION
<u>15.903</u>	DUI	DEVICE UNIQUE IDENTIFIER
<u>15.904</u>	<u>MMS</u>	MAKE/MODEL/SERIAL NUMBER
<u>15.905 –</u> <u>15.994</u>	<u>RSV</u>	RESERVED FOR FUTURE DEFINITION by ANSI/NIST-ITL only
15.995	ASC	ASSOCIATED CONTEXT
<u>15.996</u>	HAS	HASH
<u>15.997</u>	SOR	SOURCE REPRESENTATION
<u>15.998</u>	<u>GEO</u>	GEOGRAPHIC SAMPLE ACQUISITION LOCATION
<u>15.999</u>	DAT	IMAGE DATA

EBTS Tag Number	Element ID	Element Name
1.001	LEN	LOGICAL RECORD LENGTH
1.002	VER	VERSION
1.003	CNT	FILE CONTENT
1.004	TOT	TYPE OF TRANSACTION
1.005	DAT	DATE
1.006	PRY	TRANSACTION PRIORITY
1.007	DAI	DESTINATION AGENCY IDENTIFIER
1.008	ORI	ORIGINATING AGENCY IDENTIFIER
1.009	TCN	TRANSACTION CONTROL NUMBER
1.010	TCR	TRANSACTION CONTROL REFERENCE
1.011	NSR	NATIVE SCANNING RESOLUTION
1.012	NTR	NOMINAL TRANSMITTING RESOLUTION
1.013	DOM	DOMAIN NAME
1.014	GMT	GREENWICH MEAN TIME
1.015	DCS	DIRECTORY OF CHARACTER SETS
2.001	LEN	LOGICAL RECORD LENGTH
2.002	IDC	IMAGE DESIGNATION CHARACTER
2.003	FFN	FBI FILE NUMBER
2.004	QDD	QUERY DEPTH OF DETAIL
2.005	RET	RETENTION CODE
2.006	ATN	"ATTENTION" INDICATOR
2.007	SCO	SEND COPY TO
2.009	OCA	ORIGINATING AGENCY CASE NUMBER

Space Before: 0.4 line, Widow/Orphan control,Tab stops: Not at $-0.75^{\circ} + -0.5^{\circ} + 1^{\circ} + 2^{\circ} + 2.5^{\circ} + 3^{\circ} + 3.5^{\circ} + 4^{\circ} + 4.5^{\circ} + 5^{\circ} + 5.5^{\circ} + 6^{\circ} + 6.5^{\circ} + 7^{\circ} + 7.5^{\circ} + 8^{\circ} + 8.5^{\circ}$ Formatted: Left, Space Before: 0.4 line, Line spacing: single, Tab stops: Not at 0.5" + 1" + 1.5" + 2" + 2.5" + 3" + 3.5" + 4" + 4.5" + 5" + 5.5" + 6" + 6.5" + 7" + 7.5" + 8" + 8.5" + 9" + 9.5" + 10" + 10.5" + 11" + 11" + 10.5" + 11" + 10.5" + 11" + 10.5" + 11" + 10.5" + 11" + 10.5" + 11" + 10.5" + 11" + 10.5" + 11" + 10.5" + 10" + 10.5" + 11" + 10.5" + 10" + 10.5" + 11" + 10.5" + 10" + 10.5" + 10" + 10.5" + 10" + 10.5" + 10" + 10.5" + 10" + 10.5" + 10" + 10.5" + 10" + 10.5" + 10" + 10.5" + 10" + 10.5" + 10" + 10.5" + 10" + 10.5" + 10" + 10.5" + 10" + 10.5" + 10" + 10.5" + 10" + 10.5" + 10" + 10.5" + 10" + 10.5" + 10" + 10.5" + 10" + 10.5" + 10" + 10.5" + 10" + 10.5" + 10" + 10.5" + 10" + 10.5" + 10" + 10.5" + 10" + 10.5" + 10" + 10.5" + 10" + 10.5" + 10" + 10.5" + 10" + 10.5" + 10" + 10.5" + 10" + 10.5" + 10" + 10.5" + 10" + 10.5" + 10" + 10.5" + 10" + 10.5" + 10" + 10.5" + 10" + 10.5" + 10" + 10.5" + 10" + 10.5" + 10" + 10.5" + 10" + 10.5" + 10" + 10.5" + 10" + 10.5" + 10" + 10.5" + 10" + 10.5" + 10" + 10.5" + 10" + 10.5" + 10" + 10.5" + 10" + 10.5" + 10" + 10.5" + 10" + 10.5" + 10" + 10.5" + 10" + 10.5" + 10" + 10.5" + 10" + 10.5" + 10" + 10.5" + 10" + 10.5" + 10" + 10.5" + 10" + 10.5" + 10" + 10.5" + 10" + 10.5" + 10" + 10.5" + 10" + 10.5" + 10" + 10.5" + 10" + 10.5" + 10" + 10.5" + 10" + 10.5" + 10" + 10.5" + 10" + 10.5" + 10" + 10.5" + 10" + 10.5" + 10" + 10.5" + 10" + 10.5" + 10" + 10.5" + 10" + 10.5" + 10" + 10.5" + 10" + 10.5" + 10" + 10.5" + 10" + 10.5" + 100" + 100" + 100" + 100" + 100" + 100" + 100" + 100" + 100" + 100" + 100" + 100" + 100" + 100" + 100" + 100" + 100" + 100" + 100" + 100" + 100" + 100" + 100" + 100" + 100" + 100" + 100" + 100" + 100" + 100" + 100" + 100" + 100" + 100" + 100" + 100" + 100" + 100" + 100" + 100" + 100" + 100" + 100" + 100" + 100" + 100" + 100" + 100" + 100" + 100" + 100" + 100" + 100" + 100" + 100" + 100" + 100" + 100" + 100" + 100" + 100" + 100" + 100" + 100" + 100" + 100" + 100" + 100" + 100" + 100" + 100" + 100" + 100" + 100" + 100" + 100" + 100" + 100" + 100" + 100" + 100" + 100" + 100" + 100" + 100" + 100"11.5" Formatted: Indent: Left: 0", First line: 0", Space Before: 0.4 line, Widow/Orphan control, Tab stops: Not at -0.5° + -0.5° + 1° + 2° + 2.5° + 3° + 3.5° + 4° + 4.5° + 5° + 5.5° + 6° + 6.5° + 7° + 7.5° + 8° + 8.5° Formatted: Indent: Left: 0", First line: 0", Space Before: 0.4 line, Widow/Orphan control, Tab stops: Not at $-0.75^{\circ} + -0.5^{\circ} + 1^{\circ} + 2^{\circ} + 2.5^{\circ} + 3^{\circ} + 3.5^{\circ} + 4^{\circ} + 4.5^{\circ} + 5^{\circ} + 5.5^{\circ} + 6^{\circ} + 6.5^{\circ} + 7^{\circ} + 7.5^{\circ} + 8^{\circ} + 8.5^{\circ}$ Formatted: Indent: Left: 0", First line: 0", Space Before: 0.4 line, Widow/Orphan control, Tab stops: Not at -0.75" + -0.5" + 1" + 2" + 2.5" + 3" + 3.5" + 4" + 4.5" + 5" + 5.5" + 6" + 6.5" + 7" + 7.5" + 8" + 8.5"Formatted: Indent: Left: 0", First line: 0", Space Before: 0.4 line, Widow/Orphan control, Tab stops: Not at -0.75" + 0.5" + 1" + 2" + 2.5" + 3" + 3.5" + 4" + 4.5" + 5" + 5.5" + 6" + 6.5" + 7" + 7.5" + 8" + 8.5"Formatted: Indent: Left: 0", First line: 0", Space Before: 0.4 line, Widow/Orphan control, Tab stops: Not at $-0.75^{\circ} + 0.5^{\circ} + 1^{\circ} + 2^{\circ} + 2.5^{\circ} + 3^{\circ} + 3.5^{\circ} + 4^{\circ} + 4.5^{\circ} + 5^{\circ} + 5.5^{\circ} + 6^{\circ} + 6.5^{\circ} + 7^{\circ} + 7.5^{\circ} + 8^{\circ} + 8.5^{\circ}$ Formatted (... [1031] [... [1032] Formatted Formatted ... [1033] Formatted ... [1034] Formatted ... [1035] Formatted [... [1036] Formatted (... [1037] Formatted ... [1038] Formatted [... [1039] Formatted (... [1040] Formatted [... [1041] Formatted .. [1042] ſ. Formatted ... [1043] Formatted [... [1044] Formatted ... [1045] Formatted [... [1046]

Formatted: Indent: Left: 0", First line: 0",

IAFIS-DOC-01078-9.23 Draft

L-35

Sep. 12July 8May 1327, 2011

... [1047]

Formatted

<

EBTS Tag Number	Element ID	Element Name
2.010	CIN	CONTRIBUTOR CASE IDENTIFIER NUMBER
2.010A*	CIN_PRE	CONTRIBUTOR CASE PREFIX
2.010B*	CIN_ID	CONTRIBUTOR CASE ID
2.011	CIX	CONTRIBUTOR CASE IDENTIFIER EXTENSION
2.012	LCN	FBI LATENT CASE NUMBER
2.013	LCX	FBI LATENT CASE EXTENSION
2.014	FBI	FBI NUMBER
2.015	SID	STATE IDENTIFICATION NUMBER
2.016	SOC	SOCIAL SECURITY ACCOUNT NUMBER
2.017	MNU	MISCELLANEOUS IDENTIFICATION NUMBER
2.018	NAM	NAME
2.019	AKA	ALIASES
2.020	POB	PLACE OF BIRTH
2.021	CTZ	COUNTRY OF CITIZENSHIP
2.022	DOB	DATE OF BIRTH
2.023	AGR	AGE RANGE
2.024	SEX	SEX
2.025	RAC	RACE
2.026	SMT	SCARS, MARKS, AND TATTOOS
2.027	HGT	HEIGHT
2.028	HTR	HEIGHT RANGE
2.029	WGT	WEIGHT
2.030	WTR	WEIGHT RANGE
2.031	EYE	COLOR EYES
2.032	HAI	HAIR-COLOR
2.033	FPC	NCIC FINGERPRINT CLASSIFICATION
2.03 4	PAT	PATTERN LEVEL CLASSIFICATIONS
2.034A [*]	FGP	FINGER NUMBER
2.034B*	PATCL	PATTERN CLASSIFICATION CODE
2.035	PPA	"PALMPRINTS AVAILABLE" INDICATOR
2.036	PHT	"PHOTO AVAILABLE" INDICATOR
2.037	RFP	REASON FINGERPRINTED
2.038	DPR	DATE PRINTED
2.039	EAD	EMPLOYER AND ADDRESS
2.040	OCP	OCCUPATION
2.041	RES	RESIDENCE OF PERSON FINGERPRINTED
2.042	MIL	MILITARY CODE
2.043	TSR	TYPE OF SEARCH REQUESTED
2.0 44	GEO	GEOGRAPHICAL AREA OF SEARCH
2.045	DOA	DATE OF ARREST
2.046	DOS	DATE OF ARREST-SUFFIX

F	 Formatted	[1048]
	 Formatted	[1049]
	 Formatted	[1050]
+	 Formatted	[1051]
	 Formatted	[1052]
	 Formatted	[1053]
+	 Formatted	[1054]
	 Formatted	[1055]
+	 Formatted	[1056]
	 Formatted	[1057]
	 Formatted	[1058]
	 Formatted	[1059]
	 Formatted	[1060]
-	 Formatted	[1061]
	 Formatted	[1062]
	 Formatted	[1063]
-	 Formatted	[1064]
	 Formatted	[1065]
	 Formatted	[1066]
	 Formatted	[1067]
-	 Formatted	[1068]
-	 Formatted	[1069]
	 Formatted	[1070]
	 Formatted	[1071]
	 Formatted	[1072]
-	 Formatted	[1073]
	 Formatted	[[1074]]
	 Formatted	[1075]
	 Formatted	[1076]
-	 Formatted	[1077]
	 Formatted	[1078]
	 Formatted	[1079]
	 Formatted	[1080]
	 Formatted	[1081]
	 Formatted	[1082]
	Formatted	[1083]
	Formatted	[1084]
	 Formatted	[1085]
	Formatted	[1086]
	Formatted	[1087]
	Formatted	[1088]
	Formatted	[1089]

EBTS Tag Number	Element ID	Element Name
2.047	ASL	ARREST SEGMENT LITERAL
2.047A [*]	Đ OO	DATE OF OFFENSE
2.047B *	AOL	ARREST OFFENSE LITERAL
2.048	CSR	CIVIL SEARCH REQUESTED INDICATOR
2.049	EID	EMPLOYEE IDENTIFICATION NUMBER
2.051	CSL	COURT SEGMENT LITERAL
2.051A*	CDD	COURT DISPOSITION DATE
2.051B *	COL	COURT OFFENSE LITERAL
2.051C*	CPL	OTHER COURT SENTENCE PROVISION LITERAL
2.052	*tbd	RAP BACK REQUEST
2.053	OFC	OFFENSE CATEGORY
2.054	SSD	CUSTODY OR SUPERVISORY STATUS - START DATE
2.055	SLE	CUSTODY OR SUPERVISORY STATUS LITERAL
2.056	ICO	IDENTIFICATION COMMENTS
2.057	FNR	FINGER NUMBER(S) REQUESTED
2.058	HTD .	IMAGE RECORD TYPE DESIRED
2.059	SRF	SEARCH RESULTS FINDINGS
2.060	MSG	STATUS/ERROR MESSAGE
2.061	CST	CASE TITLE
2.062	IMT	IMAGE TYPE (IF TYPE -7 IMAGES)
2.063	PTD	PERSON TYPE DESIGNATOR
2.064	CAN	CANDIDATE LIST
2.064A *	FNU	FBI NUMBER
2.064B[*]	NAM	NAME
2.065	RSR	REPOSITORY STATISTICS RESPONSE
2.067	IMA	IMAGE CAPTURE EQUIPMENT
2.067A *	MAK	ORIGINATING FINGERPRINT READING SYSTEM MAKE
2.067B *	MODL	ORIGINATING FINGERPRINT READING SYSTEM MODEL
2.067C*	SERNO	ORIGINATING FINGERPRINT READING SYSTEM SERIAL
2.069	ETC	ESTIMATED TIME TO COMPLETE
2.070	RAP	REQUEST FOR ELECTRONIC RAP SHEET
2.071	ACN	ACTION TO BE TAKEN
2.072	FIU	FINGERPRINT IMAGE(S) UPDATED
2.073	CRI	CONTROLLING AGENCY IDENTIFIER
2.074	FGP	FINGER POSITION
2.075	ERS	ELECTRONIC RAP SHEET
2.076	PRI	PRIORITY
2.077	CFS	CANCEL FRICTION RIDGE SEARCH
2.078	PEN	PENETRATION QUERY RESPONSE
2.079	NCR	NUMBER OF CANDIDATES / IMAGES RETURNED
2.080	EXP	RESPONSE EXPLANATION

*	Formatted	[1090]
*	Formatted	[1091]
*	Formatted	[1092]
*	Formatted	[1093]
*	Formatted	[1094]
*	Formatted	[1095]
*	Formatted	[1096]
*	Formatted	[1097]
*	Formatted	[1098]
* ·	Formatted	[1099]
*	Formatted	[1100]
*	Formatted	[1101]
•·	Formatted	[1102]
*	Formatted	[1103]
*	Formatted	[1104]
*	Formatted	[1105]
+	Formatted	[1106]
*	Formatted	[1107]
*	Formatted	[1108]
*	Formatted	[1109]
*	Formatted	[1110]
*	Formatted	[1111]
· •	Formatted	[1112]
*	Formatted	[1113]
*	Formatted	[1114]
* ·	Formatted	[1115]
*	Formatted	[1116]
*	Formatted	[1117]
* ·	Formatted	[1118]
* ·	Formatted	[1119]
	Formatted	[1120]
* ·	Formatted	[1121]
*	Formatted	[1122]
*	Formatted	[1123]
* -	Formatted	[1124]
*	Formatted	[1125]
*	Formatted	[1126]
*	Formatted	[1127]
*	Formatted	[1128]
*	Formatted	[1129]
*	Formatted	[1130]
*	Formatted	[1131]

L-37

EBTS Tag Number	Element ID	Element Name
2.081	UCN	UNIVERSAL CONTROL NUMBER
2.082	REC	RESPONSE CODE
2.083	ULF	UNSOLVED LATENT FILE
2.084	AMP	AMPUTATED OR BANDAGED
2.084A [*]	FGP	FINGER NUMBER
2.084B *	AMPCD	AMPUTATED OR BANDAGED CODE
2.085	CRN	CIVIL RECORD NUMBER
2.086	SCNA	AFIS SEGMENT CONTROL NUMBER
2.087	TAA	TREAT AS ADULT
2.088	NOT	NOTE FIELD
2.089	MSC	MATCH SCORE
2.091	RCD1	RIDGE CORE DELTA ONE FOR SUBPATTERN
2.091A[*]	FGP	FINGER NUMBER
<u>2.091B</u> [∗]	RCN1	RIDGE COUNT NUMBER 1
2.092	RCD2	RIDGE CORE DELTA TWO FOR SUBPATTERN
2.092A[*]	FGP	FINGER NUMBER
2.092B*	RCN2	RIDGE COUNT NUMBER 2
2.093	SPCN	SPECIAL POPULATION COGNIZANT FILE NUMBER
2.094	CCN	COURT CASE NUMBER
2.095	RFR	REQUEST FEATURES RECORD
2.096	RPR	REQUEST PHOTO RECORD
2.098	NDR	NAME OF DESIGNATED REPOSITORY
2.099	SAN	STATE ARREST NUMBER
2.2001	NAM1	NAME-ONE
2.2002	NAM2	NAME-TWO
2.2003	NAM3	NAME-THREE
2.2004	NAM4	NAME-FOUR
2.2005	NAM5	NAME-FIVE
2.2006	CSF	CASCADED SEARCH FLAG
2.2007	SDOB	SUBMITTED DATE OF BIRTH
2.2008	SNAM	SUBMITTED NAME
2.2009	PTY	PHOTO TYPE
2.2010	NIR	NUMBER OF IMAGES REQUESTED
2.2011	*tbd	RAP BACK VERIFICATION STATUS
2.2012	HR	IRIS IMAGES REQUESTED
2.2013	DMI	DISPOSITION MAINTENANCE INDICATOR
2.2014	*tbd	RAP BACK ELIGIBILITY
2.2015	*tbd	RAP BACK EXPIRATION DATE
2.2016	DNAF	DNA FLAG
2.2017	DORI	DNA LOCATION
2.2018	DNAC	DNA CODIS FLAG

+	 Formatted	[1132]
	 Formatted	[1133]
	 Formatted	[1134]
	 Formatted	[1135]
	 Formatted	[1136]
-	 Formatted	[1137]
-	 Formatted	[1138]
	 Formatted	[1139]
-	 Formatted	[1140]
-	 Formatted	[1141]
-	 Formatted	[1142]
-	 Formatted	[1143]
-	 Formatted	[1144]
-	 Formatted	[1145]
	 Formatted	[1146]
-	 Formatted	[1147]
-	 Formatted	[1148]
	 Formatted	[1149]
-	 Formatted	[1150]
-	 Formatted	([1151])
-	 Formatted	[1152]
	 Formatted	[1153]
-	 Formatted	[1154]
-	 Formatted	[1155]
-	 Formatted	[1156]
-	 Formatted	[1157]
-	 Formatted	[1158]
-	 Formatted	[1159]
-	 Formatted	[1160]
	 Formatted	[1161]
-	 Formatted	[1162]
-	 Formatted	[1163]
-	 Formatted	[1164]
•	 Formatted	[1165]
-	 Formatted	[1166]
	 Formatted	[1167]
-	 Formatted	[1168]
-	 Formatted	[1169]
-	 Formatted	[1170]
-	 Formatted	[[1171]]
-	 Formatted	[1172]
-	 Formatted	[1173]

L-38

EBTS Tag Number	Element ID	Element Name
2.2019	SEAL	SEAL ARREST FLAG
2.2020	*tbd	RAP BACK RECIPIENT
2.2021	IFS	IDENTIFICATION FIREARMS SALES
2.2022	CIDN	CONTRIBUTOR ASSIGNED IDENTIFICATION NUMBER
2.2023	SII	SUPPLEMENTARY IDENTITY INFORMATION
2.2024	HTI	HIT TYPE INDICATOR
2.2025	GEO_TIME	GEOGRAPHIC COORDINATE DATE TIME STAMP
2.2026	GEO-CORD	GEOGRAPHIC COORDINATE LOCATOR
2.2026A*	LATD	LATITUDE DEGREE
2. 2026B*	LATM	LATITUDE MINUTE
2. 2026C*	LATS	LATITUDE SECOND
2. 2026D*	LOND	LONGITUDE DEGREE
2.2026E*	LONM	LONGITUDE MINUTE
2. 2026F*	LONS	LONGITUDE SECOND
2.2027	DATUM_ID	GEOGRAPHIC COORDINAT E DATUM
<u>2.2028</u>	<u>BID</u>	BIOMETRIC IMAGE DESCRIPTION
<u>2.2028A</u>	FBI/UCN	<u>FBI NUMBE R (UCN)</u>
<u>2.2028B</u>	<u>IMT</u>	IMAGE TYPE
2.2028C	<u>BSI</u>	BIOMETRIC SET IDENTIFIER
<u>2.2028D</u>	FNR	FRICTION RIDGE NUMBER REQUESTED
<u>2.2028E</u>	PPD	PRINT POSITION DESCRIPTOR
<u>2.2028F</u>	<u>SCNA</u>	SEGMENT CONTROL NUMBER
<u>2.2029</u>	<u>BSI</u>	BIOMETRIC SET IDENTIFIER
<u>2.2030</u>	PPD	PRINT POSITION DESCRIPTOR
<u>2.2030A</u>	FGP	FRICTION RIDGE GENERALIZED POSITION
<u>2.2030B</u>	FIC	FINGER IMAGE CODE
<u>2.2031</u>	BIA	BIOMETRIC IMAGE AVAILABLE
<u>2.2032</u>	ATR	AUDIT TRAIL RECORD
<u>2.2032A</u>	<u>ORI</u>	ORIGINATING AGENCY IDENTIFIER
<u>2.2032B</u>	DAT	DATE OF DISSEMINATION
2.2032C	TOT	TOT OF DISSEMINATION
<u>2.2032D</u>	BSI	BIOMETRIC SET IDENTIFIER
2.2032E	<u>IMT</u>	IMAGE TYPE DISSEMINATED
<u>2.2032F</u>	<u>FNR</u>	FRICTION RIDGE POSITION REQUESTED
2.2032G	PPD	PRINT POSITION DESCRIPTOR
<u>2.2033</u>	<u>CNL</u>	CANDIDATE INVESTIGATIVE LIST
<u>2.2033A</u>	FBI/UCN	FBI NUMBER (UCN)
<u>2.2033B</u>	NAM	MASTER NAME
<u>2.2033C</u>	<u>BSI</u>	BIOMETRIC SET IDENTIFIER
<u>2.2033D</u>	<u>IMT</u>	IMAGE TYPE
<u>2.2033E</u>	<u>FGP</u>	FRICTION RIDGE GENERALIZED POSITION

	 Formatted	[1174]
	 Formatted	[1175]
	 Formatted	[1176]
	 Formatted	[1177]
	 Formatted	[1178]
	 Formatted	[1179]
	 Formatted	[1180]
-	 Formatted	[1181]
-	 Formatted	[1182]
-	 Formatted	[1183]
-	 Formatted	[1184]
-	 Formatted	[1185]
-	 Formatted	[1186]
-	 Formatted	[1187]
-	 Formatted	[1188]
-	 Formatted	[1189]
-	 Formatted	[1190]
-	 Formatted	[1191]
-	 Formatted	[1192]
-	 Formatted	[1193]
-	 Formatted	[1194]
-	 Formatted	[1195]
-	 Formatted	[1196]
-	 Formatted	[1197]
-	 Formatted	[1198]
-	 Formatted	[1199]
-	 Formatted	[1200]
-	 Formatted	[1201]
-	 Formatted	[1202]
-	 Formatted	[1203]
-	 Formatted	[[1204]]
-	 Formatted	[[1205]
-	 Formatted	[1206]
-	 Formatted	[1207]
-	 Formatted	[1208]
-	 Formatted	[1209]
-	 Formatted	[1210]
-	 Formatted	[[1211]]
-	 Formatted	[1212]
-	 Formatted	[1213]
	 Formatted	[1214]
-	 Formatted	[1215]

L-40

Sep. 12July 8May 1327, 2011

EBTS Tag Number	Element ID	Element Name
2.2033F	PPD	PRINT POSITION DESCRIPTOR
2.2033G	MSC	MATCH SCORE
<u>2.2033H</u>	BIA	BIOMETRIC IMAGE AVAILABLE
<u>2.2033I</u>	HDC	IMAGE DESIGNATION CHARACTER
<u>2.2033J</u>	NOT	NOTE FIELD
<u>2.2034</u>	ULR	UNSOLVED LATENT RETAINED
<u>2.2035</u>	<u>EVI</u>	EVENT IDENTIFIER
	Article I.	Article II.
7.001	LEN	LOGICAL RECORD LENGTH
7.002	IDC	IMAGE DESIGNATION CHARACTER
7.003	IMP	IMPRESSION TYPE
7.004	FGP	FINGER POSITION
7.005	ISR	IMAGE SCANNING RESOLUTION
7.006	HLL	HORIZONTAL LINE LENGTH
7.007	VLL	VERTICAL LINE LENGTH
7.008	GCA	GRAYSCALE COMPRESSION ALGORITHM
7.009	IMG	IMAGE DATA
9.001	LEN	LOGICAL RECORD LENGTH
9.002	IDC	IMAGE DESIGNATION CHARACTER
9.003	IMP	IMPRESSION TYPE
9.004	FMT	MINUTIAE FORMAT
9.006	FGP	FINGER POSITION
9.007	FPC	FINGERPRINT PATTERN CLASSIFICATION
9.013	AFV	AFIS FEATURE VECTOR
9.014	FGN	FINGER NUMBER
9.015	NMN	NUMBER OF MINUTIAE
9.016	FCP	FINGERPRINT CHARACTERIZATION PROCESS
9.016A[*]	VEN	EQUIPMENT
9.016B[*]	VID	VERSION IDENTIFIER
9.016C*	MET	METHOD
9.017	APC	AFIS/FBI PATTERN CLASSIFICATION
9.017A *	APAT	PATTERN CLASSIFICATION
9.017B[*]	RCN1	FIRST SUBPATTERN RIDGE COUNT
9.017C*	RCN2	SECOND SUBPATTERN RIDGE COUNT
9.018	ROV	REGION OF VALUE POLYGON
9.018A *	XYM	VERTEX (XXXXYYYY)
9.019	COF	COORDINATE OFFSETS
9.019A[*]	XYP	OFFSET TO UL CORNER SUBIMAGE (XXXXYYY)
9.019B [*]	XYP	CENTER OF ROTATION IN SUBIMAGE (XXXXYYYY)
9.019C *	THET	ROTATION ANGLE CW DEGREES (III.FFFF)

Formatted	[1216]
Formatted	[1217]
Formatted	[1218]
< (Formatted	[1219]
Formatted	[1220]
Formatted	[1221]
Formatted	[1222]
Formatted	[1223]
Formatted	[1224]
← Formatted	[1225]
Formatted	[1226]
Formatted	[1227]
< Formatted	[1228]
Formatted	[1229]
Formatted	[1230]
Formatted	[1231]
Formatted	[1232]
Formatted	[1233]
< Formatted	[1234]
< Formatted	[1235]
< Formatted	[1236]
← Formatted	[1237]
← Formatted	[1238]
Formatted	[1239]
← Formatted	[1240]
Formatted	[1241]
← Formatted	[1242]
< Formatted	[1243]
Formatted	[1244]
< Formatted	[1245]
(Formatted	[1246]
Formatted	[1247]
Formatted	[1248]
Formatted	[1249]
Formatted	[1250]
Formatted	[1251]
Formatted	[1252]
← Formatted	[1253]
Formatted	[1254]
← Formatted	[1255]
Formatted	[[1256]

EBTS Tag Number	Element ID	Element Name
9.019D *	XYP	ROTATION CENTER IN ROTATED SUBIMAGE (XXXXYYYY)
9.019E [≛]	XYP	OFFSET TO UL CORNER FINAL SUBIMAGE (XXXXYYYY)
9.020	ORN	ORIENTATION UNCERTAINTY
9.021	CRA	CORE ATTRIBUTES
9.021A *	XYM	LOCATION (XXXXYYYY)
9.021B [≛]	ÐÐ	DIRECTION IN DEGREES (DDD)
9.021C*	PUM	POSITION UNCERTAINTY (RRRR)
9.022	DLA	DELTA ATTRIBUTES
9.022A *	XYM	LOCATION (XXXXYYYY)
9.022B*	ÐIÐ	UPWARD FLOW DIRECTION (DDD)
9.022C *	ÐÐ	LEFTWARD FLOW DIRECTION (DDD)
9.022D*	ÐIÐ	RIGHTWARD FLOW DIRECTION (DDD)
9.022E *	PUM	POSITION UNCERTAINTY (RRRR)
9.023	MAT	MINUTIAE AND RIDGE COUNT DATA
9.023A *	MDX	MINUTIAE INDEX NUMBER (III)
9.023B [*]	XYT	LOCATION DIRECTION (XXXXYYYY)
9.023C *	QMS	QUALITY MEASURE
9.023D *	MNT	MINUTIA TYPE
9.023E [∗]	MRO	MINUTIA INDEX AND RIDGE COUNT OCTANT 0 (NNNCC)
9.023F*	MRO	MINUTIA INDEX AND RIDGE COUNT OCTANT 1 (NNNCC)
9.023G[*]	MRO	MINUTIA INDEX AND RIDGE COUNT OCTANT 2 (NNNCC)
9.023H *	MRO	MINUTIA INDEX AND RIDGE COUNT OCTANT 3 (NNNCC)
9.023I *	MRO	MINUTIA INDEX AND RIDGE COUNT OCTANT 4 (NNNCC)
9.023J*	MRO	MINUTIA INDEX AND RIDGE COUNT OCTANT 5 (NNNCC)
9.023K*	MRO	MINUTIA INDEX AND RIDGE COUNT OCTANT 6 (NNNCC)
9.023L *	MRO	MINUTIA INDEX AND RIDGE COUNT OCTANT 7 (NNNCC)
9.023M *	RSO	OCTANT RESIDUALS (RRRRRRR)
9.024	CHQ	CHARACTERIZATION QUALITY
9.025	CLQ	CLASSIFIER QUALITY
10.001	LEN	LOGICAL RECORD LENGTH
10.002	IDC	IMAGE DESIGNATION CHARACTER
10.003	IMT	IMAGE TYPE
10.004	SRC	SOURCE AGENCY/ORI
10.005	PHD	PHOTO DATE
10.006	HLL	HORIZONTAL LINE LENGTH
10.007	VLL	VERTICAL LINE LENGTH
10.008	SLC	SCALE UNITS
10.009	HPS	HORIZONTAL PIXEL SCALE
10.010	VPS	VERTICAL PIXEL SCALE
10.011	CGA	COMPRESSION ALGORITHM

+-	Formatted	[1257]
+-	Formatted	[1258]
	Formatted	[1259]
	Formatted	[1260]
+-	Formatted	[1261]
+	Formatted	[1262]
	(Formatted	[1263]
	Formatted	[1264]
+-	Formatted	[1265]
+-	Formatted	[1266]
+-	Formatted	[1267]
	Formatted	[1268]
+-	Formatted	[1269]
+-	Formatted	[1270]
	Formatted	[1271]
+-	Formatted	[1272]
F	Formatted	[1273]
+-	Formatted	[1274]
+-	Formatted	[1275]
+-	Formatted	[1276]
+-	Formatted	[1277]
+-	Formatted	[1278]
+-	Formatted	[1279]
+-	Formatted	[1280]
+-	Formatted	[1281]
+-	Formatted	[1282]
+-	Formatted	[1283]
	Formatted	[1284]
+-	Formatted	[1285]
+-	Formatted	[[1286]
+-	Formatted	[1287]
•	Formatted	[1288]
+-	Formatted	[[1289]
+-	Formatted	[1290]
+-	Formatted	[[1291]]
+-	Formatted	[1292]
+-	Formatted	[1293]
+-	Formatted	[[1294]]
	Formattad	

4

IAFIS-DOC-01078-9.23 Draft

L-41

Sep. 12July 8May 1327, 2011

... [1295]

[... [1296]]

... [1297]

Formatted

Formatted

Formatted

10.013 10.012 10.020 10.021 10.022 10.023 10.024	SAP CSP POS POA	SUBJECT ACQUISITION PROFILE
10.020 10.021 10.022 10.023	POS	
10.021 10.022 10.023		
10.022 10.023	POA	SUBJECT POSE
10.023	TON	POSE OFFSET ANGLE
	PXS	PHOTO DESCRIPTION
10.024	PAS	PHOTO ACQUISITION SOURCE
10.024	SQS	SUBJECT QUALITY SCORE
10.025	SPA	SUBJECT POSE ANGLES
10.026	SXS	SUBJECT FACIAL DESCRIPTION
10.027	SEC	SUBJECT EYE COLOR
10.028	SHC	SUBJECT HAIR COLOR
10.029	SFP	SUBJECT FEATURE POINTS
10.030	DMM	DEVICE MONITORING MODE
10.040	SMT-	NCIC DESIGNATION CODE
10.041	SMS	SCAR/MARK/TATTOO SIZE
10.042	SMD	SMT DESCRIPTORS
10.043	COL	COLORS PRESENT
10.999	ÐAT	IMAGE DATA
13.001	LEN	LOGICAL RECORD LENGTH
13.002	IDC	IMAGE DESIGNATION CHARACTE
13.003	IMP	IMPRESSION TYPE
13.004	SRC	SOURCE AGENCY/ORI
13.005	LCD	LATENT CAPTURE DATE
13.006	HLL	HORIZONTAL LINE LENGTH
13.007	VLL	VERTICAL LINE LENGTH
13.008	SLC	SCALE UNITS
13.009	HPS	HORIZONTAL PIXEL SCALE
13.010	VPS	VERTICAL PIXEL SCALE
13.011	CGA	COMPRESSION ALGORITHM
13.012	BPX	BITS PER PIXEL
13.013	FGP	FINGER/PALM POSITION
13.014	SPD	SEARCH POSITION DESCRIPTORS
13.015	PPC	PRINT POSITION COORDINATES
13.016	SHPS	SCANNED HORIZONTAL PIXEL SC
13.017	SVPS	SCANNED VERTICAL PIXEL SCAL
13.020	COM	COMMENT
13.024	LQM	LATENT QUALITY METRIC
13.999	DAT	IMAGE DATA

	- Formatted	[1298]
F	Formatted	[1299]
H	- Formatted	[1300]
F	Formatted	[1301]
F	Formatted	[1302]
F	Formatted	[1303]
F.	Formatted	[1304]
F, Î	Formatted	[1305]
F.	Formatted	[1306]
F	Formatted	[1307]
	Formatted	[1308]
F. C	Formatted	[1309]
F. []	Formatted	[1310]
F	Formatted	[1311]
	Formatted	[1312]
F. []	Formatted	[1313]
F. []	Formatted	[1314]
	Formatted	[1315]
-	Formatted	[1316]
	Formatted	[1317]
	Formatted	[1318]
	Formatted	[1319]
	Formatted	[1320]
	Formatted	[[1321]
	Formatted	[1322]
	Formatted	[1323]
	Formatted	[1324]
	Formatted	[1325]
	Formatted	[1326]
	Formatted	[1327]
	Formatted	[1328]
	Formatted	[1329]
	Formatted	[[1330]
	Formatted	[1331]
	Formatted	[1332]
	Formatted	[1333]
	Formatted	[1334]
	Formatted	[1335]
	Formatted	[1336]
	Formatted	[1337]
+	Formatted	[1338]

L-42

EBTS Tag Number	Element ID	Element Name	4	Formatted	[1339]
14.002	IDC	IMAGE DESIGNATION CHARACTER	*	Formatted	[1340]
14.003	IMP	IMPRESSION TYPE	4	Formatted	[1341]
14.004	SRC	SOURCE AGENCY/ORI	+	Formatted	[1342]
14.005	FCD	FINGERPRINT CAPTURE DATE	+	Formatted	[1343]
14.006	HLL	HORIZONTAL LINE LENGTH	*	Formatted	[1344]
14.007	VLL	VERTICAL LINE LENGTH	4	Formatted	[1345]
14.008	SLC	SCALE UNITS	*	Formatted	[1346]
14.009	HPS	HORIZONTAL PIXEL SCALE	+	Formatted	[1347]
14.010	VPS	VERTICAL PIXEL SCALE	+	Formatted	[1348]
14.011	CGA	COMPRESSION ALGORITHM	*	Formatted	[1349]
14.012	BPX	BITS PER PIXEL	*	Formatted	[1350]
14.013	FGP	FINGER POSITION	4	Formatted	[1351]
14.014	PPD	PRINT POSITION DESCIPTORS	4	Formatted	[1352]
14.015	PPC	PRINT POSITION COORDINATES	4	Formatted	[1353]
14.016	SHPS	SCAN HOR PIXEL SCALE	4	Formatted	[1354]
14.017	SVPS	SCAN VERT PIXEL SCALE	4	Formatted	[1355]
14.020	COM	COMMENT	4	Formatted	[1356]
14.021	SEG	FINGERPRINT SEGMENT POSITION(S)	4	Formatted	[[1357]
14. 022	NQM	NIST QUALITY METRIC	4	Formatted	[1358]
14.023	SQM	SEGMENTATION QUALITY METRIC	4	Formatted	[1359]
14.02 4	AFM	ALTERNATE FINGERPRINT QUALITY METRIC	*	Formatted	[[1360]
14.030	DMM	DEVICE MONITORING MODE	*	Formatted	[[1361]
14.999	DAT	IMAGE DATA	+	Formatted	[[1362]
					([]
15.001	LEN	LOGICAL RECORD LENGTH	*	Formatted	[[1363]
15.002	IDC	IMAGE DESIGNATION CHARACTER	4	Formatted	[1364]
15.003	IMP	IMPRESSION TYPE	4	Formatted	[[1365]
15.004	SRC	SOURCE AGENCY/ORI	4	Formatted	[[1366]
15.005	PCD	PALMPRINT CAPTURE DATE	*	Formatted	[[1367]
15.006	HLL	HORIZONTAL LINE LENGTH	*	Formatted	[1368]
15.007	VLL	VERTICAL LINE LENGTH	*	Formatted	[[1369]
15.008	SLC	SCALE UNITS	+	Formatted	[1370]
15.009	HPS	HORIZONTAL PIXEL SCALE	4	Formatted	[[1371]
15.010	VPS	VERTICAL PIXEL SCALE	4	Formatted	[[1372]
15.011	CGA	COMPRESSION ALGORITHM	4	Formatted	([1373]
15.012	BPX	BITS PER PIXEL	4	Formatted	([1374]
15.012 15.013	PLP	PALMPRINT POSITION	4	Formatted	([1374]
15.016	SHPS	SCAN HOR PIXEL SCALE	4	Formatted	([1375]
15.017	SVPS	SCAN VERT PIXEL SCALE	4	Formatted	([1376]
15.020	COM	COMMENT	4	Formatted	([1377]
15.024	PQM	PALMPRINT OUALITY METRIC	4	Formatted	([1378]

L-43

EBTS Tag Number	Element ID	Element Name
15.030	DMM	DEVICE MONITORING MODE
15.999	DAT	IMAGE DATA
16.001	LEN	LOGICAL RECORD LENGTH
16.002	IDC	IMAGE DESIGNATION CHARACTER
16.003	UDI	USER-DEFINED IMAGE
16.004	SRC	SOURCE AGENCY/ORI
16.005	UTD	USER-DEFINED TESTING DATE
16.006	HLL	HORIZONTAL LINE LENGTH
16.007	VLL	VERTICAL LINE LENGTH
16.008	SLC	SCALE UNITS
16.009	HPS	HORIZONTAL PIXEL SCALE
16.010	VPS	VERTICAL PIXEL SCALE
16.011	CGA	COMPRESSION ALGORITHM
16.012	BPX	BITS PER PIXEL
16.013	CSP	COLOR SPACE
16.016	SHPS	SCAN HOR PIXEL SCALE
16.017	SVPS	SCAN VERT PIXEL SCALE
16.020	COM	COMMENT
16.030	DMM	DEVICE MONITORING MODE
16.999	DAT	IMAGE DATA
17.001	LEN	LOGICAL RECORD LENGTH
17.002	IDC	IMAGE DESIGNATION CHARACTER
17.003	FID	FEATURE IDENTIFIER
17.004	SRC	SOURCE AGENCY/ORI
17.005	IRD	IRIS CAPTURE DATE
17.006	HLL	HORIZONTAL LINE LENGTH
17.007	VLL	VERTICAL LINE LENGTH
17.008	SLC	SCALE UNITS
17.009	HPS	HORIZONTAL PIXEL SCALE
17.010	VPS	VERTICAL PIXEL SCALE
17.011	CGA	COMPRESSION ALGORITHM
17.012	BPX	BITS PER PIXEL
17.013	CSP	COLOR SPACE
17.014	RAE	ROTATION ANGLE OF EYE
17.015	RAU	ROTATION UNCERTAINTY
17.016	IPC	IMAGE PROPERTY CODE
17.017	ÐUI	DEVICE UNIQUE IDENTIFIER
17.018	GUI	GLOBAL UNIQUE IDENTIFIER
17.019	MMS	MAKE/MODEL/SERIAL NUMBER

*	Formatted: Indent: Left: 0", First Space Before: 0.4 line, Widow/Orph Tab stops: Not at -0.75" + -0.5" + 2.5" + 3" + 3.5" + 4" + 4.5" +	an control,
	2.5" + 3" + 3.5" + 4" + 4.5" + 4.5" + 4.5" + 6" + 6.5" + 7" + 7.5" + 8" + 6.5" + 7" + 7.5" + 8" + 6.5" + 7" + 7.5" + 8" + 6.5" + 7" + 7.5" + 8" + 6.5" + 7" + 7.5" + 8" + 7" + 7.5" + 8" + 7" + 7.5" + 8" + 7" + 7.5" + 8" + 7" + 7.5" + 8" + 7" + 7.5" + 8" + 7" + 7.5" + 8" + 7" + 7.5" + 8" + 7" + 7.5" + 8" + 7" + 7.5" + 8" + 7" + 7.5" + 8" + 7" + 7.5" + 8" + 7" + 7.5" + 8" + 7" + 7.5" + 8" + 7" + 7.5" + 8" + 7" + 7.5" + 8" + 7" + 7.5" + 8" + 7" + 7.5" + 8" + 7" + 7.5" + 8" + 7" + 7.5" + 8" + 7" + 7.5" + 8" + 7" + 7.5" + 8" + 7" + 7.5" + 8" + 7" + 7.5" + 7" + 7.5" + 8" + 7" + 7.5" + 7" + 7.5" + 7" + 7.5" + 7" + 7.5" + 7" + 7.5" + 7" + 7.5" + 7" + 7.5" + 7" + 7.5" + 7" + 7" + 7.5" + 7" + 7" + 7" + 7" + 7" + 7" + 7" +	5" + 5.5" 8.5"
	Formatted	[1380]
	Formatted	[1381]
	Formatted	[[1382]
	Formatted	[[1383]
	Formatted	[1384]
	Formatted	[1385]
	Formatted	[[1386]
4	Formatted	[[1387]
4	Formatted	[[1388]
	Formatted	[[1389]
4	Formatted	[1390]
+	Formatted	[[1391]
+	Formatted	[[1392]
+	Formatted	[[1393]
	Formatted	[1394]
	Formatted	[1395]
*.``.`	Formatted	[1396]
+ <u>``</u>	Formatted	[1397]
	Formatted	[1398]
+	Formatted	[1399]
+	Formatted	[1400]
+	Formatted	[1401]
+	Formatted	[1402]
+	Formatted	[1403]
+	Formatted	[1404]
4	Formatted	[1405]
+	Formatted	[[1406]
+	Formatted	([1407])
+	Formatted	([1408]
+	Formatted	([1409]
+	Formatted	([1410])
+	Formatted	[[1411]
*	Formatted	([1412]
*	Formatted	[[1413]
*	Formatted	[[1414]]
+	Formatted	([1415])
+	Formatted	([1416]
+	Formatted	[[1417]]
	Formatted	([1418])

IAFIS-DOC-01078-9.23 Draft

L-44

EBTS Tag Number	Element ID	Element Name
17.020	ECL	EYE COLOR
17.024	IQS	IMAGE QUALITY SCORE
17.030	DMM	DEVICE MONITORING MODE
17.999	₩Ð	IRIS IMAGE DATA
99.001	LEN	LOGICAL RECORD LENGTH
99.002	IDC	IMAGE DESIGNATION CHARACTER
99.003	RSV	RESERVED FOR FUTURE INCLUSION
99.004	SRC	SOURCE AGENCY/ORI
99.005	BCD	BIOMETRIC CAPTURE DATE
99.006-99.099	RSV	RESERVED FOR FUTURE INCLUSION
99.100	HDV	CBEFF HEADER VERSION
99.101	BTY	BIOMETRIC TYPE
99.102	BDQ	BIOMETRIC DATA QUALITY
99.103	BFO	BDB FORMAT OWNER
99.104	BFT	BIOMETRIC FORMAT TYPE
99.105-99.199	RSV	RESERVED FOR FUTURE INCLUSION
99.999	BDB	BIOMETRIC DATA BLOCK

 Formatted: Indent: Left: 0", First line: 0", Space Before: 0.4 line, Widow/Orphan control, Tab stops: Not at -0.75" + -0.5" + 1" + 2" + 2.5" + 3" + 3.5" + 4" + 4.5" + 5" + 5.5" + 6" + 6.5" + 7" + 7.5" + 8" + 8.5"
 Formatted: Indent: Left: 0", First line: 0",

4

4

<! \

Tab stops: Not at $-0.75^{\circ} + 0.5^{\circ} + 1^{\circ} + 2.5^{\circ} + 3^{\circ} + 3.5^{\circ} + 4^{\circ} + 4.5^{\circ} + 5^{\circ} + 5.5^{\circ} + 6^{\circ} + 6.5^{\circ} + 7^{\circ} + 7.5^{\circ} + 8^{\circ} + 8.5^{\circ}$

Formatted: Indent: Left: 0", First line: 0", Space Before: 0.4 line, Widow/Orphan control, Tab stops: Not at -0.75" + -0.5" + 1" + 2" +2.5" + 3" + 3.5" + 4" + 4.5" + 5" + 5.5"+ 6" + 6.5" + 7" + 7.5" + 8" + 8.5"

Formatted: Indent: Left: 0", First line: 0", Space Before: 0.4 line, Widow/Orphan control, Tab stops: Not at -0.75" + 0.5" + 1" + 2" + 2.5" + 3.5" + 4" + 4.5" + 5.5" + 5.5" + 6.5"+ 7" + 7.5" + 8" + 8.5"

 $\left[\begin{array}{c} \mbox{Formatted: Indent: Left: 0", First line: 0", \\ \mbox{Space Before: 0.4 line, Widow/Orphan control, } \\ \mbox{Tab stops: Not at } -0.75" + -0.5" + 1" + 2" + \\ \mbox{2.5" + 3" + 3.5" + 4" + 4.5" + 5" + 5.5"} \\ \mbox{4 + 6.5" + 7" + 7.5" + 8" + 8.5"} \end{array} \right.$

Formatted: Indent: Left: 0", First line: 0", Space Before: 0.4 line, Widow/Orphan control, Tab stops: Not at -0.75" + -0.5" + 1" + 2" +2.5" + 3" + 3.5" + 4" + 4.5" + 5" + 5.5"+ 6" + 6.5" + 7" + 7.5" + 8" + 8.5"

Formatted	[1419]
Formatted	[1420]
Formatted	[1421]
Formatted	[1422]
Formatted	[1423]
Formatted	[1424]
Formatted	[1425]
Formatted	[1426]
Formatted	[1427]

IAFIS-DOC-01078-9.23 Draft

Table L-3 Record Set Requirements Summary by Type of Transaction

				Searc Enrol						Enrol	lment	
Transaction	TOT	T1	T2	T4*	T14 *	Τ7	T13	Т9	T10	T14* *	T15* *	T17
Identification Service Transactions												
Tenprint Fingerprint Identification Submissions												
CRIMINAL TENPRINT SUBMISSION - ANSWER REQUIRED	CAR	1	1	0-14	0	0-2		0	0-4	0-20	0-8	0-2
CRIMINAL TENPRINT SUBMISSION - NO ANSWER REQUIRED	CNA	1	1	0-14	0	0-2		0	0-4	0-20	0-8	0-2
CRIMINAL FINGERPRINT DIRECT ROUTE	CPDR	1	1	0-14	0	0		0	0-4	0-20	0-8	0-2
CRIMINAL FINGERPRINT PROCESSING NON-	CPNU	1	1	0-14	0	0-2		0	0-4	0-20	0-8	0-2
URGENT												
DEPARTMENTAL ORDER CHANNELING ELECTRONIC	DOCE	1	1	0-14	0-3	0-2		0	0-4	0-20	0-8	0-2
ELECTRONIC IN/MANUAL OUT USER FEE	EMUF	1	1	0-14	0-3	0-2		0	0-4	0-20	0-8	0-2
FEDERAL APPLICANT - NO CHARGE	FANC	1	1	0-14	0-3	0-2		ő	0-4	0-20	0-8	0-2
FEDERAL APPLICANT - USER FEE	FAUF	1	1	0-14	0-3	0-2		0	0-4	0-20	0-8	0-2
FEDERAL NO-CHARGE DIRECT ROUTE	FNDR	1	1	0-14	0-3	0-2		ő	0-4	0-20	0-8	0-2
NON-FEDERAL NO-CHARGE DIRECT ROUTE	NNDR	1	1	0-14	0-3	0-2		ő	0-4	0-20	0-8	0-2
NON-FEDERAL ADVANCED PAYMENT	NFAP	1	1	0-14	0-3	0-2		0	0-4	0-20	0-8	0-2
- NON-FEDERAL USER FEE EXPEDITE	NFUE	1	1	0-14	0-3	0-2		ő	0-4	0-20	0-8	0-2
NON-FEDERAL APPLICANT USER FEE	NFUF	1	1	0-14	0-3	0-2		0	0-4	0-20	0-8	0-2
MISCELLANEOUS APPLICANT – CIVIL	MAP	1	1	0-14	0-3	0-2		0	0-4	0-20	0-8	0-2
KNOWN DECEASED	DEK	1	1	0-14	0-3	0-2		ő	0-4	0-20	0-8	0-2
UNKNOWN DECEASED	DEU	1	1	0-14	0-3	0-2		0	0-4	0-20	0-8	0-2
MISSING PERSON	MPR	1	1	0-14	0-3	0-2		ő	0-4	0-20	0-8	0-2
AMNESIA VICTIM	AMN	1	1	0-14	0-3	0-2		ő	0-4	0-20	0-8	0-2
- RAP BACK INDIRECT ENROLLMENT REQUESTS	AWIN	1	1	0-14	0-5	0=2		0	0-4	0=20	0=8	0-2
(Future Capability)												
-EXTERNAL FINGERPRINT IDENTIFICATION SEARCH												
(Future												
Capability)												
Latent Fingerprint Identification Submissions												
LATENT FINGERPRINT IMAGE SUBMISSION****	LFS	1	1	0-10	0-10	0-10	0-10	0	0	0	0-8	0
Rapid Fingerprint Identification Submissions												
RAPID FINGERPRINT IDENTIFICATION SEARCH***	RPIS	1	1	0-10	0-10	0		0	0	0	0	0
	KI 15	1	1	0-10	0-10	0		0	0	0	0	0
International Terrorist Fingerprint Identification												
Submissions												
–INTERNATIONAL TERRORIST IDENTIFICATION												
SUBMISSION &												
– RESPONSE (Future Capability)												
INTERNATIONAL TERRORIST FILE REQUEST (Future												
Capability)												
Disposition Fingerprint Identification												
Submissions												
				. .	1					G	107.	
IAFIS-DOC-01078-9.2 <u>3 Draft</u>				L- 4	6					- <u>Sep</u>	. 12 July	<u>/ 8</u> May 1:

e<mark>p. 12July 8May 13<u>27</u>, 2011</mark>

Formatted Table

.

Table L-3 Record Set Requirements Summary by Type of Transaction Formatted Table Searching / Enrollment Enrollment TOT T1 T2 T14* T15* Transaction T4* T14 Τ7 T13 Т9 T10 T17 ELECTRONIC FINGERPRINT DISPOSITION I SUBMISSION (Future - Capability) Verification Service Transactions FINGERPRINT VERIFICATION REQUEST FVR 1 1 2-14 0 0 0 0 0 0 0 0 Information Service Transactions Biometric Image Retrieval Submissions BIOMETRIC IMAGE/FEATURE RETREIVAL IRQ $\begin{array}{c} 0 \\ 0 \end{array}$ 0 0 0 0 0 0 $\begin{array}{c} 0 \\ 0 \end{array}$ 0 1 1 0 0 0 0 0 SUBJECT PHOTO REOUEST CPR 1 0 0 Biometric Audit Trail Retrieval Submissions (Future CapabilityNGI Increment 3) BIOMETRIC AUDIT TRAIL RETRIEVAL (Future BATQ UNSOLVED LATENT AUDIT TRAIL RETRIEVAL BATQ Formatted: Font: 8 pt, No underline, Font (Future Capability)NGI Increment 3) Rap Back Information Retrieval Submissions color: Auto (Future Capability) RAP BACK SUBSCRIPTION LIST (Future Capability) RAP BACK IDENTITY HISTORY SUMMARY REQUEST Formatted: Font: 8 pt (Future Capability) Investigation Service Transactions Tenprint Fingerprint Investigative Searches TENPRINT FINGERPRINT IMAGE SEARCH 1-10 TPIS 1 1 0 0 0 0 0 0 0 0 TENPRINT FINGERPRINT FEATURES SEARCH TENPRINT RAPSHEET REQUEST 1-10 0 TPFS TPRS $\begin{array}{c} 0 \\ 0 \end{array}$ $\begin{array}{c} 0 \\ 0 \end{array}$ 0 0 $\begin{array}{c} 0 \\ 0 \end{array}$ 0 1-10 1 1 Latent Print Investigation Submissions -COMPARISON FINGERPRINT IMAGE SUBMISSION CFS 4 1-14 θ 0-10 0 0 θ θ θ θ -EVALUATION LATENT FINGERPRINT IMAGE SUBMISSION**** ELR 4 4 0-10 0 0-10 0 0 0 0 0 0 LATENT FRICTION RIDGE IMAGE SEARCH**** LFIS 1 1-2 0-10 0-10 0-10 0-10 0 0 0 0 0 LATENT FRICTION RIDGE FEATURES SEARCH LATENT PENETRATION QUERY LFFS LPNQ 1-2 1 0-10 0-10 0 0-10 0-10 1-10 0 0 0 0 0 0 0 0 1 0 0 0 0 Latent Administrative Query Transactions LATENT REPOSITORY STATISTICS QUERY LRSQ 0 0 0 0 0 0 0 0 0 1 1 0 0 AND MODIFICATIONS ATENT SEARCH STATE LSMC ۵ A ۵ θ Biometric Investigation Submissions PHOTO INVESTIGATION SEARCH (Future Capability) IAFIS-DOC-01078-9.23 Draft L-47 Sep. 12July 8May 1327, 2011

Table L-3 Record Set Requirements Summary by Type of Transaction

Table L-3 Record S	et Req	uire	ment	ts Sur	nmar	y by '	Туре	of Tr	ansac	tion		+	Formatted Table
					hing / lment					Enrol	lment		
Transaction	TOT	T1	T2	T4*	T14 *	Τ7	T13	Т9	T10	T14* *	T15* *	T17	
-PALMPRINT INVESTIGATION SEARCH (Future Capability) -SUPPLEMENTAL FINGERPRINT AND PALMPRINT INVESTIGATION SEARCH (Future Capability) IRIS INVESTIGATION SEARCH-(Future Capability)													_
Biographic Investigation Submissions EXTERNAL QUERY HISTORY REQUEST	EQHR	1	1	0	0	0	0	0	0	0	0	0	
Data Management Service Transactions													
Latent Image File Maintenance Submissions UNSOLVED LATENT RECORD DELETE REQUEST -UNSOLVED LATENT ADD CONFIRM REQUEST Disputie Image Schwiszing	ULD ULAC	1 +	1 +	0 0	0 0	0 0	0 0	0 0	0 0	0 0	0 0	0 0	
Biometric Image-Submissions BIOMETRIC IMAGE SUBMISSION Biometric File Maintenance Submissions	FIS	1	1	0-14	0-14	0	0	0	0	0-20	0-8	0	
Biometric Enrollment Request FINGERPRINT ENROLLMENT REQUEST (Future Capability)													
SUPPLEMENTAL FINGERPRINT AND PALMPRINT ENROLLMENT REQUEST (<i>Future Capability)</i> <u>MGI</u> <u>Increment.3</u>) PHOTO ENROLLMENT REQUEST (<i>Future</i>	FIS			<u>0-14</u>						<u>1-40</u>			
Capability) PALMPRINT ENROLLMENT REQUEST (<i>Future</i> Capability/RGI Increment 3) IRIS ENROLLMENT REQUEST (Future Capability)	<u>FIS</u>			<u>0-14</u>							<u>1-8</u>		
Biometric Deletion Requests FINGERPRINT DELETE REQUEST (Future Capability)													
SUPPLEMENTAL FINGERPRINT AND PALMPRINT DELETE REQUEST (<i>Future CapabilityNGI Increment</i> 3)	BDEL												
SUBJECT PHOTO DELETE REQUEST PALMPRINT DELETE REQUEST (Future Capability/IGI Increment 3) IRIS DELETE REQUEST (Future Capability)	CPD BDEL	1	1	0	0	0	0	0	0	0	0	0 *-	Formatted: Centered, Indent: Left: 0", First line: 0", Widow/Orphan control, Tab stops: Not at -0.75" + -0.5" + 1" + 2" + 2.5" + 3" +
CIVIL RECORD DELETE REQUEST (Future Capability) Biometric Decision Requests BIOMETRICLATENT DECISION REQUEST (Future CapabilityNGI Increment 3)	BDEC												$\begin{array}{rrrrrrrrrrrrrrrrrrrrrrrrrrrrrrrrrrrr$
Identity File Maintenance Submissions													
IAFIS-DOC-01078-9.23 Draft		4	L- 1 3<u>27</u>,	-48 2011						<u>Sep. 12</u>	2 July 8 1	May	

Table L-3 Record Set Requirements Summary by Type of Transaction

				Searc Enrol						Enrol	lment	
Transaction	ТОТ	T1	T2	T4*	T14 *	T7	T13	Т9	T10	T14* *	T15* *	T17
INTERNATIONAL TERRORIST FILE MAINTENANCE REQUEST (Future Capability) EXTERNAL FILE MAINTENANCE REQUEST (Future Capability) Disposition File Maintenance Submissions (Future Capability) DISPOSITION FILE MAINTENANCE REQUEST (Future Capability) RAP BACK File Maintenance Submissions (Future Capability) RAP BACK MAINTENANCE REQUEST (Future Capability) RAP BACK MAINTENANCE REQUEST (Future Capability) External Link File Maintenance Submissions EXTERNAL LINK FILE MAINTENANCE REQUEST (Future Capability)	DSPE											

IAFIS-DOC-01078-9.23 Draft

L-49 13<u>27</u>, 2011 Sep. 12July 8May

Formatted Table

.

Table L-4 Record S	et Requi	reme	nts Su	ımmary	у by Тур	pe of R	esponse	9		+	Formatted Table
Transaction	TOT	T1	T2	T4*	T14*	Τ7	T13	Т9	T10	TH 5** -	Formatted Table
Identification Service Responses											=
RAPID FINGERPRINT IDENTIFICATION SEARCH RESPONSE	RPISR	1	1-2	0	0	0	0	0	0-2	0	0
INTERNATIONAL TERRORIST FILE RESPONSE (Future Capability)											
SUBMISSION RESULTS - ELECTRONIC	SRE	1	1	0	0	0	0	0	1	0	0
LATENT SUBMISSION RESULTS	LSR	1	1	0-14	0-14	0	0	0	0	0	0
LATENT TRANSACTION ERROR	ERRL	1	1	0	0	0	0	0	0	0	0
SUBMISSION RESULTS - ELECTRONIC	SRE	1	1	0	0	0	0	0	0	0	0
TENPRINT TRANSACTION ERROR	ERRT	1	1	0	0	0	0	0	0	0	0
DISPOSITION RESPONSE (Future Capability)	DSPR										
Verification Service Responses											
SUBMISSION RESULTS – ELECTRONIC	SRE	1	1	0	0	0	0	0	0	0	0
nformation Service Responses											
IMAGE REQUEST RESPONSE	IRR	1	1	0-14	0-14	0-10	0-10	0-14	0	0	0
IMAGE SUMMARY RESPONSE	ISR	1	1	0	0	0	0	0	0	0	0
PHOTO REQUEST RESPONSE	PRR	1	1	0	0	0	0	0	0-4	0	0
Investigative Services Responses											
SEARCH RESULTS - TENPRINT	SRT	1	1	0-14	0-14	0	0	0	0	0	0
TENPRINT TRANSACTION ERROR	ERRT	1	1	0-14	0-14	0	0	0	0	0	0
TENPRINT RAPSHEET RESPONSE	TPRR	1	1	0	0	0	0	0	0	0	0
- NOTIFICATION OF ACTION RESPONSE	NAR	1	1	0	0 0	0 0	0 0	0 0	0	0 0	0 0
- NOTIFICATION OF ACTION RESPONSE	TYTER	1	1	0-	0-	0	0-20	0-21	0	0	0
SEARCH RESULTS - LATENT	SRL	1	1	NICR2	0- <u>NICR2</u> 0	0	0 <u>-20</u>	0 <u>-21</u>	0	0	0
LATENT PENETRATION RESPONSE	LPNR	1	1	<u>0</u> 0	0	0	0	0	0	0	0
LATENT FENETRATION RESPONSE	ERRL	1	1	0	0	0	0	0	0	0	0
UNSOLICITED UNSOLVED LATENT DELETE	UULD	1	1	0	0	0	0	0	0	0	0
LATENT REPOSITORY STATISTICS QUERY	LRSR	1	1	0	0	0	0	0	0	0	0
- LATENT SEARCH STATUS AND MODIFICATION	LSMR	1	1	0	0 0	0 0	0	0 0	0 0	0 0	0 0
- ADMINISTRATIVE TRANSACTION ERROR	ERRA	т 1	1	0	0	0	0	0	0	0	0
- ELECTRONIC HISTORY REQUEST RESPONSE	EHRR	1	1	0	0	0	0	0	0	0	0
- EXTERNAL QUERY HISTORY - REQUEST RESPONSE - SUMMARY	EQRR	1	1	0	0	0	0	0	0	0	0
	EQER	1	1	0	0	0	0	0	0	0	0
- EXTERNAL QUERY HISTORY ERROR RESPONSE	EQER	1	1	0	0	0	0	0	0	0	0
TRANSACTION ERROR (ELECTRONIC RESPONSE)	EKKK	1	1	0	0	0	0	0	0	0	0
Notification Service Responses UNSOLVED LATENT MATCH RESPONSE	ULM	1	1	1-1 <u>4</u> 0	<u>0</u> 1-	0-10	0-10	0	0	0	0
IAFIS-DOC-01078-9.2 <u>3 Draft</u>	L-5 13<u>27</u>, 2						<u>Se</u>	p. 12 Ju	l <u>y 8</u> May	٣	

Table L-4 Record Se	et Requir	eme	nts Su	mmar	y by Typ	e of R	esponse	•		+·	Formatted Table
Transaction	TOT	T1	T2	T4*	T14*	T7	T13	Т9	T10	₩15**	Formatted Table
UNSOLICITED UNSOLVED LATENT DELETE SPECIAL POPULATION COGNIZANT NOTIFICATION (Future Capability) RAP BACK ACTIVITY NOTIFICATION (Future Capability) RAP BACK RENEWAL NOTIFICATION (Future Capability) UNSOLICITED HIT NOTIFICATION (Future Capability) EXTERNAL LINK RECORD ACTIVITY NOTIFICATION (Future Capability) EXTERNAL LINK FAILURE NOTIFICATION (Future Capability)	UULD UHN	1	1	0	1 <u>40</u> 0	0	0	0	0	0	0
Data Management Service Responses PHOTO DELETE RESPONSE LATENT SEARCH IDENTBIOMETRIC DECISION RESPONSE (Future Canability NGI Increment 3)	PDR BDECR	1	1	0	0	0	0	0	0	0	0
UNSOLVED LATENT RECORD DELETE RESPONSE	ULDR	_1_	_1_	0	0		0	0	0	_ <u>+</u> 0	Formatted: Font: Italic Formatted: Font: Times New Roman, 8 pt, No
-UNSOLVED LATENT ADD CONFIRM RESPONSE	ULAR	1	+	0	0	0	0	0	0	9	underline, Font color: Auto
UNSOLICITED UNSOLVED LATENT DELETE LATENT TRANSACTION ERROR	UULD ERRL	1	1	0	0 0	0 0	0	0	0 0		Formatted: Indent: Left: 0", First line: 0"
IMAGE TRANSACTION ERROR IMAGE TRANSACTION ERROR BIOMETRIC DELETE RESPONSFILE MAINTENANCE SUBMISSIONS (<i>Future Capability</i>)/GI Increment 3)	ERRI <u>BDELR</u>	1	1	0	0	0	0	0	0	0	Formatted: Font: 8 pt, Not Italic
IN THE ADDRESS AND AND A TRANSIENT AND A TRANSPORTED AND A TRANSPO	FISR	1	1	0	0	0	0	0	0	0	0

IAFIS-DOC-01078-9.23 Draft

L-51 13<u>27</u>, 2011

Formatted: Left: 1.42", Right: 1.45", Top: 0.5", Bottom: 0.5"

IAFIS-DOC-01078-9.23 Draft

L-52

-<u>Sep. 12July 8May 1327</u>, 2011

IAFIS-DOC-01078-9.23 Draft

I

L-53 1327, 2011

Table L-5 Transaction/Response/Error TOT Correspondence

TOT Response TOTs Transaction Delayed Response Error TOTs TOTs Identification Service Transactions Tenprint Fingerprint Hantsactons CRIMINAL TENPRINT SUBMISSION - ANSWER REQUIRED CRIMINAL TENPRINT SUBMISSION - NO ANSWER CAR SRE ULM ERRT CNA ULM ERRT None CRIMINAL TENPRINT SUBMISSION - NO ANSWER REQUIRED CRIMINAL FINGERPRINT DIRECT ROUTE CRIMINAL FINGERPRINT PROCESSING NON-URGENT DEPARTMENTAL ORDER CHANNELING ELECTRONIC ELECTRONIC IN/MANUAL OUT USER FEE FEDERAL APPLICANT - NO CHARGE FEDERAL APPLICANT - USER FEE FEDERAL NO-CHARGE DIRECT ROUTE NON-FEDERAL NO-CHARGE DIRECT ROUTE CPDR SRE ULM ULM ERRT CPNU SRE ERRT DOCE SRE SRE ERRT EMOF FANC FAUF FNDR NNDR NFAP NFUE SRE SRE SRE ERRT ERRT FEDERAL NO-CHARGE DIRECT ROUTE NON-FEDERAL NO-CHARGE DIRECT ROUTE NON-FEDERAL OSERA FEE EXPEDITE NON-FEDERAL USER FEE EXPEDITE MISCELLANEOUS APPLICANT – CIVIL KNOWN DECEASED UNKNOWN DECEASED MISSING PERSON AMNESIA VICTIM –RAP BACK INDIRECT ENROLLMENT REQUESTS (Future Canability) SRE SRE SRE ERRT ERRT SRE SRE SRE SRE NFUF ERRT MAP DEK DEU ERRT ULM ERRT ERRT MPR AMN SRE SRE ERRT Capability) -EXTERNAL FINGERPRINT IDENTIFICATION SEARCH (Future Capability) Latent Fingerprint Identification Submissions LATENT FINGERPRINT IMAGE SUBMISSION**** LFS LSR ERRL Rapid Fingerprint Identification Submissions RAPID FINGERPRINT IDENTIFICATION SEARCH*** RPIS RPISR UHN ERRT International Terrorist Fingerprint Identification Submissions _INTERNATIONAL TERRORIST IDENTIFICATION -INTERNATIONAL TERRORIST IN A STATE OF A STA Capability) Disposition Fingerprint Identification Submissions ELECTRONIC FINGERPRINT DISPOSITION SUBMISSION FDSP DSPR ERRT (Future – Capability)

IAFIS-DOC-01078-9.23 Draft

L-54 13<u>27</u>, 2011 Sep. 12July 8May

- - Formatted Table

Table L-5 Transaction/Response/Error TOT Correspondence

Transaction	TOT	Response TOTs	Delayed Response TOTs	Error TOTs		
Verification Service Transactions				•		Formatted: Keep with next
FINGERPRINT VERIFICATION REQUESTPORT	FVR	SRE		ERRT	1	Formatted: Keep with next
Information Service Transactions Biometric Image Retrieval Submissions BIOMETRIC IMAGE/FEATURE RETREIVAL SUBJECT PHOTO REQUEST Biometric Audit Trail Retrieval Submissions (Future	IRQ CPR	IRR PRR	ISR	ERRI PRR		Formatted: Indent: Left: 0", First line: 0", Widow/Orphan control, Keep with next, Tab stops: Not at $-0.75" + -0.5" + 1" + 2" + 2.5" + 3" + 3.5" + 4" + 4.5" + 5" + 5.5" + 6" + 6.5" + 7" + 7.5" + 8" + 8.5"$
CapabilityNGI Increment 3)					<u>````</u>	Formatted: Keep with next
BIOMETRIC AUDIT TRAIL RETRIEVAL (Future Computitive) Content and C	BATO	BATOR				$\label{eq:result} \fboxline the transformatted: Indent: Left: 0", First line: 0", Widow/Orphan control, Keep with next, Tab stops: Not at -0.75" + -0.5" + 1" + 2" + 2.5" + 3" + 3.5" + 4" + 4.5" + 5" + 5.5" + 6" + 6.5" + 7" + 7.5" + 8" + 8.5" \\ \hline$
RAP BACK SUBSCRIPTION LIST (Future Capability) RAP BACK IDENTITY HISTORY SUMMARY REQUEST					111	Formatted: Keep with next, Keep lines together
(Future Capability)					11	Formatted: Font: 10 pt
Investigation Service Transactions Tenprint Fingerprint Investigative Searches TENPRINT FINGERPRINT IMAGE SEARCH TENPRINT FINGERPRINT FEATURES SEARCH TENPRINT RAPSHEET REQUEST	TPIS TPFS TPRS	SRT SRT TPRR		ERRT ERRT ERRT		Formatted: Centered, Indent: Left: 0", First line: 0", Widow/Orphan control, Tab stops: Not at -0.75" + -0.5" + 1" + 2" + 2.5" + 3" + 3.5" + 4" + 4.5" + 5" + 5.5" + 6" + 6.5" + 7" + 7.5" + 8" + 8.5"
Latent Print Investigation Submissions -COMPARISON FINGERPRINT IMAGE SUBMISSION -EVALUATION LATENT FINGERPRINT IMAGE SUBMISSION****	CFS ELR	None NAR		ERRL ERRL		Formatted: Centered, Indent: Left: 0", First line: 0", Widow/Orphan control, Tab stops: Not at -0.75" + -0.5" + 1" + 2" + 2.5" + 3" +
LATENT FRICTION RIDGE IMAGE SEARCH**** LATENT FRICTION RIDGE FEATURES SEARCH LATENT PENETRATION QUERY	LFIS LFFS LPNQ	SRL SRL LPNR	ULM, UULD ULM, UULD	ERRL ERRL ERRL		3.5" + 4" + 4.5" + 5" + 5.5" + 6" + 6.5" + 7" + 7.5" + 8" + 8.5"
Latent Administrative Query Transactions LATENT REPOSITORY STATISTICS QUERY -LATENT SEARCH STATUS AND MODIFICATIONS QUERY Biometric Investigation Submissions	LRSQ LSMQ	LRSR LSMR		ERRA ERRA		
PHOTO INVESTIGATION SEARCH (Future Capability)						
-PALMPRINT INVESTIGATION SEARCH (Future Capability) -SUPPLEMENTAL FINGERPRINT AND PALMPRINT INVESTIGATION SEARCH (Future Capability) IRIS INVESTIGATION SEARCH (Future Capability)						
Biographic Investigation Submissions EXTERNAL QUERY HISTORY REQUEST	EQHR	EQRR. EHRR		EQER, ERRR		
IAFIS-DOC-01078-9. <mark>2<u>3 Draft</u></mark>	L-55 1327 , 201	L	<u>Sep. 1</u>	<u>2July 8May</u>		

Formatted Table

Transaction	TOT	Response TOTs	Delayed Response TOTs	Error TOTs		
Data Management Service Transactions						
Latent Image File Maintenance Submissions UNSOLVED LATENT RECORD DELETE REQUEST -UNSOLVED LATENT ADD CONFIRM REQUEST	ULD ULAC	ULDR ULAR		ERRL ERRL		
Biometric Image–Submissions BIOMETRIC IMAGE SUBMISSION Biometric File Maintenance Submissions	FIS	FISR		ERRI		
Biometric Enrollment Request FINGERPRINT ENROLLMENT REQUEST (Future Capability)						
SUPPLEMENTAL FINGERPRINT AND PALMPRINT ENROLLMENT REQUEST (<i>Future CapabilityNGI</i> Increment 3)	FIS	FISR		ERRA		
PHOTO ENROLLMENT REQUEST (Future Capability) PALMPRINT ENROLLMENT REQUEST (Future Capability/NGI Increment 3)	FIS	FISR		ERRA		
IRIS ENROLLMENT REQUEST (Future Capability) Biometric Deletion Requests FINGERPRINTBIOMETRIC DELETE REQUEST (Future	(a) BDEL	(b) BDELR		ERRA		
CapabilityNGI Increment 3) SUPPLEMENTAL FINGERPRINT AND PALMPRINT	(a) <u>DDEL</u>	(III) <u>DDELK</u>		ERRA		 Formatted: None, Line spacing: single, No bullets or numbering, Widow/Orphan control, Don't keep with next, Tab stops: Not at -0.7
DELETE REQUEST (Future Capability) SUBJECT PHOTO DELETE REQUEST PALMPRINT DELETE REQUEST (Future Capability) IRIS DELETE REQUEST (Future Capability) CIVIL RECORD DELETE REQUEST (Future Capability)	CPD	PDR		PDR		$\begin{array}{rrrrrrrrrrrrrrrrrrrrrrrrrrrrrrrrrrrr$
Biometric Decision Requests LATENT SEARCH IDENT BIOMETRIC DECISION RESPONSE (Future Capability:NGI Increment 3)	BDEC	BDECR		ERRA	1	Formatted: Centered
Identity File Maintenance Submissions INTERNATIONAL TERRORIST FILE MAINTENANCE REQUEST (Future Capability) EXTERNAL FILE MAINTENANCE REQUEST (Future Capability)						line: 0", Widow/Orphan control, Tab stops: I at $-0.75" + -0.5" + 1" + 2" + 2.5" + 3"$ 3.5" + 4" + 4.5" + 5" + 5.5" + 6" + 6.5' + 7" + 7.5" + 8" + 8.5"
Disposition File Maintenance Submissions (Future Capability)						
DISPOSITION FILE MAINTENANCE REQUEST (Future Capability) Rap Back File Maintenance Submissions (Future	DSPE	DSPR		ERRA		
Capability) RAP BACK RECORD ENROLLMENT (Future Capability) RAP BACK MAINTENANCE REQUEST (Future Capability) External Link File Maintenance Submissions						
AFIS-DOC-01078-9. <mark>23 Draft</mark>	L-56 1327 , 2011		<u>Sep. 1</u> 2	2 <mark>July 8</mark> May		

Table L-5 Transaction/	Response/Erre	or TOT Correspo	ndence	•
Transaction	тот	Response TOTs	Delayed Response TOTs	Error TOTs
EXTERNAL LINK FILE MAINTENANCE REQUEST (Future Capability)			1015	1013
IAFIS-DOC-01078-9.2 <u>3 Draft</u>	L-57 13<u>27</u>, 2011		<u>Sep. 12</u>	2 <mark>July 8</mark> May

Code	Error Condition	MDD Error Description	Count	Insert #1	Insert #2	Insert #3
A0001	Unauthorized ULF delete	Requested deletion from ULF not authorized.	0			
A0004	Unauthorized EBTS Transaction	Requestor is not authorized for transaction type %1.	1	TOT of incoming message		
A0008	Unauthorized ULF Add Confirm	Requested ULF Add Confirm request not authorized.	0			
A0009	Latent Search Queue Request Reject	This Latent Search Queue modification request is invalid.	0			
E0001	Required element missing	Mandatory element %1 was not supplied in message.	1	Element Name		
E0002	Element failed validation	Element %1, with value of [%2] contains invalid data.	2	Element Name	Element Value	
E0003	Element failed validation	Element %1, with value of [%2] contains invalid data.—The data may not comply with the acceptable range of values.	2	Element Name	Element Value	
E0004	EBTS record parse error	EBTS logical record type %1 containing IDC of [%2] in message does not comply with message Contents or Length field values or the record is not parseable	2	Logical Record Type	IDC value or the value -1 if the named logical record is missing or is a Type-1 record.	
E0005	EBTS field parse error	EBTS field %1 could not be parsed. Check use of separator characters and presence of all required subfields.	1	Field Tag		
E0006	Field relationship error	The value of element %1 is inconsistent with the value of element %2.	2	Element Name	Element Name	
E0007	NFS File not available	NFS file %1 not available for transfer.	4	FILEHANDLE		
E0008	NFS File Read Error	NFS file %1 produced a read error during file transfer. Check for proper format. %2 %3	+-3	FILEHANDLE	Free Text	Free Text
E0009	NFS File ICN Error	NFS File ICN does not match the ICN provided in the request message.	0			
E0010	Too Few FNUs for FST	Only one FNU, %1, was supplied for Restore FNU File Synchronization with FST %2.	2	FNU	FST	

I

^{1VI-1} 13<u>27</u>, 2011

Formatted Table

Code	Error Condition	MDD Error Description	Count	Insert #1	Insert #2	Insert #3
E0011	Too many FNUs for FST	More than one FNU was supplied for Restore FNU File Synchronization with FST %1.	4	FST		
E0012	Message Length Inconsistent	The length of the CJIS WAN message is inconsistent with the sum of the lengths of the logical records contained within it.	0			
E0013	NFS File Write Error	NFS file %1 produced a write error during file transfer %2 %3.	1-3	FILEHANDLE	Free Text	Free Text
H0001	Required header element missing	Mandatory element %1 was not supplied in message header.	4	Element Name		
H0002	Header element failed validation	Header element %1, with value of [%2] contains invalid data.	2	Element Name	Element Value	
H0003	Header element failed validation	Header element %1, with value of [%2], contains invalid data. The data may not comply with the acceptable range of values.	2	Element Name	Element Value	
L0001	SLC Repositories Full	SLC repository %1 is at max allowed records; to add new subject, delete existing subject.	1	NDR		
L0002	Subject does not exist in Criminal or Civil File	Subject with identifier %1 does not exist in repository.	1	UCN		
L0003	SLC Repository does not exist	Cannot perform requested action, SLC repository %1 does not exist. Inform Segment Administrator of possible SLC File Synchronization error.	1	NDR		
L0004	File image not available	The images for subject identifier %1 are not available from repository %2.	2	UCN	NDR	
L0005	High Penetration Search Rejected	Latent search penetration estimate of %1 percent exceeds the allowable limit of %2 percent.	2	Request Percent	Authorization Cap	
L0006	Invalid image type	The supplied image(s) could not be used for characterization of subject.	0			
L0007	Features not usable	The supplied features could not be used for requested search.	0			
*L0008	Characteristics quality low	The quality of the characteristics is too low to be used.	0			
L0009	Image decompression error	Error occurred during decompression of the fingerprint images.	0			

IAFIS-DOC-01078-9.23 Draft

M-2 13<u>27</u>, 2011

1

1

+ - - - Formatted Table

Code	Error Condition	MDD Error Description	Count	Insert #1	Insert #2	Insert #
L0010	Cannot search an empty SLC repository	A search request was made against SLC repository number %1 which currently contains no subjectsTo differentiate from a search with no results, this error is being returned.	1	NDR		
L0011	Subject already exists, duplicates not allowed in Criminal or Civil Files	A request was made to add subject identifier %1 to Criminal or Civil File in which the subject already exists.	1	UCN		
L0012	ULF Delete Error	An error was encountered in processing the requested deletion from the Unsolved Latent File.	0			
L0013	General Logic Error	A general logic error was detected that is not currently defined. Optional error message:%1 %2 %3.	0-3	Free Text	Free Text	Free Text
L0014	ULF Delete Subject Missing	Cannot perform the ULF delete request for %1 because the subject is not present in the ULF.	1	SCNA		
L0015	Attempt to remove last arrest, court, or custody component	An attempt has been made to remove the last %1 from subject record %2.	2	Field Name	FNU	
L0016	Latent Search Penetration Estimate	NOTICE ONLY, NOT AN ERROR – Latent search penetration estimate is %1. Your limit is currently %2.	2	Request Percentage	Authorization Cap	
L0017	Attempt to modify SCHF with improper TYS	Attempt to change the Criminal History File with an improper TYS of %1.	1	TYS		
L0018	Latent search queue full	The requested search exceeds the allocation for your organization or state.	0			
L0019	Subject already exists, duplicate identifiers not allowed in SLC file	A request was made to add subject identifier %1 to SLC repository %2 in which the subject already exists. Subjects may NOT be duplicated within this repository.	2	UCN	NDR	
L0020	Subject does not exist in SLC file	A request was made to delete or update-subject identifier %1 to SLC repository %2The subject does not exist in this repository.	2	UCN	NDR	
L0021	Restorability Mismatch	FNU %1 with restorability code of FST %2 does not match that provided in message.	2	FNU	RST value of FNU	
1.0022	FNU Not Restorable	FNU %1 has not undergone a restorable action.	4	FNU		
1.0023	SID required	NFF participants must provide a SID on a criminal retain tenprint submission.	θ			

13<u>27</u>, 2011

Formatted Table

Code	Error Condition	MDD Error Description	Count	Insert #1	Insert #2	Insert #3
L002 4	SID already exists for NFF submission	The SID provided in the criminal ten-print submission, %1, is already associated with the subject with FBI number %2 and could not be established for a new NFF subject.	2	SID	FNU	
L0025	SID already exists	The SID provided in the criminal ten- print submission, %1, is already associated with the subject with FBI number %2 and could not be established for a new subject.	2	SID	FNU	
L0026	PUR not allowed for subject	Purpose code not allowed for subject %1.	4	FNU		
L0027	SPCs not allowed	A manual record cannot be established with additional SPC eodes.	0			
L0028	Exceeded ICO maximum length	Cannot add data because the maximum length of ICO field would be exceeded.—There are only %1 characters remaining in the ICO field.	1	Number of unused bytes remaining in ICO field (ASCII representation).		
L0029	Invalid update of subject with AUD C	Cannot update subject record %1 because it contains an AUD=C.	4	FNU		
1.0030	Invalid update of subject with AUD T	Cannot update subject record %1 because it contains an AUD=T	4	FNU		
1.0031	Invalid update of subject record	Cannot update subject record %1 because of its AUD value.	4	FNU		
L0032	Duplicate DOA and DOS	Cannot update subject's record because DOA %1 and corresponding DOS already exist. Refer to FBI Number %2.	2	DOA	FNU	
L0033	Element Entry Limit Exceeded	The requested update of this record would cause the maximum number of entries of the %1 field to be exceeded.	1	Field Name		
L0034	Existing identification comments	Cannot overwrite existing ICO.	0			
L0035	DOD prior to DOA	Date of arrest in submission is later than the date of death in subject's record.	0			
L0036	Conversion anomaly	Cannot add a conversion cycle for an NFF participating state.	0			
L0037	DOA not later than existing DOB	Date of arrest in submission is prior to existing date of birth in the subject's record.	0			

IAFIS-DOC-01078-9.23 Draft

M-4 13<u>27</u>, 2011

+ - - - Formatted Table

Code	Error Condition	MDD Error Description	Count	Insert #1	Insert #2	Insert #3
L0038	SID already exists from NFF state	Cannot establish new SID %1 for this subject because your state has already established SID %2 for this subject.	2	SID from submission	Existing SID	
L0039	Purpose Code Required	Purpose code is required to modify this record.	Ð			
L0040	No Matching DOA/DOS	There is no matching DOA/DOS in the subject's record.	Ð			
L0041	Cannot Update Due to Inactive Data	The subject's cycle cannot be updated due to inactive record status.	Ð			
L0042	No Matching Court Data	Matching court data does not exist.	Ð			
L0043	No Corresponding Court Count	Cannot add supplemental court data - there is no corresponding court eount.	0			
L00 44	No Update Of NFF Record	Cannot update NFF record.	Ð			
1.0045	Data Already On File	Cannot update this cycle - data already exist in record.	Ð			
L0046	TPTP Notify Error	AFIS Search number %1 or candidate number %2 cannot be associated with previous search.	2	SCNA	UCN	
L0047	ULF Add Confirm Error	Cannot perform the ULF add confirm request for %1 because the subject is not present in the ULF.	1	SCNA		
L0049	No Matching Data Found	No data found to match input value %1 with record value %2.	2	Name of field	field value	
L0050	Invalid Request for Segment Type	This maintenance request cannot be applied because of the SGT value contained in the record.	0			
L0051	Cycle is not sealed.	Cannot apply unseal request because cycle has not previously been sealed.	Ð			
L0052	Submitter is not Authorized to Update Record	Requestor is not authorized to perform the requested file maintenance action.	0			
L0057	Improper Finger Specified	Latent searches cannot process %1 possible finger positions for %2 supplied search fingers.	2	FGN_CNT	AFV_CNT	
L0058	UCN and NDR format incompatible	The designated repository (%1) does not correlate to the provided record format number (%2).	2	NDR	UCN	
L0059	Duplicate fingers	Ten finger information supplied for field %1 (%2) is incorrect.	2	Name of field	Field Value	

IAFIS-DOC-01078-9.23 Draft

M-5 13<u>27</u>, 2011

+ - - - Formatted Table

Code	Error Condition	MDD Error Description	Count	Insert #1	Insert #2	Insert #3
10060	Death is already recorded for this subject	An indication that this subject is deceased is currently present in this record.	θ			
L0061	Non-matching DOB	DOB on submission document does not match DOB in record.	0			
L0062	Reference Element Name Mismatch	The element %1 provided for reference in this maintenance request is not present in this record.	4	Name of Field		
1.0063	Existing Data Condition	Data cannot be added to this field, %1, because data is already present.	4	Name of Field		
10064	Duplicate Data Condition	An attempt to add or modify data that duplicates existing data in field %1	+	Name of Field		
1.0065	SID/ORI Mismatch	The SID in the maintenance request is not consistent with the ORI in the arrest.	0			
L0066	SID/Pointer Mismatch	The SID in the maintenance request does not match the state pointer in the MF-IDENTIFICATION-DATA set.	θ			
L0067	Illegal Add to AUD N Record	An attempt has been made to add data to a deceased record.	θ			
L0068	Illegal Add to Non-AUD N Record	An attempt has been made to post microform data to a record containing an AUD other than N.	θ			
L0069	Reserved					
L0070	Illegal Sequence Count	A request has been made for a value in %1 that is not the next available after %2 in the sequence.	2	Filed Name	Current last value	
L0071	Illegal Delete Request for AUD W Record	A request has been made for deletion of data from a field other than ANA from an AUD W record.	θ			
L0072	No Match for Data	Cannot match data in field %1 in this maintenance request with any data in field %2 the record.	2	Field Name	Field Name	
L0073	Cannot Delete SID	Cannot delete SID because record contains a matching state pointer.	θ			
L0074	Illegal Request to Delete Primary Data	Cannot delete primary data while secondary data are still present.	θ			
L0075	Illegal Request to Remove Custody Data	Attempt has been made to remove a custody segment while corresponding arrest data remain.	θ			

IAFIS-DOC-01078-9.23 Draft

M-6 13<u>27</u>, 2011

		Table M-1 Transaction E	rror Messag	es		+
Code	Error Condition	MDD Error Description	Count	Insert #1	Insert #2	Insert #3
.0076	Illegal SCH Modification Request	An SCH Modification Request has attempted to perform a maintenance action against a record awaiting expungement.	θ			
0077	Invalid Modify Request Because of Code Value Set	Cannot modify field %1 because of the value of %2 code contained in record.	2	Field Name	Either AUD or SGT	
078	Field Value Mismatch	Cannot find match in the database for %1 containing value %2.	2	Field Name	Field Value	
079	Invalid SID	The SID %1 failed III edit check.	1	SID value		
0080	Pointer/Data Mismatch	Cannot update data associated with active state pointer because of mismatch with %1 field.	4	Field Name		
<u>-0081</u>	Attempt to Modify Empty Field	A maintenance request has been made against empty field %1.	4	Field Name		
0089	Year of Birth out of range	The year of birth in the maintenance request is not within 10 years of the DOB(s) contained in the subject.	θ			
L0090	No Name Match	The name in the maintenance request does not match any name contained in the indicated subject.	θ			
.0091	NIC Number Match	The maintenance request contains a NIC number already contained in the SCH.	θ			
)092	DOW Matches DOB	The DOW contained in the maintenance request matches a DOB in the subject record.	θ			
.0099	CBL/DCA Error	An attempt has been made to add a CBL without a related DCA in either the request message or the SCH record.	θ			
.0100	Court Segment Data Error	This maintenance request must include CCT, CON, COL, and CPL.	0			
0101	Pointer/Date Mismatch	A request has been made to modify either %1 or %2 that would result in a DPE greater than the DDE.	2	DDE	DPE	
.0103	Photo SPF 'E' Error	A request has been made to either set or remove SPF of 'E' that would be inconsistent with the state of CRIMINAL SUBJECT-PHOTO- DATA.	θ			
L0107	Incomplete SCT	A request has been made that is missing a required element from set SCT.	θ			

IAFIS-DOC-01078-9.23 Draft

M-7 13<u>27</u>, 2011 Sep. 12July 8May

Formatted Table

Code	Error Condition	MDD Error Description	Count	Insert #1	Insert #2	Insert #3
L0109	Poor Image Quality	The quality of the fingerprint images is too poor to permit processing.	0			
L0110	MRD Merge Failure	Tenprint submission failed to merge with MRD data.	0			
L0111	Image Sequence Error	Submitted tenprint finger images are out of sequence.	0			
L0112	No statutory authority	The agency indicated by the ORI or CRI in this submission is not authorized to request this service.	θ			
L0113	Non-serious charge	This submission references an arrest charge representing a non-criterion offense.	0			
L0114	TOT/Submission Data Error	The Type of Transaction is inconsistent with the Reason Fingerprinted.	0			
L0115	Other QC Error	A QC error has occurred.	0			
*L0116	Fingerprint Pattern Quality Error	Fingerprint pattern(s) not discernible	0			
*L0117	Fingerprint Pattern Area Error	Insufficient pattern area(s) recorded for identification purposes	0			
*L0118	ITN Image Quality/Sequence Error	Erroneous or incomplete fingerprint(s) on images:- fingers or hands out of sequence, printed twice, missing, and no reason given.	0			
L0119	Charge listed needs literal translation	The charge listed in the submission requires that a literal translation be provided.	0			
L0120	Invalid update of subject with AUD N	Cannot update subject record %1 because AUD = N.	4	FNU		
L0121	Invalid update of subject with AUD M	Cannot update record %1 because this record is currently contained in the manual file. Record must be converted.	4	FNU		
L0122	No SLC Add	Unable to complete SLC Add for identifier %1 in repository %2 and user %3.	3	UCN	NDR	EID
L0123	No SLC Delete	Unable to complete SLC Delete for identifier %1 in repository %2 and user %3.	3	UCN	NDR	EID
L0124	Unacceptable Criteria	The submission does not meet latent acceptance criteria.				

IAFIS-DOC-01078-9.23 Draft

M-8 13<u>27</u>, 2011

+ - - - Formatted Table

Code	Francisco d'Altra	MDD E	Growt	T	Insert #2	Insert #3
Code	Error Condition	MDD Error Description	Count	Insert #1	Insert #2	Insert #3
L0125	Invalid ORI	This ORI, %1, is not present in the CCA file.	1	ORI value from Maintenance Request		
L0126	Invalid CRI	This CRI, %1, is not present in the CCA file.	1	CRI value from Maintenance Request		
L0127	Invalid SCT	This file maintenance request contained an SCT with an invalid ORI of %1.	4	ORI value from Maintenance Request		
L0128	Missing SRE	This file maintenance request must contain a value for SRE.	0			
L0129	Missing PUR code	Subject record contains sealed data this request for an IDRR requires a PUR code.	0			
L0130	File Maintenance element error	This file maintenance request contains invalid data, %1, in the field %2.	2	Field value from Maintenance Request	Field	
L0131	Required element missing	Mandatory element %1 was omitted from message.	1	Element Name		
L0132	STOT/NDR Discrepancy	The STOT, %1, for this request is not consistent with placing the images in the %2 file.	2	STOT value	Name of the target file (NDR)	
L0133	Fingerprint Image Submission Non- ident	The subject of this Fingerprint Image Submission contains FNU %1, which is not contained in the FBI Subject Criminal History files.	1	FNU		
L0134	Ad Hoe Subject Search String Syntax Error	The submitted search string text contains a syntax error. The attachment includes the portion of the string up to the error, shown here: %1	+	The expanded query string up to point of error		
L0141	STOT/RET Discrepancy	Retention code must equal Y for an STOT of CNA.	0			
L0142	SLC Copy Failed	SLC Copy failed:%1 %2 %3.	0-3	Free Text	Free Text	Free Text
L0143	AFIS Storage Full for SLC Repository	SLC repository %1 is at max allotted storage capacity within AFIS; to add new subject, delete existing subject or contact the ITN Segment Administrator to allot more storage capacity.	1	NDR		
L0144	Field Relationship Error	The value of element %1 is inconsistent with the value of element %2.	2	Element Name	Element Name	

IAFIS-DOC-01078-9.23 Draft

M-9 13<u>27</u>, 2011

Formatted Table

Code	Error Condition	MDD Error Description	Count	Insert #1	Insert #2	Insert #3
L0145	Invalid Ad Hoc Search Criterion	The Service Provider is not authorized to perform the type of Ad Hore Subject Search requested, or the query contains a restricted term. Contact the TTN Segment Administrator to determine corrective action.	0			
L0146	SLC File Not Offline	COPY ALL SLC failed. To copy an entire SLC file, the source and destination SLC files must be effline. Contact the AFIS Segment Administrator to take the file(s) offline.	θ			
L0147	Contributor has remote capability	The contributing state has remote capability.	0			
L0148	Poor Latent Image Quality	The image quality is not adequate for conducting an AFIS search.	0			
L0149	Bad Search Criteria	The descriptive search criteria is not adequate or is incomplete.	0			
L0150	Unassigned FBI Number	Subject %1 may be in the FBI manual files, but does not exist in the Subject Criminal History File.	1	FNU		
L0151	Photo Not Available	Photo Not Available	0			
L0152	Photo Action on Improper AUD Code	CJIS cannot retrieve or delete the cited photo because the associated record is purged, expunged, not automated, deceased, or deleted.	0			
L0153	Photo Action on AUD C Record	CJIS cannot retrieve or delete the cited photo with FBI %1 because it has been consolidated with FBI %2.	2	FNU	FNU	
R0001	Queue Full	A message queue is temporarily full.	θ			
R0002	Undefined Segment Error	Internal segment error; retry message.	0			
R0003	Service Unavailable	The requested Tuxedo service %1 is not currently available.	4	SERV value		
\$0001	Cannot match the response with a request	A response message type %1 indicating CJIS transaction %2, with SCN2 = %3, could not be associated with its request.	3	MTY	ICN	SCN2
\$0002	General segment error	A general segment error was detected that is not currently defined. Optional error message: %1 %2%3.	0-3	Free Text	Free Text	Free Text

IAFIS-DOC-01078-9.23 Draft

M-10 13<u>27</u>, 2011

+ - - - Formatted Table

Code	Error Condition	MDD Error Description	Count	Insert #1	Insert #2	Insert #3
\$0003	Invalid Environment	The message environment does not match the current environment.	0			
\$0004	Transaction in Progress	A repeated message was received for which the transaction has already been started	0			
\$0005	Tenprint Search Notification Error	An error occurred during the routing and reporting of AFIS tenprint search notification.	θ			
\$0006	Reserved					
\$0007	Repository Statistics Error	The repository statistics file is corrupted or unavailable.	θ			
\$0008	AFV Checksum Error	The Checksum provided with the AFV is wrong. Check for encoding or transmission error.	θ			
W0001	Reserved for AFIS					
W0002	Manual Arrest Records	The Criminal History of subject %1 is contained in the FBI manual files.	4	FNU		
W0003	Unassigned FBI Number	Subject %1 may be in the FBI manual files, but does not exist in the Criminal History Files.	4	FNU		
W0004	Existing Post Consolidation Information in Record	The consolidated record with kept FBL number %1 that was restored to unconsolidated records had information entered since the eonsolidation.	4	FBK		
W0005	Route to Wants	Route the document to Wants.	θ			
W0006	AUD T Subject	Requested service involves an AUD T subject. Route transaction to Special Stops for review prior to further action.	θ			
W0007	Ident Status Warning	Response for this submission may be non-Ident because this SCH record contains non-disseminable data.	0			
W0008	Sealed Record Ident Status Warning	Response for this submission included an NFF subject and may be a non-Ident because the record is sealed.	θ			
W0009	Reserved					
W0010	Reserved					

IAFIS-DOC-01078-9.23 Draft

M-11 13<u>27</u>, 2011

IAFIS-DOC-01078-9.23 Draft

M-12 13<u>27</u>, 2011 <u>Sep. 12July 8May</u>

APPENDIX N - DESCRIPTORS AND FIELD EDIT SPECIFICATIONS FOR TYPE-14 LOGICAL RECORDS

This section presents the descriptors and field specifications for Type-14 logical records, defined by ANSI-NIST-ITL 1-2007-as a Variable Resolution Fingerprint Image Record.- In the past, only 4-4-2 slap impressionsspecific images were allowed in the Type-14.- NGI has expanded the use of the Type-14 to include available images as described in the ANSI/NIST-ITL.- These new images by consist of fingerprints (rolled and plain), palmprints, and supplemental palmprints and fingerprint images .- Therefore it wais necessary to add a new user-defined field to indicate which the image set to which the image being transmitted belongs (e.g., are the rolled fingerprint impressions from a- tenprint card or a palmprint card).- See Appendix P for a complete definition of each of the image sets .- When sending flat fingerprint impressions only, they are to be contained in one to three Type 14 image records. Two of the image records contain the left and right simultaneous four finger impressions, and the third contains the two thumbs. If none of the fingers contained in a particular image are present, i.e. due to amputation or bandaging of an entire hand or both thumbs, this image record will be omitted from the transmission. Currently, IAFIS accepts only 13, 14, & 15, but in the future those codes will be expanded to use Table N-1.Offsets to the locations of image segments containing the individual fingers are included with the image records. The following definitions are taken from the ANSI standard, Data Format for the Interchange of Fingerprint, Facial, & Other Biometric Information (ANSI/NIST-ITL 2007). These fields define the NIST Fingerprint Image Quality (NFIQ) metric, alternate image quality metries, and metries for predicting the correctness of the segmentation. Table N-12 summarizes all the available fields the content of each field in the Type-14 record as described in the ANSI/NIST-ITL along with CJIS defined fields. Table N-2 summaries the content and order for each element of the XML schema for the Type-14 record. The following fields are those being accepted by CJIS. -However, the byte counts do not account for any separator characters.

<u>AMP</u> **14.018** - Amputated or Bandaged.– This optional ASCII field shall specify if one or more fingers are amputated or bandaged.– This field shall consist of one subfield for each amputated or missing finger.– Each subfield shall contain two information items separated by the ^U_S separator.– <u>ThThis field consists of the following subfields:</u>

- <u>e first item is the finger number between one and ten, 16 or 17</u> as chosen from Table <u>P-2</u>
 <u>12 in the ANSI-NIST ITL 1-2007 Standard.</u> <u>The second item is</u>
- the amputated or bandaged code (AMPCD).- The following is a list of allowable indicators for the AMPCD:

Descriptor	AMPCD
Amputation	XX
Unable to print (e.g., bandaged or unavailable)	UP

Multiple finger positions shall be separated by the ^R_S separator.–_This field is to be used anytime there are fewer than expected printable fingers in a submission (e.g., less than four in a left or right slap or less than two in the two-thumb slap).–_A partially scarred finger should be printed. XX shall be used only when a partial print exists due to amputation; therefore it contains some friction ridge detail. UP shall be used with the complete block where an imaged was to be

Formatted: List Paragraph, Bulleted + Level: 1 + Aligned at: 0.25" + Indent at: 0.5"

Formatted: Don't adjust space between Latin and Asian text, Don't adjust space between Asian text and numbers, Tab stops: Not at 0.5"

Formatted: Font: (Default) Times New Roman, No underline, Font color: Auto

IAFIS-DOC-01078-9.23 Draft

transmitted, but there is no image due to amputation or total lack of friction ridge detail (such as with a bandage). An image with a scar should not be marked XX or UP.

BPX 14.012 – Bits Per Pixel.– This mandatory ASCII field shall contain the number of bits used to represent a pixel.– This field shall contain an entry of <u>"8"</u> for normal grayscale values of <u>"0"</u> to <u>"255"</u>. Any entry in this field greater than <u>"8" shall represent a grayscale pixel with</u> increased proportion.

ASEG 14.025 – Alternate Finger Segment Position(s). This optional field is an alternate approach to describing the locations for each of the image segments of up to four individual fingers within a flat image containing the capture of four simultaneous fingers or two simultaneous thumbs. This field uses an n-vertex polygon to encompass each finger image segment, where "n" is between 3 and 99. A minimum of three points is required to describe a finger location. The order of the vertices shall be in their consecutive order around the perimeter of the polygon, either clockwise or counterclockwise. No two vertices may occupy the same location. The polygon side defined by the last vertex and the first vertex shall complete the polygon.

The polygon shall be a simple, plane figure with no sides crossing and no interior holes. This field shall consist of up to four subfields: the segmentation for each finger is represented in a different subfield. The first information item (friction ridge generalized position / FGP) is the finger number from Table P-2. The number of information items within each subfield depends on the number of vertices.

<u>CGA</u> 14.011 – Compression Algorithm.– This mandatory ASCII field shall specify the algorithm used to compress grayscale images.– An entry of "NONE" in this field indicates that the data contained in this record are uncompressed.– For those images that are to be compressed, this field shall contain "WSQ20" the preferred method for the compression of tenprint-fingerprint images of 500ppi. For those images at 1000ppi, JPEG2000 Lossless is the preferred method of compression.

<u>COM</u> 14.020 – Comment.– This optional field may be used to insert comments or other ASCII text information with the <u>temprint_attached_image</u> data.

DAT 14.999 – Image Data.– This field shall contain all of the data from a captured tenprint image.– It shall always be assigned field number 999 and must be the last physical field in the record.– For example, 14.999: is followed by image data in a binary representation.– Each pixel of uncompressed grayscale data shall be quantized to eight bits (256 gray-levels) contained in a single byte.– If compression is used, the pixel data shall be compressed in accordance with the compression technique specified in the CGA field.

DMM 14.030 – Device Monitoring Mode.– This optional field provides information describing the level of human monitoring for the image capture device.– This field will contain an entry from <u>the Device Monitoring Modes</u> Table (copied here from the27 of ANSI/NIST-ITL-1-2007) to indicate the monitoring mode of the biometric sample capture device.

IAFIS-DOC-01078-9.23 Draft

Table 27 Device Monitoring Modes

Condition	Description
CONTROLLED	Operator physically controls the subject to
	acquire the biometric sample
ASSISTED	Person available to provide assistance to
	subject submitting the biometric
OBSERVED	Person present to observe operation of the
	device but provides no assistance
UNATTENDED	No one present to observe or provide
	assistance
UNKNOWN	No information is known

FAP 14.031 – Finger Acquisition Profile. This optional field lists the FAP levels associated with fingerprint acquisition devices. Refer to the ANSI/NIST-ITL for acceptable values.

FGP 14.013 – Friction Ridge Generalizedinger Position.– This mandatory tagged field shall contain finger the position code that matches the tenprint image position.– The decimal code number corresponding to the known or most probable finger position shall be taken from Table P-2N-1 and entered as a one- or two-character ASCII subfield. Valid values include 1 – 15, 19, 33, 36, and 40 – 50. (see ANS/NIST-ITL 1-2007 Tables 12, 12 and 35 for possible finger/palm position indicator codes). Table N-1 also lists the maximum image area that can be transmitted for each of the 14 possible finger positions. Currently, IAFIS accepts only 13, 14, & 15, but in the future those codes will be expanded to use this table.

Table N-1 Finger Position Code & Maximum Size

Finger Position	Finger Code	Width (mm)	(in)	Length (mm)	(in)
Unknown	θ	40.6	1.6	38.1	1.5
Right thumb	4	40.6	1.6	38.1	1.5
Right index finger	2	40.6	1.6	38.1	1.5
Right middle finger	3	40.6	1.6	38.1	1.5
Right ring finger	4	40.6	1.6	38.1	1.5
Right little finger	5	40.6	1.6	38.1	1.5
Left thumb	6	4 0.6	1.6	<u>38.1</u>	1.5
Left index finger	7	4 0.6	1.6	38.1	1.5
Left middle finger	8	40.6	1.6	38.1	1.5

Formatted: Left, Line spacing: single, Tab stops: Not at 0.5" + 1" + 1.5" + 2" + 2.5" + 3" + 3.5" + 4" + 4.5" + 5" + 5.5" + 6" +6.5" + 7" + 7.5" + 8" + 8.5" + 9" + 9.5" + 10" + 10.5" + 11" + 11.5" Formatted: Left, Indent: Left: 0", First line: 0", Widow/Orphan control, Tab stops: Not at -0.75" + -0.5" + 1" + 2" + 2.5" + 3" + 3.5" + 4" + 4.5" + 5" + 5.5" + 6" + 6.5" + 7" + 7.5" + 8" + 8.5" Formatted: Left. Indent: Left: 0", First line: 0", Widow/Orphan control, Tab stops: Not at -0.75" + -0.5" + 1" + 2" + 2.5" + 3" + 3.5" + 4" + 4.5" + 5" + 5.5" + 6" + 6.5" + 7" + 7.5" + 8" + 8.5"Formatted: Left Indent: Left: 0" First line: 0", Widow/Orphan control, Tab stops: Not at Formatted: Left. Indent: Left: 0". First line: 0", Widow/Orphan control, Tab stops: Not at -0.75" + -0.5" + 1" + 2" + 2.5" + 3" + 3.5" + 4" + 4.5" + 5" + 5.5" + 6" + 6.5" + 7" + 7.5" + 8" + 8.5"Formatted: Left, Indent: Left: 0", First line: 0", Widow/Orphan control, Tab stops: Not at -0.75" + -0.5" + 1" + 2" + 2.5" + 3" + 3.5" + 4" + 4.5" + 5" + 5.5" + 6" + 6.5" + 7" + 7.5" + 8" + 8.5"Formatted: Left, Indent: Left: 0", First line: 0", Widow/Orphan control, Tab stops: Not at -0.75" + -0.5" + 1" + 2" + 2.5" + 3" + 3.5" + 4" + 4.5" + 5" + 5.5" + 6" + 6.5" + 7" + 7.5" + 8" + 8.5"Formatted: Left, Indent: Left: 0", First line: 0", Widow/Orphan control, Tab stops: Not at -0.75" + -0.5" + 1" + 2" + 2.5" + 3" + 3.5" + 4" + 4.5" + 5" + 5.5" + 6" + 6.5" + 7" + 7.5" + 8" + 8.5"Formatted: Left, Indent: Left: 0", First line: 0", Widow/Orphan control, Tab stops: Not at -0.75" + -0.5" + 1" + 2" + 2.5" + 3" + 3.5" + 4" + 4.5" + 5" + 5.5" + 6" + 6.5" + 7" + 7.5" + 8" + 8.5"Formatted: Left Indent: Left: 0" First line: 0", Widow/Orphan control, Tab stops: Not at -0.75" + -0.5" + 1" + 2" + 2.5" + 3" + 3.5" + 4" + 4.5" + 5" + 5.5" + 6" + 6.5" + 7" + 7.5" + 8" + 8.5" Formatted: Left, Indent: Left: 0", First line: 0", Widow/Orphan control, Tab stops: Not at -0.75" + -0.5" + 1" + 2" + 2.5" + 3" + 3.5" + 4" + 4.5" + 5" + 5.5" + 6" + 6.5" + 7" + 7.5" + 8" + 8.5"

Formatted: Normal + Before: 5 pt,After: 5 pt

Sep. 12July 8May 1327, 2011

IAFIS-DOC-01078-9.23 Draft

Finger Position	Finger Code	Width (mm)	(in)	Length (mm)	(in)
Left ring finger	9	40.6	1.6	38.1	1.5
Left little finger	10	40.6	1.6	38.1	1.5
Plain right thumb	11	25.4	1.0	50.8	2.0
Plain left thumb	12	25.4	1.0	50.8	2.0
Plain right four fingers	13	81.3	3.2	76.2	3.0
Plain left four fingers	14	81.3	3.2	76.2	3.0
Left and Right thumbs	15	81.3	3.2	76.2	3.0
EJI or Tip	19	114	4.5	127	5.0

Note: Finger codes 15 and 19 apply to tagged-field fingerprint image records.

FQM 14.024 -Fingerprint Quality Metric. This ASCII field is used to specify one or more different metrics of fingerprint image quality score data for the image stored in this record.- The meaning attributed to this metric must be defined and interpreted by the producer of the scoring algorithm or by the person or system used to assign the metric to the fingerprint image.- The metric may be a predictor of AFIS matcher accuracy performance or a different metric to indicate a value associated with the quality of the fingerprint image for a particular function.

This field may contain one or more subfields, each consisting of four information items separated by the $\frac{U}{S}$ separator character.

- 1. The first information item (FGP) is the finger number between one and ten or 16 or 17 as chosen from Table P-12-in the ANSI-NIST ITL 2007 Standard. – The other three items identify a quality score and the algorithm used to create the quality score.- This information is useful to enable the recipient of the quality score to differentiate between quality scores generated by different algorithms and adjust for any differences in processing or analysis as necessary.
- 2. The second information item (QVU) shall be a quantitative expression of the predicted matching performance of the biometric sample.- This item contains the ASCII representation of the integer image quality score between 0 and 100 assigned to the image data by a quality algorithm.- Higher values indicate better quality.- An entry of "255" shall indicate a failed attempt to calculate a quality score.- An entry of "254" shall indicate that no attempt to calculate a quality score was made.__The use of additional values to convey other information should be harmonized with ISO/IEC 19794 standards.
- 3. The third information item (QAV) shall specify the integer value that is the ID of the vendor of the quality algorithm used to calculate the quality score.- The IBIA shall maintain the Vendor Registry, which will map the value in this field to a registered organization.
- 4. The fourth information item (QAP) shall specify a numeric product code assigned by the vendor of the quality algorithm, which may be registered with the IBIA, but registration is not required.-It indicates which of the vendor's algorithms was used in the calculation of the quality score.- This field contains the ASCII representation of the integer product code and should be within the range 1 to 65,535.

Substitute 1. Let 1 = 320 and 3 = 320 a Formatted: Left, Indent: Left: 0", First line: 0", Widow/Orphan control, Tab stops: Not at Formatted: Left. Indent: Left: 0". First line: 0", Widow/Orphan control, Tab stops: Not at -0.75" + -0.5" + 1" + 2" + 2.5" + 3" + 3.5" + 4" + 4.5" + 5" + 5.5" + 6" + 6.5" + 7" + 7.5" + 8" + 8.5" Formatted: Left, Indent: Left: 0", First line: 0", Widow/Orphan control, Tab stops: Not at Formatted: Left, Indent: Left: 0", First line: 0", Widow/Orphan control, Tab stops: Not at -0.75" + -0.5" + 1" + 2" + 2.5" + 3" + 3.5" + 4" + 4.5" + 5" + 5.5" + 6" + 6.5" + 7" + 7.5" + 8" + 8.5"Formatted: Left. Indent: Left: 0", First line: 0", Widow/Orphan control, Tab stops: Not at -0.75" + -0.5" + 1" + 2" + 2.5" + 3" + 3.5" + 4" + 4.5" + 5" + 5.5" + 6" + 6.5" + 7" + 7.5" + 8" + 8.5"Formatted: Left, Indent: Left: 0", First line: 0", Widow/Orphan control, Tab stops: Not at -0.75" + -0.5" + 1" + 2" + 2.5" + 3" + 3.5" + 4" + 4.5" + 5" + 5.5" + 6" + 6.5" + 7" + 7.5" + 8" + 8.5"Formatted: Left, Indent: Left: 0", First line: 0", Widow/Orphan control, Tab stops: Not at + 7.5" + 8" + 8.5" Formatted: Left, Indent: Left: 0", First line: 0", Widow/Orphan control, Tab stops: Not at -0.75" + -0.5" + 1" + 2" + 2.5" + 3" + 3.5" + 4" + 4.5" + 5" + 5.5" + 6" + 6.5" + 7" + 7.5" + 8" + 8.5" Formatted (... [1428] Formatted: Normal + Before: 5 pt.After: 5 pt, Adjust space between Latin and Asian text. Adjust space between Asian text and numbers Formatted: Normal + Before: 5 pt,After: 5 pt, Left, Adjust space between Latin and Asian text, Adjust space between Asian text and numbers

Formatted: Left, Line spacing: single, Tab

•

围

西山

14

ili ili

Formatted: Normal + Before: 5 pt.After: 5 pt, Adjust space between Latin and Asian text, Adjust space between Asian text and numbers

IAFIS-DOC-01078-9.23 Draft

This subfield is repeated for each finger image and quality algorithm used, separated by the s^{R} character separator.

NOTE: If the FQM field is used to express a NIST Fingerprint Image Quality (NFIQ) score, the following formula should be used to calculate the proper FQM value:

FQM = (5-NFIQ) * 25

This results in an NFIQ value of 1 being mapped to 100, and an NFIQ value of 5 being mapped to 0. For the product ID code, use '377D'.

<u>HLL</u> **14.006 – Horizontal Line Length.–** This **mandatory** ASCII field shall contain the number of pixels contained on a single horizontal line of the transmitted image.

<u>THPS</u> 14.009 – <u>**Transmitted Horizontal Pixel Scale.** – This **mandatory** ASCII field shall specify the integer pixel density used in the horizontal direction <u>of the image ifproviding</u> the SLC contains a "1" or a "2."–Otherwise, <u>if the SLC contains a "0"</u>, it indicates the horizontal component of the pixel aspect ratio.</u>

IDC 14.002 – Image Designation Character.– This mandatory ASCII field shall be used to identify the tenprint-fingerprint image contained in the record.– This IDC shall match the IDC found in the file content (CNT) field of the Type-1 record.

<u>**IMP</u> 14.003 – Impression Type.– This mandatory** one- or two-byte ASCII field shall indicate the manner by which the tenprint image information was obtained.– The appropriate code (0-3. 8, 20-29) selected from <u>t</u>-able <u>below (copied from the ANSI/NIST-ITL)-1-2007 standard</u> shall be entered in this field.</u>

			Code							
Description		Fing	<u>erprint</u>	Dolm	Diantan	Unknown Friction				
		<u>Plain</u>	Rolled	Palm	<u>Plantar</u>	<u>Friction-</u> <u>ridge</u>				
	Livescan (type unknown or unspecified)	<u>0</u>	<u>1</u>	<u>10</u>	<u>30</u>					
	Vertical Swipe	<u>8</u>								
Livescan	Optical contact	20	21	N/A						
	Non-optical contact	22	23							
	Optical contactless	24	25							
	Non-optical contactless	26	27							
Non-livescan (e.g. inked)		2	3	11	31					
	Impression		4	12	32	36				
Latant	Tracing		5	13	33	37				
Latent	Photo		6	14	<u>34</u>	38				
	Lift		7	15	35	39				
Other	Other		28							
Unknown		29								

ISC 14.200 – Image Source Code.– This optional numeric field indicates to which source the included image belongs.– This field allows images from multiple biometric sets that use the same record type to be distinguishable.

<u>ISC Code Valu</u>	<u>1es</u>
Image Source	Value
Tenprint Fingerprint Set	1
Palmprint Set - Front of Card (including fingers on front)	2
Palmprint Set – Fingers on Back of Card	<u>3</u>
Supplemental Print Set	4

<u>Two different values are used for the Palmprint card to distinguish between the index finger</u> image on the front of the card and the index finger that is part of the set of five finger images on the back of the card.-Livescan palm capture should use value 2 and is not expected to contain any finger images.

LEN 14.001 – Logical Record Length.– This mandatory ASCII field shall contain the total count of the number of bytes in the Type-14 logical record.– Field 14.001 shall specify the length of the record, including every character of every field contained in the record, and the information separators.

<u>NQM</u> 14.022 – NIST Quality Metric.– This mandatory ASCII field shall contain the <u>NIST</u> <u>Fingerprint I</u>image Qquality (NFIQ) scores for the individual fingers.– Each finger score is <u>derived from slap impressions or individual rolled fingerprints</u>.<u>defined by the FINGER</u> <u>NUMBER and the QUALITY SCORE separated by the separator</u>. <u>Individual finger quality</u> <u>definitions are separated by the separator</u>. This field will be accepted for legacy users only. All new CJIS users will be required to populate the Fingerprint Quality Metric field (14.024 FQM). This field consists of two information items:

- The first item is the Friction Ridge Generalized Position between 1 to 10, 16 or 17.
- The second item is the NIST Image Quality Score which is a quantitative expression of the predicted AFIS matcher accuracy performance of the fingerprint image. The scores range from "1" for the best quality image, to "5" for the worst quality image. A "254" indicates that no score was ever computed while an entry of "255" shall indicate a failed attempt to calculate the image quality metric.

PPC 14.015 – Print Position Coordinates. If finger position code "19" appears in field 14.013, this field contains offsets to the locations for the bounding box of the EJI, each of the full finger views, or segments within the EJI. When used, this field shall consist of six (6) mandatory information items to describe the type or portion of the image and its location within an entire joint image.

- The first information item is the number of the full finger view with values of "FV1" through "FV4". Values of "FV1" to "FV4" specify the bounding coordinates for each full finger view.
- The second information item is used to identify the location of a segment within a full finger view. It will contain the not applicable code "NA" if the image portion refers to a

Formatted: Font: Bold, Font color: Auto

Formatted: Font: Times New Roman, 12 pt, No underline, Font color: Auto

Formatted: Font: Times New Roman, 12 pt Formatted: None

Formatted: Font: Times New Roman, 12 pt, Not Bold, No underline, Font color: Auto

Formatted: Font: Times New Roman, 12 pt, Not Bold, No underline, Font color: Auto

Formatted: Font: Times New Roman, 12 pt, Not Bold, No underline, Font color: Auto

Formatted: Font: Not Bold

Formatted: Bulleted + Level: 1 + Aligned at: 0.25" + Indent at: 0.5"

Formatted: List Paragraph, Bulleted + Level: 1 + Aligned at: 0.25" + Indent at: 0.5"

IAFIS-DOC-01078-9.23 Draft

full finger view or to the entire joint image locations. It shall contain "PRX", "DST", "MED" for a proximal, distal, or medial segment.

- The <u>thirdnext four</u> information item <u>contains</u> are the <u>left</u> horizontal and <u>vertical</u> offsets in <u>pixels</u> relative to the <u>origin positioned in the upper</u> left <u>edgecorner</u> of the <u>bounding box</u> relative to the origin position in the upper left corner of the image. The horizontal offsets (X) are the pixel counts to the right
- The fourth information item contains the right horizontal offset in pixels to the right edge of the bounding box relative to the origin position in the upper left corner of the image.
- The fifth information item contains the top vertical offset in pixels to the top of the bounding box.
- The sixth information item contains the bottom vertical offset in pixels from the upper left corner of the image down to the bottom of the bounding box., and the vertical offsets (Y) are the pixel counts down. The location of the image portion is defined by the sequence of X coordinates (LEFT, RIGHT) and the Y coordinates (TOP, BOTTOM), of its bounding box.

For the case of a fingertip, the first information item shall be "TIP", and the second information item shall be "NA". The next four information items are the horizontal and vertical offsets as defined above.

The six information items within the field are separated by five "US" separators. This information will describe either the location of the entire joint image, one full finger view, or segment. Individual full finger or segment definitions may be repeated as subfields separated by the "RS" separator.

<u>PPD</u> 14.014 – Print Position Descriptors.– This ASCII field shall be present if and only if the finger position code "19" appears in Field 14.013. This field shall consist of two mandatory information items.

- The first is the probable decimal finger position code (0-10) taken from Table <u>PN-24</u> (reproduced from <u>ANSI/NIST_ITL_1-2007 Table 12</u>).
- The second information item is the code taken from Table P-1 (reproduced from ANSI/NIST_ITL_Table 32) to indicate the portion of the EJI or tip image that is stored as a single image in the database.

There may be up to 17 such images for a single finger. Images of full-length fingers use codes FV1 through FV4 as defined in Table P-1. Figure P-7 is an illustration of the Entire Joint Image for a middle finger with each of the full finger views and constituent parts identified.

<u>SEG</u> 14.021 – Finger Segment Position(s).– This optional ASCII field (mandatory when images contain simultaneous flat impressions) shall contain offsets to the locations of image segments containing the individual fingers within the <u>flat</u> images of simultaneous fingers from each hand or the two simultaneous thumbs (FGP = 13, 14, 15 or 40 – 50).– The offsets are relative to the origin (0,0), which is in the upper left corner of the image.– The horizontal offsets (X) are the pixel counts to the right, and the vertical offsets (Y) are the pixel counts down.– A finger segment is defined by the FINGER NUMBER, the X coordinates (LEFT, RIGHT), and the Y coordinates (TOP, BOTTOM) of its bounding box.– The five information items within a finger segment definition are separated by the $\frac{U}{S}$ separator.– Individual finger segment definitions are separated by the $\frac{R}{S}$ separator. Formatted: List Paragraph, Bulleted + Level: 1 + Aligned at: 0.25" + Indent at: 0.5"

IAFIS-DOC-01078-9.23 Draft

- The first information item is the Friction Ridge Generalized Position with the values of 1 + to 10, 16, 17.
- The second information item is the Left Horizontal Coordinate Value, the horizontal offset in pixels to the left relative to the origin positioned in the upper left corner of the image.
- The third information item is the Right Horizontal Coordinate Value, the horizontal offset in pixels to the right relative to the origin positioned in the upper right corner of the image.
- The fourth information item is the Top Vertical Coordinate Value, the vertical offset to the top of the bounding box.
- The fifth information item is the Bottom Vertical Coordinate Value, the vertical offset in pixels from the upper left corner of the image down to the bottom of the bounding box.

<u>SHPS</u> 14.016 – Scanned Horizontal Pixel Scale.– This optional ASCII field shall specify the horizontal pixel density used for the scanning of the original impression providing the SLC field contains a"1" or "2."–Otherwise, it indicates the horizontal component of the pixel aspect ratio. This field is used if the transmission pixel scale differs from the original image scale, as listed in Transmitted Horizontal Pixel Scale (HPS).</u>

SVPS 14.017 – Scanned Vertical Pixel Scale.– This optional ASCII field shall specify the vertical pixel density used for the scanning of the original impression providing the SLC field contains a "1" or a "2."–Otherwise, it indicates the vertical component of the pixel aspect ratio. This field is used if the transmission pixel scale differs from the original image scale, as listed in Transmitted Vertical Pixel Scale (VPS).

<u>SLC</u> 14.008 – Scale Units.-_This mandatory ASCII field shall specify the units used to describe the image sampling frequency (pixel density).-_A"1" in this field indicates pixels per inch; a "2" indicates pixels per centimeter.-_A "0" in this field indicates no scale is given.-_For this case, the quotient of HPS/VPS gives the pixel aspect ratio.

<u>SOM</u> 14.023 – Segmentation Quality Metric. This optional ASCII field provides a measure of estimated correctness regarding the accuracy of the location of the segmented finger within the right or left four fingers or two thumbs slap image. For each segmented finger, this field shall contain four information items separated by the $_{\rm S}^{\rm U}$ separator character.

- 1. The first information item (FGP) is the finger number between one and ten as chosen from Table <u>P-12 in the ANSI/NIST ITL 1 2007 Standard</u>.—The other three items identify a quality score and the algorithm used to create the quality score.—This information is useful to enable the recipient of the quality score to differentiate between quality scores generated by different algorithms and adjust for any differences in processing or analysis as necessary.
- 2. The second information item (QVU) shall be a measure of estimated correctness regarding the accuracy of the location of the segmented finger.—This item contains the ASCII representation of the integer image quality score between 0 and 100 assigned to the image data by a quality algorithm.—Higher values indicate better quality.—An entry of "255" shall indicate a failed attempt to calculate a quality score.—An entry of "254" shall indicate that no attempt to calculate a quality score was made.—The use of

IAFIS-DOC-01078-9.23 Draft

<u>Sep. 12July 8May 1327</u>, 2011

at: 0.5

Formatted: Font: Not Bold, Font color: Auto Formatted: Bulleted + Level: 1 + Aligned at: 0.25" + Indent at: 0.5"

Formatted: Bulleted + Level: 1 + Aligned at: 0.25" + Indent at: 0.5"

Formatted: List Paragraph, Numbered + Level: 1 + Numbering Style: 1, 2, 3, ... + Start at: 1 +

Alignment: Left + Aligned at: 0.25" + Indent

additional values to convey other information should be harmonized with ISO/IEC 19794 standards.

- <u>3.</u> The third information item <u>(QAV)</u> shall specify the integer value that is the ID of the vendor of the quality algorithm used to calculate the quality score.—The IBIA shall maintain the Vendor Registry of CBEFF Biometric Organizations that will map the value in this field to a registered organization.
- 4. The fourth information item (QAP) shall specify a numeric product code assigned by the vendor of the quality algorithm, which may be registered with the IBIA, but registration is not required.—It indicates which of the vendor's algorithms was used in the calculation of the quality score.—This field contains the ASCII representation of the integer product code and should be within the range 1 to 65,535.—This subfield is repeated for each segmented finger whose coordinates appear in field 14.021.

The ${}_{S}^{R}$ character separates each set of four information items.—For the case where more than one segmentation algorithm is applied to a multi-finger plain image, the set of segmentation information items for each finger shall be ordered corresponding to the entries in field 14.021.

<u>SRC</u> 14.004 – Source Agency.– This mandatory ASCII field shall contain the identification of the administration or organization that originally captured the tenprint image contained in the record.– Normally, the ORI of the agency that captured the image will be contained in this field. The SRC may contain up to 43 identifying characters.– The data content of this field shall be defined by the user and be in accordance with the receiving agency.

<u>VLL</u> 14.007 – Vertical Line Length.– This mandatory ASCII field shall contain the number of horizontal lines contained in the transmitted image.

TVPS 14.010 – **Transmitted Vertical Pixel Scale.** This **mandatory** ASCII field shall specify the integer pixel density used in the vertical direction <u>of the image ifproviding</u> the SLC contains a "1" or a "2."–Otherwise, <u>if SLC contains a "0"</u>, it indicates the vertical component of the pixel aspect ratio.

IAFIS-DOC-01078-9.23 Draft

										11		Formatted Table	
										1	آ} آ	Formatted	.
			Table N- <u>1</u> 2 Field List for	r Flats C i	ivil C	heck '	Туре-1	l4 Re	cord	× 1	(I	Formatted	
										1	/6	Formatted	.
Identifier	Condition	Field	Field Name	Character		d Size			Example Data	· · · /	7	Formatted	(
		Number		Туре		Per rrence -	Occurr	ancas		11	17		_
										31	بر	Formatted	
					Min	– Max	Min-	Max		11	1	Formatted	.
LEN	М	14.001	LOGICAL REC LENGTH	N	4	8	1	1	14.001:40164 <gs></gs>	- + j/	_	Formatted	
IDC	М	14.002	IMAGE DESIGNATION CHAR	N	<u>21</u>	<u>52</u>	1	1	14.002:01 <gs></gs>	1			
IMP	М	14 <u>.</u> 003	IMPRESSION TYPE	<u>N</u> A	<u>21</u>	<u>32</u>	1	1	14.003:0 <gs></gs>	· ·	-	Formatted	
ORG SRC	М	14.004	SOURCE AGENCY/ORI	ANSET	10	21				+	-	Formatted	C
<u>ORG</u> SRC	MO	14.004	Originating Agency Identifier	AN	<u>9</u>	<u>9</u> 125	1	1	14.004:CA0000001	KNIA PD			<u> </u>
FCD	M	14.005	Originating Agency Name FINGERPRINT CAPTURE DATE	AN N	<u>1</u> 8 9	<u>125</u> 89	1	1	14:005:20040227 <gs></gs>	* .	1	Formatted	
HLL	M	14.005	HORIZONTAL LINE LENGTH	N	24	5	1	1	14:005:20040227 <gs></gs>	<u> </u>	-6	Formatted	C
VLL	M	14.000	VERTICAL LINE LENGTH	N	24	5	1	1	14:007:1450 <gs></gs>	* \ \	\leftarrow		
SLC	M	14.007	SCALE UNITS	N	21	21	1	1	14.007.1450 <gs></gs>		1	Formatted	
			TRANSMITTED HORIZONTAL PIXEL		_		1	1		-16.1	ÌΓ	Formatted	[
THPS	М	14.009	SCALE	Ν	<u>1</u> 2	5	1	1	14:009:500 <gs></gs>	161	$\sim \geq$		
TUDO		14.010	TRANSMITTED VERTICAL PIXEL	N	10		1		14 010 500 -005	141	τU	Formatted	
TVPS	М	14.010	SCALE	Ν	<u>1</u> 2	5	1	1	14:010:500 <gs></gs>		1	Formatted	(
CGA	М	14.011	COMPRESSION ALGORITHM	AN	<u>3</u> 4	<u>5</u> 6	1	1	14:011:1 <gs></gs>	4 11	<u>`</u> >>		_
BPX	М	14.012	BITS PER PIXEL	N	12	<u>2</u> 3	1	1	14:012:8 <gs></gs>	41111	1	Formatted	
FGP	М	14.013	FINGER POSITION CODE	N	<u>1</u> 2	2	1	<u>1</u> 6	14.013:1 <u>9</u> 3 <gs></gs>	 1 1	26	Formatted	.
	0		PRINT POSITION DECSRIPTORS	ANSET	4	5				< 1 1 1 1 I	12		
PPD	M	14.014	Probable Decimal Finger Position Code	<u>N</u> AN	1	$\frac{2}{2}$	0	1	14.014: <u>1>US>FV3</u> <gs></gs>	 If the second sec	чU	Formatted	(
	<u>M</u> 0		Finger Image Code PRINT POSITION COORDINATES	AN ANSET	<u>3</u> 15	<u>3</u> 28				11011	÷Г	Formatted	<u>.</u>
	M		Full Finger View	AN						1000	in'r		
	M		Location of Segment		<u>2</u> <u>32</u>	$\frac{3}{3}$				16.67	<u>''</u>	Formatted	
PPC	M	14.015	Left Horizontal Coordinate		1	5	0	12	14.015: <gs></gs>	< 19 m	11	Formatted	
	M		Right Horizontal Coordinate	N	1	<u>5</u> 5				11.91	11C		_
	<u>M</u>		Top Vertical Coordinate	<u>N</u>	1	<u>5</u>				11.91	111	Formatted	
	M		Bottom Vertical Coordinate		1	5				11,4	ų, ι	Formatted	.
SHPS	0	14.016	SCANNED HOR PIXEL SCALE	N	<u>1</u> 2	<u>4</u> 5	0	1	14.016: <gs></gs>	-	ЪĊ	Formatted	
SVPS	0	14.017	SCANNED VER PIXEL SCALE	N	12	<u>4</u> 5	0	1	14.017: <gs></gs>	1.1	ill <u>-</u>		
AMP	O M	14.018	AMPUTATED OR BANDAGED Friction Ridge Generalized Position	AN <u>SET</u> N	5	6 2	0	4	14.018:04 <us>UP<gs></gs></us>		41	Formatted	(
AMP	M	14.018	Amputated or Bandaged Code	A	2	2	+	+	14.018:04 <us>UP<gs></gs></us>	11 16	11	Formatted	_
			RESERVED FOR FUTURE DEFINITION	A		2	Ŧ			18 11	1777		
RSV	0	14.019	by ANSI/NIST only							1.30	hil	Formatted	
COM	0	14.020	COMMENT	AN	21	128	0	1	14.020: <gs></gs>	400	11	Formatted	
						<u>126</u>	-			1.85	H)	Formatted	(
										11.11	. 11		

IAFIS-DOC-01078-9.23 Draft

N-10 13<u>27</u>, 2011

Sep. 12July 8May

Formatted	[1429]
Formatted	[[1430]
Formatted Table	([1430]
Formatted	
Formatted	[[1432]
Formatted	[1433]
// Formatted	[[1434]
Formatted	([1435]
/ >	[[1436]
Formatted	[[1437]
Formatted	[[1438]
Formatted	[[1439]
G Formatted	[[1441]
Formatted	([1440]
Formatted	[[1442]
Formatted	[1443]
Formatted	[1444]
Formatted	[1445]
Formatted	[1446]
Formatted	[[1447]
Formatted	[1448]
Formatted	[1449]
Formatted	[[1450]
Formatted	[[1451]
Formatted	[1452]
Formatted	[[1453]
Formatted	[[1454]
Formatted	[[1455]
Formatted	[1456]
Formatted	[1457]
Formatted	[1458]
Formatted	[1459]
Formatted	[1461]
Formatted	[1460]
Formatted	[1463]
Formatted	[1462]
Formatted	[1464]
Formatted	[[1465]
Formatted	[1466]
Formatted	[[1467]
Formatted	[1468]
Formatted	[1469]
Formatted	[[1471]
Formatted	[[1470]
Formatted	[[1472]
Formatted	([1473]
Formatted	([1476]
Formatted	([1474]
Formatted	([1475]
Formatted	([1475]
·	([۱4//]

SEG C NQM M	Condition M M M M M O' M0 M0 M0 M0	Field Number 14.021 14.022	Field Name Field Name Field Name Fiction Ridge Generalized PositionNGER NUMBER Left Horizontal Coordinate ValueGHT Top Vertical Coordinate ValueGHT Bottom Vertical Coordinate ValueGHT NIST QUALITY METRIC Friction Ridge Generalized PositionHGER NUMBER NIST OUALITY METRIC Friction Ridge Generalized PositionHGER NUMBER NIST TOURALITY METRIC NIST TOURALITY METRIC	Character Type SET N N N N N SET N	Fiel Fiel Occur	beck ' d Size 'er 'er 'max Max 23 2 24 54 54 54 54	Occurred Min 0 + + + + + +	ences	Example Data	ormatted Table ormatted	([14 ([14
SEG C NQM N C	О М М М М М М М 	Number 14.021	FINGERPRINT SEGMENT POSITION Fiction Ridge Generalized PositionPNGER NUMBER Left Horizontal Coordinate ValueGHT Top Vertical Coordinate ValueGHT Top Vertical Coordinate ValueGHT JulueGHTCHM NIST QUALITY METRIC _Fiction Ridge Generalized PositionPNGER NUMBER	Type SET N N N N N SET N SET N	H Occur Min-	Per rrence - <u></u> Max 23 2	 Min 0 + + + +	<u>Max</u> <u>4</u> * + + + + +	Example Data	ormatted ormatted ormatted ormatted ormatted ormatted	([14 ([14 ([14 ([14 ([14 ([14
SEG C	О М М М М М М М 	Number 14.021	FINGERPRINT SEGMENT POSITION Fiction Ridge Generalized PositionPNGER NUMBER Left Horizontal Coordinate ValueGHT Top Vertical Coordinate ValueGHT Top Vertical Coordinate ValueGHT JulueGHTCHM NIST QUALITY METRIC _Fiction Ridge Generalized PositionPNGER NUMBER	Type SET N N N N N SET N SET N	H Occur Min-	Per rrence - <u></u> Max 23 2	 Min 0 + + + +	<u>Max</u> <u>4</u> * + + + + +	FG FG FG FG FG FG FG FG FG FG FG FG FG F	ormatted ormatted ormatted ormatted ormatted	([14 ([14 ([14 ([14 ([14
EG	M M M M M 0* <u>M</u> 0 0 M	14.021	Fiction Ridge Generalized PositionPNGER NUMBER Left Horizontal Coordinate ValueGHT Top Vertical Coordinate ValueGHT Top Vertical Coordinate ValueGHT JulueGTTCM NIST QUALITY METRIC _Fiction Ridge Generalized PositionPNGER NUMBER	SET N N N N N SET N	Occur Min-	Max	 Min 0 + + + +	<u>Max</u> <u>4</u> * + + + + +	Fo 14.021:10 <us>3<us>352<us>755<fo S-9<us>375<us>756<fs 8<us>800<us>1156US>5515<us>756<fs Fo 1555555555555555555555555555555555555</fs </us></us></us></fs </us></us></fo </us></us></us>	ormatted ormatted ormatted ormatted	([14 ([14 ([14 ([14
EG	M M M M M 0* <u>M</u> 0 0 M		Fiction Ridge Generalized PositionPNGER NUMBER Left Horizontal Coordinate ValueGHT Top Vertical Coordinate ValueGHT Top Vertical Coordinate ValueGHT JulueGTTCM NIST QUALITY METRIC _Fiction Ridge Generalized PositionPNGER NUMBER	N N N N N SET N	Min- 10 1	- Max	Min 0 + + +	Max <u>4*</u> + + + + + +	Fo 14.021:10 <us>3<us>352<us>755<fo S-9<us>375<us>756<fs 8<us>800<us>1156US>5515<us>756<fs Fo 1555555555555555555555555555555555555</fs </us></us></us></fs </us></us></fo </us></us></us>	ormatted ormatted ormatted ormatted	([1 ([1 ([1
SEG NQM NQM	M M M M M 0* <u>M</u> 0 0 M		Fiction Ridge Generalized PositionPNGER NUMBER Left Horizontal Coordinate ValueGHT Top Vertical Coordinate ValueGHT Top Vertical Coordinate ValueGHT JulueGTTCM NIST QUALITY METRIC _Fiction Ridge Generalized PositionPNGER NUMBER	N N N N N SET N	10 1	23 2	0 + + +	<u>4</u> * + + + +	44.021:10 <us>3<us>352<us>755<us>755<fg S>-9<us>375<us>750<us>755<us>755<fg 35-9<us>375<us>750<us>175<us>756<fs 74US>800<us>1150<us>555<fs 74US>500<us>1150<us>555 74US>500<us>1150<us>555 74US>500<us>1150<us>555 74US>500 74US>100 74US>100 74US>100 74US>100 74US>100 74US>100 74US>100 74US>100 74US>100 74US>100 74US>100 74US>100 74US>100 74US>100 74US>100 74US>100 74US>100 74US>100 74US>100 74US>100 74US>100 74US>100 74US>100 74US>100 74US>100 74US>100 74US>100 74US>100 74US>100 74US>100 74US>100 74US>100 74US>100 74US>100 74US>100 74US>100 74US>100 74US>100 74US>100 74US>100 74US>100 74US>100 74US>100 74US>100 74US>100 74US>100 74US>100 74US>100 74US>100 74US>100 74US>100 74US>100 74US>100 74US>100 74US>100 74US>100 74US>100 74US>100 74US>100 74US>100 74US>100 74US>100 74US>100 74US>100 74US>100 74US>100 74US>100 74US>100 74US>100 74US>100 74US>100 74US>100 74US>100 74US>100 74US>100 74US>100 74US>100 74US>100 74US>100 74US>100 74US>100 74US>100 74US>100 74US>100 74US>100 74US>100 74US>100 74US>100 74US>100 74US>100 74US>100 74US>100 74US>100 74US>100 74US>100 74US>100 74US>100 74US>100 74US>100 74US>100 74US>100 74US>100 74US>100 74US>100 74US>100 74US>100 74US>100 74US>100 74US>100 74US>100 74US>100 74US>100 74US>100 74US>100 74US>100 74US>100 74US>100 74US>100 74US>100 74US>100 74US>100 74US>100 74US>100 74US>100 74US>100 74US>100 74US>100 74US>100 74US>100 74US>100 74US>100 74US>100 74US>100 74US>100 74US>100 74US>100 74US>100 74US>100 74US>100 74US>100 74US>100 74US>100 74US>100 74US>100 74US>100 74US>100 74US>100 74US>100 74US>100 74US>100 74US>100 74US>100 74US>100 74US>100 74US>100 74US>100 74US>100 74US>100 74US>100 74US>100 74US>100 74US>100 74US>100 74US>100 74US>100 74US>100 74US>100 74US>100 74US>100 74US>100 74US>100 74US>100 74US>100 74US>100 74US>100 74US>100 74US>100 74US>100 74US>100 74US>100 74US>100 74US>100 74US>100 74US>100 74US>100 74US>100 74US>100 74US>100 74US>100 74US>100 74US>100 74US>100 74US>100 74US>100 74US>100 74US>100 74US>100 74US>100 74US>100 74US>100 74US>100 74US>100 74US>100</us></us></us></us></us></us></fs </us></us></fs </us></us></us></us></fg </us></us></us></us></fg </us></us></us></us>	ormatted ormatted ormatted	([1 ([1 ([1
SEG NQM NQM	M M M M M 0* <u>M</u> 0 0 M		Fiction Ridge Generalized PositionPNGER NUMBER Left Horizontal Coordinate ValueGHT Top Vertical Coordinate ValueGHT Top Vertical Coordinate ValueGHT JulueGTTCM NIST QUALITY METRIC _Fiction Ridge Generalized PositionPNGER NUMBER	N N N N N SET N	1	2	4 4 4	+ + + +	14.021:10 <us>3<us>352<us>725<us>725< S-9<us>375<us>750<us>175<us>765<rs 8<us>800<us>1150<us>175<us>765<rs 74155<100<us>1150<us>51158 74155<100<us>1150<us>51158 74155<100<us>1150<us>51158 74155<100<us>1150<us>750<us>100<us>100 74155<100<us>100<us>100 74155<100<us>100<us>100 74155<100<us>100<us>100 74155<100<us>100<us>100 74155<100<us>100 74155<100<us>100 74155<100<us>100 74155<100<us>100 74155<100<us>100 74155<100<us>100 74155<100<us>100 74155<100 7415 7415 7415 7415 7415 7415 7415 7415</us></us></us></us></us></us></us></us></us></us></us></us></us></us></us></us></us></us></us></us></us></us></us></us></us></rs </us></us></us></us></rs </us></us></us></us></us></us></us></us>	ormatted ormatted	[] [[1
SEG NQM NQM	M M M M M 0* <u>M</u> 0 0 M		PositionINGER NUMBER Left Horizontal Coordinate ValueEFT Right Horizontal Coordinate ValueGHT Top Vertical Coordinate ValueOP Bottom Vertical Coordinate ValueOTTOM NIST QUALITY METRIC Friction Ridge Generalized PositionINGER NUMBER	N N N N <u>SET</u> N	1	2	+ + + + +	+ + +	S>-9 <us>375<us>750<us>175<us>765<rs 8<us>800<us>1150<us>5<us>581<rs 7<us>1200<us>1608<us>274US 1200<us>500<us>500</us></us></us></us></us></rs </us></us></us></us></rs </us></us></us></us>	ormatted	[[1
NQM NQM	M M M O* <u>M</u> 0 O M M		Right Horizontal Coordinate Value/GHT Top Vertical Coordinate Value/OF Bottom Vertical Coordinate Value/OFTOM NIST QUALITY METRIC Friction Ridge Generalized Position/RGER NUMBER	N N N <u>SET</u> N	1 1 1 1 1	<u>5</u> 4 <u>5</u> 4 <u>5</u> 4 <u>5</u> 4	+ + + +	+ + +	8 <us>800<us>1150<us>5<us>581<rs> Fo</rs></us></us></us></us>		[[1
	– M – M O* <u>M</u> 0 <u>M</u> 0 O M		Top Vertical Coordinate ValueOP Bottom Vertical Coordinate ValueOFTOM NIST QUALITY METRIC _Friction Ridge Generalized Position#KGER NUMBER	N N <u>SET</u> N	1 1 1 1	<u>54</u> <u>5</u> 4 <u>5</u> 4	+ + +	4 4	7-US-1000-US-1100-US-5-US-501-R5-		
	<u>-</u> М О* <u>М</u> Ө О М	14.022	Bottom Vertical Coordinate ValueOTTOM NIST QUALITY METRIC Friction Ridge Generalized PositionINGER NUMBER	N <u>SET</u> N	1	<u>5</u> 4	4 4		7<03=1200<03=1398<03=274<03=801<037 Fo	ormatted	[1
	0* <u>M</u> 0 <u>M</u> 0 0 M	14.022	ValueOTTOM NIST QUALITY METRIC Friction Ridge Generalized PositionINGER NUMBER	SET N	1	-	+				U
NQM M	<u>М</u> Ө <u>М</u> Ө О М	14.022	Friction Ridge Generalized PositionINGER NUMBER	N	1			1	Fo	ormatted	[1
NQM C	M0 O M	14.022	PositionINGER NUMBER			2	<u>1</u> 2	4	14.022:10 <us>6<rs>9<us>4<rs>8<us>3<r< td=""><td>ormatted</td><td>[1</td></r<></us></rs></us></rs></us>	ormatted	[1
C	O M				1	2	4	4		ormatted	
	М			N	1	<u>32</u>	4	4		*	[1
N N			SEGMENTATION QUALITY METRIC	<u>SET</u> N	16	76	0	<u>9</u> *		ormatted	[1
SOM N	M	14.023	Friction Ridge Generalized Position Quality ValueACCURACY	N N	1	23	2 1	4	14.023:10 <us>75<us>IBIA VENDOR</us></us>	ormatted	[1
	M	14.025	Algorithm Vendor Identification	AN	4	4	4	4		ormatted	[1
	М		Algorithm Product Identification	N	1	5	4	4		· · · · · · · · · · · · · · · · · · ·	
	M ¹		FINGERPRINT QUALITY METRIC	<u>SET</u> N N	16	76 2	0	<u>9</u> * 4	4, \ F0	ormatted	([1
	M M	14.024	Friction Ridge Generalized Position Quality ValueACCURACY	N N	1	3	2	4		ormatted	[1
	M	11.021	Algorithm Vendor Identification	AN	4	4	4	4	ID <us>VENDOR ALGORITHM ID #<gs></gs></us>	ormatted	[[1
	М		Algorithm Product Identification	Ν	1	5	4	4		ormatted	
<u>c</u>	<u>0</u>		ALTERNATE FINGER SEGMENT POSITION(S)	<u>SET</u>							([1
Marca N	М	14.025	Friction Ridge Generalized Position	Ν	1	2			Fo	ormatted	([1
	M M	14.025	Number of Points	N	$\frac{1}{1}$	2 2 5	<u>0</u>	4	Fo	ormatted	[1
<u>N</u>	M M		Horizontal Pixel Offset Vertical Pixel Offset	N N N	1	5			Fo	ormatted	[1
	<u>M</u> 0	14.026	SIMULTANEOUS CAPTURE	N	1	3	0	1	· · · · · · · · · · · · · · · · · · ·		
	0	14.027	STITCHED IMAGE FLAG	A	1	1	0	1		ormatted	([1
RSV		14.02 <u>8</u> 5-	RESERVED FOR FUTURE DEFINITION						Fo	ormatted	[1
	0	14.029 14.030	by ANSI/NIST-ITL only DEVICE MONITORING MODE	А	8 7	101	0	1	14.030:ASSISTED <gs></gs>	ormatted	[1
			SUBJECT ACOUISITION PROFILE –			-		1		ormatted	[1
<u>FAP</u> <u>C</u>	<u>0</u>	<u>14.031</u>	FINGERPRINT	<u>N</u>	2	2	<u>0</u>	1			
RSV		14.03 <mark>2</mark> 1-	RESERVED FOR FUTURE DEFINITION						↓	ormatted	([1
	0	14.199	by ANSI/NIST-ITL only IMAGE SOURCE CODE	N	0	2	0	1	14.200:3 <gs></gs>	ormatted	[1
	<u>v</u>	14.200-	IMAGE SOURCE CODE	19	<u>v</u>	4	<u>v</u>	1		ormatted	[[1
UDF C	0	14.9 <u>00</u> 9	USER-DEFINED FIELDS						◆ \ F	ormatted	
		8									([1
RSV		<u>14.901</u>	RESERVED FOR FUTURE DEFINITION by ANSI/NIST-ITL only						Fo	ormatted	[1
			by ANSTINIST-ITE Only	1	1	1	1	1		ormatted	[1

IAFIS-DOC-01078-9.23 Draft

N-11 13<u>27</u>, 2011

			Table N- <u>1</u> 2 Field List for	r Flats C i	ivil C	heek-	[ype-]	4 Re	cord	Formatted: Line spacing: single
	I		1	I	1		1			Formatted Table
entifier	Condition	Field Number	Field Name	Character Type	F	d Size Per rrence -	0		Example Data	Formatted: Centered
							Occurre 			
	<u>0</u>		ANNOTATED INFORMATION	SET	Willi	WidA	With	IVIAN		
<u>NN</u>	M M M	<u>14.902</u>	Greenwich Mean Time Processing Algorithm Name/Version Algorithm Owner	ANS ANS ANS	$\frac{1}{1}$	<u>64</u> <u>64</u>	<u>0</u>	<u>*</u>		
	<u>M</u>		Process Description	ANS	1	255				
UI	0	<u>14.903</u>	DEVICE UNIQUE IDENTIFIER MAKE/MODEL/SERIAL NUMBER	ANS	<u>13</u>	<u>16</u>	<u>0</u>	<u>1</u>		
IMS	0 <u>M</u> <u>M</u> <u>M</u>	<u>14.904</u>	<u>Make</u> <u>Make</u> <u>Model</u> Scrial Number	SET ANS ANS ANS	$\frac{1}{\frac{1}{1}}$	$\frac{50}{50}$	<u>0</u>	<u>1</u>		
<u>sv</u>		<u>14.905 –</u> <u>14.994</u>	RESERVED FOR FUTURE DEFINITION by ANSI/NIST-ITL only							
<u>8C</u>	$\frac{\Omega}{M}$	<u>14.995</u>	ASSOCIATED CONTEXT Associated Context Number Associated Segment Position	<u>SET</u> <u>N</u> N	$\frac{1}{1}$	$\frac{3}{2}$	<u>0</u>	<u>255</u>		
<u>4S</u>	Ō	14.996	HASH	ANH	64	64	0	1		
<u>DR</u>	$\frac{O}{M}$	<u>14.997</u>	SOURCE REPRESENTATION Source Representation Number Reference Segment Position	<u>SET</u> <u>N</u> N	1	$\frac{3}{2}$	<u>0</u>	<u>255</u>		
EO		14.998	GEOGRAPHIC SAMPLE ACQUISITION LOCATION Universal Time Entry Latitude Degree Value Latitude Second Value Longitude Degree Value Longitude Minute Value Longitude Minute Value Longitude Second Value Elevation Geodetic Datum Code Geographic Coordinate Universal Transverse Mercator Zone Geographic Coordinate Universal Transverse Mercator Easting Geographic Coordinate Universal Transverse Mercator Northing Geographic Coordinate Universal State Universal Transverse Mercator Northing Geographic Coordinate Universal System Identifier Geographic Coordinate Other System Value	SET NS NS NS NS NS AN AN AN ANS ANS	$ \frac{1}{1} \frac{1}{1} \frac{1}{1} \frac{1}{232} \frac{232}{52} \frac{21}{1} \frac{1}{1} \frac{1}{$	109 58 28 140 58 6 53 58 58 150 10 126	<u>0</u>	1		Formatted: Space Before: 0 pt, After: 0 Formatted: Indent: Left: 0°, First line: 0 Space Before: 0 pt, After: 0 pt,
АT	М	14.999	IMAGE DATA	В	2		1	1	14.999: <image 1<br="" compressed@="" data=""/> <fs></fs>	5:1 Space Berore: 0 pt, After: 0 pt, Widow/Orphan control, Tab stops: Not at -0.75" + -0.5" + 1" + 2" + 2.5" + 3" -

N-12 13<u>27</u>, 2011

Sep. 12July 8May

APPENDIX N NOTES

1.–_NQM (14.022) is accepted for legacy users only.–_New CJIS users are required to populate the Fingerprint Quality Metric field (14.024 FQM).–_Eventually, all users will be required to use 14.024 instead of 14.022.

2. SEG (14.021) is conditional depending on the value of FGP (14.013).

IAFIS-DOC-01078-9.2<u>3 Draft</u>

Sep. 12July 8May 1327, 2011

APPENDIX O - NCIC-POB Code Table

Appendix O contains the NCIC-codes for Place of Birth (POB 2.020) and Citizenship (CTZ 2.021) fields.—The 'CTZ' contains an asterisk,'*', for those codes that are valid for usage in the CTZ 2.021 field.—All codes are valid for usage in the POB 2.020 field.—The "DATE AHEAD FLAG" indicates those codes where the Date of Birth (DOB 2.022) may be a day ahead of North America time zone.

CODE	CTZ	DESCRIPTION	DATE AHEAD 🔸	Formatted Table
			FLAG	
AA	*	Albania		
AB		Alberta (Canadian Province)		
AD	*	Andorra		
AE		Anguilla		
AF	*	Afghanistan	*	
AG		Aguascalientes (Mexican State)		
AH		Ashmore/Cartier Islands		
AI	*	Antigua and Barbuda (formerly Antigua)		
AJ	*	Aruba		
AK		Alaska		
AL		Alabama		
AM		American Samoa (Islands)		
AN	*	Algeria		
AO	*	Angola		
AP	*	Armenia		
AQ	*	Azores Islands		
AR		Arkansas		
AS	*	Australia	*	
AT	*	Argentina	*	
AU	*	Austria	*	
AV	*	Azerbaijan		
AX		Apache Tribe		
AZ		Arizona		
BA		Baja California (Northern Section) (Mexican State)		
BB	*	Barbados	*	
BC		British Columbia (Canadian Province)		
BD	*	Bahamas, The	*	
BE	*	Bahrain (Bahrein)		
BF		Bassas Da India		
BG	*	Belgium	*	
BH	*	Belize (British Honduras)		
BI	*	Burundi		

IAFIS-DOC-01078-9.23 Draft

CODE	CTZ	DESCRIPTION	DATE AHEAD	Formatted Table
			FLAG	
BJ		Baja California (Southern Section) (Mexican State)		
BK		Baker Island		
BL	*	Bangladesh		
BM		Bermuda		
BN	*	Bhutan		
BO		British Indian Ocean Territory		
BP	*	Bosnia (Hercegovenia, for Reference only)		
BQ		Bouvet Island		
BR	*	Burma	*	
BS	*	British Solomon Islands(Solomon Islands)		
BT	*	Botswana		
BU	*	Bulgaria		
BV	*	Bolivia	*	
BW	*	Balearic Islands		
BX	*	Brunei		
BY	*	Belarus		
BZ	*	Brazil	*	
CA		California		
СВ	*	Colombia		
CC	*	Cuba		
CD	*	Canada		
CE		Campeche (Mexican State)		
CF	*	Chad		
CG		Caroline Islands		
СН		Chihuahua (Mexican Border State)		
CI		Chiapas (Mexican State)		
CJ	*	Cambodia (Kampuchea)		
CL		Colima (Mexican State)		
СМ	*	Cameroon		
CO		Colorado		
СР		Cayman Islands		
CQ	*	Chile	*	
CR	*	Costa Rica		
CS	*	Cyprus	*	
СТ		Connecticut		
CU		Coahuila (Mexican State)		
CV	*	Cape Verde Islands		
CW	*	Central African Republic		
CY	*	Ceylon (now Sri Lanka)		

CODE	CTZ	DESCRIPTION	DATE AHEAD	Formatted Table
			FLAG	
CZ		Canal Zone (United States)		-
DA		Cheyenne & Arapaho Tribes		
DB		Clipperton Island		
DC		Dist of Columbia		
DD		Cocos (Keeling) Islands		
DE		Delaware		
DF		Distrito Federal (Mexico, D.F.)		
DG	*	Comoros, Fed Islamic Rep		
DH	*	Benin (formerly Dahomey)		
DI	*	Cook Islands		
DJ		Coral Sea Islands		
DK	*	Denmark	*	
DL		Devils Lake Sioux Tribe		
DM	*	Dominica		
DN	*	Djibouti		
DO		Durango (Mexican State)		
DQ		Ak Chin Indian Community of Maricopa Indian Rsvn, AZ		
DP		Comanche Nation		
DR	*	Dominican Rep	*	
DS		Miami Tribe		
DT		Muscogee (Creek Tribe)		
DV		Seneca-Cayuga Tribes		
DW		Citizen Potawatomi Nation		
<u>DX</u>		Alabama-Coushatta Tribes of TX		
<u>DY</u>		Alabama-Quassarte Tribal Town, OK		
<u>DZ</u>		Arapahoe Tribe of the Wind River Rsvn, WY		
<u>EA</u>		Aroostook Band of Micmac Indians of ME		
<u>EB</u>		Bay Mills Indian Community, MI		-
<u>EC</u>		Blackfeet Tribe of the Blackfeet Indian Rsvn of MT		
<u>ED</u>		Burns Paiute Tribe of the Burns Paiute Indian Colony of OR		
EE		Absentee Shawnee		
<u>EF</u>		Cayuga Nation of NY		
<u>EG</u>		Cheyenne River Sioux Tribe of the Cheyenne River Rsvn,		
		<u>SD</u>		
<u>EH</u>		Chickasaw Nation, OK		
<u>EI</u>		Chippewa-Cree Indians of the Rocky Boy's Rsvn MT		
<u>EI</u>	*	Chitimacha Tribe of LA		
EK	*	Equatorial Guinea		
EL	*	El Salvador	*	
EN	*	England	Ŷ	

CODE	CTZ	DESCRIPTION	DATE AHEAD	Formatted Table
			FLAG	
EO	*	Ethiopia		
<u>EP</u>		Cocopah Tribe of AZ		
EQ		Coeur D'Alene Tribe of the Coeur D'Alene Rsvn, ID		
ER		Europa Island		
ES	*	Estonia		
ET		Eretria		
EU	*	Ecuador		
<u>EV</u>		Colorado River Indian Tribe of CO River Indian Rsvn,		
		<u>AZ&CA</u>		
<u>EW</u>		Confederated Tribes of the Chehalis Rsvn, WA		
<u>EX</u>		Confederated Tribes of the Colville Rsvn, WA		
EY	*	Egypt	*	
EZ	*	Czech Republic		
FA		Falkland Islands		
<u>FB</u>		Confederated Tribes of the Goshute RSVN, NV and UT		
FC		Fond du Lac		
FD	*	Finland		
<u>FE</u>		Confederated Tribes of the Umatilla Rsvn, OR		
<u>FF</u>		Confederated Tribes of the Warm Springs Rsvn of OR		
FG		French Guiana		
<u>FH</u>	*	Coushatta Tribe of LA		
FJ	*	Fiji Islands		
<u>FK</u>		Crow Creek Sioux Tribe of the Crow Creek Rsvn, SD		
FL		Florida		
<u>FM</u>	*	Crow Tribe of MT	*	
FN	*	France	Ť	
FO	*	Faroe Islands		
FP		French Polynesia Eastern Band of Cherokee Indians of NC		
FQ FR	*	Fr Southrn/Antartic Land		
FK FS	*	Fed States of Micronesia		
F5 FT		Eastern Shosone Tribe WY		
<u>FI</u> FU		Ely Shosone Tribe of NV		
<u>FU</u> FV		Paiute-Shosone Tribe of the Fallon Rsvn and Colony, NV		Formatted Table
<u>FW</u>		Flandreau Santee Sioux Tribe of SD		
FX		Sac and Fox		Formatted Table
FY FY		Fort Belknap Indian Community of Fort Belknap Rsvn of		
11		MT		
FZ		Fort McDowell Yavapai Nation, AZ		
GA		Georgia		
GA		Ocorgia		

O-4

IAFIS-DOC-01078-9.23 Draft

CODE	CTZ	DESCRIPTION	DATE AHEAD	Formatted Table
	012		FLAG	(
GB	*	Gabon		
GC	*	Greece	*	
GD	*	Georgia/Gruzinskaya		
GE	*	Germany (Also see EM and WG)	*	
GF		Guernsey		
GG	*	Ghana		
GI	*	Guinea		
GJ	*	Grenada		
GK	*	Gambia		
GM		Guam	*	
GN	*	Greenland		
GO		Glorioso Islands		
GP		Guadeloupe		
<u>GQ</u>		Fort Mojave Indian Tribe of AZ, CA & NV		
GR		Guerrero (Mexican State)		
GS	*	S Georgia/S Sandwich Isl		
GT	*	Guatemala		
GU		Guanajuato (Mexican State)		
<u>GV</u>		Assiniboine and Sioux Tribes of Fort Peck Indian Rsvn, MT		
<u>GX</u>		Gila River Indian Community of Gila River Indian Rsvn, AZ		
GY	*	Guyana (Includes French Guiana)		
GZ	*	Gaza		
<u>HB</u>		Grand Traverse Band of Ottawa and Chippewa Indians, MI		
HD	*	Honduras		
HE		Heard Isl/McDonald Isl		
<u>HF</u>		Hannahville Indian Community, MI		
<u>HG</u>		Havasupai Tribe if the Havasupai Rsvn, AZ		
HI		Hawaii		-
<u>H</u>		Hoh Indian Tribe of the Hoh Indian Rsvn, WA		-
HK	*	Hong Kong	*	-
HL		Hidalgo (Mexican State)		
<u>HM</u>		Hopi Tribe of Arizona		
HN	*	New Hebrides (now Vanuata)		-
HO		Howland Island		
<u>HP</u>		Hualapai Indian Tribe of Hualapai Indian Rsvn, AZ		
<u>HQ</u>		Iowa Tribe of KS & NB		-
HR		Christmas Island		-
HS		Saint Helena		
HT	*	Haiti		

CODE	CTZ	DESCRIPTION	DATE AHEAD	+(Formatted Table
			FLAG	
HU	*	Hungary		
HW		Jamestown S'Klallam Tribe of WA		-
HX		Jena Band Choctaw Indians, LA		-
<u>HZ</u>		Jicarilla Apache Nation, NM		-
IA		Iowa		
IB		Man, Isle of		
IC	*	Iceland		-
ID		Idaho		
IE	*	Ireland		-
IF		Kaibab Band of Paiute Indians of the Kaibab Indian Rsvn,		
		AZ		
IG		Kalispel Indian Community of Kalispel Indian Rsvn WA		
IH		Kaw Nation, OK		
II	*	India	*	
IK		Keweenaw Bay Indian Community, MI		
IL		Illinois		
IM		Madeira Islands		
IN		Indiana		
10	*	Indonesia		
IQ	*	Iraq		
IR	*	Iran		
IS	*	Israel		
IT	*	Italy	*	
IU	*	Niue		
IV		Kickapoo Tribe of Indians of the Kickapoo Rsvn in KS		
IW		Iowa Tribe		
IX		Menominee Indian Nation		
IY	*	Cote dIvoire (Ivory Coast)		
IZ		Kotenai Tribe of ID		
JA	*	Japan	*	
<u>IB</u>		Lac Vieux Desert Band of Lake Superior Chippewa Indians,		
		MI		
JD		Little River Band of Ottawa Indians, MI		
JE		Jersey		
JE		Little Traverse Bay Bands of Odawa Indians, MI		
JG		Lovelock Paiute Tribe of the Lovelock Indian Colony, NV		
Ш		Lower Brule Sioux Tribe of the Lower Elwha Rsvn, WA		
JI		Johnston Island		
Ш		Lower Elwha Tribal Community of the Lower Elwha Rsvn,		
		WA		

0000	000			
CODE	CTZ	DESCRIPTION	DATE AHEAD	Formatted Table
	—		FLAG	
IIZ		Lummi Trike of the Lummi Down WA		
<u>IK</u>		<u>Lummi Tribe of the Lummi Rsvn, WA</u> Jalisco (Mexican State)		
JL	*	Jamaica	*	
JM			*	
JN	*	Jan Mayen Jordan		
JO IP		Makah Indian Tribe of the Makah Indian Rsvn, WA		
		Mashantucket Pequot Tribe of CT		
<u>IQ</u>		Jarvis Island		
JR IS		Match-E-Be-Nash-She-Wish Band of Pottawatomie Indians		
्रा		of MI		
IT		Mescalero Apache Tribe of the Mescalero Rsvn, NM		
JU	*	Juan de Nova Island		
JU IV		Metlakatla Indian Community, Annette Island AK		
IW		Miccosukee Tribe of Indians, FL		
		Missisippi Band of Choctaw Indians		
		Muckleshoot Indian Tribe of the Muckleshoot Rsvn, WA		
		Narragansett Indian Tribe of RI		
KB	*	Gilbert Islands (now Kiribati)		
KC	*	Croatia		
KD		Navajo Nation, AZ, NM and UT		
KE	*	Kenya		
KF		Nez Perce Tribe, ID (Frmrly Listed Nez Perce Tribe of ID)		
KG		Nisqually Indian Tribe of the Nisqually Rsvn, WA		
KH	*	Manahiki Island		
KI		Kingman Reef		
KI		Nooksack Indian Tribe of Washington		
KK		Kickapoo Tribe		
<u>KL</u>		Northern Cheyenne Tribe of the North. Chey. Indian Rsvn.		
		MT		
<u>KM</u>		Nottawaseppi Huron Band of Potawatomie, MI- Frmr Hur.		
		Pot., Inc.		
KN	*	North Korea	*	
КО	*	South Korea	*	
KP		Shakopee		
KQ		Ohkay Owingeh, NM (Foremerly the Pueblo of San Juan		
KS		Kansas		
КТ	*	Kazakhstan		
KU	*	Kuwait		
KV	*	Kosovo		
KW		Kiowa		

CODE	CTZ	DESCRIPTION	DATE AHEAD	Formatted Table
			FLAG	
<u>KX</u>		Omaha Tribe of NB		
KY		Kentucky		
KZ	*	Kyrgyzstan		
LA		Louisiana		
LB	*	Liberia		
LC		Mille Lacs		
LD	*	Moldova		
LE	*	Lesotho		
LF	*	Slovakia		
<u>LG</u>		Onondaga Nation of NY		
LH	*	Lithuania (Rep of the USSR)		
LI	*	Liechtenstein		
LJ		Pascua Yaqui Tribe of AZ		
<u>LK</u>		Passamaquoddy Tribe of ME		
LL		Leech Lake Band of Chippewa		
<u>LM</u>		Penobscot Tribe of ME		
LN	*	Lebanon		
LO	*	Slovenia		
LP		Lac du Flambeau		
LQ		Poarch Band of Creek Indians of AL		
<u>LR</u>		Pokagon Band of Potawatomi Indians, MI & IN		
LS	*	Laos	*	
LT	*	Latvia (Rep of the USSR)		
LU	*	Saint Lucia		
LV		Port Gamble of Indian Community of the Port Gamble Rsvn, WA		
<u>LW</u>		Prairie Band of Potawatomi Nation, KS		
LX	*	Luxembourg		
LY	*	Libya		
LZ		Pueblo of Acoma, NM		
MA		Massachusetts		
MB		Manitoba (Canadian Province)		
MC		Michoacan (Mexican State)		
MD		Maryland		
ME		Maine		
MF	*	Malawi		
MG	*	Mongolia		
MH		Marshall Islands		
MI		Michigan		
MJ	*	Monaco		

	-			
CODE	CTZ	DESCRIPTION	DATE AHEAD 🔸	(Formatted Table
			FLAG	
MK		Mariana Islands (U.S. Trust Territory-U.S.)		
ML	*	Mali		
MM	*	Mexico		
MN		Minnesota		
MO		Missouri		
MP	*	Madagascar (included in Malagasy Republic)		
MQ	*	Morocco		
MR		Morelos (Mexican State)		
MS		Mississippi		
MT		Montana		
MU	*	Mauritania		
MV	*	Maldives		
MW		Midway Islands		
MX		Mexico (Mexican State)		
MY	*	Malta		
MZ	*	Malaysia	*	
NA		Nayarit (Mexican State)		
NB		Nebraska		
NC		North Carolina		
ND		North Dakota		
NE	*	Holland (Netherlands)	*	
NF	*	Newfoundland (Includes Labrador; Canadian Province)		
NG	*	Nigeria	*	
NH		New Hampshire		
NI		Northern Ireland		
NJ		New Jersey		
NK		New Brunswick (Canadian Province)		
NL		Nuevo Leon (Mexican State)		
NM		New Mexico		
NN	*	Niger		
NO	*	New Guinea (now Papua New Guinea)		
NP	*	Nepal		
NQ		New Caledonia		
NR	*	Nauru		
NS		Nova Scotia (Canadian Province)		
NT		Northwest Territories (Canadian Admin. Division)		
NU	*	Nicaragua		
NV		Nevada		
NW	*	Norway		

CODE	CTZ	DESCRIPTION	DATE AHEAD	Formatted Table
			_ FLAG	
NX	*	Bonaire (Netherlands Antilles)		
		New York		
NY	*	New Zealand		
NZ OA	-	Oaxaca (Mexican State)		
		Pueblo of Cochiti, NM		
0C	*	Macao (Macau)		
		Pueblo of Isleta, NM		
<u>0</u> 0 E		Pueblo of Jemez, NM		
OF		Norfolk Island		
OF OG		Osage Nation		
OH		Ohio		
OI		Okinawa		
		Pueblo of of Laguna, NM		
OK		Oklahoma		
OL		Pueblo of Nambe, NM		
OM	*	Oman		
ON		Ontario (Canadian Province)		
00		Otoe-Missouria Tribe		
<u>OP</u>		Pueblo of Picuris, NM		
00		Pueblo of San Felipe, NM		
OR		Oregon		
05		Oglala Sioux		
OT		Oneida Tribe of Indians of Wisconsin		
<u>OU</u>		Pueblo of San Ildefonso, NM		
<u>ov</u>		Pueblo of Sandia, NM		
<u>ow</u>		Pueblo of Santa Ana, NM		
<u>0X</u>		Pueblo of Santa Clara, NM		
<u>OY</u>		Kewa Pueblo. NM (Formerly Pueblo of Santa Domingo,		
		<u>NM)</u>		
<u>0Z</u>		Oneida Nation of NY		
PA		Pennsylvania		
PB		Puebla (Mexican State)		
РС		Pitcairn, Henderson, Ducie, and Oeno Island		
PD	*	Republic of Palau		
PE		Prince Edward Island (Canadian Province)		
PF	*	Paracel Islands		
PG	*	Guinea-Bissau (formerly Portuguese Guinea)		
<u>PH</u>		Pueblo of Taos, NM		
PI	*	Philippines	*	
<u>PI</u>		Pueblo of Tesuque, NM		

0000	000	D D C C D I D T C U L		I
CODE	CTZ	DESCRIPTION	DATE AHEAD	Formatted Table
			FLAG	
РК	*	Pakistan	*	
PK PL		Palmyra Atoll		
PM	*	Panama		
PN		Ponca Tribe		
PO	*	Poland		
PP		Pueblo of Zia, NM		
PQ		Quebec (Canadian Province)		
PR	*	Puerto Rico	*	
PS		St Pierre and Miquelon		
PT	*	Portugal		
PU	*	Peru		
PV	*	Paraguay	*	
PW		Pawnee Tribe		
<u>PX</u>		Pueblo of Zuni, NM		
<u>PY</u>		Puyallup Tribe of the Puyallup Rsvn, WA		
<u>PZ</u>		Pyramid Lake Paiute Tribe of the Pyramid Lake Rsvn, NV		
QA	*	Qatar		
<u>QB</u>		Quechan Tribe of the Fort Yuma Indian Rsvn CA & AZ		
<u>QC</u>		Quileute Tribe of the Quileute Rsvn, WA		
<u>QD</u>		Quinault Tribe of the Quinault Rsvn, WA		
<u>QE</u>		Reno-Sparks Indian Colony, NV		
<u>QF</u>		Rosebud Sioux Tribe of the Rosebud Indian Rsvn, SD		
<u>QG</u>		Sac and Fox Nation of Missouri in KS and NB		
<u>QH</u>		Sac and Fox Tribe of the MS in IA		
QI		Saginaw Chippewa Indian Tribe of MI		
QI		St Regis Mohawk Tribe, NY- Frmr St Reg. Band Mohawk		
OV		Indians		
<u>QK</u>		Salt River Pima-Maricopa Indian Comm. Of Salt River Rsvn, AZ		
<u>OL</u>		<u>Samish Indian Tribe, WA</u>		
<u>QL</u> QM		San Carlos Apache Tribe of the San Carlos Rsvn, AZ		
<u>ON</u>		Santee Sioux Nation, NB		
<u>00</u>		Sauk- Suiattle Indian Tribe of WA		
<u>0</u> P		Sault Sainte Maire Tribe of Chippewa Indians of MI		
QQ		Seminole Tribe of FL-Dan, Big Cyp, Brghtn, Hllywd & Tmp		
~~		Rsvns		
QR		Quintana Roo (Mexican State)		
<u> 0</u> 5		Seneca Nation of New York		
<u>OT</u>		Shoalwater Bay Tribe of the Shoalwater Bay Indian Rsvn,		
		WA		

CODE	CTZ	DESCRIPTION	DATE AHEAD FLAG	Formatted Table
QU		Queretaro (Mexican State)		-
		Shosone-Bannock Tribes of the Fort Hall Rsvn of ID		
<u>ow</u>		Shosone-Paiute Tribes of the Duck Valley Rsvn of NV		-
<u>0X</u>		Sisseton-Wahpeton Oyate of the Lake Traverse Rsvn, SD		-
<u>0Y</u>		Skokomish Indian Tribe of the Skokomish Rsvn, WA		-
OZ		Skull Valley Band of Goshute Indians of UT		-
RA	*	Russia		-
RB	*	Republic of Congo, Brazzaville		-
RC	*	Peoples Republic of China	*	-
RD		Snoqualmie Tribe, WA		-
RE		Reunion		-
RF		Russian Federation	*	
RG		Gibraltar		-
RH	*	Rhodesia (now Zimbabwe)		-
RI		Rhode Island		-
RI		Southern Ute Indian Tribe of CO		-
RK		Spirit Lake Tribe of the Spokane Rsvn, WA		
RL		Red Lake		
RM		Spokane Tribe of the Spokane Rsvn, WA		
<u>RN</u>		Squaxin Island Tribe of Squaxin Island Rsvn, WA		
RO		Standing Rock Sioux Tribe of North&South Dakota		-
<u>RP</u>		Summit Lake Paiute Tribe of NV		
RO		Suguamish Indian Tribe of the Port Madison Rsvn, WA		
RR		Montserrat		
RS	*	Spanish Sahara (now Western Sahara)		
RT		Swinomish Indians of the Swinomish Rsvn, WA		
RU	*	Romania/Rumania		
RV	*	Socialist Republic of Vietnam	*	
RW	*	Rwanda		
RX		Te-Moak Tribe of W. Shosone Indians of NV		
RY	*	Republic of Yemen		
RZ		Three Affiliated Tribes of the Fort Berthold Rsvn, ND		
SA	*	Sierra Leone		
SB	*	Saudi Arabia		
SC		South Carolina		
SD		South Dakota		
SE	*	Seychelles		
SF	*	South Africa	*	
SG	*	Senegal		

CODE	CTZ	DESCRIPTION	DATE AHEAD	Formatted Table
			FLAG	
SH	*	San Marino		
SI		Sinaloa (Mexican State)		
SJ	*	South-Wst Africa (Namibia)		
SK		Seminole Nation		
SL		San Luis Potosi (Mexican State)		
SM	*	Somalia		
SN		Saskatchewan (Canadian Province)		
SO		Sonora (Mexican State)		
SP	*	Spain	*	
SQ	*	Sweden		
SR	*	Singapore	*	
SS	*	Scotland		1
SU	*	Sudan		1
SV		Svalbard		1
SW	*	Swaziland		1
SY	*	Syria		
SZ	*	Switzerland	*	
ТА		Tamaulipas (Mexican State)		
TB		Tabasco (Mexican State)		
ТС	*	Trucial States (now United Arab Emirates)		
TD		Trust Territory of Pacific Islands		
TE	*	Spratly Islands		1
TF	*	Tuamontu Archipelago		1
TG	*	Tonga		
TH	*	Thailand	*	1
TJ	*	Tajikistan		1
ТК		Tokelau		1
TL		Tlaxcala (Mexican State)		1
ТМ		Tromelin Island		1
TN		Tennessee		
ТО	*	Togo		
ТР	*	Sao Tome and Principe		
TQ	*	Tongareva		
TR	*	Turks and Caicos Islands		
TS	*	Nevis and Saint Christopher Kitts		
TT	*	Trinidad / Tobago	*	
TU	*	Tunisia		
TV	*	Ellice Islands (now Tuvalu)		
TW	*	Taiwan, Republic of China		1

CODE	CTZ	DESCRIPTION	DATE AHEAD + FLAG	- F
ТХ		Texas		
TY	*	Turkey	*	
TZ	*	Tanzania, United Republic of		
<u>UB</u>		Tohono O'OOdham Nation of AZ		
UC		Turtle Mt Bnd of Chipewa		
UD		Tonawanda Band of Seneca Indians of NY		
<u>UE</u>		Tonkawa Tribe of Indians of OK		
<u>UF</u>		Tonto Apache Tribe of AZ		
UG	*	Uganda		
<u>UH</u>		Tulalip Tribes of the Tulalip Rsvn, WA		
<u>UI</u>		Yunica-Biloxi Indian Tribe of LA		
U		Tuscarora Nation of NY		
UK	*	Ukraine		
<u>UL</u>		Upper Skagit Indian Tribe of WA		
UM	*	Mauritius		
UN	*	United Kingdom	*	
<u>U0</u>		Ute Indian Tribe of the Uintah & Ouray Rsvn, UT		
<u>UP</u>		Ute Mountain Tribe of the Ute Mountain Rsvn, CO, NM & UT		
UQ		Walker River Paiute Tribe of the Walker River Rsvn, NV		
UR	*	Turkmenistan		
US	*	United States	*	
UT		Utah		
<u>UU</u>		Wampanoaq Tribe of Gay Head (Aquinnah) of MA		
UV	*	Burkina Faso/Upper Volta		
<u>UW</u>		Washoe Tribe of NV&CA-Carson, Drsslrvll, Woodfrds, Stewrt, Wash		
<u>UX</u>		White Mountain Apache Tribe of the Ft Apache Rsvn, AZ		
UY	*	Uruguay		
UZ	*	Uzbekistan	*	
VA		Virginia		
VB		British Virgin Islands		
VC		Veracruz (Mexican State)		
<u>VD</u>		Winnebago Tribe of NB		
<u>VE</u>		Wyandotte Nation, OK		
<u>VF</u>		Vakama Nation, OK		
<u>VG</u>		Yakton Sioux Tribe of SD		
<u>VH</u>		Yavapai-Apache Nation of the Camp Verde Indian Rsvn, AZ		
VI		U S Virgin Islands	*	
VI		Yavapai-Prescott Tribe of the Yavapai Rsvn, AZ		

- - Formatted Table

IAFIS-DOC-01078-9.23 Draft

Sep. 12July 8May 1327, 2011

CODE	CTZ	DESCRIPTION	DATE AHEAD	Formatted Table
			FLAG	
<u>VK</u>		Yerington Paiute Tribe of Yerington Colony&Cambell Rnch,		
		NV		
VL		Navassa Island		
<u>V0</u>		Yomba Shosone Tribe of the Yomba Rsvn, NV		
<u>VP</u>		Catawba Indian Nation, SC (AKA Catawba Tribe of SC)		
VQ		Confederated Salish&Kootenai Tribes of the Flathead Rsvn,		
IID				
<u>VR</u>		Conf. Tribes of the Coos, Lower Umpqua and Siuslaw Indians of OR		
VT		Vermont		
VI		Confederated Tribes of the Grand Ronde Community of OR		
VU VV	*	St. Vincent and the Grenadines		
VV VW		Confederated Tribes of Siletz Indians-OR(Conf. Tribes Siletz		
<u>v vv</u>		Rsvn)		
VX		Confederated Tribes & Bands of the Yakama Nation, WA		
VY		Vatican City		
VZ	*	Venezuela	*	
WA		Washington		
WB	*	West Bank		
WC		Coquille Tribe of OR		
WD		Wyandotte Tribe		
WE		White Earth		
WF		Wallis and Futuna		
<u>WH</u>		Cow Creek Band of Umpqua Indians of OR		
WI		Wisconsin		
WI		Cowlitz Indian TRIBE< WA		
WK		Wake Island		
WL	*	Wales		
<u>WM</u>		Duckwater Shosone Tribe of the Duckwater Rsvn, NV		
WN	*	West Indies		
<u>W0</u>		Forest County Potawatomi Community of WI		
<u>WP</u>		Fort McDermitt Paiute& Shosone Tribes of F.M. Indians		
		<u>Rsvn, NV & OR</u>		
<u>WQ</u>		Fort Sill Apache Tribe of OK		
<u>WR</u>		Houlton Band of Maliseet Indians of ME		
WS	*	Western Samoa		
WT		Wichita Tribe		
<u>WU</u>		Kickapoo Traditional Tribe of TX		
WV		West Virginia		
<u>WX</u>		Klamath Tribes, OR		

CODE	CTZ	DESCRIPTION	DATE AHEAD	Formatted Table
			FLAG	
WY		Wyoming		
<u>WZ</u>		Lac Courte Oreilles Band of Lake Superior Chippewa		
XZ A	*	Indians, WI		
XA	*	Serbia		
XB	т	Montenegro		
XC		Bad River Band of Lake Superior Tribe of Chippewa Indians		
XD		Caddo Tribe		
XE		Cherokee Nation		
XF		Delaware Nation		
XG		Eastern Shawnee Tribe		
XH		Modoc Tribe		
XI		Ottawa Tribe		
XJ		Peoria Tribe		
XK		Quapaw Tribe		
XL		United Keetoowah Band of Cherokee Indians		
XM		Western Delaware Tribe		
XN		Nunavut (Canadian Territory)		
XO		Grand Portage Band of Lake Superior Chippewa		
XP		Bois Forte Band of Chippewa		
<u>XQ</u>		Delaware Tribe of OK		
<u>XR</u>		Las Vegas Tribe of Paiute Indians of Las Vegas Indian Clny,		
		<u>NV</u>		
<u>XS</u>		Lower Sioux Indian Community in the State of MN		
<u>XT</u>		Mashpee Wampanoag Tribe of MA		
<u>XU</u>		Minnesota Chippewa Tribe, MN		
<u>XV</u>		Moapa Band of Paiute Indians of NV		
<u>XW</u>	*	Mohegan Indian Tribe of CT		
XX	*	Unknown		
<u>XZ</u>		Paiute Indian Tribe of UT		
<u>YB</u>		Ponca Tribe of NB		
<u>YC</u>		Prairie Band of Potawatomi Nation, KS		
<u>YD</u>		Prairie Island Indian Community in the State of MN		
<u>YF</u>	*	Pueblo of Pojoaque, NM		
YG	*	Yugoslavia		
<u>YH</u>	*	Red Cliff Band of Lake Superior Chippewa Indians WI		
YO	*	Mayotte		
YT		Yukon (Canadian Territory)		
YU		Yucatan (Mexican State)		
YY	*	Unlisted cntry (Any foreign country not included in the list)		
<u>YZ</u>		Northwestern Band of Shosoni Nation of UT (Washakie)		

CODE	CTZ	DESCRIPTION	DATE AHEAD FLAG	Formatted Table
ZA		Zacatecas (Mexican State)		
ZB	*	Martinique		
ZC	*	Suriname		
ZD	*	Macedonia		
ZE		Kialegee Tribe Town, OK		
ZI	*	Canary Islands		
ZM	*	Zambia		
ZO	*	Mozambique		
ZR	*	Congo Kinshasa (now Zaire)		

Sep. 12July 8May 1327, 2011

APPENDIX P - SPECIFICATIONS FOR TRANSMITTING PALMPRINTS AND SUPPLEMENTAL FINGERPRINTS

This appendix presents transmitting specifications for Type_14 & Type_15 logical records. The Type-14 image records contain variable resolution supplemental fingerprint image data and the Type-15 image records contain variable resolution palmprint image data together with fixed and user-defined textual information fields pertinent to the digitized image. The scanning resolution is not specified for these record types. However, in all cases the scanning resolution used to capture the supplemental and a palmprint image shall be at least as great as the minimum scanning resolution of 19.69 ppmm (500 ppi) as specified in Section 3.9.2 of this main document.

When submitting supplemental fingerprints and palmprints to CJIS in the Type-14 record, the EJI image should contain the full FV1 or FV3 image along with the corresponding coordinates to be used in the verification process to the fingerprints submitted.—"Best Practice" for submitting supplemental fingerprints would be to submit the complete EJI image that includes FV1, FV2, FV3, and FV4 as defined in Table P-1 and Figure 6.—The complete description of the Type-14 record fields can be found in Appendix N.

Because not all friction ridge areas of the hand have overlap with the distal segment of the fingers (i.e., writer's palm, thenar, lower palm), it is not possible for CJIS to positively verify that these friction ridge areas correspond to the associated identity. CJIS will attempt to segment the distal area of applicable palm and supplemental prints (i.e. full palm, upper palm, joints) that can be compared to the subject fingerprints. If segmentation is successful and the subsequent 1:1 verification fails, then all palm and supplemental records submitted within the transaction will be rejected as possibly being from the incorrect subject. If the distal segmentation is not possible, CJIS will enroll the submitted palm and/or supplemental prints without having performed 1:1 verification, based on the assumption that the contributing agency is confident that the palm and/or supplemental prints.

"Best Practice" for submitting palmprints in the Type-15 record will include either:

- 1. two full palmprints with the corresponding two writer's palms, or
- 2. an upper and lower palm from each hand with the corresponding two writer's palms.

When submitting palmprints, the submission could also include rolled thenar, hypothenar, and grasp from each hand.—<u>The expectation with the receipt of known-subject palmprints is that the submitting agency has verified the palmprint and/or supplemental with the subject's corresponding fingerprints.</u> The complete description of the Type-15 record fields can be found in <u>Appendix Qthe ANSI/NIST ITL</u>.

The entire area of the full palm is defined as that area extending from the <u>carpal delta area</u>wrist bracelet to the tips of the fingers and can be represented as one or two scanned images. If two images are used to represent the full palm, the lower image shall extend from the <u>carpal delta</u> area wrist bracelet to the top of the interdigital area (third finger joint) and shall include the

1

thenar, and hypothenar areas of the palm. The upper image shall extend from the bottom of the interdigital area to the upper tips of the fingers. This provides an adequate amount of overlap between the two images to facilitate subject verification. By matching the ridge structure and details contained in the common interdigital area, an examiner can confidently state that both images came from the same palm.

Tenprint Identification submissions may include FBI approved palmprint and supplemental fingerprint and palmprint cards.—<u>When submitting to the FBI as hard-copies</u>, bBest practices for this collection of prints are defined as one FBI Standard Fingerprint Card FD-249 or FD-258 (Figure P-1), two FBI Standard Palmprint Cards PD-884 (Figure P-2 and P-3), and two FBI Standard Supplemental Finger/Palmprint Cards PD-884a (Figure P-4 and P-5), for a total of five cards per subject.—In order to clarify expected orientation within each designated field, the FD-884 and FD-884a were minimally revised on July 2, 2010, to ensure that a 'tips toward text' capture is apparent and consistently utilized. While the FBI CJIS Division will no longer routinely accept hard-copy biometric submissions after April 15, 2012, the standard card equivalents are noted here for users that continue to use the FBI standard cards to support capture/scanning within their individual programs. ANSI/NIST-ITL provides the friction ridge generalized inger position codes (FGP), the palmprint position codes (PLP), and maximum image sizes, see Table P-2.

Major Case Print Collection

FBI defines the Major Case Print Collection as a complete set of friction ridge exemplars that include:

- Ten rolled fingerprints (Type-4 for 500ppi or Type-14 for 1000ppi and above as captured on an FD-249 or FD-258)
- Standard four finger slaps for right and left hand in a Type-4/Type-14 record (FGP = 13 & 14 as captured on an FD-249 or FD-258)
- Individual thumb slaps for right and left hand in a Type-4/Type-14 record (FGP = 11 & 12 as captured on an FD-249 or FD-258)
- Tips of each finger in a Type-14 record (FGP = 19, Print Position Descriptors [14.014] = 'TIP' as captured on an FD-884a)
- Entire joint image for each finger in a Type-14 record (FGP = 19, Print Position Descriptors [14.014] = 'EJI' as captured on an FD-884a)
 - •<u>o</u> Rolled joint, flat left, center, and right full finger for each finger in a Type-14 record (FGP = 19, Print Position Descriptors [14.014] = 'EJI/FV1' & 'EJI/FV2' & 'EJI/FV3' & 'EJI/FV4')
- Rolled Thenar for each hand in a Type-15 record (PLP = 32 & 25 as captured on an FD-884a)
- Full Palm for each hand in a Type-15 record (PLP = 21 & 23 as captured on an <u>FD-884</u>)
- Writer's Palm for each hand in a Type-15 record (PLP = 22 & 24 <u>as captured on</u> <u>an FD-884</u>)
- Five rolled fingerprints (Type-4 for 500ppi or Type-14 for 1000ppi and above as captured on an FD-884)

Formatted: Font: Times New Roman Bold, No underline, Font color: Auto

Formatted: Heading 9, Indent: Left: 0", Hanging: 0.7", Space Before: 12 pt, After: 6 pt, Don't keep with next, Don't hyphenate, Tab stops: 0.25", Left + 0.7", List tab

Formatted: Font: Times New Roman Bold

Formatted

IAFIS-DOC-01078-9.2<u>3 Draft</u>

Fingerprint Image Sets

A full Tenprint Fingerprint image set consists of one of the following four options:

- 1. 14 Type-4 Fingerprint image records (from the FD-249 or FD-258 card or a scanned equivalent-livescan)
 - Ten Rolled Fingerprint images
 - Two Four Finger Slap Fingerprint images
 - Two Flat Thumb Fingerprint images
- 2. 3 Type-14 Fingerprint image records (identification flat images)
 - Two Four Finger Slap Fingerprint images
 - One Two-Thumb Slap Fingerprint image
- 3. 13 Type-14 Fingerprint image records (Introduced for RPIS)
 - Ten Rolled or Ten Flat Fingerprint images
 - Two Four Finger Slap Fingerprint images
 - One Two-Thumb Slap Fingerprint image
- 4. 14 Type-14 Fingerprint image records (Introduced for RPIS)
 - Ten Rolled or Ten Flat Fingerprint images
 - Two Four Finger Slap Fingerprint images
 - Two Flat Thumb Fingerprint images

IAFIS/EFCON supports Fingerprint Image Sets 1 and 2, where NGI Increment 3 supports all four Fingerprint image sets defined above. To be considered a full Tenprint set, all images must be present or a designation that each missing finger is either amputated or unprintable is required. CJIS prefers that contributors submit 1000ppi images with the Type-14.

Palmprint Image Sets

<u>A Palmprint image set consists of all of the image blocks from an FD-884 card or a scanned</u>n equivalent-livescan. Each FD-884 card has images for one hand, so a Palmprint image set with images for both hands contains:

<u>1-8 Type-15 Palmprint image records</u>

- o One Writer's Palm image from each hand
- <u>o</u> Either
 - One Full Palm image from each hand

<u>Or</u>

One Upper Palm image and one Lower Palm image from each hand

<u>Or</u>

IAFIS-DOC-01078-9.23 Draft

One Palm Thenar Area image, one Palm Hypothenar Area image, and one
 Palm Interdigital Area image from each hand

0-12 Type-14 Fingerprint image records

- o Five individual finger images from the back of the FD-884 card from each hand
- o One individual index finger image from the front of the FD-884 card from each <u>hand</u>

At least one palm image must be given but as the fingerprint images are optional, no amputation or unprintable flags are needed for these records.

Supplemental Print Image Sets

<u>A Supplemental Print image set consists of all of the image blocks from and FD-884a card or a scannedn equivalent-livescan. Each FD-884a card has images for one hand, so a Supplemental Print image set with images for both hands contains: 0-20 Type-14 Fingerprint image records</u>

- o 5 Entire Joint Image (EJI) Fingerprint images from each hand
- o 5 Finger Tip Fingerprint images from each hand

0-2 Type-15 Palmprint image records

o 1 Thenar Region Palmprint image from each hand

While both finger and palm are listed as optional, at least one image must be given to be accepted. With optional fingerprint images, no amputation or unprintable flags are needed for these records. Similarly, each EJI image can contain four different impressions of each finger as defined in EBTS, but there is no requirement for an EJI images to contain all or any one of the fingerprint impressions.

LEAVE BLANK		HERE)			LEAVE BLANK				
		STATE USAGE							
		SUBARISSION	APPROXIMATE CLASS	AMPLITA	TION	SCAR			
STATE USAGE			LAST HAM	E, FIRST NAME	MIDDLE NAM	E. BUFFSS			
SIGNATURE OF PERSON PROCEPARINTED		SOCIAL BECURITY NO		LEAVE ISLANK					
ALADESMANDEN LAST NAME, FIRST NAME, MEDILE NAME, BUI	rra								
							I management	-	1
FBI NO.	STATE IDENTIFICATION NO.	DATE OF BRITH N	M DD YY	SEX	INCE	HEIGHT	WEIGHT	EVES	HAUR
1. R. THUMB	2. R. INDEX	3. R. MIDOLE		4. R. RNG			S. R. LITTLE		
R. L. THOMB	2.1. MOEX	ILL MIDDLE		s L RING			10 L UTTLE		
LEFT FOUR PRIGERS TAKEN SIMULTANEOUS	a.	L THUMB	R. THUMB	NIGHT FOUR P	INGERS TAKEN	SIMULTANEON	INCY .		

Figure P-1 FBI Standard Fingerprint Card (FD-249)

IAFIS-DOC-01078-9.23 Draft

Sep. 12July 8May 1327, 2011

Figure P-2 and P-3 contain the front and reverse sides of the FBI Standard Palmprint Card, FD-884.



Figure P-2 FBI Standard Palmprint Card (FD-884) Front

IAFIS-DOC-01078-9.23 Draft

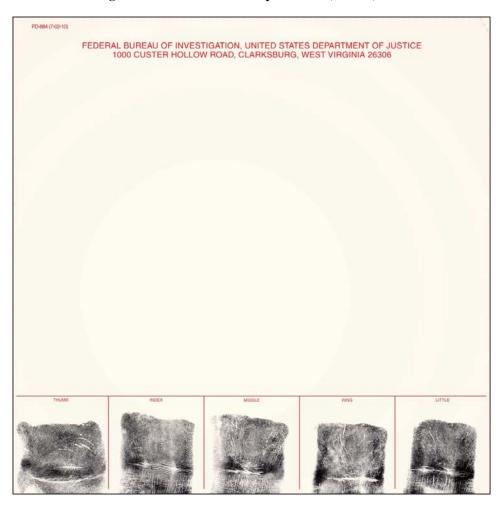


Figure P-3 FBI Standard Palmprint Card (FD-884) Reverse

Figure P-4 and P-5 illustrate the newly defined FBI Standard Supplemental Finger/Palmprint Cards, FD-884a.—It will-contains additional areas of friction ridge capture, including joint prints (distal, medial, and proximal), rolled finger tips, and rolled thenar area for each hand as shown in the images below.



Figure P-4 New FBI Standard Supplemental Finger/Palmprint Card (FD-884a) - Front

IAFIS-DOC-01078-9.23 Draft



Figure P-5 New FBI Standard Supplemental Finger/Palmprint Card (FD-884a) - Reverse

IAFIS-DOC-01078-9.23 Draft

The table below lists the print codes to be used in the Type-13 and -14 records.

Table P-1 Print Codes

Type of Print Image	Image Code
Entire Joint Image	ЕЛ
Rolled Tip	TIP
Full Finger Rolled View	FV1
Full Finger Plain Image – left side	FV2
Full Finger Plain Image – center	FV3
Full Finger Plain Image – right side	FV4
Proximal, Distal, or Medial Segment	PRX,DST,MED

The types of print images are further defined as:

- Joint Prints (later broken down into distal, medial, and proximal)
 - Rolled Joint Print:-_a single recording of the friction ridge skin on the distal, medial (except thumbs), and proximal areas of each finger.-_This type of impression is taken in one motion, similar to the taking of a rolled fingerprint impression.
- · Rolled Tips
 - A single recording of the friction ridge skin on the tip of the end joint of a finger. This type of impression is taken by placing the end joint of the finger on one side and rolling the finger across the tip such that the fingernail is in constant contact (or near constant contact) with the sheet of paper until the other side of the finger is reached.
- Rolled Thenar
 - The large cushion of the palm located at the base of the thumb opposite of the Writer's Palm or Hypothenar.

The rolled joint segments are labeled in the image below, where image 1 is the rolled middle finger, 2 and 4 are the pressed sides of the middle finger, and 3 is the pressed surface of the middle finger.

IAFIS-DOC-01078-9.23 Draft

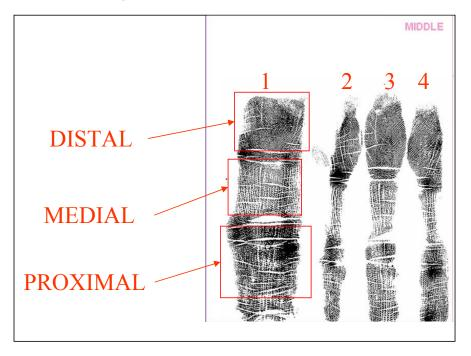
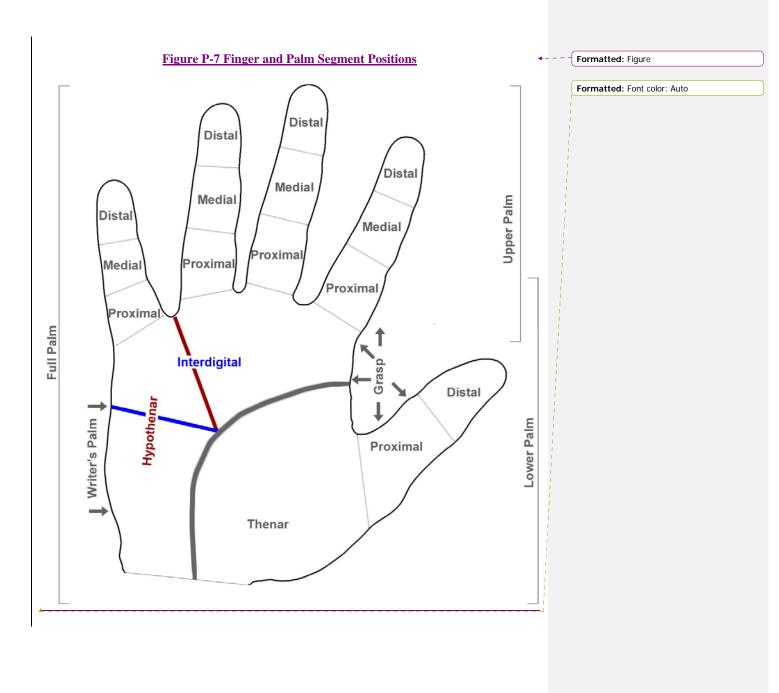


Figure P-6 Distal, Medial and Proximal Joints

The image records of the entire joint image (EJI) are contained in Type-14 records.—Offsets to the locations of image segments containing the full finger view, proximal, distal, or medial areas are included with the image records further defined in the Type-14 record field specifications.

IAFIS-DOC-01078-9.23 Draft

Sep. 12July 8May 1327, 2011



D:	T	Record	Call	Wie	<u>lth</u>	Len	<u>gth</u>
Position/Portion **	<u>Type</u>	Type	<u>Code</u>	<u>(mm)</u>	<u>(in)</u>	<u>(mm)</u>	<u>(in)</u>
<u>Unknown Finger,</u> <u>Search 0 – 179</u>	<u>U</u>	<u>9, 13</u>	<u>0</u>	<u>40.6</u>	<u>1.6</u>	<u>38.1</u>	<u>1.5</u>
<u>Right thumb</u>	<u>F/M</u>	<u>4, 9,</u> <u>13, 14</u>	<u>1</u>	<u>40.6</u>	<u>1.6</u>	<u>38.1</u>	<u>1.5</u>
Right index finger	<u>F/M</u>	<u>4, 9,</u> <u>13, 14</u>	<u>2</u>	<u>40.6</u>	<u>1.6</u>	<u>38.1</u>	<u>1.5</u>
Right middle finger	<u>F/M</u>	<u>4, 9,</u> <u>13, 14</u>	<u>3</u>	<u>40.6</u>	<u>1.6</u>	<u>38.1</u>	<u>1.5</u>
Right ring finger	<u>F/M</u>	<u>4, 9,</u> <u>13, 14</u>	<u>4</u>	<u>40.6</u>	<u>1.6</u>	<u>38.1</u>	<u>1.5</u>
Right little finger	<u>F/M</u>	<u>4, 9,</u> <u>13, 14</u>	<u>5</u>	<u>40.6</u>	<u>1.6</u>	<u>38.1</u>	<u>1.5</u>
Left thumb	<u>F/M</u>	<u>4, 9,</u> <u>13, 14</u>	<u>6</u>	<u>40.6</u>	<u>1.6</u>	<u>38.1</u>	<u>1.5</u>
Left index finger	<u>F/M</u>	<u>4, 9,</u> <u>13, 14</u>	<u>7</u>	<u>40.6</u>	<u>1.6</u>	<u>38.1</u>	<u>1.5</u>
Left middle finger	<u>F/M</u>	<u>4, 9,</u> 13, 14	<u>8</u>	<u>40.6</u>	<u>1.6</u>	<u>38.1</u>	<u>1.5</u>
Left ring finger	<u>F/M</u>	<u>4, 9,</u> 13, 14	<u>9</u>	<u>40.6</u>	<u>1.6</u>	<u>38.1</u>	<u>1.5</u>
Left little finger	<u>F/M</u>	<u>4, 9,</u> 13, 14	<u>10</u>	<u>40.6</u>	<u>1.6</u>	<u>38.1</u>	<u>1.5</u>
Plain right thumb	<u>F/M</u>	<u>4, 9,</u> 13, 14	<u>11</u>	<u>25.4</u>	<u>1.0</u>	<u>50.8</u>	<u>2.0</u>
Plain left thumb	<u>F/M</u>	<u>4, 9,</u> 13, 14	<u>12</u>	<u>25.4</u>	<u>1.0</u>	<u>50.8</u>	<u>2.0</u>
Plain right four fingers	<u>F/M</u>	<u>4, 9,</u> 13, 14	<u>13</u>	<u>81.3</u>	<u>3.2</u>	<u>76.2</u>	<u>3.0</u>
Plain left four fingers	<u>F/M</u>	<u>4, 9,</u> <u>13, 14</u>	<u>14</u>	<u>81.3</u>	<u>3.2</u>	<u>76.2</u>	<u>3.0</u>
Left and Right thumbs	<u>F/M</u>	<u>4, 9,</u> <u>13, 14</u>	<u>15</u>	<u>81.3</u>	<u>3.2</u>	<u>76.2</u>	<u>3.0</u>
<u>Right Extra Digit</u>	<u>F/M</u>	<u>9, 13,</u> 14	<u>16</u>	<u>40.6</u>	<u>1.6</u>	<u>38.1</u>	<u>1.5</u>
Left Extra Digit	<u>F/M</u>	<u>9. 13.</u> 14	<u>17</u>	<u>40.6</u>	<u>1.6</u>	<u>38.1</u>	<u>1.5</u>
<u>Unknown Friction</u> <u>Ridge, search all</u> possible codes	<u>U</u>	<u>9, 13</u>	<u>18</u>	<u>139.7</u>	<u>5.5</u>	<u>213.0</u>	<u>8.5</u>
<u>EJI or Tip</u>	<u>S</u>	<u>9, 13,</u> 14	<u>19</u>	<u>114</u>	<u>4.5</u>	<u>127</u>	<u>5.0</u>

Table P-2–Friction Ridge Generalized Position Codes

- - Formatted: Table

٠-

Formatted Table

IAFIS-DOC-01078-9.23 Draft

<u>Sep. 12July 8May 1327</u>, 2011

13

Position/Portion **	Tuno	Record	Codo	Wid	lth	Len	<u>gth</u>	1
Position/Portion **	<u>Type</u>	Type	<u>Code</u>	<u>(mm)</u>	<u>(in)</u>	<u>(mm)</u>	<u>(in)</u>	
<u>Unknown Palm,</u> <u>Searching 21 - 38</u>	<u>U</u>	<u>9, 13</u>	<u>20</u>	<u>139.7</u>	<u>5.5</u>	<u>203.2</u>	<u>8.0</u>	
Right Full Palm	<u>P</u>	<u>9, 13,</u> <u>15</u>	<u>21</u>	<u>139.7</u>	<u>5.5</u>	<u>203.2</u>	<u>8.0</u>	
Right Writer's Palm	<u>P</u>	<u>9, 13,</u> <u>15</u>	<u>22</u>	<u>44.5</u>	<u>1.8</u>	<u>127.0</u>	<u>5.0</u>	
Left Full Palm	<u>P</u>	<u>9, 13,</u> <u>15</u>	<u>23</u>	<u>139.7</u>	<u>5.5</u>	<u>203.2</u>	<u>8.0</u>	
Left Writer's Palm	<u>P</u>	<u>9, 13,</u> <u>15</u>	<u>24</u>	<u>44.5</u>	<u>1.8</u>	<u>127.0</u>	<u>5.0</u>	
Right Lower Palm	<u>P</u>	<u>9, 13,</u> <u>15</u>	<u>25</u>	<u>139.7</u>	<u>5.5</u>	<u>139.7</u>	<u>5.5</u>	
Right Upper Palm	<u>P</u>	<u>9, 13,</u> <u>15</u>	<u>26</u>	<u>139.7</u>	<u>5.5</u>	<u>139.7</u>	<u>5.5</u>	
Left Lower Palm	<u>P</u>	<u>9, 13,</u> <u>15</u>	<u>27</u>	<u>139.7</u>	<u>5.5</u>	<u>139.7</u>	<u>5.5</u>	
Left Upper Palm	<u>P</u>	<u>9, 13,</u> <u>15</u>	<u>28</u>	<u>139.7</u>	<u>5.5</u>	<u>139.7</u>	<u>5.5</u>	
Right Other (Unknown Right hand) Searching Right hands between 21 – 38	<u>U</u>	<u>9, 13</u>	<u>29</u>	<u>139.7</u>	<u>5.5</u>	<u>203.2</u>	<u>8.0</u>	
Left Other (Unknown Left hand) Searching Left hands between 21 - 38	U	<u>9, 13</u>	<u>30</u>	<u>139.7</u>	<u>5.5</u>	<u>203.2</u>	<u>8.0</u>	
Right Interdigital	<u>P</u>	<u>9, 13,</u> <u>15</u>	<u>31</u>	<u>139.7</u>	<u>5.5</u>	<u>76.2</u>	<u>3.0</u>	
Right Thenar	<u>P</u>	<u>9, 13,</u> <u>15</u>	<u>32</u>	<u>76.2</u>	<u>3.0</u>	<u>114.3</u>	<u>4.5</u>	
Right Hypothenar	<u>P</u>	<u>9, 13,</u> <u>15</u>	<u>33</u>	<u>76.2</u>	<u>3.0</u>	<u>114.3</u>	<u>4.5</u>	
Left Interdigital	<u>P</u>	<u>9, 13,</u> <u>15</u>	<u>34</u>	<u>139.7</u>	<u>5.5</u>	<u>76.2</u>	<u>3.0</u>	
Left Thenar	<u>P</u>	<u>9, 13,</u> <u>15</u>	<u>35</u>	<u>76.2</u>	<u>3.0</u>	<u>114.3</u>	<u>4.5</u>	
Left Hypothenar	<u>P</u>	<u>9, 13,</u> <u>15</u>	<u>36</u>	<u>76.2</u>	<u>3.0</u>	<u>114.3</u>	<u>4.5</u>	Formatted Table
Right Grasp	<u>P</u>	<u>9, 13,</u> <u>15</u>	<u>37</u>	<u>139.7</u>	<u>5.5</u>	<u>203.2</u>	<u>8.0</u>	
Left Grasp	<u>P</u>	<u>9, 13,</u> <u>15</u>	<u>38</u>	<u>139.7</u>	<u>5.5</u>	<u>203.2</u>	<u>8.0</u>	
Right Carpal Delta Area	<u>P</u>	<u>9. 13.</u> <u>15</u>	<u>81</u>	<u>139.7</u>	<u>5.5</u>	<u>114.3</u>	<u>4.5</u>	
Left Carpal Delta Area	<u>P</u>	<u>9, 13,</u> <u>15</u>	<u>82</u>	<u>139.7</u>	<u>5.5</u>	<u>114.3</u>	<u>4.5</u>	

Position/Portion **	<u>Type</u>	Record Type	Code	<u>Wic</u> (mm)	<u>lth</u> (in)	Len (mm)	<u>gth</u> (in)
<u>Right full palm,</u> including writer's palm	<u>P</u>	<u>9, 13,</u> <u>15</u>	<u>83</u>	<u>139.7</u>	<u>5.5</u>	<u>114.3</u>	<u>4.5</u>
Left full palm, including writer's palm	<u>P</u>	<u>9, 13,</u> <u>15</u>	<u>84</u>	<u>139.7</u>	<u>5.5</u>	<u>114.3</u>	<u>4.5</u>
Right index/middle	<u>M</u>	<u>14</u>	<u>40</u>	<u>40.6</u>	<u>1.6</u>	<u>38.1</u>	<u>1.5</u>
Right middle/ring	M	<u>14</u>	<u>41</u>	<u>40.6</u>	<u>1.6</u>	<u>38.1</u>	<u>1.5</u>
Right ring/little	<u>M</u>	<u>14</u>	<u>42</u>	<u>40.6</u>	<u>1.6</u>	<u>38.1</u>	<u>1.5</u>
Left index/middle	<u>M</u>	<u>14</u>	<u>43</u>	<u>40.6</u>	<u>1.6</u>	<u>38.1</u>	<u>1.5</u>
Left middle/ring	M	<u>14</u>	<u>44</u>	<u>40.6</u>	<u>1.6</u>	<u>38.1</u>	<u>1.5</u>
Left ring/little	M	<u>14</u>	<u>45</u>	<u>40.6</u>	<u>1.6</u>	<u>38.1</u>	<u>1.5</u>
Right index/Left index	M	<u>14</u>	<u>46</u>	40.6	<u>1.6</u>	<u>38.1</u>	<u>1.5</u>
Right index/middle/ring	M	<u>14</u>	<u>47</u>	<u>63.5</u>	<u>2.5</u>	<u>38.1</u>	1.5
Right middle/ring/little	M	<u>14</u>	<u>48</u>	<u>63.5</u>	<u>2.5</u>	<u>38.1</u>	<u>1.5</u>
Left index/middle/ring	M	<u>14</u>	<u>49</u>	<u>63.5</u>	<u>2.5</u>	<u>38.1</u>	<u>1.5</u>
Left middle/ring/little	<u>M</u>	<u>14</u>	<u>50</u>	<u>63.5</u>	<u>2.5</u>	<u>38.1</u>	<u>1.5</u>

<u>F – Fingerprint</u> <u>M – Mobile ID</u> <u>P – Palmprint</u> <u>S – Supplemental Print</u> <u>U – Unknown Print</u>

** Shaded rows are considered 'Future Capability'.

IAFIS-DOC-01078-9.23 Draft

APPENDIX O- DESCRIPTORS AND FIELD EDIT SPECIFICATIONS FOR TYPE-15 *--- Formatted: No bullets or numbering LOGICAL RECORDS

This section presents the descriptors and field specifications for Type-15 logical records, defined by ANSI-NIST-ITL as a Palm Print Image Record. NGI has expanded the use of the Type-15 to include available palmprint and supplemental fingerprint and palmprint images as described in the ANSI/NIST-ITL. To aid in identifying which image set the image on this record type belongs, a new user-defined field to indicate the image set to which the image being transmitted belongs (e.g., is the image from the supplemental card or a palmprint card). See Appendix P for a complete definition of each of the image sets. Table Q-1 summarizes all the available fields in the Type-15 record as described in the ANSI/NIST-ITL. Table Q-2 summarizes the XML encoding format in hierarchical order. The following fields are those accepted by CJIS.

BPX 15.012 - Bits Per Pixel. This mandatory ASCII field shall contain the number of bits used to represent a pixel. This field shall contain an entry of "8" for normal grayscale values of "0" to "255". Any entry in this field greater than "8" shall represent a grayscale pixel with increased proportion.

CGA 15.011 - Compression Algorithm. This mandatory ASCII field shall specify the algorithm used to compress grayscale images. An entry of "NONE" in this field indicates that the data contained in this record are uncompressed. For those images that are to be compressed, this field shall contain "WSQ20" the preferred method for the compression of images at 500ppi. When images at 1000ppi, the preferred method is PNG or JPEG2000 lossly.

COM 15.020 - Comment. This optional field may be used to insert comments or other ASCII text information with the attached image data.

DAT 15.999 - Image Data. This mandatory field shall contain all of the data from a captured image. It shall always be assigned field number 999 and must be the last physical field in the record. For example, 15.999: is followed by image data in a binary representation. Each pixel of uncompressed grayscale data shall be quantized to eight bits (256 gray-levels) contained in a single byte. If compression is used, the pixel data shall be compressed in accordance with the compression technique specified in the CGA field.

DMM 15.030 – Device Monitoring Mode. This optional field provides information describing the level of human monitoring for the image capture device. This field will contain an entry from the Device Monitoring Modes Table (copied here from the ANSI/NIST-ITL) to indicate the monitoring mode of the biometric sample capture device.

Device Monitoring Modes

Condition	Description
CONTROLLED	Operator physically controls the subject to
	acquire the biometric sample

IAFIS-DOC-01078-9.23 Draft

Sep. 12July 8May 1327, 2011

<u>Condition</u>	Description
ASSISTED	Person available to provide assistance to
	subject submitting the biometric
OBSERVED	Person present to observe operation of the
	device but provides no assistance
<u>UNATTENDED</u>	No one present to observe or provide
	assistance
UNKNOWN	No information is known

FGP 15.013 – Friction Ridge Generalized Position. This mandatory tagged field shall contain the position code that matches the image position. The integer code number corresponding to the known position (20 - 38 or 81 - 84) shall be taken from Table P-2 and entered as a one- or two-character ASCII subfield.

HLL 15.006 – Horizontal Line Length. This mandatory ASCII field shall contain the number of pixels contained on a single horizontal line of the transmitted image.

IDC 15.002 – Image Designation Character. This **mandatory** ASCII field shall be used to identify the tenprint-fingerprint image contained in the record. This IDC shall match the IDC found in the file content (CNT) field of the Type-1 record.

IMP 15.003 – Impression Type. This **mandatory** one- or two-byte ASCII field shall indicate the manner by which the palm image information was obtained. The appropriate code (10 or 11) selected from table below (copied from the ANSI/NIST-ITL) shall be entered in this field.

			Code					
Description		Fing	<u>erprint</u>	<u>Palm</u>	<u>Plantar</u>	<u>Unknown</u> Friction-		
		<u>Plain</u>	Rolled			<u>ridge</u>		
<u>Livescan</u>	Livescan (type unknown or unspecified)	<u>0</u>	<u>1</u>	<u>10</u>	<u>30</u>			
	Vertical Swipe	<u>8</u>						
	Optical contact	<u>20</u>	<u>21</u>					
	Non-optical contact	<u>22</u>	<u>23</u>	N				
	Optical contactless	<u>24</u>	<u>25</u>					
	Non-optical contactless	<u>26</u>	<u>27</u>					
Non-livesc	<u>an (e.g. inked)</u>	2	3	<u>11</u>	<u>31</u>			
<u>Latent</u>	Impression		4	<u>12</u>	<u>32</u>	<u>36</u>		
	Tracing		<u>5</u>	<u>13</u>	<u>33</u>	<u>37</u>		
	Photo		<u>6</u>	<u>14</u>	<u>34</u>	<u>38</u>		
	Lift		<u>7</u>	<u>15</u>	<u>35</u>	<u>39</u>		
Other			<u>28</u>					
Unknown			<u>29</u>					

ISC 15.200 – Image Source Code. This optional numeric field indicates to which source the included image belongs. This field allows images from multiple biometric sets that use the same record type to be distinguishable.

2

Formatted: Font: Times New Roman, Font color: Auto

Formatted: Font: Times New Roman, Font color: Auto

ISC Code Values					
Image Source	Value				
Tenprint Fingerprint Set	1				
Palmprint Set – Front of Card (including fingers on front)	2				
Palmprint Set – Fingers on Back of Card	3				
Supplemental Print Set	4				

Two different values are used for the Palmprint card to distinguish between the index finger image on the front of the card and the index finger that is part of the set of five finger images on the back of the card. Livescan palm capture should use value 2 and is not expected to contain any finger images.

LEN 15.001 – Logical Record Length. This mandatory ASCII field shall contain the total count of the number of bytes in the Type-15 logical record. Field 15.001 shall specify the length of the record, including every character of every field contained in the record, and the information separators.

ORG 15.004 – Originating Agency. This **mandatory** ASCII field shall contain the identification of the administration or organization that originally captured the tenprint image contained in the record. Normally, the ORI of the agency that captured the image will be contained in this field. The SRC may contain up to 43 identifying characters. The data content of this field shall be defined by the user and be in accordance with the receiving agency.

PCD 15.005 – Palmprint Capture Date. This **mandatory** ASCII field shall contain the date that the fingerprint image contained in the record was captured. The date shall appear as eight digits in the format *CCYYMMDD*. The *CCYY* characters shall represent the year the image was captured; the *MM* characters shall be the tens and units values of the month; and the *DD* characters shall be the tens and units values of the day in the month. For example, 20040229 represents February 29, 2004. The complete date must be a legitimate date.

PQM 15.024 – Palm Quality Metric. This ASCII field is used to specify one or more different metrics of palm image quality score data for the image stored in this record. The meaning attributed to this metric must be defined and interpreted by the producer of the scoring algorithm or by the person or system used to assign the metric to the palm image. The metric may be a predictor of AFIS matcher accuracy performance or a different metric to indicate a value associated with the quality of the palm image for a particular function.

This field may contain one or more subfields, each consisting of four information items separated by the $\frac{U}{S}$ separator character.

 The first information item (FRC – Fridge Ridge Code) is the palm position number with valid codes range from 20 to 38, 81, 82, 83 or 84 as chosen from Table P-2. The other three items identify a quality score and the algorithm used to create the quality score. This information is useful to enable the recipient of the quality score to differentiate between quality scores generated by different algorithms and adjust for any differences in processing or analysis as necessary.

IAFIS-DOC-01078-9.23 Draft

<u>Sep. 12July 8May 13<u>27</u>, 2011</u>

- 2. The second information item (QVU) shall be a quantitative expression of the predicted matching performance of the biometric sample. This item contains the ASCII representation of the integer image quality score between 0 and 100 assigned to the image data by a quality algorithm. Higher values indicate better quality. An entry of "255" shall indicate a failed attempt to calculate a quality score. An entry of "254" shall indicate that no attempt to calculate a quality score was made. The use of additional values to convey other information should be harmonized with ISO/IEC 19794 standards.
- 3. The third information item (QAV) shall specify the integer value that is the ID of the vendor of the quality algorithm used to calculate the quality score. The IBIA shall maintain the Vendor Registry, which will map the value in this field to a registered organization.
- 4. The fourth information item (QAP) shall specify a numeric product code assigned by the vendor of the quality algorithm, which may be registered with the IBIA, but registration is not required. It indicates which of the vendor's algorithms was used in the calculation of the quality score. This field contains the ASCII representation of the integer product code and should be within the range 1 to 65,535.

This subfield is repeated for each finger image and quality algorithm used, separated by the $\frac{R}{S}$ character separator.

SHPS 15.016 – Scanned Horizontal Pixel Scale. This optional ASCII field shall specify the horizontal pixel density used for the scanning of the original impression providing the SLC field contains a"1" or "2." Otherwise, it indicates the horizontal component of the pixel aspect ratio. This field is used if the transmission pixel scale differs from the original image scale, as listed in Transmitted Horizontal Pixel Scale (HPS).

SVPS 15.017 – Scanned Vertical Pixel Scale. This optional ASCII field shall specify the vertical pixel density used for the scanning of the original impression providing the SLC field contains a "1" or a "2." Otherwise, it indicates the vertical component of the pixel aspect ratio. This field is used if the transmission pixel scale differs from the original image scale, as listed in Transmitted Vertical Pixel Scale (VPS).

<u>SLC 15.008 – Scale Units.</u> This **mandatory** ASCII field shall specify the units used to describe the image sampling frequency (pixel density). A"1" in this field indicates pixels per inch; a "2" indicates pixels per centimeter. A "0" in this field indicates no scale is given. For this case, the quotient of HPS/VPS gives the pixel aspect ratio.

THPS 15.009 – Transmitted Horizontal Pixel Scale. This **mandatory** ASCII field shall specify the integer pixel density used in the horizontal direction of the image if the SLC contains a "1" or a "2." Otherwise, if the SLC contains a "0", it indicates the horizontal component of the pixel aspect ratio.

TVPS 15.010 – Transmitted Vertical Pixel Scale. This **mandatory** ASCII field shall specify the integer pixel density used in the vertical direction of the image if the SLC contains a "1" or a "2." Otherwise, if SLC contains a "0", it indicates the vertical component of the pixel aspect ratio.

<u>VLL 15.007 – Vertical Line Length.</u> This mandatory ASCII field shall contain the number of horizontal lines contained in the transmitted image. Need to include detail similar to Appendix N

IAFIS-DOC-01078-9.2<u>3 Draft</u>

			Table Q-1 Fie	eld List fo	r Type	e-15 I	<u>Record</u>																						
Identifier	Condition	<u>Field</u> Number	<u>Field Name</u>	<u>Character</u> <u>Type</u>	<u>Pe</u> Occurr			Per Occurrence -		Per Occurrence -		Per Occurrence -		Per Occurrence -		Per Occurrence -		Per Occurrence -		Per Occurrence -		Per		Per Occurrence -		Per Occurrence -		nces	Example Data
					Min		Min Mi																						
LEN	M	15.001	LOGICAL REC LENGTH	N	4	8	1	1	<u>15.001:40164<gs></gs></u>																				
IDC	M	15.002	IMAGE DESIGNATION CHAR	N	1	2	1	1	<u>15.002:01<gs></gs></u>																				
IMP	M	<u>15.003</u>	IMPRESSION TYPE	N	<u>2</u>	<u>2</u>	<u>1</u>	<u>1</u>	<u>15.003:0<gs></gs></u>																				
<u>ORG</u>	$\frac{M}{M}$	<u>15.004</u>	SOURCE AGENCY/ Originating Agency Identifier Originating Agency Name	SET AN AN	<u>9</u> 1	<u>9</u> 125	<u>1</u>	<u>1</u>	15.004:CA0000001 <us>CALIFORNIA PD<gs></gs></us>																				
PCD	M	15.005	PALMPRINT CAPTURE DATE	N	8	8	1	1	15.005:20040227 <gs></gs>																				
HLL	M	15.006	HORIZONTAL LINE LENGTH	N	2	5	1	1	15.006:1600 <gs></gs>																				
VLL	M	15.007	VERTICAL LINE LENGTH	N	2	5	1	1	<u>15.007:1450<gs></gs></u>																				
SLC	M	15.008	SCALE UNITS	N	<u>21</u>	<u>21</u>	1	1	<u>15.008:1<gs></gs></u>																				
<u>THPS</u>	M	<u>15.009</u>	TRANSMITTED HORIZONTAL PIXEL SCALE	N	1	<u>5</u>	<u>1</u>	1	<u>15.009:500<gs></gs></u>																				
<u>TVPS</u>	M	<u>15.010</u>	TRANSMITTED VERTICAL PIXEL SCALE	<u>N</u>	1	<u>5</u>	<u>1</u>	<u>1</u>	<u>15.010:500<gs></gs></u>																				
<u>CGA</u>	M	<u>15.011</u>	COMPRESSION ALGORITHM	AN	<u>3</u>	<u>5</u>	<u>1</u>	<u>1</u>	<u>15.011:1<gs></gs></u>																				
<u>BPX</u>	M	<u>15.012</u>	BITS PER PIXEL	N	<u>1</u>	2	<u>1</u>	<u>1</u>	<u>15.012:8<gs></gs></u>																				
<u>FGP</u>	M	<u>15.013</u>	FRICTION RIDGE GENERALIZED POSITION	N	<u>+2</u>	2	1	1	<u>15.013:13<gs></gs></u>																				
RSV		<u>15.014 –</u> <u>15.015</u>	RESERVED FOR FUTURE DEFINITION by ANSI/NIST-ITL only																										
<u>SHPS</u>	<u>0</u>	<u>15.016</u>	SCANNED HOR PIXEL SCALE	N	<u>1</u>	<u>45</u>	<u>0</u>	<u>1</u>	<u>15.016:<gs></gs></u>																				
<u>SVPS</u>	<u>0</u>	<u>15.017</u>	SCANNED VER PIXEL SCALE	N	<u>1</u>	<u>45</u>	<u>0</u>	<u>1</u>	<u>15.017:<gs></gs></u>																				
<u>RSV</u>	<u>0</u>	<u>15.018 -</u> <u>15.019</u>	RESERVED FOR FUTURE DEFINITION by ANSI/NIST only	=	=	=	=	=	=																				
COM	<u>0</u>	<u>14.020</u>	COMMENT	AN	2	<u>128</u> <u>6</u>	<u>0</u>	1	<u>15.020:<gs></gs></u>																				
RSV		$\frac{15.021 - 15.023}{15.023}$	RESERVED FOR FUTURE DEFINITION by ANSI/NIST only	=	=	=	=		=																				
<u>PQM</u>	$ \frac{\underline{M}^{\downarrow}}{\underline{M}} \underline{M} \underline{M} \underline{M} \underline{M} \underline{M} \underline{M} $	<u>15.024</u>	PALM QUALITY METRIC Friction Ridge Generalized Position Quality Value Algorithm Vendor Identification Algorithm Product Identification	SET N N <u>ANH</u> N	$\frac{\frac{1}{4}}{\frac{1}{1}}$	$\frac{2}{\frac{3}{4}}$	<u>0</u>	<u>9</u>	15.024:10 <us>255<us>IBIA VENDOR ID<us>VENDOR ALGORITHM ID #<gs></gs></us></us></us>																				
RSV		<u>15.025 -</u> <u>15.029</u>	RESERVED FOR FUTURE DEFINITION by ANSI/NIST-ITL only	=	=	=	=	=																					
DMM	<u>0</u>	<u>15.030</u>	DEVICE MONITORING MODE	A	<u>87</u>	<u>10</u>	<u>0</u>	1	15.030:ASSISTED <gs></gs>																				
RSV		<u>15.031 -</u> <u>15.199</u>	RESERVED FOR FUTURE DEFINITION by ANSI/NIST-ITL only	=	=	=	=	=																					
<u>ISC</u>	<u>0</u>	<u>15.200</u>	IMAGE SOURCE CODE	N	<u>0</u>	<u>2</u>	<u>0</u>	<u>1</u>	<u>15.200:3<gs></gs></u>																				
<u>UDF</u>	<u>0</u>	<u>15.201-</u> <u>15.900</u>	USER-DEFINED FIELDS	=	=	=	=	=																					

IAFIS-DOC-01078-9.23 Draft

			Table Q-1 Fig	eld List fo	r Type	e-15 I	<u>Record</u>				
Identifier	fier Condition Field Field Name Number						<u>Occurr</u>			<u>nces</u> ax	Example Data
RSV		<u>15.901</u>	RESERVED FOR FUTURE DEFINITION by ANSI/NIST-ITL only								
ANN	O M M M M	<u>15.902</u>	ANNOTATED INFORMATION Greenwich Mean Time Processing Algorithm Name/Version Algorithm Owner Process Description	SET ANS ANS ANS ANS	$\frac{1}{1}$	<u>64</u> <u>64</u> 255	<u>0</u>	*			
DUI	0	<u>15.903</u>	DEVICE UNIQUE IDENTIFIER	ANS	13	16	<u>0</u>	<u>1</u>			
<u>MMS</u>	O M M M	<u>15.904</u>	MAKE/MODEL/SERIAL NUMBER Make Model Serial Number	SET ANS ANS ANS	$\frac{1}{1}$ $\frac{1}{1}$	$\frac{50}{50}$ $\frac{50}{50}$	<u>0</u>	<u>1</u>			
<u>RSV</u>		$\frac{15.905 - 15.994}{15.994}$	RESERVED FOR FUTURE DEFINITION by ANSI/NIST-ITL only								
<u>ASC</u>	$\frac{O}{M}$	<u>15.995</u>	ASSOCIATED CONTEXT Associated Context Number Associated Segment Position	<u>SET</u> <u>N</u> N	$\frac{1}{1}$	$\frac{3}{2}$	<u>0</u>	<u>255</u>			
HAS	<u>0</u>	<u>15.996</u>	HASH	ANH	<u>64</u>	<u>64</u>	<u>0</u>	<u>1</u>			
<u>SOR</u>	$\frac{O}{M}$	<u>15.997</u>	SOURCE REPRESENTATION Source Representation Number Reference Segment Position	<u>SET</u> <u>N</u> N	$\frac{1}{1}$	<u>3</u> 2	<u>0</u>	<u>255</u>			

	Table Q-1 Field List for Type-15 Record								
<u>Identifier</u>	ntifier <u>Condition</u> <u>Field</u> <u>Number</u>				<u>Field Size</u> <u>Per</u> <u>Occurrence -</u>		Occurrences		Example Data
					Min	Max	Min Ma	ax	
<u>GEO</u>		<u>15.998</u>	GEOGRAPHIC SAMPLE ACQUISITION LOCATION Universal Time Entry Latitude Degree Value Latitude Second Value Longitude Degree Value Longitude Minute Value Longitude Minute Value Longitude Second Value Elevation Geodetic Datum Code Geographic Coordinate Universal Transverse Mercator Zone Geographic Coordinate Universal	SET NS NS NS NS NS AN AN AN AN	$\frac{1}{1}$ $\frac{1}{1}$ $\frac{1}{23}$ $\frac{52}{21}$	$ \frac{109}{58} \frac{140}{58} \frac{140}{58} \frac{58}{28} \frac{28}{6} \frac{6}{53} \frac{56}{56} $	Q	1	
	<u>C</u>		Transverse Mercator Easting Geographic Coordinate Universal Transverse Mercator Northing	N	<u>21</u>	<u>58</u>			
	<u>0</u>		Geographic Reference Text	ANS	1	<u>150</u>			
	<u>0</u>		Geographic Coordinate Other System Identifier	ANS	<u>1</u>	<u>10</u>			
	<u>C</u>		Geographic Coordinate Other System Value	ANS	1	<u>126</u>			
DAT	М	15.999	IMAGE DATA	В	2		1	1	15.999: <image 15:1="" compressed@="" data=""/> <fs></fs>

APPENDIX R- DESCRIPTORS AND FIELD EDIT SPECIFICATIONS FOR TYPE-13 LOGICAL RECORDS

This section presents the descriptors and field specifications for Type-13 logical records, defined by ANSI-NIST-ITL as a Friction Ridge Latent Image Record. NGI will use this record type to accept various latent, unknown images at 1000 ppi from users for the purpose of investigative searching of different repositories. Table R-1 summarizes all the available fields in the Type-13 record as described in the ANSI/NIST-ITL. Table R-2 summarizes the XML encoding format in hierarchical order. The following fields are those accepted by CJIS.

BPX 13.012 – Bits Per Pixel. This **mandatory** ASCII field shall contain the number of bits used to represent a pixel. This field shall contain an entry of "8" for normal grayscale values of "0" to "255". Any entry in this field greater than "8" shall represent a grayscale pixel with increased proportion.

<u>CGA 13.011 – Compression Algorithm.</u> This mandatory ASCII field shall specify the algorithm used to compress grayscale images. An entry of "NONE" in this field indicates that the data contained in this record are uncompressed. For those images that are to be compressed, this field shall contain "PNG" the preferred method for the compression of images.

<u>COM 13.020 – Comment.</u> This optional field may be used to insert comments or other ASCII text information with the attached image data.

DAT 13.999 – Image Data. This **mandatory** field shall contain all of the data from a captured image. It shall always be assigned field number 999 and must be the last physical field in the record. For example, 15.999: is followed by image data in a binary representation. Each pixel of uncompressed grayscale data shall be quantized to eight bits (256 gray-levels) contained in a single byte. If compression is used, the pixel data shall be compressed in accordance with the compression technique specified in the CGA field.

FGP 13.013 – Friction Ridge Generalized Position. This **mandatory** tagged field shall contain the position code of the possible finger, palm, or supplemental position that may match the image included in this record, up to 6 possibilities. The code "0" shall be used to reference every finger position from 1 to 10. The code "20" for "Unknown palm" shall be used to reference every listed palmprint position. Code "18" shall be used if it is unknown whether the print is from a hand or foot. Code "19" shall be used for a latent image that includes substantive portion of of the medial or proximal segments of a finger, or the extreme tip of a fingerprint. If code 19 is used, fields 13.014 and 13.015 shall be used. This position shall be taken from Table P-2 and entered as a one- or two-character ASCII subfield.

HLL 13.006 – Horizontal Line Length. This mandatory ASCII field shall contain the number of pixels contained on a single horizontal line of the transmitted image.

IDC 13.002 – Image Designation Character. This **mandatory** ASCII field shall be used to identify the tenprint-fingerprint image contained in the record. This IDC shall match the IDC found in the file content (CNT) field of the Type-1 record.

<u>**IMP 13.003 – Impression Type.**</u> This **mandatory** one- or two-byte ASCII field shall indicate the manner by which the image information was obtained. The appropriate code (4 - 7, 12 - 15, 29, or 32 - 39) selected from table below (copied from the ANSI/NIST-ITL) shall be entered in this field.

			Code									
Descrip	<u>tion</u>	<u>Fingerprint</u>			Plantar	<u>Unknown</u> Friction-						
		<u>Plain</u>	Rolled	Palm	<u>r lantar</u>	ridge						
	Livescan (type unknown or unspecified)	<u>0</u>	1	<u>10</u>	<u>30</u>							
	Vertical Swipe	<u>8</u>			·							
Livescan	Optical contact	<u>20</u>	<u>21</u>									
	Non-optical contact	<u>22</u>	<u>23</u>	N								
	Optical contactless	24	25	_								
	Non-optical contactless	<u>26</u>	27									
Non-livesc	an (e.g. inked)	2	3	<u>11</u>	<u>31</u>							
	Impression		4	12	32	<u>36</u>						
.	Tracing		5	13	33	37						
Latent	Photo		6	14	34	38						
	Lift		7	<u>15</u>	<u>35</u>	<u>39</u>						
Other			28									
Unknown			<u>29</u>									

LCD 13.005 – Latent Capture Date. This **mandatory** ASCII field shall contain the date that the image contained in the record was captured. The date shall appear as eight digits in the format *CCYYMDD*. The *CCYY* characters shall represent the year the image was captured; the *MM* characters shall be the tens and units values of the month; and the *DD* characters shall be the tens and units values of the month; and the *DD* characters shall be the tens and units values of the month; and the *DD* characters shall be the tens and units values of the appear to the tens and units values of the day in the month. For example, 20040229 represents February 29, 2004. The complete date must be a legitimate date.

LEN 13.001 – Logical Record Length. This **mandatory** ASCII field shall contain the total count of the number of bytes in the Type-13 logical record. Field 13.001 shall specify the length of the record, including every character of every field contained in the record, and the information separators.

LQM 13.024 – Latent Quality Metric. This ASCII field is used to specify one or more different metrics of latent image quality score data for the image stored in this record. The meaning attributed to this metric must be defined and interpreted by the producer of the scoring algorithm or by the person or system used to assign the metric to the image. The metric may be a predictor of AFIS matcher accuracy performance or a different metric to indicate a value associated with the quality of the image for a particular function.

2

This field may contain one or more subfields, each consisting of four information items separated by the $\frac{U}{S}$ separator character.

<u>Sep. 12July 8May 1327</u>, 2011

- 5. The first information item (FRC Fridge Ridge Code) is the position number for the image included in this record. The other three items identify a quality score and the algorithm used to create the quality score. This information is useful to enable the recipient of the quality score to differentiate between quality scores generated by different algorithms and adjust for any differences in processing or analysis as necessary.
- 6. The second information item (QVU) shall be a quantitative expression of the predicted matching performance of the biometric sample. This item contains the ASCII representation of the integer image quality score between 0 and 100 assigned to the image data by a quality algorithm. Higher values indicate better quality. An entry of "255" shall indicate a failed attempt to calculate a quality score. An entry of "254" shall indicate that no attempt to calculate a quality score was made. The use of additional values to convey other information should be harmonized with ISO/IEC 19794 standards.
- 7. The third information item (QAV) shall specify the integer value that is the ID of the vendor of the quality algorithm used to calculate the quality score. The IBIA shall maintain the Vendor Registry, which will map the value in this field to a registered organization.
- 8. The fourth information item (QAP) shall specify a numeric product code assigned by the vendor of the quality algorithm, which may be registered with the IBIA, but registration is not required. It indicates which of the vendor's algorithms was used in the calculation of the quality score. This field contains the ASCII representation of the integer product code and should be within the range 1 to 65,535.

This subfield is repeated for each image and quality algorithm used, separated by the $\frac{R}{S}$ character separator.

ORG 13.004 – Originating Agency. This **mandatory** ASCII field shall contain the identification of the administration or organization that originally captured the image contained in the record. Normally, the ORI of the agency that captured the image will be contained in this field. The SRC may contain up to 43 identifying characters. The data content of this field shall be defined by the user and be in accordance with the receiving agency.

PPC 13.015 – Print Position Coordinates. If finger position code "19" appears in field 13.013, this field contains offsets to the locations for the bounding box of the EJI, each of the full finger views, or segments within the EJI. When used, this field shall consist of six (6) mandatory information items to describe the type or portion of the image and its location within an entire joint image.

- The first information item is the number of the full finger view with values of "FV1"
 through "FV4". Values of "FV1" to "FV4" specify the bounding coordinates for each full
 finger view.
- The second information item is used to identify the location of a segment within a full finger view. It will contain the not applicable code "NA" if the image portion refers to a full finger view or to the entire joint image locations. It shall contain "PRX", "DST", "MED" for a proximal, distal, or medial segment.
- The third information item contains the left horizontal offset in pixels to the left edge of the bounding box relative to the origin position in the upper left corner of the image.

- The fourth information item contains the right horizontal offset in pixels to the right edge of the bounding box relative to the origin position in the upper left corner of the image.
- The fifth information item contains the top vertical offset in pixels to the top of the bounding box.
- The sixth information item contains the bottom vertical offset in pixels from the upper left corner of the image down to the bottom of the bounding box.

For the case of a fingertip, the first information item shall be "TIP", and the second information item shall be "NA". The next four information items are the horizontal and vertical offsets as defined above.

The six information items within the field are separated by five "US" separators. This information will describe either the location of the entire joint image, one full finger view, or segment. Individual full finger or segment definitions may be repeated as subfields separated by the "RS" separator.

SHPS 13.016 – Scanned Horizontal Pixel Scale. This optional ASCII field shall specify the horizontal pixel density used for the scanning of the original impression providing the SLC field contains a"1" or "2." Otherwise, it indicates the horizontal component of the pixel aspect ratio. This field is used if the transmission pixel scale differs from the original image scale, as listed in Transmitted Horizontal Pixel Scale (HPS).

<u>SPD 13.014 – Search Position Descriptors.</u> This ASCII field shall be present if and only if the finger position code "19" appears in Field 13.013. This field shall consist of two mandatory information items.

- The first is the probable decimal finger position code (0-10, 16, or 17) taken from Table <u>P-2.</u>
- The second information item is the code taken from Table P-1 to indicate the portion of the images of full-length fingers using codes FV1 through FV4 as defined in Table P-1. Figure P-7 is an illustration of the Entire Joint Image for a middle finger with each of the full finger views and constituent parts identified.

SVPS 13.017 – Scanned Vertical Pixel Scale. This optional ASCII field shall specify the vertical pixel density used for the scanning of the original impression providing the SLC field contains a "1" or a "2." Otherwise, it indicates the vertical component of the pixel aspect ratio. This field is used if the transmission pixel scale differs from the original image scale, as listed in Transmitted Vertical Pixel Scale (VPS).

SLC 13.008 – Scale Units. This **mandatory** ASCII field shall specify the units used to describe the image sampling frequency (pixel density). A"1" in this field indicates pixels per inch; a "2" indicates pixels per centimeter. A "0" in this field indicates no scale is given. For this case, the quotient of HPS/VPS gives the pixel aspect ratio.

THPS 13.009 – Transmitted Horizontal Pixel Scale. This **mandatory** ASCII field shall specify the integer pixel density used in the horizontal direction of the image if the SLC contains a "1" or a "2." Otherwise, if the SLC contains a "0", it indicates the horizontal component of the pixel aspect ratio up to 5 digits.

4

<u>Sep. 12July 8May 1327</u>, 2011

TVPS 13.010 – Transmitted Vertical Pixel Scale. This **mandatory** ASCII field shall specify the integer pixel density used in the vertical direction of the image if the SLC contains a "1" or a "2." Otherwise, if SLC contains a "0", it indicates the vertical component of the pixel aspect ratio up to 5 digits.

<u>VLL 13.007 – Vertical Line Length.</u> This mandatory ASCII field shall contain the number of horizontal lines contained in the transmitted image.

Need to include detail similar to Appendix N

			Table R-1 Fie	eld List fo	r Type	e-13 I	Record		
Identifier	Condition	<u>Field</u> Number	Field Name	<u>Character</u> Type	Occurr	<u>Field Size</u> <u>Per</u> <u>Occurrence -</u> 		<u>1ces</u>	Example Data
		12.001			Min		Min Ma	ax	
LEN	M	13.001	LOGICAL REC LENGTH	N	4	8	1	1	<u>13.001:40164<gs></gs></u>
IDC IMP	<u>M</u> M	<u>13.002</u> 13.003	IMAGE DESIGNATION CHAR	N	<u>1</u> 21	2	1	1	<u>13.002:01<gs></gs></u> 13.003:0 <gs></gs>
<u>IMP</u> ORG	M	13.003	IMPRESSION TYPE SOURCE AGENCY/ Originating Agency Identifier	<u>N</u> <u>SET</u> <u>AN</u>	<u>±1</u> <u>9</u>	<u>2</u> <u>9</u>	1	<u>1</u> 1	13.003:0 <gs> 13.004:CA0000001<us>CALIFORNIA PD<gs></gs></us></gs>
010	<u>M</u> <u>O</u>	15.004	Originating Agency Name	AN	1	125	1	-	15.004.CA0000001 ×052 CALILORMATD ×052
LCD	M	<u>13.005</u>	LATENT CAPTURE DATE	N	<u>8</u>	<u>8</u>	<u>1</u>	<u>1</u>	<u>13.005:20040227<gs></gs></u>
HLL	M	<u>13.006</u>	HORIZONTAL LINE LENGTH	<u>N</u>	2	<u>5</u>	<u>1</u>	<u>1</u>	<u>13.006:1600<gs></gs></u>
<u>VLL</u>	M	<u>13.007</u>	VERTICAL LINE LENGTH	N	<u>2</u>	<u>5</u>	<u>1</u>	<u>1</u>	<u>13.007:1450<gs></gs></u>
<u>SLC</u>	M	<u>13.008</u>	SCALE UNITS	<u>N</u>	<u>21</u>	<u>21</u>	<u>1</u>	1	<u>13.008:1<gs></gs></u>
<u>THPS</u>	<u>M</u>	<u>13.009</u>	TRANSMITTED HORIZONTAL PIXEL SCALE	<u>N</u>	1	<u>5</u>	<u>1</u>	<u>1</u>	<u>13.009:500<gs></gs></u>
<u>TVPS</u>	<u>M</u>	<u>13.010</u>	TRANSMITTED VERTICAL PIXEL SCALE	<u>N</u>	1	<u>5</u>	<u>1</u>	<u>1</u>	<u>13.010:500<gs></gs></u>
<u>CGA</u>	M	<u>13.011</u>	COMPRESSION ALGORITHM	AN	<u>3</u>	<u>5</u>	<u>1</u>	1	<u>13.011:1<gs></gs></u>
<u>BPX</u>	<u>M</u>	<u>13.012</u>	BITS PER PIXEL	<u>N</u>	<u>1</u>	2	<u>1</u>	1	<u>13.012:8<gs></gs></u>
<u>FGP</u>	М	<u>13.013</u>	FRICTION RIDGE GENERALIZED POSITION	N	1	2	1	<u>6</u>	<u>13.013:13<gs></gs></u>
<u>SPD</u>	<u>0</u>	<u>13.014</u>	SEARCH POSITION DESCRIPTORS Probable Integer Finger Position Code Finger Image Code	SET <u>N</u> AN	$\frac{1}{3}$	$\frac{2}{3}$	<u>1</u>	<u>9</u>	
<u>PPC</u>	<u>0</u>	<u>13.015</u>	PRINT POSITION COORDINATES Full Finger View Location of Segment Left Horizontal Coordinate Right Horizontal Coordinate Top Vertical Coordinate Bottom Vertical Coordinate	SET AN AN N N N N N	$ \frac{\frac{2}{2}}{\frac{1}{1}} \frac{1}{1} \frac{1}{1} $	<u>3</u> <u>3</u> <u>5</u> <u>5</u> <u>5</u> <u>5</u> <u>5</u> <u>5</u>	1	<u>12</u>	
<u>SHPS</u>	<u>0</u>	<u>13.016</u>	SCANNED HOR PIXEL SCALE	N	<u>1</u>	<u>45</u>	<u>0</u>	1	<u>13.016:<gs></gs></u>
<u>SVPS</u>	<u>0</u>	<u>13.017</u>	SCANNED VER PIXEL SCALE	<u>N</u>	<u>1</u>	<u>45</u>	<u>0</u>	<u>1</u>	<u>13.017:<gs></gs></u>
<u>RSV</u>	<u>0</u>	<u>13.018 -</u> <u>13.019</u>	RESERVED FOR FUTURE DEFINITION by ANSI/NIST only	=	=	=	=	=	=
<u>COM</u>	<u>0</u>	<u>13.020</u>	<u>COMMENT</u>	<u>AN</u>	2	<u>128</u> <u>6</u>	<u>0</u>	<u>1</u>	<u>13.020:<gs></gs></u>
<u>RSV</u>		$\frac{13.021 - 13.023}{13.023}$	RESERVED FOR FUTURE DEFINITION by ANSI/NIST only	=	=	=	=		=
<u>LQM</u>	$ \begin{array}{c} \underline{O}^{+}\\ \underline{M}\\ \underline{M}\\ \underline{M}\\ \underline{M}\\ \underline{M} \end{array} $	<u>13.024</u>	LATENT QUALITY METRIC Friction Ridge Code Quality Value Algorithm Vendor Identification Algorithm Product Identification	<u>SET</u> N <u>N</u> <u>ANH</u> N	$\frac{1}{\frac{1}{4}}$	$\frac{2}{\frac{3}{4}}$	<u>0</u>	<u>9</u>	13.024:10 <us>255<us>IBIA VENDOR ID<us>VENDOR ALGORITHM ID #<gs></gs></us></us></us>

IAFIS-DOC-01078-9.23 Draft

			Table R-1 Fie	eld List fo	r Type	-13 I	<u>Record</u>			F
Identifier	Condition	<u>Field</u> <u>Number</u>	Field Name	<u>Character</u> Type	Field Pe Occurr	<u>ence -</u>	Occurren		Example Data	_
RSV		<u>13.025 -</u> 13.199	RESERVED FOR FUTURE DEFINITION by ANSI/NIST-ITL only	=	<u>Min</u>	<u>Max</u>	<u>Min Ma</u>	<u>ax</u> =		
<u>UDF</u>	<u>0</u>	<u>13.201-</u> 13.900	<u>USER-DEFINED FIELDS</u>	=	=	=	=	=		
<u>RSV</u>		<u>13.901</u>	RESERVED FOR FUTURE DEFINITION by ANSI/NIST-ITL only							
ANN	O M M M M	<u>13.902</u>	ANNOTATED INFORMATION Greenwich Mean Time Processing Algorithm Name/Version Algorithm Owner Process Description	SET ANS ANS ANS ANS	$\frac{1}{1}$	<u>64</u> <u>64</u> 255	<u>0</u>	*		
DUI	0	13.903	DEVICE UNIQUE IDENTIFIER	ANS	13	16	0	1		
MMS	0 <u>M</u> <u>M</u> <u>M</u>	<u>13.904</u>	MAKE/MODEL/SERIAL NUMBER Make Model Serial Number	SET ANS ANS ANS	$\frac{1}{1}$	<u>50</u> <u>50</u> <u>50</u>	<u>0</u>	<u>1</u>		
RSV		$\frac{13.905 - 13.994}{13.994}$	RESERVED FOR FUTURE DEFINITION by ANSI/NIST-ITL only							
ASC	$\frac{O}{M}$	<u>13.995</u>	ASSOCIATED CONTEXT Associated Context Number Associated Segment Position	<u>SET</u> <u>N</u> <u>N</u>	$\frac{1}{1}$	$\frac{3}{2}$	<u>0</u>	<u>255</u>		
HAS	<u>0</u>	<u>13.996</u>	HASH	<u>AN</u> H	<u>64</u>	<u>64</u>	<u>0</u>	1		
SOR	0 <u>M</u> 0	<u>13.997</u>	SOURCE REPRESENTATION Source Representation Number Reference Segment Position	<u>SET</u> <u>N</u> <u>N</u>	$\frac{1}{1}$	$\frac{3}{2}$	<u>0</u>	<u>255</u>		

			Table R-1 Fie	eld List fo	r Type	e-13 H	<u>Record</u>		
Identifier	Condition	<u>Field</u> Number	Field Name	Character Type		Size er rence -	Occurrer	<u>ices</u>	Example Data
					Min	Max	Min Ma		
<u>GEO</u>		<u>13.998</u>	GEOGRAPHIC SAMPLE ACQUISITION LOCATION Universal Time Entry Latitude Degree Value Latitude Second Value Latitude Second Value Longitude Degree Value Longitude Second Value Longitude Second Value Elevation Geodetic Datum Code Geographic Coordinate Universal Transverse Mercator Zone Geographic Coordinate Universal Transverse Mercator Fasting Geographic Coordinate Universal Transverse Mercator Fasting Geographic Coordinate Universal Transverse Mercator Fasting Geographic Coordinate Universal Transverse Mercator Northing Geographic Coordinate Other System Identifier Geographic Coordinate Other System Value	SET NS NS NS NS NS AN AN AN AN ANS ANS ANS	$ \frac{1}{1} \frac{1}{1} \frac{1}{1} \frac{1}{23} \frac{52}{52} \frac{21}{21} \frac{1}{1} \frac{1}{1$	$ \frac{409}{58} \frac{58}{28} \frac{140}{58} \frac{58}{28} \frac{6}{53} \frac{56}{53} \frac{56}{10} \frac{50}{10} 126 $	<u>0</u>	1	
DAT	M	13.999	IMAGE DATA	B	<u>2</u>		1	<u>1</u>	13.999: <image 15:1="" compressed@="" data=""/> <fs></fs>

APPENDIX AC - ACRONYMS

AA	Plain Arch	
ABIS	DoD Automated Biometric Identification System	
AC	Approximate Finger Class	
ACN	Action to be Taken	
AF	Air Force Serial Number	
AFIS	Automated Fingerprint Identification System	
AFM	Alternate Fingerprint Quality Metric	
AFV	AFIS Feature Vector	
AGR	Age Range	
AKA	Aliases	
AMN	Amnesia Victim	
AMP	Amputated or Bandaged	
AMPCD	Amputated or Bandaged Code	
AN	Non-Immigrant Admission Number	
ANS	Alphanumeric Special	
ANSI	American National Standards Institute	
AOL	Arrest Offense Literal	
APAT	Pattern Classification	
APB	Advisory Policy Board	
AR	Alien Registration Number	
AK	Air National Guard Serial Number, Army Serial Number, or National Guard	
AS	– Serial Number	
ATR	Audit Trail Record	
ASCII	American Standard Code for Information Interchange	
ASL	Arrest Segment Literal	
ATN	"Attention" Indicator	
AU	Arch, Type Not Designated	
BATQ	Biometric Audit Trail Query Request	
BATR	Biometric Audit Trail Response	
BCD	Biometric Capture Date	
BDB	Biometric Data Block	
BDEC	Biometric Decision Submission	
BDECR	Biometric Decision Response	
BDEL	Biometric Delete Request	
BDELR	Biometric Delete Response	
BDQ	Biometric Data Quality	
BF	Bureau Fugitive Index Number	
BFO	BDB Format Owner	
BFT	BDB Format Type	
BIA	Biometric Image Available	
BID	Biometric Image Description	
BIR	Biometric Information Record	
BPX	Bits per pixel	
BSI	Biometric Set Identifier	
1		

IAFIS-DOC-01078-9.2<u>3 Draft</u> AC-1 -Sep. 12July 8May 1327, 2011

BTY	Biometric Type
CAN	Candidate List
CAR	
-	Criminal Tenprint Submission (Answer Required)
CBEFF	Common Biometric Exchange File Format
CCN	Court Case Number
CDD	Court Disposition Date
CFS	Comparison Fingerprint Image Submission or Cancel Friction Ridge Search
CG	Coast Guard Serial Number
CHQ	Characterization Quality
CI	Criminal File
CI	Central Pocket – Loop Whorl – Inner
CI	Canadian Social Insurance Number
CIDN	Contributor Assigned Identification Number
CIN	Contributor Case Identifier Number
CIX	Contributor Case Identifier Extension
CJIS	Criminal Justice Information Services
CLQ	Classifier Quality
CM	Central Pocket – Loop Whorl – Meeting
CNA	Criminal Tenprint Submission (No Answer Necessary)
CNL	Candidate Investigative List
CNT	File Content
CO	Central Pocket – Loop Whorl – Outer
COF	Coordinate Offsets
COM	Comment
COTS	Commercial Off-the-Shelf
CPD	Criminal Subject Photo Delete Request
CPDR	Criminal Fingerprint Direct Route
CPL	Other Court Sentence Provision Literal
CPNU	Criminal Fingerprint Processing Non-Urgent
CPR	Criminal Subject Photo Request
CR	Criminal File
CRA	Core(s) Attributes
CRI	Controlling Agency Identifier
CRN	Civil Record Number
CSA	CJIS Systems Agency
CSF	Cascaded Search Flag
CSL	Court Segment Literal
CSN	Candidate Sequence Number
CSP	Color Space
CSR	Civil Search Requested
CST	Case Title
CTF	Contrast Transfer Function
CTZ	Country of Citizenship
DAI	Destination Agency Identifier
DAT	Date of Dissemination
DCS	Directory of Character Sets

Formatted: Indent: Left: 0", Hanging: 0.94", Don't keep with next, Don't keep lines together

Formatted: Indent: Left: 0", Hanging: 0.94", Don't keep lines together

IAFIS-DOC-01078-9.23 Draft

DEK	Known Deceased	
DEU	Unknown Deceased	
DHS	Department of Homeland Security	
DI	Central Pocket – Double Loop Whorl – Inner	
DLA	Delta(s) Attributes	
DM	Central Pocket – Double Loop Whorl – Meeting	
DMI	Disposition Maintenance Indicator	
DMM	Device Monitoring Mode	
DO	Central Pocket – Double Loop Whorl – Outer	
DOA	Date of Arrest	
DOCE	Departmental Order Channeling Electronic	
DOM	Domain Name	
DOO	Date of Offense	
DOS	Date of Arrest – Suffix	
DPR	Date Printed	
DSPE	Electronic Disposition Reporting	
DSPR	Disposition Response	
DST	Distal	
DUI	Device Unique Identifier	
EAD	Employer and Address	
EBTS	Electronic Biometric Transmission Specification (started with version 8 of this	
EGI	document)	
ECL	Eye Color	
EFTS	Electronic Fingerprint Transmission Specification (ended with version 7.1 of this	
FUDD	document)	
EHRR	Electronic History Request Response – Individual Identity History Subject Sheets	
EID	Employee Identification Number	
EJI	Entire Joint Image	
ELR	Evaluation Latent Fingerprint Submission Request	
EMUF	Electronic (In)/Manual (Out) User Fee	
EQER	External Query History Error Response	
EQHR EQRR	External Query History Request External Query History Request Response – Summary	
EQKK		
ERRI	Administrative Transaction Error Image Transaction Error	
ERRL	Latent Transaction Error	
ERRT	Tenprint Transaction Error	
ERS	Electronic Rap Sheet	
ETC	Estimated Time to Complete	
EXP	Response Explanation	
EXE	Color Eyes	
ETE	Event Identifier	
FANC	Federal Applicant (No Charge)	Formatted: Indent: Left: 0", Hanging: 0.94",
FAUF	Federal Applicant User Fee	Don't keep with next, Don't keep lines together
FBI	Federal Bureau of Investigation	
FCP	Fingerprint Characterization Process	
I CI	r ingerprint Characterization r 100055	

IAFIS-DOC-01078-9.23 Draft

-<u>Sep. 12July 8May 13<u>27</u>, 2011</u>

FDSP	Electronic Fingerprint Disposition Submission
FFN	FBI File Number
FGN	Finger Number
FGP	Finger Position
FID	Feature Identifier
FIS	Fingerprint Image Submission
FISR	Fingerprint Image Submission Response
FIU	Fingerprint Image(s) Updated
FMT	Minutiae Format
FNDR	Federal No-Charge Direct Route
FNR	Finger Number(s) Requested
FNU	FBI Number
FP	Fingerprint
FS	File Separator – indicates the record is complete (end of file)
FVR	Fingerprint Verification Request
FVx	Full Finger View ($x = a$ number)
GCA	Grayscale Compression Algorithm
GEO	Geographic Area of Search
GMT	Greenwich Mean Time
GS	Group Separator – indicates a new field is to follow
GUI	Global Unique Identifier
HAI	Hair Color
HDV	CBEFF Header Version
HGT	Height
HLL	Horizontal Line Length
HPS	Horizontal Pixel Scale
HTI	Hit Type Indicator
HTR	Height Range
HW	Hardware
IAFIS	Integrated Automated Fingerprint Identification System
IBIA	International Biometrics Industry Association
ICN	IAFIS Control Number
ICO	Identification Comments
ID	Identity or Identification
IDC	Image Designation Character
IHS	Identity History Summary
IID	Iris Image Data
IIE	Iris Image Enrollment
HER	Iris Image Enrollment Request Response
Ш	Interstate Identification Index
IIR	Iris Images Requested
IMA	Image Capture Equipment
IMG	Image Data
IMP	Impression Type
IMT	Image Type
INCITS	International Committee for Information Technology Standards
110115	memational commuter for mormation reemology stalladius

Formatted: Indent: Left: 0", Hanging: 0.94", Don't keep lines together

IAFIS-DOC-01078-9.2<u>3 Draft</u>

-<u>Sep. 12July 8May 13<u>27</u>, 2011</u>

Ю	Identification Order Number
IPC	Image Property Code
IQM	Image Quality Metric
IQS	Image Quality Score
IRD	Iris Capture Date
IRQ	Biometric Image/Feature Retrieval Submission
IRR	Fingerprint Image Request Response
ISO	International Organization for Standardization
ISR	Image Summary Response
ITL	Information Technology Laboratory
ITN	Identification, Tasking, and Networking
ITF	International Terrorist File
ITFR	International Terrorist File Request Response
JPEG	Joint Photographic Experts Group
LCD	Latent Capture Date
LCN	Latent Case Number
LCX	Latent Case Number Extension
LFFS	Latent Friction Ridge Features Search
LFIS	Latent Friction Ridge Image Search
LFS	Latent Fingerprint Image(s) Submission
LFMR	Latent File Maintenance Response
LPNQ	Latent Penetration Query
LPNR	Latent Penetration Query Response
LPU	Latent Print Unit
LRSQ	Latent Repository Statistics Query
LRSR	Latent Repository Statistics Response
LS	Left Slant Loop
LSMQ	Latent Search Status and Modification Query
LSMR	Latent Search Status and Modification Response
LSR	Latent Submission Results
MAK	Make
MAP	Miscellaneous Applicant Civil
MC	Marine Corps Serial Number
MCL MCD	- Major Case Latent
MCP MD	<u>Major Case Print</u>
MD	Mariner's Document or Identification Number
MDD MDX	Message Data Dictionary Minutiae Identification Index
MED	Minutae identification index Medial
MED	Method
MFC	Message Field Code
MIL	Military Code
MIN	Minutiae
MMS	Make/Model/Serial Number
MNC	Maximum Number of Candidates
MNT	Minutiae Type Designation
111111	Timetue Type Designation

IAFIS-DOC-01078-9.23 Draft AC-5 -Sep. 12July 8 May 1327, 2011

1

MNU	Miscellaneous Identification Number
MODL	Model
MP	RCMP Identification of Fingerprint Section Number
MPR	Missing Person
MPS	Major Case Print Segment
MRC	Minutiae and Ridge Count Data
MSG	Message [or] Status/Error Message (appears both ways)
MTD	Minutiae Type Designation
MTF	Modular Transfer Function or Modulation Transfer Function (appears both ways)
NA	National Agency Case Number
NAM	Name
NAR	Notification of Action Response
NCIC	National Crime Information Center
NCR	Number of Candidates / Images Returned
NDR	Name of Designated Repository
N-FACS	National Fingerprint-Based Applicant Check Study
NFAP	Non-Federal Advanced Payment
NFF	National Fingerprint File
NFIQ	NIST Fingerprint Image Quality
NFUE	Non-Federal User-fee Expedite
NFUF	Non-Federal Applicant User Fee
NIR	Number of Images Requested
NIST	National Institute of Standards and Technology
NMN	Number of Minutiae
NNDR	Non-Federal No-Charge Direct Route
NOT	Note Field
NRC	Number of Required Candidates
NS	Navy Serial Number
NSR	Native Scanning Resolution
NTR	Nominal Transmitting Resolution
OA	Originating Agency Police or Identification Number
OCA OCP	Originating Agency Case Number
OCP OEM	Occupation
OFO	Original Equipment Manufacturer Other Federal Organizations
OFR	Originating Fingerprint Reading System
ORI	Originating Agency Identifier
ORN	Orientating Agency identifier Orientation Uncertainty
PAS	Photo Acquisition Source
PAT	Pattern Level Classifications
PATCL	Pattern Classification Code
PAX	Photo Acquisition Source
PCD	Palmprint Capture Date
PDR	Photo Delete Response
PEN	Penetration Query Response
PHD	Photo Date

IAFIS-DOC-01078-9.2<u>3 Draft</u> AC-6

-<u>Sep. 12July 8May 1327</u>, 2011

PHT	"Photo Available" Indicator
PI	Personal Identification Number (State Issued Only)
PI	Plain Whorl – Inner
PLP	Palmprint Position
PM	Plain Whorl – Meeting
PNG	Portable Network Graphics
PO	Plain Whorl – Outer
POA	Pose Offset Angle
POB	Place of Birth
POS	Subject Pose
PP	Passport Number (U.S. only)
PPA	Palmprints Available
PPE	Palmprint Enrollment Request
ppi	pixels per inch
PPR	Palmprint Enrollment Response
PRI	Priority
PRR	Subject Photo Request Response
PRX	Proximal
PRY	Transaction Priority
PS	Port Security Card Number
PTD	Person Type Designator
PTY	Photo Type
PUM	Position Uncertainty
PXS	Photo Description
QDD	- Query Depth of Detail
QMS	Quality Measure
RAC	Race
RAE	Rotation Angle of Eye
RAP	Request for Electronic Rap Sheet
RAU	Rotation Uncertainty
RCD1	Ridge Core Delta One for Subpattern Classification
RCD2	Ridge Core Delta Two for Subpattern Classification
RCN1	Ridge Count Number One
RCN2	Ridge Count Number Two
RDG	Minutiae Ridge Count Indicator
REC	Response Code
RES	Residence of Person Fingerprinted
RET	Retention Code
RFC	Request For Change
RFP	Reason Fingerprinted
RFR	Request Features Record
RISC	Repository for Individuals of Special Concern
RMS	Root Mean Squared
ROV	Region of Value
RPIS	Rapid Fingerprint Identification Search
RPISR	Rapid Fingerprint Identification Search Response

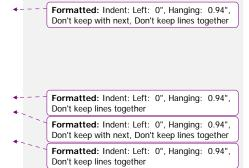
IAFIS-DOC-01078-9.2<u>3 Draft</u> AC-7 -Sep. 12July 8May 1327, 2011

	RPR	Request Photo Record
	RS	Record Separator – indicates a repetition of field or group of subfields are to follow
	RSO	Octant Residuals
	RSR	Repository Statistics Response
	RSV	Reserved
	RTID	(Canada) Real Time Identification
	SAN	State Arrest Number
	SAP	Subject Acquisition Profile
	SCNA	AFIS Segment Control Number
	SCO	Send Copy To
	SDOB	Submitted Date of Birth
	SEC	Subject Eye Color
	SEG	Fingerprint Segment Position(s)
	SERNO	Serial Number
	SEX	Sex
	SFP	Subject Feature Points
	SHC	Subject Hair Color
	SHPS	Scan Horizontal Pixel Scale
		State Identification Bureau
	SIB SID	State Identification Number
	SII	Supplementary Identity Information
	SLC	Scale Units
	SLE	
		Custody or Supervisory Status Literal SMT Descriptors
	SMD	1
	SMT	Scar, Mark and Tattoo SMT Size
	SMS	
Í	SNAM	Submitted Name
	SNR	Signal-to-Noise Ratio
	SOC SOR	Social Security Account Number
		Want or Sex Offender Registry
	SPA	Subject Pose Angle
	SPC	Special Population Cognizant Files Special Population Cognizant Number
	SPCN	
	SQM	Segmentation Quality Metric
	SQS	Subject Quality Score
	SRC	Source Agency
	SRE	Submission Results – Electronic
	SRF	Search Results Findings
	SRL	Search Results — Latent
	SRT	Search Results — Tenprint
I	SS	Selective Service Number
	SSD	Custody or Supervisory Status Start Date
	STD	Special Table Data
	SVPS	Scan Vertical Pixel Scale
	SW	Software
	SXS	Subject Facial Description

IAFIS-DOC-01078-9.2<u>3 Draft</u> AC-8 -<u>Sep. 12July 8May 1327</u>, 2011

TAA	Treat As Adult
TBD	To Be Determined
TBR	To be Resolved
TCD	Tenprint Capture Date
TCN	Transaction Control Number
TCR	Transaction Control Reference
TIP	Rolled Tip
TOT	Type of Transaction
TPFS	Tenprint Fingerprint Features Search
TPIS	Tenprint Fingerprint Image Searches
TPRS	Tenprint Rap Sheet
TPRR	Tenprint Rap Sheet Response
TSR	Type of Search Requested
TT	Tented Arch
UC	Unclassifiable [or] Unable to Classify
UCN	Universal Control Number
UDF	User-Defined Field
UDI	User-Defined Image
UHN	Unsolicited Hit Notification
UK	United Kingdom
ULAC	Unsolved Latent Add Confirm Request
ULAR	Unsolved Latent Add Confirm Response
ULD	Unsolved Latent Record Delete Request
ULDR	Unsolved Latent Delete Response
ULF	Unsolved Latent File
ULM	Unsolved Latent Match <u>NotificationResponse</u>
ULR	Unsolved Latent Retained
UP	Unable to Print
US	Unit Separator – indicates another subfield is to follow
US-VISIT	U.S. Visitor and Immigrant Status Indicator Technology
UTD	User-Defined Testing Date
UULD	Unsolicited Unsolved Latent Delete
V	Version
VA	Veterans Administration Claim Number
VAR	Value-Added Reseller
VER	Version
VID	Version Identifier
VLL	Vertical Line Length
VPS	Vertical Pixel Scale
WGT	Weight
WSQ	Wavelet Scalar Quantization
WTR	Weight Range
WU	Whorl, Type Not Designated
XI	Central Pocket – Accidental Whorl – Inner
XM	Central Pocket – Accidental Whorl – Meeting
XML	eXtensible Markup Language
-	······································

IAFIS-DOC-01078-9.2<u>3 Draft</u>



XO	Central Pocket – Accidental Whorl – Outer
XXX	Unknown

IAFIS-DOC-01078-9.23 Draft AC-10

-<u>Sep. 12July 8May 1327</u>, 2011